ACCELERATED DISTRIBUTION DEMONSTRATION SYSTEM REGULATORY INFORMATION DISTRIBUTIO SYSTEM (RIDS) ACCESSION NBR:9203020118 DOC.DATE: 92/02/28 NOTARIZED: NO DOCKET # FACIL: 50-250 Turkey Point Plant, Unit 3, Florida Power and Light C 05000250 50-251 Turkey Point Plant, Unit 4, Florida Power and Light C 05000251 50-335 St. Lucie Plant, Unit 1, Florida Power & Light Co. 05000335 50-389 St. Lucie Plant, Unit 2, Florida Power & Light Co. 05000389 AUTH. NAME AUTHOR AFFILIATION Florida Power & Light Co. BOHLKE, W.H. RECIP.NAME RECIPIENT AFFILIATION Document Control Branch (Document Control Desk) SUBJECT: Forwards "Fitness for Duty Program Performance Data" for Jul-Dec 1991. DISTRIBUTION CODE: A021D COPIES RECEIVED:LTR ENCL TITLE: "Semiannual Fitness for Duty Program Performance Rept/Data" NOTES:

R

I

D

S

/

A

D

D

S

R

Ι

D

Α

D

D

S

	RECIPLENT	COPI	ES	RECIPIENT	COP:	IES	
	ID CODE/NAME	LTTR	ENCL	ID CODE/NAME	LTTR	ENCL	
	PD2-2 LA	1	1	PD2-2 PD	1	1	
	AULUCK, R	1	1	NORRIS, J	1	1	
INTERNAL:	ACRS	1	1	NRR/DRIS/RSGB	1	1	
	NUDOCS-ABSTRACT	1	1	REG FILE 01	1	1	
	RGN2 . 02	1	1				
EXTERNAL:	NRC PDR	1	1	NSIC	1	1	

NOTE TO ALL "RIDS" RECIPIENTS:

PLEASE HELP US TO REDUCE WASTE! CONTACT THE DOCUMENT CONTROL DESK, ROOM P1-37 (EXT. 20079) TO ELIMINATE YOUR NAME FROM DISTRIBUTION LISTS FOR DOCUMENTS YOU DON'T NEED!

TOTAL NUMBER OF COPIES REQUIRED: LTTR 11 ENCL 11



FEB 2 8 1992

L-92-56

U. S. Nuclear Regulatory Commission Attn: Document Control Desk Washington, D. C. 20555

Gentlemen:

Re: Turkey Point Units 3 and 4
Docket Nos. 50-250 and 50-251
St. Lucie Units 1 and 2
Docket Nos. 50-335 and 50-389
Semi-Annual Fitness For Duty
Program Performance Data

In accordance with 10 CFR 26.71(d), please find attached the fitness-for-duty program performance data for the six (6) month period ending December 31, 1991.

Should you have any questions, please contact us.

Very truly yours,

W. H. Bohlke Vice President

Nuclear Engineering and Licensing

WHB/DMB

Attachment

cc: Stewart D. Ebneter, Regional Administrator, Region II, USNRC Senior Resident Inspector, USNRC, Turkey Point Plant Senior Resident Inspector, USNRC, St. Lucie Plant

9203020118 920228 PDR ADDCK 05000250 R PDR

4021

. • . • r dn_{e e} r , 16. 11

Fitness for Duty Program Performance Data Personnel Subject to 10 CFR Part 26

Company: Florida Power and Light	Location: Turkey Point Plant
Reporting Period	Average Number with Unescorted
6 months ending: December 31,1991	Access for Reporting Period: 2619
Contact: J. G. West	Phone: (407) 694-4253
Title: Manager-Nuclear Security	FAX: (407) 694-5084

Screening Cutoff Levels (ng/ml)


	Cutof	f Levels		Cutof	f Levels
Substance	Screen	Confirm	Substance	Screen	Confirm
Marijuana	50	10	Amphetamines	300	500
Cocaine	300	150	Phencyclidine	25	25
Opiates	300	200	Alcohol (%BAC)	.04%	.04%

Test Results

	L:	icensee 1	Emplo	yees	Co	ntractor	Emplo	oyees
Categories	# Tested	# Pos. Results		# Access Restored		# Pos. Results		# Access Restored
Pre-Employment	N/A			,t	N/A			,
Pre-Badging	66	0	0	0	438	4	, 0	0
Periodic	_ N/A	s			N/A			1
For Cause	1	1	1	1	20	4	1	1
Post Accident	. 0	0	, 0	0	0	0	0	0
Random	836	0	0	0	801	4	0	O
Follow-up	19	0	0	0	5	0	0	0
Other	N/A				`N/A		1	1
Total	922	1	1	1	1264	12	1	1

NOTE:


All confirmed positive test results were above DHHS/NRC confirmation cutoff levels.



Turkey Point Plant Pre-Badging Testing Program Results

Test Year			19	89			19	90				19	91				199	2			1	99	3	
Number of Individuals T	ested?	N	/A	N/	Α	2	030		L87	4	17	90	5	504	-				-					
Number of Positive Test	:s	N	/A	N/	Ά		42		20			30		4										
% Positive		N	/A	N/	Ά	2.	07%	1.	.07	% 1	L. 6	57%		79	%					Γ				
Graph of	5 — 4 —																							
% Positive	3 —									+													$\frac{\perp}{\perp}$	
	2 — 1 —		-																-					
		$\vdash \vdash$	\dashv		+					H		Ţ.			╬	+	\vdash	-	+	╀	$\mid - \mid$	+	+	H


Substance	198	89	199	90	199	91 .	19	92	19	93
Marijuana	N/A	N/A	27	4	17	1				
Cocaine	N/A	N/A	12	12	10	1				
Opiates	N/A	N/A	0	0	0	0		30		
Amphetamines	·N/Å	N/A	1	0	0	0	•			
Barbiturates	N/A	N/A	1	0	0	0				
Alcohol	N/A	N/A	1	2	3	1			_	
Refusal to Test	N/A	N/A	0	2	0	1		-		



Turkey Point Plant Random Testing Program Results

Test Year			19	89			1	199	0			19	991			1	992	?		1	993	}	
Number of Tests Conducted		N	/A	N	I/A		203	33	20	42	2	14:	L	16	37						T	,	\exists
Number of Positive Tests		N	/ A	N	I/A		2	0		8		15	5		4						\top		
% Positive	·	N	/A	N	/A	1	.98	क्ष	.3	9%	•	708	\$.2	4 %		\top				\top		
Graph of % Positive	5 — 4 — 3 — 2 — 1 —																						


Substance	198	89	199	0	199	1	1992	1993	, ,
Marijuana	N/A	N/A	4	1	6	0	7		
Cocaine	N/A	N/A	10	5	8	4			
Opiates	N/A	N/A	0	0	0	0			
Amphetamines	N/A	N/A	0	0	0	0			
Barbiturates	N/A	N/A	0	0	0	0			
Alcohol	N/A	N/A	4	1	1	0	2		
Refusal to Test	N/A	N/A	2	1	0	0	-		



MANAGEMENT ACTIONS TURKEY POINT PLANT

- 1. An NRC Fitness for Duty inspection was conducted at Turkey Point in September of 1991 and resulted in no violations. A previous inspector follow-up item from the St. Lucie inspection regarding insufficient weekend testing was closed out during this inspection.
- During this reporting period, Roche Biomedical Laboratories 2. issued two false negative test results for blind specimens submitted by the Turkey Point Plant. One incident resulted from transcription error and the other from an identification of an accession number. Although Roche's false negative rate of 1.5% for 1991 is well below the 10% error rate allowed by the Department of Health and Human Services standards for NIDA certification, they were instructed to take steps to eliminate the type of human errors which caused these false nègatives.
- 3. FFD Reportable Events for 1991 Turkey Point Plant
 - 3.1 On July 11, 1991, in response to an anonymous allegation, a contractor supervisor was given a for-cause-test and was confirmed positive for alcohol at .04 BAC. The individual stated that he had not consumed alcohol within the Protected Area of the plant. The individual's unescorted access to the site was revoked.
 - 3.2 On August 6, 1991, in response to observed behavior, a contractor supervisor was given a for-cause-test and was confirmed positive for alcohol at .07 BAC. The individual had not yet been given unescorted access to the site and his access was denied.

- 3.3 On August 9, 1991, in response to observed behavior, a contractor supervisor was given a for-cause-test and tested positive for alcohol at .09 BAC. The individual was detected while attempting to gain access to the site and had not consumed alcohol within the Protected Area of the plant. His unescorted access to the site was revoked.
- 3.4 On September 17, 1991, in response to observed behavior, a licensee supervisor was given a for-cause-test and tested positive for alcohol at .07 BAC. The individual was detected while attempting to gain access to the site and had not consumed alcohol within the Protected Area of the site. The individual's unescorted access to the site was suspended and was later restored after completion of a rehabilitation program.



Fitne for Duty Program Performance Data Personnel Subject to 10 CFR Part 26

Company: Florida Power and Light	Location: St. Lucie Plant
Reporting Period 6 months ending: December 31,1991	Average Number with Unescorted Access for Reporting Period: 2124
Contact: J. G. West Title: Manager-Nuclear Security	Phone: (407) 694-4253 FAX: (407) 694-5084

Screening Cutoff Levels (ng/ml)


	Cutof	f Levels		Cutofi	Levels
Substance	Screen	Confirm	Substance	Screen	Confirm
Marijuana	50	10	Amphetamines	300	500
Cocaine	300	150	Phencyclidine	25	25
Opiates	300	200	Alcohol (%BAC)	.04%	.04%

Test Results

	L	icensee	Emplo	yees	Coi	ntractor	Emplo	oyees
Categories	# Tested	# Pos. Results		# Access Restored		# Pos. Results		# Access Restored
Pre-Employment	N/A				N/A			
Pre-Badging	66	0	0	0	1273	12	0	0
Periodic	N/A			a;	N/A			
For Cause	0	0	0	0	4	1	0	3
Post Accident	0	0	0	0	0	0	0	0
Random	700	0	0	0	465	2	0	0
Follow-up	14	0	0	0	8	0	0	0
Other	N/A				N/A			
Total	780	0	0	0	1750	15	0	3

NOTE:

All confirmed positive test results were above DHHS/NRC confirmation cutoff levels.



St. Lucie Plant
Pre-Badging Testing Program Results

Test Year			19	89			19	990)		-	19	91				199	2		-	199	3	
Number of Individuals Teste	:d	N	/A	N	/A	1	L589	9	123	3	,20	62]	133	9	-							
Number of Positive Tests		N	/A	N	/A		44		21	.		3		1	2								
% Positive		N	/A	N	/A	2.	.77	है 1	.70	%	1.:	15%	,	.89	8								
Graph of % Positive	5 — 4 — 3 — 2 —																						

Substance	198	1989		90	199	91	19	92	1993		
Marijuana	N/A	N/A	26	9	0	5					
Cocaine	N/A	N/A	12	5	0	5	q				
Opiates	N/A	N/A	1	0	0	0				_	
Amphetamines	N/A	N/A	0	0	0	0				-	
Barbiturates	N/A	N/A	0	1	0	0 -					
Alcohol	N/A	N/A	5	5	3	1					
Refusal to Test	N/A	N/A	0	[*] 1	0	1					

St. Lucie Plant Random Testing Program Results

Test Year			19	89				199	90	-	1	99	1			199	92		1	199	3	
Number of Tests Conducted		N	/A	1	N/A		13	92		818	95	6	1	165	5		-					
Number of Positive Tests		N	/A]	N/A	.		6		4	3			2	2	 					•	
% Positive		N	/A]	N/A		. 4	3%	•	49%	.31	.%	•	178	\$							
Graph of % Positive	5 — 4 — 3 — 2 — 1 —																-					1 1 1 1 1 1 1 1 1

Substance	198	1989		0	199	91	199	2	19	93
Marijuana	N/A	N/A	2	0	1	1	-			
Cocaine	N/A	N/A	. 2	4	2	0_	,			
Opiates	N/A	N/A	0	0	0	0				
Amphetamines	N/A	N/A	0	0	0	0				
Barbiturates	N/A	N/A	0	0	0	0				
Alcohol	N/A	N/A	2	0	0	0				
Refusal to Test	N/A	N/A	. 0	0	0	1				

THE PERSON AND THE PERSON OF T

MANAGEMENT ACTIONS ST. LUCIE PLANT

During the second half of 1991, the St Lucie Plant Fitness for Duty Program continued to meet all regulatory requirements as well as FPL Nuclear Division objectives. There were no reportable events for the St Lucie FFD Program during this period and management actions pertaining to NRC inspections and false negative test results are covered in the Turkey Point Plant report.