

\*Conditions at upstream side of TSV

Core Thermal Power	3988.0
Pump Heating	124
Cleanup Losses	-11.2
Other System Losses	-11
Turbine Cycle Usc	3988 1 MW

FIGURE: 1.1-1

HEAT BALANCE AT RATED POWER

NINE MILE POINT-UNIT 2 UPDATED SAFETY ANALYSIS REPORT




FIGURE 1.2-2

STATION ARRANGEMENT

NIAGARA MOHAWK POWER CORPORATION
NINE MILE POINT-UNIT 2 \*
UPDATED SAFETY ANALYSIS REPORT

## THIS FIGURE HAS BEEN DELETED

(SEE FIGURE 12.3-1)

**FIGURE 1.2-3** 

NIAGARA MOHAWK POWER CORPORATION NINE MILE POINT-UNIT 2 FINAL SAFETY ANALYSIS REPORT

**AMENDMENT 26** 

MAY 1986

## THIS FIGURE HAS BEEN DELETED (SEE FIGURE 12.3-2)

**FIGURE 1.2-4** 

NIAGARA MOHAWK POWER CORPORATION NINE MILE POINT-UNIT 2 FINAL SAFETY ANALYSIS REPORT

AMENDMENT 26

MAY 1986

## THIS FIGURE HAS BEEN DELETED

(SEE FIGURE 12.3-3)

**FIGURE 1.2-5** 

NIAGARA MOHAWK POWER CORPORATION NINE MILE POINT-UNIT 2 FINAL SAFETY ANALYSIS REPORT

**AMENDMENT 26** 

MAY 1986

FIGURE 1.2-6

GENERAL ARRANGEMENT REACTOR BUILDING PLAN EL.175'-0" AND EL.188'-6" SHEET 1 OF 2

> NINE MILE POINT NUCLEAR STATION - UNIT 2 SCRIBA, N.Y.

UPDATED SAFETY ANALYSIS REPORT

USAR REVISION 15

CTOBER 200

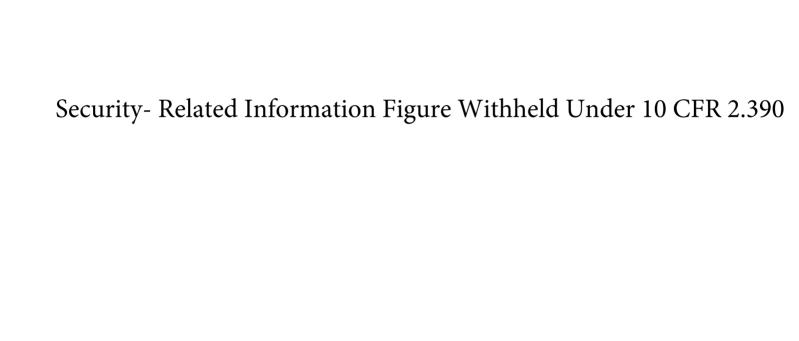
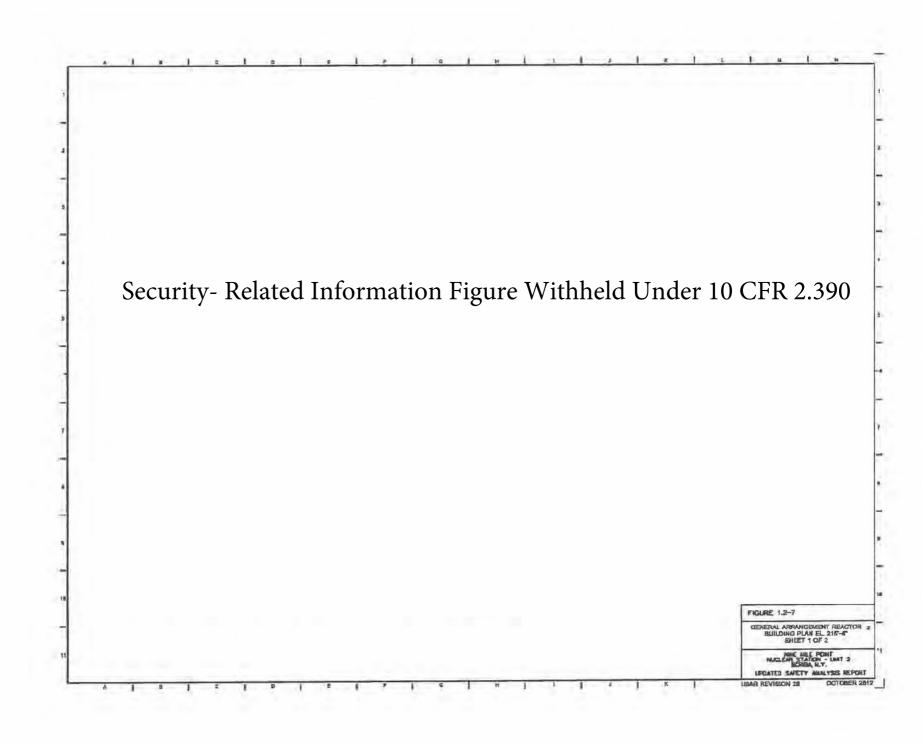


FIGURE 1.2-6

GENERAL ARRANGEMENT REACTOR BUILDING PLAN EL. 196'-0" SHEET 2 OF 2

NIAGARA MOHAWK POWER CORPORATION NINE MILE POINT-UNIT 2 UPDATED SAFETY ANALYSIS REPORT



A B C D E F G H I J K L M N Security- Related Information Figure Withheld Under 10 CFR 2.390 FIGURE 1.2-7 GENERAL ARRANGEMENT REACTOR BUILDING PLAN EL. 240'-0" SHEET 2 OF 2 NINE MILE POINT NUCLEAR STATION - UNIT 2 SCRIBA, N.Y. UPDATED SAFETY ANALYSIS REPORT USAR REVISION 22 OCTOBER 2016

Security- Related Information Figure Withheld Under 10 CFR 2.390 FIGURE 1.2-8 GENERAL ARRANGEMENT REACTOR BUILDING PLAN EL. 261'-0" And Miscellaneous sheet 1 of 2 NINE MILE POINT NUCLEAR STATION - UNIT 2

D E G

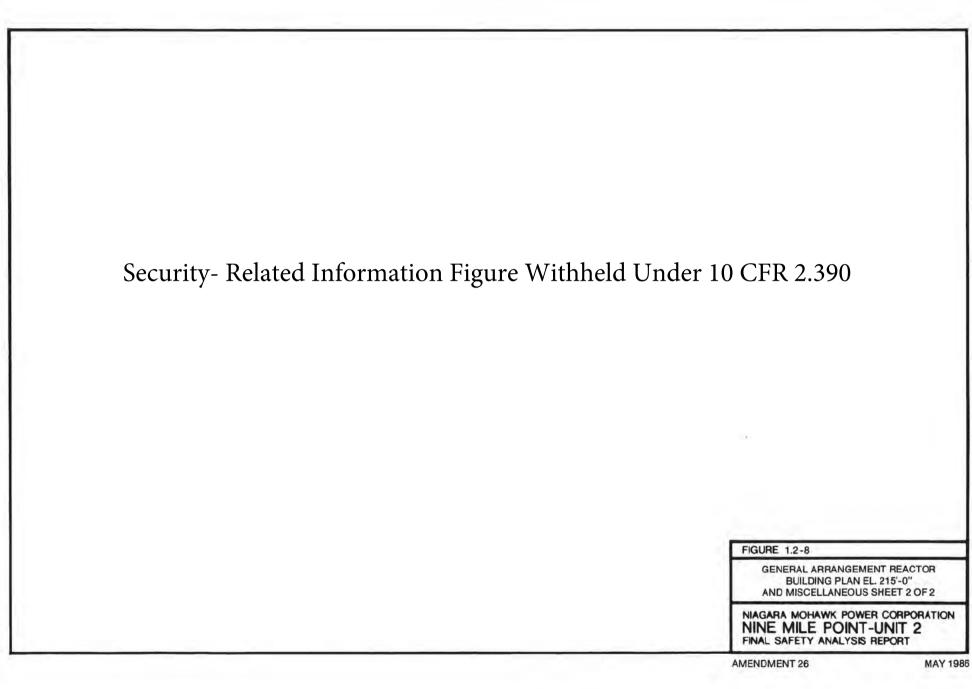
SCRIBA, N.Y.

UPDATED SAFETY ANALYSIS REPORT

USAR REVISON 22

OCTOBER 2016 \_\_\_\_

A B C D E F G H I J K L L M N

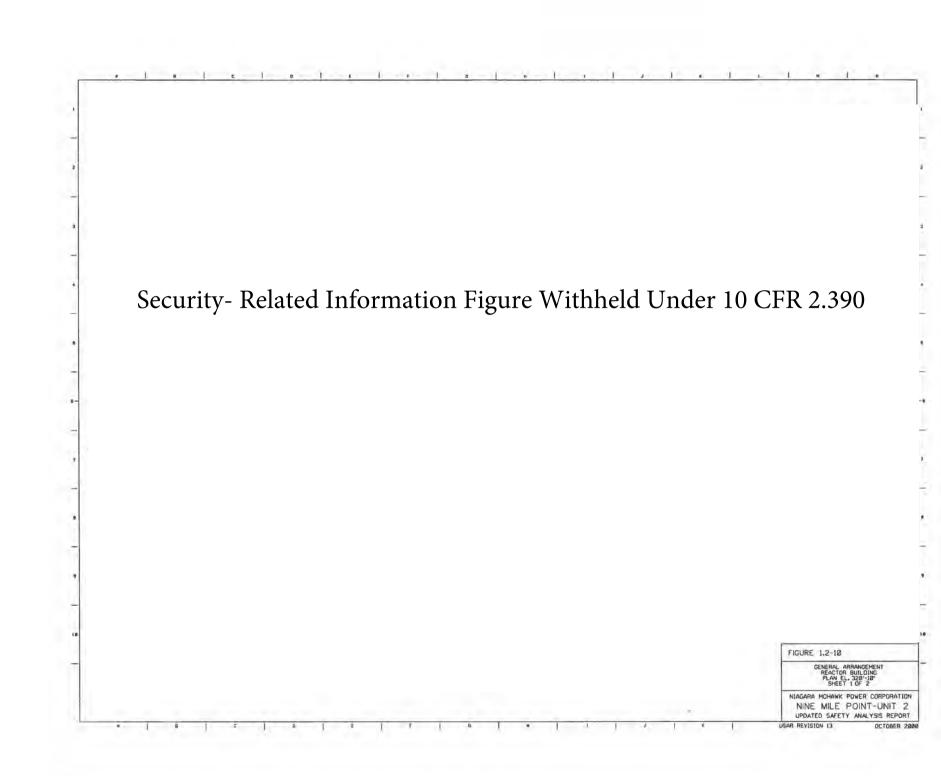


A | B | C | D | E | F | G | H | I | J | K | L | M | N Security- Related Information Figure Withheld Under 10 CFR 2.390 FIGURE: 1.2-9 GENERAL ARRANGEMENT REACTOR BUILDING PLAN EL. 289'-0" SHEET 1 OF 2 NINE MILE POINT NUCLEAR STATION - UNIT 2 SCRIBA, N.Y. UPDATED SAFETY ANALYSIS REPORT USAR REVISION 22 OCTOBER 2016

FIGURE 1.2-9

GENERAL ARRANGEMENT REACTOR BUILDING PLAN EL 306'-0" SHEET 2 OF 2

NINE MILE POINT-UNIT 2 UPDATED SAFETY ANALYSIS REPORT



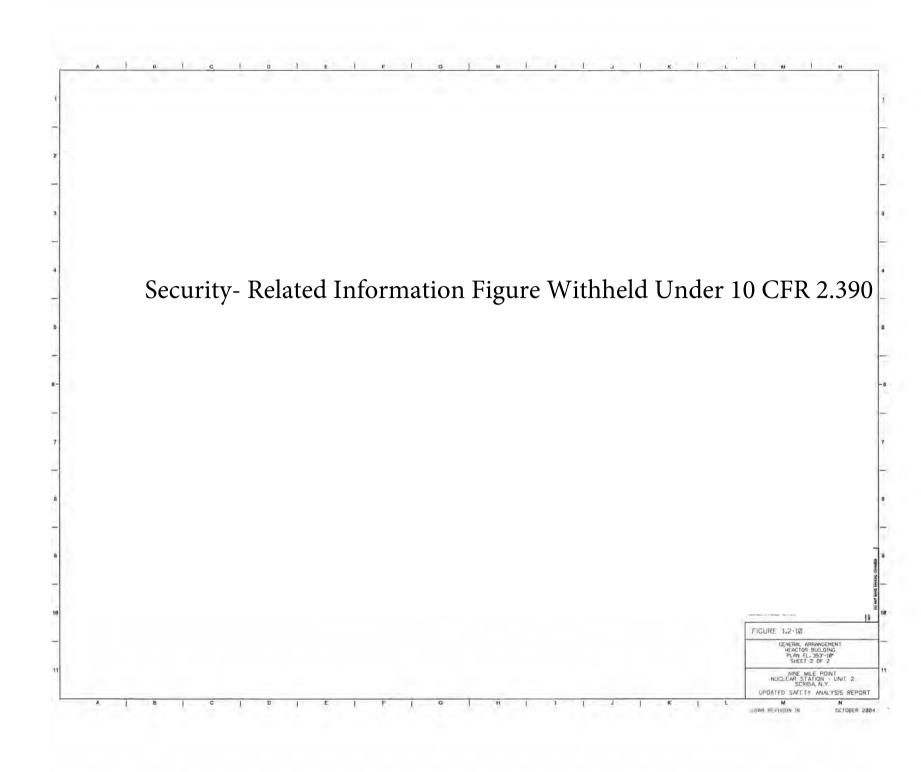


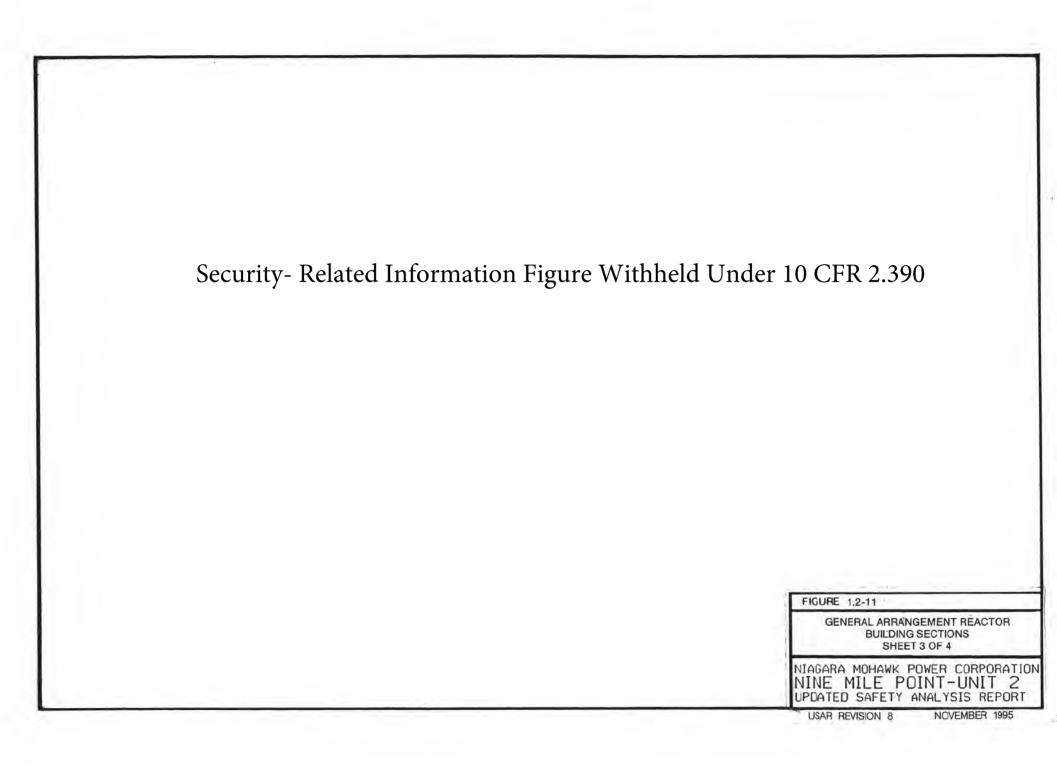
FIGURE 1.2-11

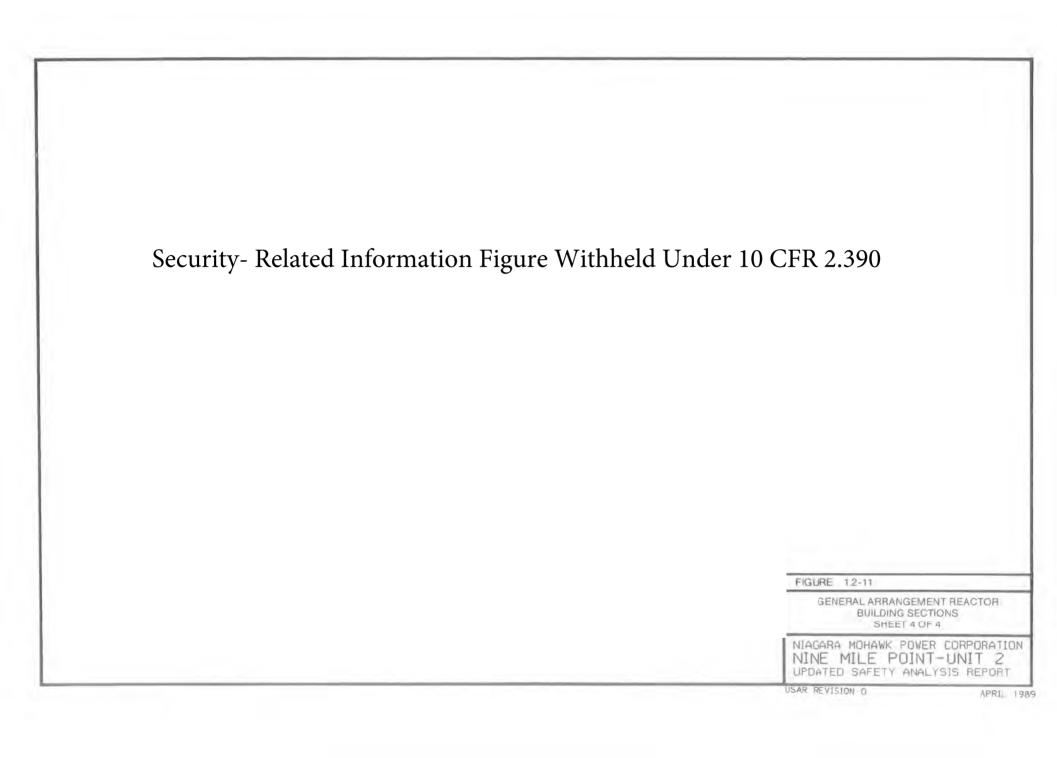
GENERAL ARRANGEMENT REACTOR BUILDING SECTIONS SHEET 1 OF 4

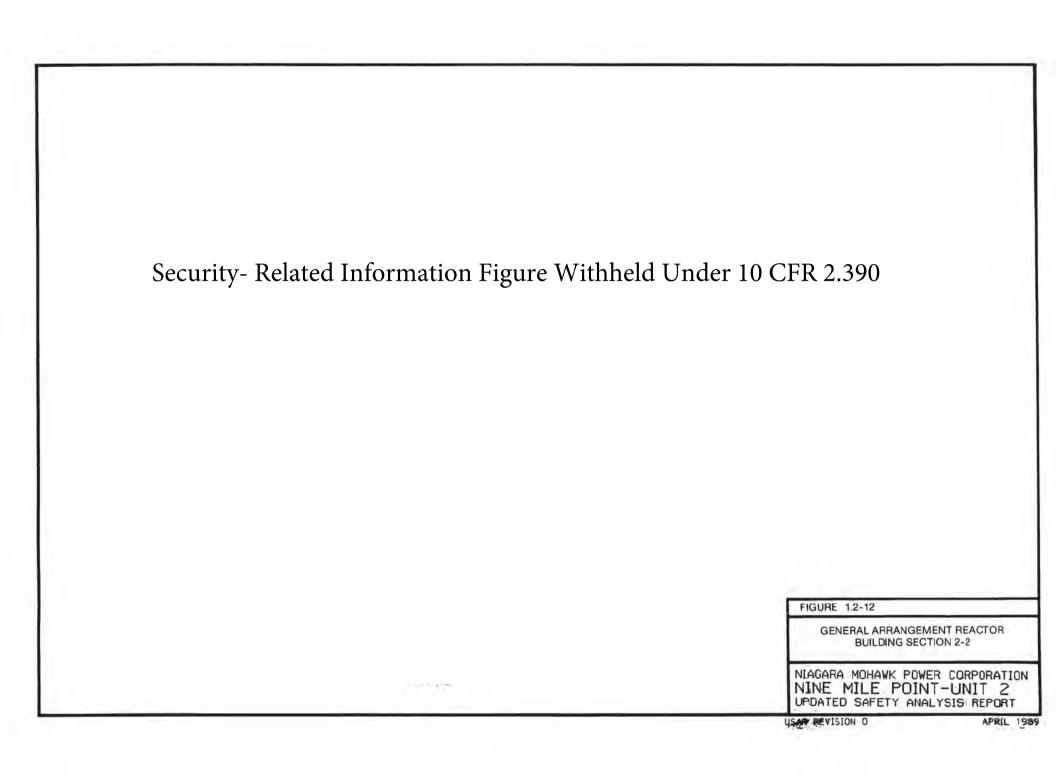
NINE MILE POINT
NUCLEAR STATION-UNIT 2
SCRIBA, NY
UPDATED | SAFETY ANALYSIS REPORT

Security- Related Information Figure Withheld Under 10 CFR 2.390 **FIGURE 1.2-11** GENERAL ARRANGEMENT REACTOR **BUILDING SECTIONS** SHEET 2 OF 4 NIAGARA MOHAWK POWER CORPORATION
NINE MILE POINT-UNIT 2 UPDATED SAFETY ANALYSIS REPORT

**APRIL 1989** 







Security- Related Information Figure Withheld Under 10 CFR 2.390 FIGURE 1.2-13 GENERAL ARRANGEMENT RADWASTE BUILDING PLAN EL 261'-0", 270'-9" AND 309'-0" SHEET 1 OF 3 NIAGARA MOHAWK POWER CORPORATION NINE MILE POINT-UNIT 2 UPDATED SAFETY ANALYSIS REPORT NOVEMBER 1998

Security- Related Information Figure Withheld Under 1	0 CFR 2.390
	BUILDING PLAN EL 261'-0", 270'-9" AND 309'-0" SHEET 2 OF 3
	NINE MILE POINT-UNIT 2 UPDATED SAFETY ANALYSIS REPORT
	USAR REVISION 19 OCTOBER 20

Security- Related Information Figure Withheld Under 10 CFR 2.390 FIGURE 1.2-13 GENERAL ARRANGEMENT RADWASTE BUILDING PLAN EL 261'-0", 270'-9" AND 309'-0" SHEET 3 OF 3 NIAGARA MOHAWK POWER CORPORATION NINE MILE POINT-UNIT 2 UPDATED SAFETY ANALYSIS REPORT USAR MEVISION 10 NOVEMBER 1998

FIGURE 1.2-14

GENERAL ARRANGEMENT RADWASTE BUILDING SECTIONS

NIAGARA MOHAWK POWER CORPORATION NINE MILE POINT-UNIT 2 UPDATED SAFETY ANALYSIS REPORT

SOURCE: EE-27A, REV 29

FIGURE 1.2-15

GENERAL ARRANGEMENT CONTROL BUILDING MAIN CONTROL ROOM - EL. 308'-0" SHEET 1 OF 4

NINE MILE POINT-UNIT 2
UPDATED SAFETY ANALYSIS REPORT

USAR REVISION 20

OCTOBER 201

SOURCE: EE-27B

FIGURE 1.2-15

GENERAL ARRANGEMENT CONTROL BUILDING RELAY & COMPUTER RODMS EL.288'-6" SHEET 2 OF 4

NINE MILE POINT-UNIT 2 UPDATED SAFETY ANALYSIS REPORT

USAR REVISION 28


DCTUBER 2812

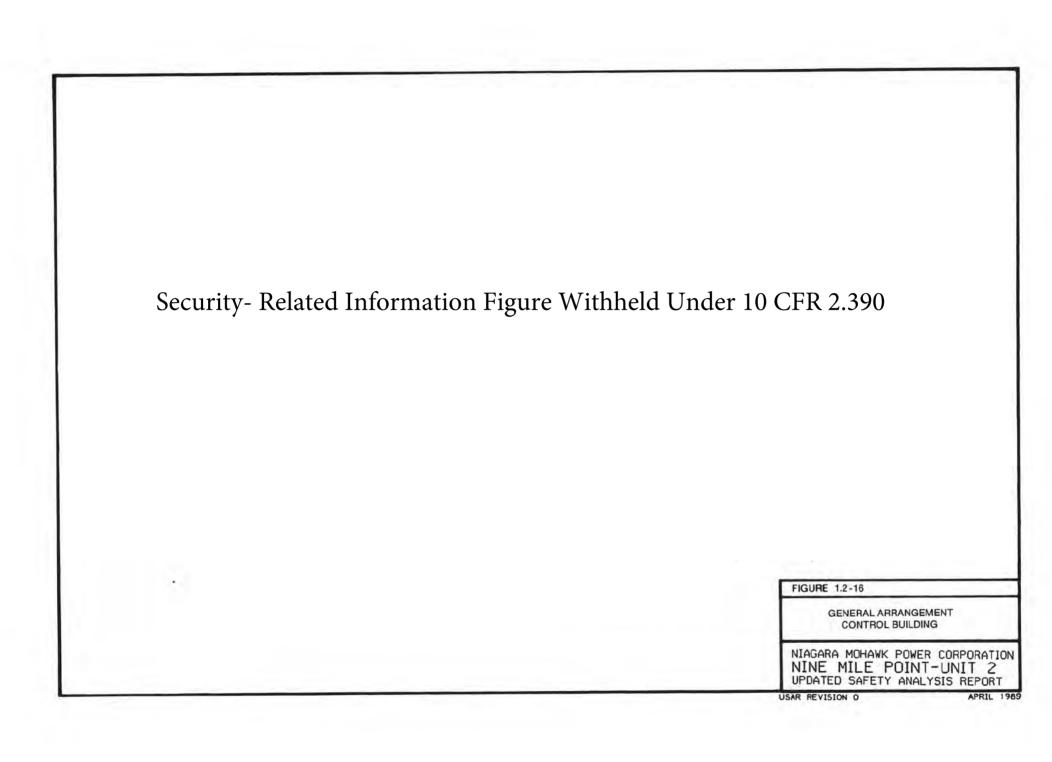
SOURCE: EE-27C, REV.17

FIGURE 1.2-15

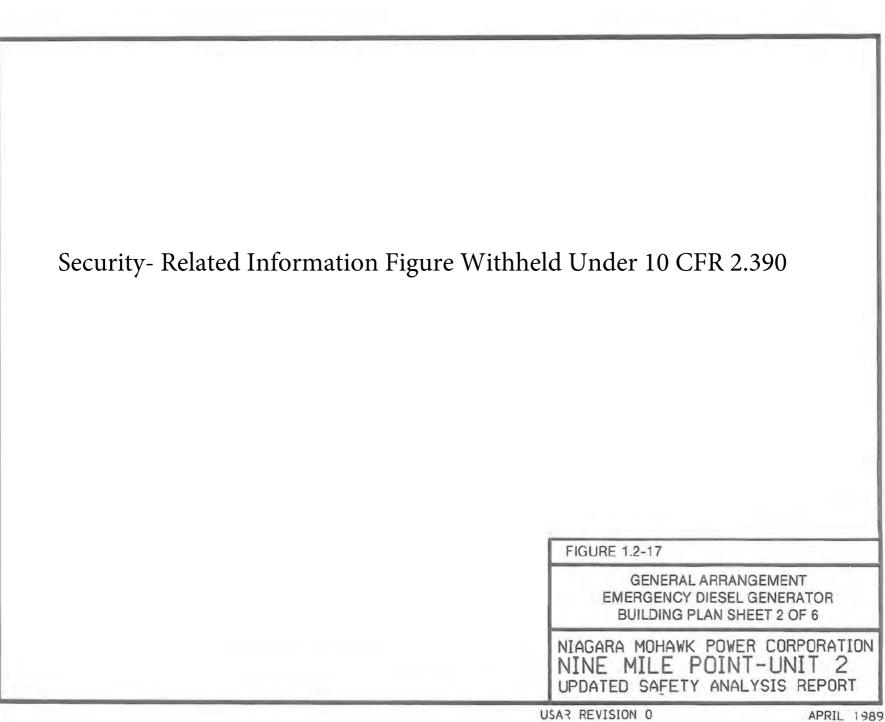
GENERAL ARRANGEMENT CONTROL BUILDING SWITCHGEAR & BATTERY ROOMS - EL. 261'-0' SHEET 3 OF 4

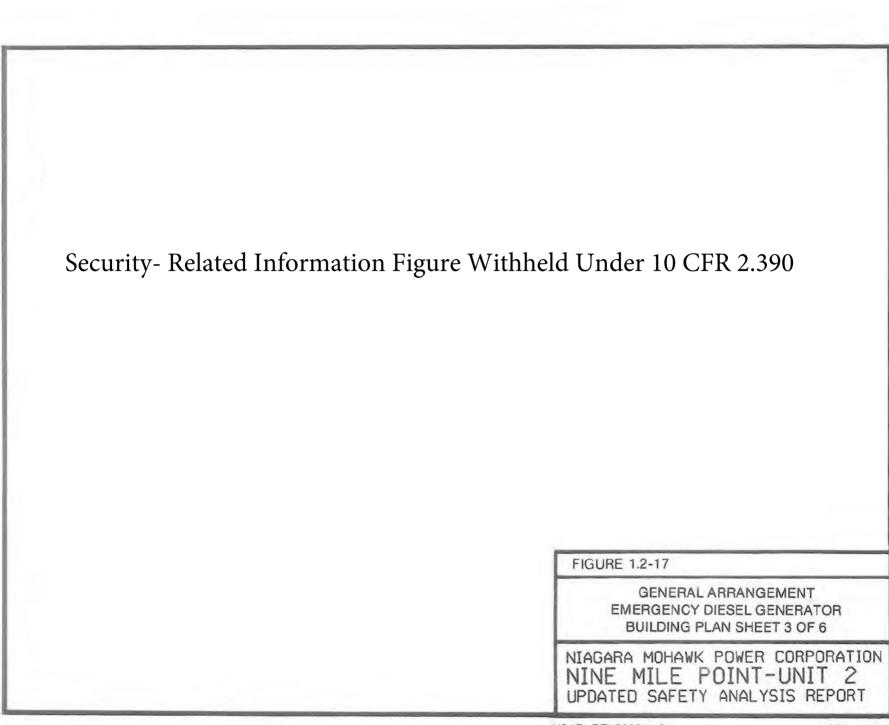
NINE MILE POINT-UNIT 2 UPDATED SAFETY ANALYSIS REPORT





Security- Related Information Figure Withheld Under 10 CFR 2.390 FIGURE 1.2-17





Security- Related Information Figure Withheld Under 10 CFR 2.390 FIGURE 1.2-17 GENERAL ARRANGEMENT EMERGENCY DIESEL GENERATOR BUILDING PLAN SHEET 4 OF 6 NIAGARA MOHAWK POWER CORPORATION NINE MILE POINT-UNIT 2 UPDATED SAFETY ANALYSIS REPORT

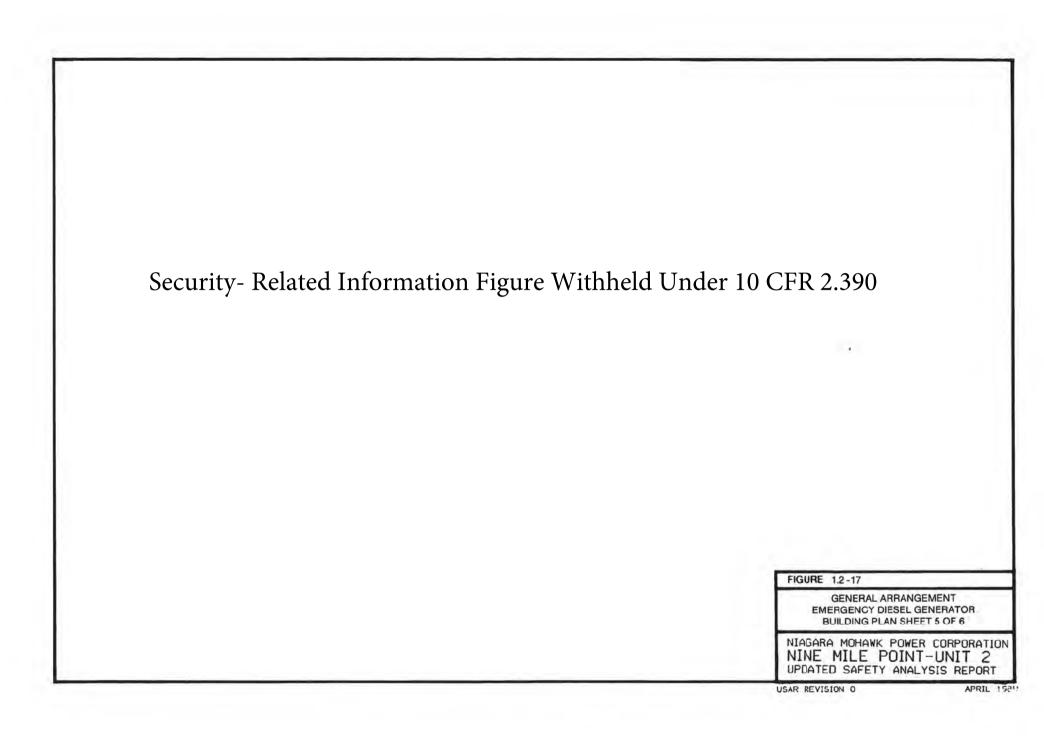


FIGURE 1.2-17

GENERAL ARRANGEMENT EMERGENCY DIESEL GENERATOR BUILDING PLAN SHEET 6 OF 6

NIAGARA MOHAWK POWER CORPORATION NINE MILE POINT-UNIT 2 UPDATED SAFETY ANALYSIS REPORT

Security- Related Information Figure Withheld Under 1	10 CFR 2.390
	FIGURE 1.2-18  GENERAL ARRANGEMENT

Security- Related Information Figure Withheld Under 10 CFR 2.390 GENERAL ARRANGEMENT TURBNE BUILDING PLAN EL 250'-0" SHEET 1 OF 2 A B C D E F G H I J K L M N Security- Related Information Figure Withheld Under 10 CFR 2.390 FIGURE 1.2-19 GENERAL ARRANGEMENT TURBINE BUILDING PLAN EL. 250'-0" SHEET 2 OF 2 NINE MILE POINT NUCLEAR STATION - UNIT 2 SCRIBA, N.Y. UPDATED SAFETY ANALYSIS REPORT USAR Revision 22 October 2016\_\_\_