ACCELERATED DISTRIBUTION DEMONSTRATION SYSTEM

,		INFORMATION	DISTRIBUTION SYSTEM	M (RIDS))					
AUTH.N	0-323 Diablo Canyor AME AUTHOR A	n Nuclear Pow	4/02/01 NOTARIZED er Plant, Unit 1, per Plant, Unit 2, c	: NO Pacific Pacific	DOCKET # Ga 05000275 Ga 05000323					
RECIP.	NAME RECIPIEN	NT AFFILIATIO	N	twol Do] = \	R				
			anch (Document Con-		•	I				
SUBJECT	SUBJECT: Forwards semiannual fitness for duty performance rept for period of Jul-Dec 1993.									
DISTRIBUTION CODE: A021D COPIES RECEIVED:LTR _ ENCL _ SIZE:										
NOTES:			- J	.		. /				
NOIES.						Α				
	RECIPIENT ID CODE/NAME	COPIES LTTR ENCL	RECIPIENT ID CODE/NAME	COPII LTTR I		1 1				
	PDV PD	1 1	PETERSON, S	1	1	D				
INTERNAL:	ACRS	1 1	NRR/DRSS/PSGB	1	1	D				
	NUDOCS-ABSTRACT	1 1 1	REG FILE 01	ī	ī	σ.				
	RGN5 . 02	1 1				S				
EXTERNAL:	NRC PDR	1 1	NSIC	1	1					

NOTE TO ALL "RIDS" RECIPIENTS:

PLEASE HELP US TO REDUCE WASTE! CONTACT THE DOCUMENT CONTROL DESK, ROOM PI-37 (EXT. 20079) TO ELIMINATE YOUR NAME FROM DISTRIBUTION LISTS FOR DOCUMENTS YOU DON'T NEED!

D

D

TOTAL NUMBER OF COPIES REQUIRED: LTTR 9 ENCL 9

•				
•		*	•	
		•	-	

Pacific Gas and Electric Company

77 Beale Street, Room 1451 P.O. Box 770000 San Francisco, CA 94177 415/973-4684 Fax 415/973-2313

Gregory M. Rueger Senior Vice President and General Manager **Nuclear Power Generation**

February 1, 1994

PG&E Letter No. DCL-94-023



U.S. Nuclear Regulatory Commission ATTN: Document Control Desk Washington, D.C. 20555

Re:

Docket No. 50-275, OL-DPR-80 Docket No. 50-323, OL-DPR-82 Diablo Canyon Units 1 and 2

Semiannual Fitness for Duty Performance Report

July - December 1993

Gentlemen:

Pursuant to 10 CFR 26.71(d), PG&E is submitting the enclosed Fitness for Duty (FFD) Performance Report for the period July through December 1993. The performance data have been compiled on the standard forms developed by NUMARC (revised January 1992) and are provided in Enclosure 1. Statistical analysis of the data was conducted and the results are provided in Enclosure 2.

During this reporting period, no licensed operators or supervisors tested positive. One 24-hour telephone notification was made as required by 10 CFR 26.73(a)(1) regarding prescription medication use. In addition, a 10 CFR 26, Appendix A 2.8(e)(4) report was submitted regarding false negative results during the implementation of our blind performance test program. As noted on the enclosed data form, individuals being screened for initial unescorted security access (pre-employment testing 60 days prior to being cleared) are tested at lower cut-off levels for marijuana and amphetamines, and are tested for three additional substances. This testing is reported under the pre-access category and is conducted in accordance with 10 CFR 26.

If you have any questions regarding the information enclosed or other FFD Program activities, please contact William F. Ryan, PG&E FFD Supervisor, at (805) 545-4772.

Sincerely.

Gregory M. Rueger

Richard E. Enkeboll, NUMARC cc:

Mary H. Miller Kenneth E. Perkins Sheri R. Peterson Diablo Distribution

Enclosures

6356S/BDP/2200


9402100186 940201 PDR ADDCK 05000275

•

•

ENCLOSURE 1

FITNESS FOR DUTY PERFORMANCE DATA JULY - DECEMBER 1993




Fitness for Duty Program Performance Data Personnel Subject to 10CFR26

December 31, 1993 PACIFIC GAS AND ELECTRIC COMPANY 6 Months Ending Company DIABLO CANYON POWER PLANT Location (805) 545-4772 WILLIAM F. RYAN, FITNESS FOR DUTY SUPERVISOR Phone (including area code) **Contact Name** X Cutoffs: Screen/Confirmation (ng/ml) Appendix A to 10CFR26 **Pre-employment Screening Barbiturates** 300 / 250 20 / 10 **Amphetamines** 300 / 250 <u>Marijuana</u> Benzodiazepines 300 / 250 25 / 25 Cocaine **Phencyclidine** 300 / 150 Methaqualone 300 / 100 .04% 300 / 300 Alcohol (% BAC) **Opiates**

Testing Results		Licensee I	Employees	_	Term Personnel	Short-Term Contractor Personnel		
Average Number with Unescorted Access: 3063		1931		110	32 [*]			
Categories		# Tested	# Positive	# Tested	# Positive	# # Tested Positiv		
Pre-Access		54	0	83	0	200	3	
For Post-accident		0	0	0	0	0	0	
Cause	Observed behavior	0	0	1	1	0	0	
Random		1069	0	522	0	25	0	
Follow-up		19	0	26	1	6	0	
Other**		12	0	92	0	1	0	
Total		1154	0	724	2	232	3	

^{*} Includes long- and short-term contractors; differentiation between the two is not obtainable


^{**} Testing of FFD Administrative Staff



Breakdown of Confirmed Positive Tests for Specific Substances

	Marijuana¹	Cocaine	Opiates	Amphe- tamines	Phency- clidine			Methamph/ Cocaine			
Licensee Employees	0	0	0	0	0	0	0	0			
Long-Term Contractors	0	1	0	1	0	0	0	0			
Short-Term Contractors	1	0	0	1	0	1	0	0			Α
Total	1	1	0	2	0	1	0	0			5

¹ Positive result at lower, pre-employment cut-off level.



ENCLOSURE 2

STATISTICAL ANALYSIS FOR REPORTING PERIOD JULY - DECEMBER 1993

- 1. There are no random positive results during this reporting period. During 1993, the random positive rate decreased to 0.11 percent, continuing the downward trend as seen in previous reporting periods.
- 2. Analysis of the data indicates that for the year ending December 31, 1993, 104.8 percent of the average eligible population were tested.

•

-

.

•

•