LTR-14-0140

Enclosure 7 Licensing Approach DSRS 3.7-3.8 Topics (REDACTED)

•

-

## generation



## Licensing Approach for DSRS 3.7-3.8 Topics

March 25, 2014 (Redacted Version)

This material is based upon work supported by the Department of Energy under Award Number DE-NE0000583.

This information was prepared as an account of work sponsored by an agency of the United States Government. Neither the United States Government nor any agency thereof, nor any of their employees, makes any warranty, express or implied, or assumes any legal liability or responsibility for the accuracy, completeness, or usefulness of any information, apparatus, product, or process disclosed, or represents that its use would not infringe privately owned rights. Reference herein to any specific commercial product, process, or service by trade name, trademark, manufacturer, or otherwise does not necessarily constitute or imply its endorsement, recommendation, or favoring by the United States Government or any agency thereof.

© 2014 Generation mPower and Bechtel Power Corporation. ALL RIGHTS RESERVED. This document is the property of Generation mPower LLC ("GmP") and Bechtel Power Corporation, Inc. (BPC)

This is a pre-application document and includes preliminary B&W mPower reactor design or design supporting information and is subject to further internal review, revision, or verification.



- Objectives
- Seismic Site Interface Requirements
  - Farhang Ostadan / Michael McHood
- Key Locations for Seismic Response
  - Michael McHood
- Dynamic Soil Pressure
  - Jack Demitz / Farhang Ostadan
- Conclusions



- Discuss specific guideline topics in DSRS for seismic area
- Share proposed plans to address NRC guidance
- Solicit feedback

## **Seismic Site Interface Requirements**

© 2014 Generation mPower, LLC and Bechtel Power Corporation. ALL RIGHTS RESERVED

4



- Review the following two items related to Draft DSRS 3.7.1 and 3.7.2
  - 1. Confirm seismic site interface requirements for applicability of the Certified Design to a candidate site
  - 2. Discuss and agree on site-specific SSI analysis requirements

## **Applicability of the Certified Design**

 Seismic applicability of the certified design to specific site condition follows DC/COL-ISG-017

© 2014 Generation mPower, LLC and Bechtel Power Corporation. ALL RIGHTS RESERVED

## **Applicability of the Certified Design**

- DC/COL-ISG-017
  - 5.1 Position on Comparison of CSDRS with the Site-Specific Seismic Demand
    - 5.1.3 Embedded Structures Analyzed as Embedded Structures in the Certified Design

"The procedure described in Section 3.1.3 of the NEI white paper (Ref. 3) is acceptable with the following considerations. The procedure in Section 3.1.3 of Ref. 3 states that the envelope of the CSDRS-based FIRS for all the generic soil properties is obtained and used for the comparison. This is acceptable if the design loads and the in-structure response spectra were based on the envelope of all the generic soil profiles in the DCD."

## **Applicability of the Certified Design**

- NEI white paper (Ref. 3)
  - 3.1.3 Embedded Structures Analyzed as Embedded Structures in the Certified Design

"If, in the certified design, CSDRS is used as outcrop motion in the free field at the foundation level of the structure, the CSDRS-based foundation motion is the same as the CSDRS. For this evaluation, CSDRS can be compared with the FIRS computed as outcrop (SCOR) motion for design applicability evaluation."

## **Applicability of the Certified Design**

#### SUMMARY

 Draft DSRS 3.7.1 and 3.7.2 did not change the basis for seismic evaluation of the applicability of the certified design to a candidate site

 mPower will follow DC/COL-ISG-017 to assess applicability of the mPower design to a candidate site

9

## **Site Specific SSI Analysis**

- DC/COL-ISG-017
  - 5.2 Position on Site-Consistent Seismic Input and Soil Profiles Properties for the SSI

"When a site-specific SSI analysis is conducted, two approaches are acceptable to obtain the site-consistent seismic input for the SSI analysis. Either one of the two approaches can be used for this purpose. However, before conducting a detailed SSI analysis, it is essential to demonstrate that the PBSRS are enveloped by the FIRS convolved up to the surface using the three soil properties for the SSI model—upper bound, best estimate, and lower bound. The basic steps of these two options are described below. Whichever option is chosen, the detailed steps in the selected approach must be followed, as described in the NEI white paper (Ref. 3) for the first approach and the BNL report (Ref. 4) for the second."

## Site Specific SSI Analysis

- NEI white paper describes the process for computing FIRS and PBSRS. The FIRS can be used as SSI input motion for site specific SSI analysis as long as the envelope of the amplified surface motion using FIRS as input in the deterministic soil column analysis (typically 3 columns) exceeds probabilistically derived site specific PBSRS at the surface for both horizontal and vertical motions.
- If the check can not be made, the SSI input motion needs to be modified (or additional soil columns considered) so the surface motion exceeds PBSRS

## **Site Specific SSI Analysis**

#### Draft DSRS 3.7.1 (I.1.A):

- Requires generation of PBSRS for H and V motions at the surface
- Requires generation of PBRS for H and V motions at various elevations
- Requires deterministic SSI analysis to be based on the free-field motion that envelops PBSRS and PBRS at multiple elevations
- For sites with uniform velocity, PBSRS and one PBRS at central depth are considered adequate
- For sites with unusual velocity characteristics one or more additional depths are selected to generate PBRS

## Site Specific SSI Analysis

#### DISCUSSION

- For COL applicant, it is not clear how many PBRS are needed and the requirement for selection of the additional elevations are not described
- It is to be noted that both deterministic and probabilistic site response analysis capture the site profile stratigraphy and soil property variation in the response even for non-uniform soil sites

13

### generation

#### mPower

## **Site Specific SSI Analysis**

#### SUMMARY

- It is suggested that the two site-specific motions, PBSRS at the surface,
  be considered for checking the adequacy and/or modification of the FIRS for site specific SSI analysis
- No additional PBRS are deemed necessary for site specific analysis

# m**Power**

generation

## **Key Locations for Seismic Response**

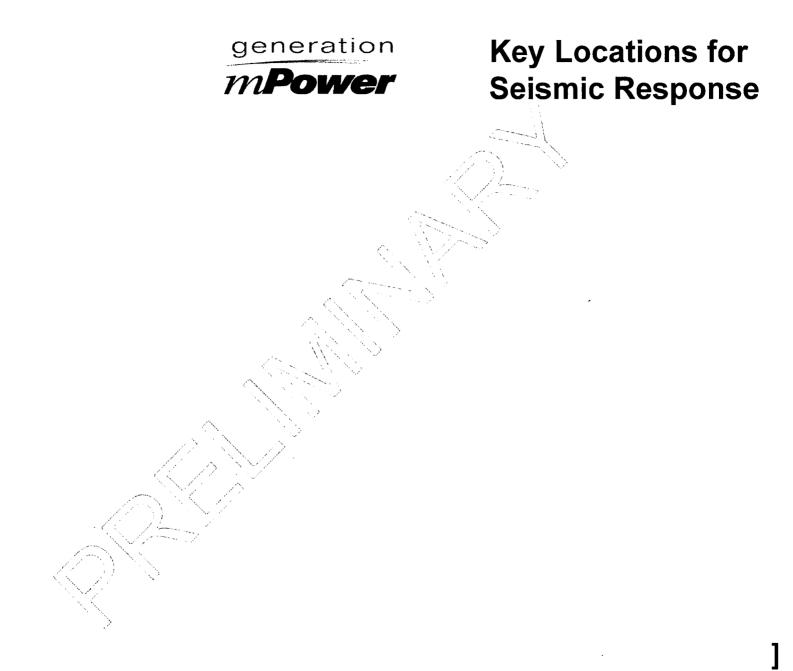
© 2014 Generation mPower, LLC and Bechtel Power Corporation. ALL RIGHTS RESERVED



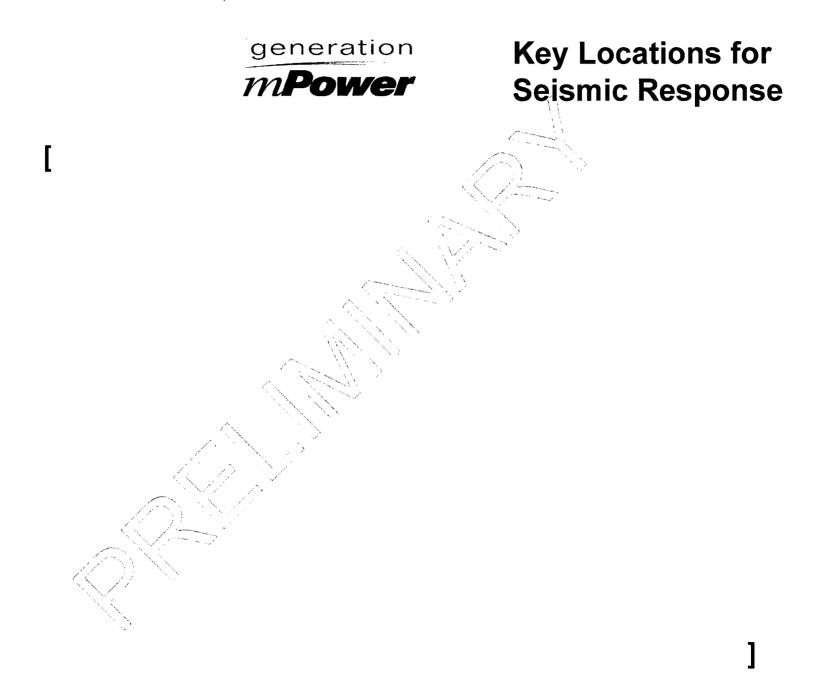
## **Key Locations for Seismic Response**

• After a seismic event, recorded responses at selected key locations can be used for post event evaluation


© 2014 Generation mPower, LLC and Bechtel Power Corporation. ALL RIGHTS RESERVED











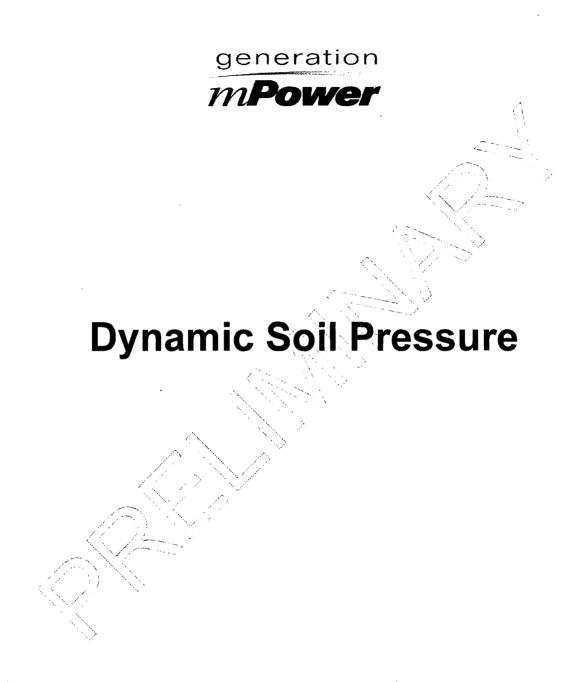




## **Locations for Seismic Instrumentation**

- Some of the proposed key locations may not be appropriate for instrumentation due to heat or radiation concerns and/or accessibility for maintenance (e.g. Reactor Vessel Upper Support).
- Will Regulatory Guide 1.12 "Nuclear Power Plant Instrumentation for Earthquakes" be revised in the near future?

© 2014 Generation mPower, LLC and Bechtel Power Corporation. ALL RIGHTS RESERVED



## **Dynamic Soil Pressure**

- Draft DSRS Section 3.8.4 provides guidance consistent with SRP 3.8.4 Rev. 4 for the calculation of dynamic soil pressure
- Consideration of dynamic lateral soil pressures on embedded walls is acceptable if the lateral pressure loads are evaluated for the governing of the following three cases:
  - Sum of the static earth pressure plus dynamic earth pressure calculated in accordance with ASCE 4-98 Section 3.5.3.2(2) {Wood Method}
  - 2. Sum of the static earth pressure plus dynamic earth pressure calculated using an embedded SSI/Finite Element Model
  - 3. Fraction of passive pressure that is effectively mobilized. Should include fraction of passive earth pressure assumed in stability calculations performed in accordance with SRP 3.8.5





## **Dynamic Soil Pressure**

The basis for Wood solution is not directly applicable to the mPower design:

© 2014 Generation mPower, LLC and Bechtel Power Corporation. ALL RIGHTS RESERVED

