

NUREG-2157
TRACKED CHANGES

## Waste Confidence Generic Environmental Impact Statement

## **Draft Report for Comment**

This TRACKED CHANGES version of the Waste Confidence Draft Generic Environmental Impact Statement (DGEIS) shows changes made since the DGEIS was submitted to the Commission for their review in June 2013. The Commission-review version of the DGEIS can be found in ADAMS under ML13150A347. Do not use this TRACKED CHANGES version of the DGEIS for submitting comments. Please use the official Draft For Public Comment version available at http://pbadupws.nrc.gov/docs/ML1322/ML13224A106.pdf and in ADAMS under ML13224A106.

## AVAILABILITY OF REFERENCE MATERIALS IN NRC PUBLICATIONS

#### **NRC Reference Material**

As of November 1999, you may electronically access NUREG-series publications and other NRC records at NRC's Public Electronic Reading Room at <a href="http://www.nrc.gov/reading-rm.html">http://www.nrc.gov/reading-rm.html</a>. Publicly released records include, to name a few, NUREG-series publications; Federal Register notices; applicant, licensee, and vendor documents and correspondence; NRC correspondence and internal memoranda; bulletins and information notices; inspection and investigative reports; licensee event reports; and Commission papers and their attachments.

NRC publications in the NUREG series, NRC regulations, and Title 10, "Energy," in the *Code of Federal Regulations* may also be purchased from one of these two sources.

 The Superintendent of Documents U.S. Government Printing Office Mail Stop SSOP Washington, DC 20402–0001 Internet: bookstore.gpo.gov

Telephone: 202-512-1800 Fax: 202-512-2250

 The National Technical Information Service Springfield, VA 22161–0002

www.ntis.gov

1-800-553-6847 or, locally, 703-605-6000

A single copy of each NRC draft report for comment is available free, to the extent of supply, upon written request as follows:

Address: U.S. Nuclear Regulatory Commission

Office of Administration Publications Branch

Washington, DC 20555-0001

E-mail: <u>DISTRIBUTION.RESOURCE@NRC.GOV</u>

Facsimile: 301-415-2289

Some publications in the NUREG series that are posted at NRC's Web site address <a href="http://www.nrc.gov/reading-rm/doc-collections/nuregs">http://www.nrc.gov/reading-rm/doc-collections/nuregs</a> are updated periodically and may differ from the last printed version. Although references to material found on a Web site bear the date the material was accessed, the material available on the date cited may subsequently be removed from the site.

#### Non-NRC Reference Material

Documents available from public and special technical libraries include all open literature items, such as books, journal articles, transactions, *Federal Register* notices, Federal and State legislation, and congressional reports. Such documents as theses, dissertations, foreign reports and translations, and non-NRC conference proceedings may be purchased from their sponsoring organization.

Copies of industry codes and standards used in a substantive manner in the NRC regulatory process are maintained at—

The NRC Technical Library Two White Flint North 11545 Rockville Pike Rockville, MD 20852–2738

These standards are available in the library for reference use by the public. Codes and standards are usually copyrighted and may be purchased from the originating organization or, if they are American National Standards, from—

American National Standards Institute 11 West 42<sup>nd</sup> Street New York, NY 10036–8002 www.ansi.org 212–642–4900

Legally binding regulatory requirements are stated only in laws; NRC regulations; licenses, including technical specifications; or orders, not in NUREG-series publications. The views expressed in contractor-prepared publications in this series are not necessarily those of the NRC.

The NUREG series comprises (1) technical and administrative reports and books prepared by the staff (NUREG–XXXX) or agency contractors (NUREG/CR–XXXX), (2) proceedings of conferences (NUREG/CP–XXXX), (3) reports resulting from international agreements (NUREG/IA–XXXX), (4) brochures (NUREG/BR–XXXX), and (5) compilations of legal decisions and orders of the Commission and Atomic and Safety Licensing Boards and of Directors' decisions under Section 2.206 of NRC's regulations (NUREG–0750).

**DISCLAIMER:** This report was prepared as an account of work sponsored by an agency of the U.S. Government. Neither the U.S. Government nor any agency thereof, nor any employee, makes any warranty, expressed or implied, or assumes any legal liability or responsibility for any third party's use, or the results of such use, of any information, apparatus, product, or process disclosed in this publication, or represents that its use by such third party would not infringe privately owned rights.



NUREG-2157
TRACKED CHANGES

# Waste Confidence Generic Environmental Impact Statement

## **Draft Report for Comment**

Manuscript Completed: August 2013 Date Published: September 2013

Waste Confidence Directorate
Office of Nuclear Material Safety and Safeguards
U.S. Nuclear Regulatory Commission
Washington, D.C. 20555-0001

1	COMMENTS ON DRAFT REPORT					
2 3 4 5 6	Any interested party may submit comments on this report for consideration by the NRC. Please send comments by the end of the comment period specified in the <i>Federal Register</i> notice announcing the availability of this report. There are many ways to submit comments on the draft GEIS.					
7	Submit comments on	line at www.regulations.gov using Docket ID No. NRC-2012-0246				
8	E-mail comments to	Rulemaking.Comments@nrc.gov, citing Docket ID No. NRC-2012-0246				
9 10 11 12	Mail comments to	Secretary U.S. Nuclear Regulatory Commission Washington, DC 20555-0001 ATTN: Rulemakings and Adjudications Staff				
13 14 15 16	Fax comments to	Secretary U.S. Nuclear Regulatory Commission 301-415-1101, citing Docket ID No. NRC-2012-0246				
17 18 19		nts to 11555 Rockville Pike, Rockville, Maryland 20852, between n. (Eastern Time) on Federal workdays; telephone 4-301-415-1677.				
20 21	For any questions about	ut the material in this report, please contact:				
22 23 24 25 26 27 28	Sarah Lopas Mail Stop: 3WFN-14C6 U.S. Nuclear Regulator Washington, DC 20555 Phone: 301-287-0675 E-mail: sarah.lopas@n	ry Commission 5-0001				
29 30 31	record and entered into	ony comments that you submit to the NRC will be considered a public the Agencywide Documents Access and Management System vide information you would not want to be publicly available.				

**Abstract** 

1

2 3 4 5 6 7	In 2010, the Commission published an updated Waste Confidence decision and rule that included an Environmental Assessment and finding of no significant impact. In response to the 2010 update, several groups filed a lawsuit in the U.S. Court of Appeals for the District of Columbia Circuit challenging the 2010 Rule on grounds primarily relating to aspects of the National Environmental Policy Act of 1969, as amended, (NEPA) analysis in the Environmental Assessment.
8 9 10 11 12 13 14	The objective of this draft <i>Waste Confidence Generic Environmental Impact Statement</i> (draft GEIS) is to examine the potential environmental impacts that could occur as a result of the continued storage of spent nuclear fuel (spent fuel) at at-reactor and away-from-reactor sites until a repository is available. For the resource areas considered, this draft GEIS attempts to establish generic impact determinations that would be applicable to a wide range of existing and potential future spent fuel storage sites. While some site-specific information is used in developing the generic impact determinations, the NRC does not intend for this draft GEIS to replace the NEPA analysis associated with any individual site licensing action.
16 17 18 19 20 21 22 23 24 25	The draft GEIS is intended to improve the efficiency of the NRC's licensing processes by (1) providing an evaluation of the environmental impacts that may occur as a result of continuing to store spent fuel at at-reactor or away-from-reactor sites until a repository is available, (2) identifying the types and assessing the magnitude of environmental impacts where generic findings can be established, and (3) providing the regulatory basis for the NRC's proposed amendments to regulations in Title 10 of the <i>Code of Federal Regulations</i> Part 51, "Environmental Protection Regulations for Domestic Licensing and Related Regulatory Functions." To accomplish these objectives, the draft GEIS makes maximum use of existing environmental impact determinations, site-specific data, publicly available literature, and public comments received during the scoping period for the draft GEIS.
26 27 28 29 30	The draft GEIS evaluates alternatives to the proposed action, including a no-action alternative (site-specific licensing review), a GEIS-only option, and a policy statement. The proposed action would have the same potential environmental impacts as any of the alternatives evaluated. However, as shown in the quantitative analysis of costs, the cost for the proposed action is less than the cost for any of the alternatives.

September 2013 iii Draft NUREG-2157

Abs	tract .			iii
Figu	res			xix
Tabl	es			xxi
Exe	cutive	Sumn	nary	xxiii
Abb	reviat	tions/A	cronyms	lxv
Unit	s of N	/leasur	e	lxix
1.0	Intr	oductio	on	1-1
	1.1	Histor	y of Waste Confidence	1-1
	1.2	Scope	of the Generic Environmental Impact Statement	1-4
	1.3	Purpo	se of the Generic Environmental Impact Statement	1-5
	1.4	Propo	sed Federal Action	1-5
	1.5	Purpo	se of and Need for the Proposed Action	1-6
	1.6	Altern	atives	1-6
		1.6.1	No-Action Alternative	1-6
		1.6.2	Other Reasonable Alternatives	1-7
			1.6.2.1 GEIS-Only Alternative	
			1.6.2.2 Policy-Statement Alternative	
		1.6.3	Alternatives Considered but Eliminated	
			1.6.3.2 Implementing Additional Regulatory Requirements	
		1.6.4	Comparison of Reasonable Alternatives	1-10
	1.7	Public	and Agency Involvement	1-10
		1.7.1	Scoping Process	1-10
		1.7.2	Cooperating Agencies	1-11
	1.8	Analyt	ical Approach	1-11
		1.8.1	Approach to Impact Assessment	1-11
		1.8.2	Timeframes Evaluated	1-12
		1.8.3	Analysis Assumptions	1-14
		1.8.4	Other Environmental Analyses	1-18
		1.8.5	Significance of Environmental Impacts	
		1.8.6	Issues Eliminated from Review in this GEIS	

		1.8.7	Draft GEIS Contents	1-25
	1.9	Other	Applicable Federal Requirements	1-26
	1.10	Refere	ences	1-27
2.0	Ger	neric Fa	acility Descriptions and Activities	2-1
	2.1	Gener	ric Facility Descriptions	2-1
		2.1.1	At-Reactor Continued Storage Site Descriptions	2-1
			<ul><li>2.1.1.1 General Description of Single-Unit Nuclear Power Plant</li><li>2.1.1.2 General Description of Multiple-Unit Nuclear Power Plan</li></ul>	Site2-2 t
			Sites	
			2.1.1.3 Reactor and Fuel Technologies	
		2.1.2	Onsite Spent Fuel Storage and Handling2.1. Spent Fuel Pools	
			2.1.2.1 Spent Fuel Fools	
		2.1.3	Away-from-Reactor ISFSIs	
		2.1.4	Dry Transfer System	
	2.2		ric Activity Descriptions	
		2.2.1	Short-Term Storage Activities	
			2.2.1.1 Decommissioning Activities during Short-Term Storage	
			2.2.1.2 Activities in Spent Fuel Pools	2-25
			2.2.1.3 Activities at At-Reactor ISFSIs	
			2.2.1.4 Activities at Away-from-Reactor ISFSIs	
		2.2.2	Long-Term Storage Activities	
			2.2.2.1 Construction and Operation of a DTS	
			2.2.2.2 Replacement of Storage and Handling Facilities	
		2.2.3	Indefinite Storage Activities	
	2.3	Refere	ences	2-29
3.0		Affected Environment		
	3.1	Land I	Use	3-1
	3.2	Socio	economics	3-5
		3.2.1	Employment and Income	3-6
		3.2.2	Taxes	3-8
		3.2.3	Demography	3-8
		3.2.4	Housing	3-9
		3.2.5	Public Services	3-9
		3.2.6	Transportation	3-10

$\sim$				
( )	n	te	n	tc
_	OI I	ı		u

3.3	Enviro	nmental J	Justice	3-10	
3.4	Climate and Air Quality				
	3.4.1	Climate		3-14	
	3.4.2	Greenho	ouse Gases	3-14	
	3.4.3	Criteria I	Pollutants	3-15	
3.5	Geolog		oils		
3.6		••	Quality and Use		
3.7			uality and Use		
3.8			ources		
	3.8.1		Vegetation and Habitats		
	3.8.2	•	and Wetland Vegetation and Habitats		
	3.8.3		and wonding vogetation and napitate		
3.9			/		
5.5	3.9.1		Habitats		
	3.9.1	3.9.1.1	Freshwater Systems		
		3.9.1.2	Estuarine Ecosystems		
		3.9.1.3	Marine Ecosystems		
	3.9.2	Aquatic	Organisms	3-27	
		3.9.2.1	Fish		
		3.9.2.2	Aquatic Macroinvertebrates		
		3.9.2.3 3.9.2.4	Zooplankton Phytoplankton and Aquatic Macrophytes		
		3.9.2.5	Other Aquatic Invertebrates and Vertebrates		
		3.9.2.6	Aquatic Vegetation		
3.10	Specia	I Status S	Species and Habitats	3-30	
			Itural Resources		
3.12	Noise.			3-34	
3.13	Aesthe	etics		3-35	
3.14	Waste	Manager	ment	3-35	
		-	vel Radioactive Waste		
			/aste		
		3.14.3 Hazardous Waste			
		3.14.4 Nonradioactive, Nonhazardous Waste			
245					
J.15	iransp	ortation .		3-39	

	3.16	Public	and Occupational Health	3-40
		3.16.1	Radiological Exposure	3-40
			3.16.1.1 Regulatory Requirements for Occupational Exposure	
			3.16.1.2 Regulatory Requirements for Public Exposure	
			Radiological Exposure from Naturally Occurring and Artificial Sources	
			Occupational Hazards	
			ences	
4.0	Env		ental Impacts of At-Reactor Continued Storage of Spent Fuel	
	4.1	Land l	Jse	
		4.1.1	Short-Term Storage	
		4.1.2	Long-Term Storage	4-5
		4.1.3	Indefinite Storage	4-6
	4.2	Socioe	economics	4-6
		4.2.1	Short-Term Storage	4-7
		4.2.2	Long-Term Storage	4-8
		4.2.3	Indefinite Storage	4-9
	4.3	Enviro	nmental Justice	4-9
		4.3.1	Short-Term Storage	4-11
		4.3.2	Long-Term Storage	4-12
		4.3.3	Indefinite Storage	4-14
	4.4	Air Qu	ality	4-14
		4.4.1	Short-Term Storage	4-15
		4.4.2	Long-Term Storage	4-17
		4.4.3	Indefinite Storage	4-18
	4.5	Climat	e Change	4-19
		4.5.1	Short-Term Storage	4-19
		4.5.2	Long-Term Storage	
		4.5.3	Indefinite Storage	4-21
	4.6	Geolo	gy and Soils	
		4.6.1	Short-Term Storage	4-21
		4.6.2	Long-Term Storage	
		4.6.3	Indefinite Storage	
	4.7	Surfac	e-Water Quality and Use	

	4.7.1	4.7.1.1	erm StorageSpent Fuel Pools	4-23
		4.7.1.2	ISFSIs	
			Conclusion	
	4.7.2		rm Storage	
	4.7.3		e Storage	
4.8	Ground	dwater Qu	uality and Use	4-26
	4.8.1	Short-Te	rm Storage	
		4.8.1.1	Spent Fuel Pools	
		4.8.1.2	ISFSIs Conclusion	
	4.0.0			
			rm Storage	
	4.8.3		e Storage	
4.9			urces	
	4.9.1		rm Storage	
			Spent Fuel Pools	
		4.9.1.2	Conclusion	
	4.9.2		rm Storage	
	4.9.3		e Storage	
4 10			,	
0			rm Storage	
	7.10.1		Spent Fuel Pools	
			ISFSIs	
		4.10.1.3	Conclusion	4-42
	4.10.2	Long-Te	rm Storage	4-43
	4.10.3	Indefinite	e Storage	4-43
4.11			Species and Habitat	
			erm Storage	
			Spent Fuel Pools	
			ISFSIs	
		4.11.1.3	Conclusion	4-46
	4.11.2	Long-Te	rm Storage	4-47
	4.11.3	Indefinite	e Storage	4-47
4.12	Historia	c and Cul	tural Resources	4-48
	4.12.1	Short-Te	rm Storage	4-49

4.12.2 Long-Term Storage	4-50
4.12.3 Indefinite Storage	4-51
4.13 Noise	4-51
4.13.1 Short-Term Storage	4-51
4.13.2 Long-Term Storage	4-53
4.13.3 Indefinite Storage	4-54
4.14 Aesthetics	4-54
4.14.1 Short-Term Storage	4-54
4.14.2 Long-Term Storage	4-55
4.14.3 Indefinite Storage	4-55
4.15 Waste Management	4-56
4.15.1 Short-Term Storage	
4.15.1.1 Low-Level Radioactive Waste	
4.15.1.2 Mixed Waste	
4.15.2 Long-Term Storage	
4.15.2.1 Low-Level Radioactive Waste	4-50
4.15.2.2 Mixed Waste	
4.15.2.3 Nonradioactive Waste	
4.15.3 Indefinite Storage	4-61
4.15.3.1 Low-Level Radioactive Waste4.15.3.2 Mixed Waste	
4.15.3.3 Nonradioactive Waste	
4.16 Transportation	
4.16.1 Short-Term Storage	
4.16.2 Long-Term Storage	
4.16.3 Indefinite Storage	
4.17 Public and Occupational Health	
4.17.1 Short-Term Storage	
4.17.2 Long-Term Storage	
4.17.3 Indefinite Storage	
4.18 Environmental Impacts of Postulated Accidents	
4.18.1 Design Basis Events	
4.18.1.1 Design Basis Events in Spent Fuel Pools	4-70
4.18.1.2 Design Basis Events in Dry Cask Storage Systems	4-77

			4.18.1.3 Conclusion	4-80
		4.18.2	Severe Accidents	4-80
			4.18.2.1 Severe Accidents in Spent Fuel Pools	
			4.18.2.2 Severe Accidents in Dry Cask Storage Systems	
	<b>⊿</b> 10	Potent	4.18.2.3 Conclusiontial Acts of Sabotage or Terrorism	
	1.10		Attacks on Spent Fuel Pools	
			Attacks on ISFSIs	
			Conclusion	
	4 20		nary	
			ences	
5.0			ental Impacts of Away-From-Reactor Storage	
			Jse	
		5.1.1	Short-Term Storage	5-5
		5.1.2	Long-Term Storage	5-6
		5.1.3	Indefinite Storage	5-7
	5.2	Socioeconomics		
		5.2.1	Short-Term Storage	5-8
		5.2.2	Long-Term Storage	5-9
		5.2.3	Indefinite Storage	5-10
	5.3	Enviro	nmental Justice	5-10
		5.3.1	Short-Term Storage	5-11
		5.3.2	Long-Term Storage	5-13
		5.3.3	Indefinite Storage	5-14
	5.4	Air Qu	ality	5-14
		5.4.1	Short-Term Storage	5-14
		5.4.2	Long-Term Storage	5-17
		5.4.3	Indefinite Storage	5-17
	5.5	Climat	te Change	5-18
		5.5.1	Short-Term Storage	5-18
		5.5.2	Long-Term Storage	5-20
		5.5.3	Indefinite Storage	5-20
	5.6	Geolog	gy and Soils	5-20

	5.6.1	Short-Term Storage	5-20
	5.6.2	Long-Term Storage	5-21
	5.6.3	Indefinite Storage	5-22
5.7	Surfac	e-Water Quality and Use	5-22
	5.7.1	Short-Term Storage	5-22
	5.7.2	Long-Term Storage	5-23
	5.7.3	Indefinite Storage	5-24
5.8	Groun	dwater Quality and Use	5-24
	5.8.1	Short-Term Storage	5-24
	5.8.2	Long-Term Storage	5-25
	5.8.3	Indefinite Storage	5-25
5.9	Terres	trial Resources	5-26
	5.9.1	Short-Term Storage	5-26
	5.9.2	Long-Term Storage	5-27
	5.9.3	Indefinite Storage	5-28
5.10	Aquati	c Ecology	5-28
	5.10.1	Short-Term Storage	5-28
	5.10.2	Long-Term Storage	5-29
	5.10.3	Indefinite Storage	5-30
5.11	Specia	ll Status Species and Habitats	5-30
	5.11.1	Short-Term Storage	5-30
	5.11.2	Long-Term Storage	5-31
	5.11.3	Indefinite Storage	5-33
5.12	Histori	c and Cultural Resources	5-33
	5.12.1	Short-Term Storage	5-34
	5.12.2	Long-Term Storage	5-36
	5.12.3	Indefinite Storage	5-37
5.13	Noise .		5-37
	5.13.1	Short-Term Storage	5-37
	5.13.2	Long-Term Storage	5-39
	5.13.3	Indefinite Storage	5-40
5.14	Aesthe	etics	5-40

		5.14.1	Short-Te	erm Storage	5-40
		5.14.2	Long-Te	erm Storage	5-41
		5.14.3	Indefinit	e Storage	5-41
	5.15	Waste	Manage	ment	5-42
		5.15.1	Short-Te	erm Storage	5-42
		5.15.2	Long-Te	erm Storage	5-43
		5.15.3	Indefinit	e Storage	5-44
	5.16	Transp	oortation.		5-45
		5.16.1	Short-Te	erm Storage	5-45
		5.16.2	Long-Te	erm Storage	5-48
		5.16.3	Indefinit	e Storage	5-50
	5.17	' Public	and Occi	upational Health	5-50
		5.17.1	Short-Te	erm Storage	5-50
		5.17.2	Long-Te	rm Storage	5-51
		5.17.3	Indefinit	e Storage	5-52
	5.18	8 Enviro	nmental I	mpacts of Postulated Accidents	5-52
	5.19	Potent	ial Acts o	f Sabotage or Terrorism	5-54
	5.20	Summ	ary		5-54
6.0	Cur		<del>-</del>	S	
	6.1			r Assessing Cumulative Impacts	
	6.2	-		nporal Bounds of the Cumulative Impacts Assessment	
	6.3	Past, I		and Reasonably Foreseeable Actions	
		6.3.1	General	Trends and Activities	6-4
		6.3.2		RC-Regulated or Spent Fuel-Related Activities during	
			6.3.2.1	ed Storage	
			6.3.2.2	Final Reactor Shutdown Activities Prior to Decommissioning .  Decommissioning of the Reactor Power Block (including the spent fuel pool), DTS, and ISFSI	
			6.3.2.3	Activities to Prepare the Spent Fuel for Transportation to a	
			6.3.2.4	Repository for Final Disposal  Transportation of Spent Fuel from an At-Reactor or Away-	
	C 4	Dassi	C	From-Reactor Storage Facility to a Repository for Disposal	
	6.4	Kesou	iice-Spec	ific Analyses	b-10

6.4.1	Land Us	se	6-10
	6.4.1.1	Potential Cumulative Impacts from General Trends and	
		Activities	6-10
	6.4.1.2	Potential Cumulative Impacts from Other NRC-Regulated or	
	0.4.4.0	Spent Fuel-Related Activities	
	6.4.1.3	Conclusion	
6.4.2		onomics	6-12
	6.4.2.1	Potential Cumulative Impacts from General Trends and Activities	6 12
	6.4.2.2	Potential Cumulative Impacts from Other NRC-Regulated or	0-13
	0. 1.2.2	Spent Fuel-Related Activities	6-13
	6.4.2.3	Conclusion	
6.4.3	Environr	mental Justice	6-16
	6.4.3.1	Potential Cumulative Impacts from General Trends and	
		Activities	6-16
	6.4.3.2	Potential Cumulative Impacts from Other NRC-Regulated or	
	0.4.0.0	Spent Fuel-Related Activities	
	6.4.3.3	Conclusion	
6.4.4		ity	6-18
	6.4.4.1	Potential Cumulative Impacts from General Trends and Activities	6 10
	6.4.4.2	Potential Cumulative Impacts from Other NRC-Regulated or	6-19
	0.4.4.2	Spent Fuel-Related Activities	6-19
	6.4.4.3	Conclusion	
6.4.5	Climate	Change	6-21
	6.4.5.1	Potential Cumulative Impacts from General Trends and	
		Activities and from Other NRC-Regulated or Spent Fuel-	
		Related Activities	
	6.4.5.2	Conclusion	6-23
6.4.6	0,	and Soils	6-23
	6.4.6.1	Potential Cumulative Impacts from General Trends and	
	0.400	Activities	6-23
	6.4.6.2	Potential Cumulative Impacts from Other NRC-Regulated or Spent Fuel-Related Activities	6-24
	6.4.6.3	Conclusion	
6.4.7		-Water Quality and Use	
0.4.7	6.4.7.1	Potential Cumulative Impacts from General Trends and	0-20
	0	Activities	6-27

	6.4.7.2	Potential Cumulative Impacts from Other NRC-Regulated or Spent Fuel-Related Activities	
	6.4.7.3	Conclusion	6-28
6.4.8	Groundw 6.4.8.1	vater Quality and Use Potential Cumulative Impacts from General Trends and	
	6.4.8.2	Activities  Potential Cumulative Impacts from Other NRC-Regulated or Spent Fuel-Related Activities	6-29
	6.4.8.3	Conclusion	
6.4.9	Terrestri	al Resources	6-31
	6.4.9.1	Potential Cumulative Impacts from General Trends and Activities	6-32
	6.4.9.2	Potential Cumulative Impacts from Other NRC-Regulated or Spent Fuel-Related Activities	
	6.4.9.3	Conclusion	
6.4.10	Aquatic I	Ecology	6-35
	6.4.10.1	Potential Cumulative Impacts from General Trends and Activities	6-35
	6.4.10.2	Potential Cumulative Impacts from Other NRC-Regulated or Spent Fuel-Related Activities	6-36
	6.4.10.3	Conclusion	
6.4.11		and Cultural Resources	6-38
	6.4.11.1	Potential Cumulative Impacts from General Trends and Activities	6-38
	6.4.11.2	Potential Cumulative Impacts from Other NRC-Regulated or Spent Fuel-Related Activities	6-39
	6.4.11.3	Conclusion	
6.4.12	Noise		6-41
	6.4.12.1	Potential Cumulative Impacts from General Trends and Activities	6-41
	6.4.12.2	Potential Cumulative Impacts from Other NRC-Regulated or Spent Fuel-Related Activities	
	6.4.12.3	Conclusion	
6.4.13		CS	
00		Potential Cumulative Impacts from General Trends and Activities	
	6.4.13.2	Potential Cumulative Impacts from Other NRC-Regulated or Spent Fuel-Related Activities	
	6.4.13.3	Conclusions	

		6.4.14	Waste Management	6-46
			6.4.14.1 Potential Cumulative Impacts from General Trends and	
			Activities	6-47
			6.4.14.2 Potential Cumulative Impacts from Other NRC-Regulated or	0.40
			Spent Fuel-Related Activities	
		C 4 4 5		
		6.4.15	Transportation	
			6.4.15.2 Potential Cumulative Impacts from Other NRC-Regulated or Spent Fuel-Related Activities	
			6.4.15.3 Conclusion	
		6.4.16	Public and Occupational Health	
		0	6.4.16.1 Potential Cumulative Impacts from General Trends and	
			Activities	6-55
			Spent Fuel-Related Activities	
			6.4.16.3 Conclusion	6-56
		6.4.17	Environmental Impacts of Postulated Accidents	6-56
			Activities	6-56
			Spent Fuel-Related Activities	6-57
			6.4.17.3 Conclusion	6-58
	6.5	Summ	ary	6-58
	6.6	Refere	nces	6-60
7.0	Cos	t-Bene	fit Analysis	7-1
	7.1	Assum	nptions	7-2
		7.1.1	New Reactor Applications	7-3
		7.1.2	Reactor License Renewal	7-5
		7.1.3	ISFSI Licensing	7-6
	7.2	Estima	ated Costs and Benefits of the No-Action Alternative	
	7.3		ated Costs and Benefits of the Proposed Action	
	7.4		ated Costs and Benefits of the GEIS-Only Alternative	
	7.5		ated Costs and Benefits of the Policy Statement Alternative	
	7.6		arison of Alternatives	
	7.7	•	ences	
	1.1	1101010	/II/OO	1 - 10

8.0	Sur	nmary of Environmental Impacts	8-1
	8.1	Comparison of Environmental Impacts	8-2
	8.2	Unavoidable Adverse Environmental Impacts	8-5
	8.3	Irreversible and Irretrievable Commitments of Resources	8-8
	8.4	Relationship between Short-Term Uses of the Environment and the Maintenance and Enhancement of Long-Term Productivity	8-9
	8.5	Proposed Action and Alternatives	8-10
	8.6	Cost-Benefit Balance	8-11
	8.7	Recommendation	8-12
	8.8	References	8-12
9.0	List	of Preparers	9-1
10.0	Inde	ex	10-1
Арре	endix	x A – Scoping Comments	A-1
Appe	endix	B – Technical Feasibility of Continued Storage and Repository Ava	ilability B-1
Appe	endix	C – Outreach and Correspondence	C-1
Appe	endix	D – Draft GEIS Comments and Responses	D-1
Appe	endix	E – Analysis of Spent Fuel Pool Leaks	E-1
Appe	endix	F – Spent Fuel Pool Fires	F-1
		G – Spent Fuel Storage Facilities	
Appe	endix	H – Estimated Costs of Alternatives	H-1

## **Figures**

ES-1	Three Storage Timeframes Addressed in the Waste Confidence Draft GEIS and		
	the Major Assumptions for Each Timeframe	xxvii	
1-1	Continued Storage Timeframes		
1-2	NEPA Analyses for Other NRC Activities	1-19	
2-1	Dry Storage of Spent Fuel	2-13	
	Licensed/Operating ISFSIs by State		
2-3	Conceptual Sketches of a Dry Transfer System	2-20	
2-4	Continued Storage Timeline	2-23	
	Map of NRC Regions Showing Locations of Operating Reactors		

## **Tables**

ES-1	Affected Resource Areas for At-Reactor Spent Fuel Storage	xxxi
ES-2	Affected Resource Areas for Away-From-Reactor Spent Fuel Storage	xxxii
ES-3	Summary of Environmental Impacts of Continued At-Reactor Storage	xliv
ES-4	Summary of Environmental Impacts of Away-From-Reactor Spent Fuel Storage	lv
ES-5	Summary of Cumulative Effects for Continued Storage of Spent Fuel	lvi
1-1	List of NEPA Documents Used in Preparation of this Draft GEIS	1-20
2-1	U.S. Pressurized Water Reactors with Shared Spent Fuel Pools	2-5
2-2	Stainless-Steel-Clad Fuel at Decommissioning Plants	2-7
3-1	Land Area Characteristics of Operating Nuclear Power Plants with Site-Specific	
	ISFSI Licenses	3-5
3-2	Occupational Dose Limits for Adults Established by 10 CFR Part 20	3-41
3-3	Average Annual Effective Dose Equivalent of Ionizing Radiation to a Member of	
	the U.S. Population for 2006	3-42
4-1	Reference Plant Withdrawal Rates and Heat Loads	4-31
4-2	Summary of Environmental Impacts of Continued At-Reactor Storage	4-91
5-1	Summary of Environmental Impacts of Continued Away-from-Reactor Storage	5-55
6-1	General Trends and Human Activities Occurring at or near Storage Facilities	6-5
6-2	Comparison of Annual Carbon Dioxide Emission Rates	6-22
6-3	Summary of Incremental Impacts from Continued Storage on Waste Management.	6-46
6-4	Summary of the Cumulative Impacts from Continued Storage When Added to	
	Other Federal and Non-Federal Activities	
7-1	Constant and Discounted Estimated Costs of the No-Action Alternative	7-7
7-2	Constant and Discounted Estimated Costs of the Proposed Action	7-9
7-3	Constant and Discounted Estimated Costs of the GEIS-Only Alternative	
7-4	Constant and Discounted Estimated Costs of the Policy-Statement Alternative	7-12
7-5	Summary of Constant and Discounted Estimated Costs for Each Alternative	7-13
7-6	Summary of Unquantified Costs and Benefits of Each Alternative	7-15
8-1	Summary of Environmental Impacts of Continued At-Reactor Storage	8-2
8-2	Summary of Environmental Impacts of Continued Storage at an Away-from-	
	Reactor ISFSI	8-3
8-3	Summary of the Cumulative Impacts from Continued Storage When Added to	
	Other Federal and Non-Federal Activities	
9-1	List of Preparers—NRC	
9-2	List of Preparers—CNWRA	9-4

### **Executive Summary**

- 2 This summary describes the contents of the U.S. Nuclear Regulatory Commission's (NRC's)
- 3 draft Waste Confidence Generic Environmental Impact Statement (draft GEIS). It briefly
- 4 discusses the proposed action, alternatives to the proposed action, the environmental impacts
- 5 of the proposed action and alternatives (including the NRC's analysis of spent fuel pool leaks
- 6 and fires), and the major conclusions and the NRC's preliminary recommendation to the
- 7 Commission. The summary ends with next steps in the Waste Confidence rulemaking and how
- 8 the public can comment on the draft GEIS and proposed Waste Confidence rule.

### 9 ES.1 What is Waste Confidence?

- 10 Historically, Waste Confidence has been the NRC's generic
- 11 determination regarding the safety and environmental
- 12 impacts of storing spent nuclear fuel (spent fuel) beyond the
- 13 licensed life for operations of a nuclear power plant. The
- 14 Commission has incorporated the generic determination in
- 15 its regulations at Title 10 of the Code of Federal Regulations
- 16 (CFR) 51.23, which satisfied the NRC's obligations under
- 17 the National Environmental Policy Act of 1969, as amended,
- 18 (NEPA) with respect to the continued storage of spent fuel
- 19 for commercial reactor licenses, license renewals, and spent fuel storage facility licenses and
- 20 license renewals.

21

22

1

# ES.2 Why has the NRC Developed a Draft Generic Environmental Impact Statement?

- 23 Since the Waste Confidence rule was
- originally developed in 1984, the NRC has
- 25 periodically updated the rule, with the last
- 26 update completed in 2010. A number of
- 27 parties challenged the 2010 Waste
- 28 Confidence rule in court, and in June 2012,
- 29 the Court of Appeals for the District of
- 30 Columbia (D.C.) Circuit ruled that the
- 31 2010 Waste Confidence rulemaking did not
- 32 satisfy the NRC's NEPA obligations. The
- 33 Court identified deficiencies in the
- 34 2010 Waste Confidence rule and supporting

To comply with **The National Environmental Policy Act of 1969 (NEPA)** Federal agencies:

this draft GEIS.

Waste Confidence applies to the

storage of spent fuel after the end

a nuclear reactor and *before* final disposal in a permanent repository.

This timeframe is referred to as

"continued storage" throughout

of the licensed life for operations of

- assess the environmental impacts of major Federal actions
- consider the environmental impacts in making decisions
- disclose the environmental impacts to the public

The Waste Confidence rulemaking is a major Federal action that requires a NEPA review.

September 2013 xxiii Draft NUREG–2157

#### **Executive Summary**

- 1 decision related to the NRC's environmental analysis of spent fuel pool fires and leaks, and the
- 2 environmental impacts should a repository not become available.
- 3 In response to the Court's ruling, the Commission decided that the NRC would not issue any
- 4 final licenses that relied upon the Waste Confidence rule until the NRC addresses the
- 5 deficiencies identified by the Court (Commission Order CLI–12–16). The Commission also
- 6 directed the staff to develop an updated Waste Confidence decision and rule supported by an
- 7 environmental impact statement. The staff has prepared this draft GEIS to satisfy its NEPA
- 8 obligations regarding the impacts of continued storage of spent fuel. The draft GEIS provides a
- 9 regulatory basis for the proposed revision of the Waste Confidence rule. Chapter 1 of the draft
- 10 GEIS provides a more detailed discussion of the history of Waste Confidence rulemaking.

# ES.3 What is the Proposed Action Being Addressed in this Draft GEIS?

- 13 The proposed action is to issue a rule,
- 14 10 CFR 51.23, that generically addresses the
- 15 environmental impacts of continued spent fuel
- 16 storage by incorporating into rule the conclusions of
- 17 the final version of this draft GEIS. If the proposed
- 18 Rule is adopted, the site-specific NEPA analyses for
- 19 future commercial power reactor and spent fuel
- 20 storage facility licensing actions would not need to
- 21 consider the environmental impacts of continued
- 22 storage.

23

24

25

11

12

# ES.4 What is the Purpose and Need for the Proposed Action?

## Why is the NRC evaluating Waste Confidence on a generic basis?

The NRC considers the continued storage of spent fuel a generic activity that is similar for all commercial nuclear power plants and storage facilities. Therefore, a generic analysis is an appropriate, effective, and efficient method of evaluating the environmental impacts of continued storage. Other examples of NRC generic environmental evaluations include the License Renewal GEIS (NUREG–1437), the Decommissioning GEIS (NUREG–0586), and the In-Situ Leach Uranium Milling Facilities GEIS (NUREG–1910).

- 26 The purpose and need for the proposed action are identified below:
- 1. to improve the efficiency of the NRC's licensing process by generically addressing the environmental impacts of continued storage
- 29 2. to prepare a single document that reflects the NRC's current understanding of these environmental impacts
- 3. to address the deficiencies in the 2010 Waste Confidence rule identified by the U.S. Court of Appeals for the D.C. Circuit

Draft NUREG–2157 xxiv September 2013

**Executive Summary** 

### 1 ES.5 What is Covered in the Draft GEIS?

- 2 The draft GEIS analyzes the environmental impacts of continued storage of spent fuel. The
- 3 NRC has looked at the direct, indirect, and cumulative effects of continued storage for three
- 4 spent fuel storage timeframes—short-term, long-term, and indefinite. These timeframes are
- 5 defined below and are discussed in more detail in Section 1.8.2 of the draft GEIS. The
- 6 analyses contained in this draft GEIS provide a regulatory basis for the proposed revisions to
- 7 10 CFR 51.23.

### 8 ES.6 What is Not Covered in the Draft GEIS?

- 9 The NRC is evaluating the continued storage of commercial spent fuel in this draft GEIS. Thus,
- 10 certain topics are not addressed because they are not within the scope of this review. These
- 11 topics include:
- noncommercial spent fuel (e.g., defense waste)
- commercial high-level waste generated from reprocessing
- Greater-than-Class-C waste
- foreign spent fuel stored in the United States
- nonpower reactor spent fuel (e.g., test and research reactors, including foreign generated
   fuel stored in the United States)
- need for nuclear power
- reprocessing of commercial spent fuel

# 20 ES.7 Are There Alternatives to the Waste Confidence Rulemaking?

- 22 Alternatives to the proposed action, a revision to the Waste Confidence rule, are discussed in
- 23 Section 1.6 of the draft GEIS. The NRC looked at the following three alternatives to revising the
- 24 Waste Confidence rule:
- The No-Action Alternative. The NRC would take no action to generically address the
   environmental impacts of continued storage and, instead, would address the environmental
   impacts of continued storage in individual, site-specific licensing reviews.
- The GEIS-Only Alternative. The NRC would prepare a GEIS to analyze the environmental impacts of continued storage that would then support site-specific licensing reviews. There would be no Waste Confidence rule, so site-specific EISs or environmental assessments
- would incorporate the GEIS by reference or adopt the conclusions in the GEIS.

#### **Executive Summary**

- 1 3. The Policy Statement Alternative. The Commission would issue a policy statement that
- 2 expresses the Commission's intent to either adopt or incorporate the environmental impacts
- 3 in the GEIS into site-specific NEPA actions or to prepare a site-specific evaluation for each
- 4 NRC licensing action.
- 5 The NRC determined that the environmental impacts of these three alternatives were essentially
- 6 the same because, in each alternative, the NRC would analyze the environmental impacts of
- 7 continued storage. The NRC's preliminary conclusion is to revise 10 CFR 51.23 because of the
- 8 efficiencies that would be gained in reactor and spent fuel storage facility licensing reviews.
- 9 Revising the Waste Confidence rule minimizes expenditures on site-specific reviews, limits the
- 10 potential for lengthy project delays, and provides for the same level of environmental protection
- 11 as the other alternatives.
- 12 During the scoping period for the draft GEIS, the NRC
- 13 received many suggested alternatives to the Waste
- 14 Confidence rulemaking, including calls for halting NRC
- 15 licensing activities and shutting down operating reactors
- or imposing new requirements on nuclear power plants,
- 17 such as storing spent fuel in special hardened onsite
- 18 storage, reducing spent fuel pool density, and
- 19 accelerating the transfer of spent fuel from pools to dry
- 20 casks. The NRC determined that halting NRC licensing
- 21 and closing nuclear reactors would not meet the purpose
- 22 and need of the proposed rulemaking action. The NRC also determined that additional
- requirements on spent fuel storage would not meet the purpose and need. Further, the draft
- 24 GEIS is a NEPA review and not a licensing action; therefore, this draft GEIS would not be the
- appropriate activity in which to mandate new spent fuel storage requirements.

# ES.8 Did the NRC Involve the Public or Governmental

## 27 Organizations?

28 The NRC announced that it was

26

- 29 planning to develop an EIS and
- 30 requested comments on the proposed
- 31 scope of the draft GEIS in a Federal
- 32 Register Notice that was published on
- 33 October 25, 2012 (77 FR 65137).
- 34 Publication of this notice began a
- 35 70-day public comment period for
- 36 scoping. The NRC also issued press
- 37 releases, sent scoping letters to Tribal governments and State liaisons, and sent e-mails to

spent fuel storage requirements.

he Public or Governmental

licensing process.

The Waste Confidence rulemaking is

not a licensing action. It does not

permit a nuclear power plant or any

fuel. Every nuclear power plant or

review as part of its site-specific

other facility to operate or store spent

specifically licensed spent fuel storage facility must undergo an environmental

At the end of the 70-day scoping period, the NRC summarized what it heard and responded to public comments in its *Scoping Summary Report*, which can be accessed at

http://pbadupws.nrc.gov/docs/ML1306/ML13060A128.pdf.

A separate document at

http://pbadupws.nrc.gov/docs/ML1306/ML13060A130.pdf lists the comments the NRC received, organized by category.

**Executive Summary** 

- 1 approximately 1,050 stakeholders who had previously expressed interest in matters related to
- 2 high-level waste. The NRC conducted four public scoping meetings that were all accessible via
- 3 Internet and telephone, so people from all over the country could participate and give their
- 4 comments on the scope of the Waste Confidence draft GEIS. In November 2012, the NRC met
- 5 with representatives of the U.S. Environmental Protection Agency (EPA) to discuss the Waste
- 6 Confidence rulemaking. The NRC also held a government-to-government meeting with the
- 7 Prairie Island Indian Community in June 2013. Future meetings with these groups are also
- 8 planned. There are no formal cooperating agencies identified in the Waste Confidence
- 9 environmental review.
- 10 Section 1.7, Appendix A, and Appendix C of the draft GEIS discuss public and agency
- involvement in the Waste Confidence environmental review. The Scoping Summary report also
- 12 provides information about the NRC's scoping activities and what the NRC heard during the
- 13 scoping process.

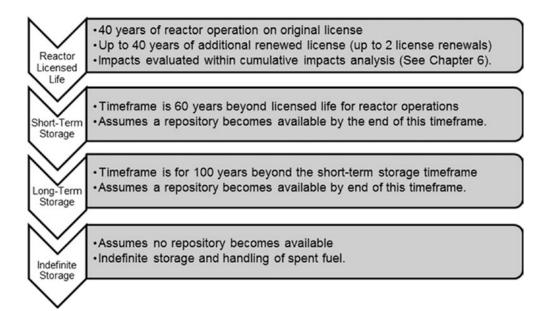
14

15

# ES.9 How did the NRC Evaluate the Continued Storage of Spent Fuel in this Draft GEIS?

- 16 The NRC looked at potential environmental impacts of continued storage in three timeframes:
- 17 short-term storage, long-term storage, and indefinite storage (see Figure ES-1). The short-term
- 18 and long-term storage timeframes include an assumption that a permanent geologic repository
- 19 becomes available by the end of those timeframes. The indefinite storage timeframe assumes
- that a repository never becomes available. For a detailed discussion of the three timeframes,
- 21 see Section 1.8.2 of the draft GEIS.
- 22 As discussed above and in the draft GEIS, the NRC has analyzed three timeframes that
- represent various scenarios for the length of continued storage that will be needed before spent
- 24 fuel is sent to a repository. The first, most likely, timeframe is the short-term timeframe, which
- analyzes 60 years of continued storage after the end of a reactor's licensed life for operation.
- The NRC acknowledges, however, that the short-term timeframe, although the most likely, is not
- 27 certain. Accordingly, the draft GEIS also analyzed two additional timeframes. The long-term
- 28 timeframe considers the environmental impacts of continued storage for a total of 160 years
- 29 after the end of a reactor's licensed life for operation. Finally, although the NRC considers it
- 30 highly unlikely, the draft GEIS includes an analysis of an indefinite timeframe, which assumes
- 31 that a repository does not become available.

#### **Executive Summary**



**Figure ES-1**. Three Storage Timeframes Addressed in the Waste Confidence Draft GEIS (Short-Term, Long-Term, and Indefinite Storage) and the Major Assumptions for Each Timeframe

To guide its analysis, the NRC also relied upon certain assumptions regarding the storage of spent fuel. A detailed discussion of these assumptions is contained in Section 1.8.3 of the draft GEIS. Some of these assumptions are listed below:

- Institutional controls would be in place.
- Spent fuel canisters and casks would be replaced approximately once every 100 years.
- Independent spent fuel storage installation (ISFSI) and dry transfer system (DTS) facilities would also be replaced approximately once every 100 years.
- A DTS would be built at each ISFSI location for fuel repackaging.
- All spent fuel would be moved from spent fuel pools to dry storage by the end of the short-term storage timeframe (60 years).

An ISFSI (independent spent fuel storage installation) is a facility designed and constructed for the interim storage of spent fuel. Typically, spent fuel is stored in dry cask storage systems. In accordance with NRC requirements, dry cask storage shields people and the environment from radiation and keeps the spent fuel inside dry and nonreactive.

A *dry transfer system* would be built at ISFSI sites (at-reactor or away-from-reactor) in the long-term storage timeframe. A DTS would enable retrieval of spent fuel for inspection or repackaging without the need to return the spent fuel to a spent fuel pool.

The analyses in the draft GEIS are based on current technology and regulations.

21 • The

1 2

3

4

5

6

7

8

9

10

11

12

13

14

15

16

17

18

19

20

**Executive Summary** 

- 1 The NRC used previous environmental evaluations and technical reports to help inform the
- 2 impact determinations in this draft GEIS. Chapter 1 of the draft GEIS includes a list of NEPA
- 3 documents used in the development of the draft GEIS, and the end of each chapter includes a
- 4 complete list of references. References are publicly available, and most are available in the
- 5 NRC's Agencywide Documents Access and Management System (ADAMS).
- 6 The ADAMS electronic public reading room is available at <a href="http://www.nrc.gov/reading-2">http://www.nrc.gov/reading-2</a>
- 7 rm/adams.html. If you encounter issues accessing ADAMS, call the NRC at 1-800-397-4209 or
- 8 301-415-4737, or send an e-mail to pdr.resource@nrc.gov.

# ES.10 What Facilities and Activities are Addressed in the Draft GEIS?

- 11 Chapter 2 of the draft GEIS describes typical facility
- 12 characteristics and activities that the NRC used to assess
- the environmental impacts of continued storage of spent
- 14 fuel. The draft GEIS looked at spent fuel storage at single-
- and multiple-reactor nuclear power plant sites, in spent fuel
- 16 pools, at-reactor ISFSIs, and away-from-reactor ISFSIs. In
- 17 addition to existing reactor designs and conventional spent
- 18 fuel, the NRC also considered reactor and fuel technologies
- 19 such as mixed oxide fuel (MOX) and small modular
- 20 reactors.

25

26

27

28

29

30 31

32

33

34

35

9

10

- 21 Section 2.2 of the draft GEIS describes the activities related
- to the storage of spent fuel that are expected to occur
- 23 during the three storage timeframes (short-term, long-term,
- 24 and indefinite):
  - The *short-term storage* timeframe (60 years beyond the licensed life for operation of the reactor) includes routine maintenance and monitoring of the spent fuel pool and
    - ISFSI and transferring spent fuel from pools to dry cask storage. Because decommissioning is normally completed within 60 years after a reactor shuts down, the NRC assumes that all spent fuel will be moved from spent fuel pools to dry cask storage by the end of the short-term storage timeframe. For an away-from-reactor ISFSI, this timeframe includes construction and operation, including routine maintenance and monitoring, at the facility.
  - The *long-term storage* timeframe (100 years beyond the initial 60-year (short-term) storage timeframe) includes activities such as continued facility maintenance, construction and operation of a DTS, and replacement of ISFSI and DTS facilities, including casks.

MOX (mixed oxide fuel) is a type of nuclear reactor fuel that contains plutonium oxide mixed with either natural or depleted uranium oxide, in ceramic pellet form. This fuel differs from conventional nuclear fuel, which is made of pure uranium oxide.

Small Modular Reactors are nuclear power plants smaller in size (e.g., 300 MW(e)) than current generation baseload plants (1,000 MW(e) or higher). These compactly designed reactors are factory-fabricated and can be transported by truck or rail to a nuclear power site.

Draft NUREG-2157

#### **Executive Summary**

- Indefinite storage (i.e., no repository is available) assumes that the activities associated with
   long-term storage continue indefinitely, with ISFSI and DTSs facilities being replaced at
   least once every 100 years.
- 4 The NRC also looked at ongoing regulatory activities that could affect the continued storage of
- 5 spent fuel, including regulatory changes resulting from lessons learned from the September 11,
- 6 2001, terrorist attacks and the March 11, 2011, earthquake and tsunami in Japan. Appendix B
- 7 of the draft GEIS discusses a number of ongoing regulatory program reviews that ensure the
- 8 safety and security of spent fuel storage and transportation.

### 9 ES.11 How did the NRC Describe Environmental Impacts?

- NRC used terms in other NEPA documents, such as those for license renewal or new reactors,
- 11 for defining the standard of significance for assessing environmental issues.
- SMALL—Environmental effects are not detectable or are so minor that they will
- neither destabilize nor noticeably alter any important attribute of the resource.
- 14 MODERATE—Environmental effects are sufficient to alter noticeably, but not to
- destabilize, important attributes of the resource.
- 16 LARGE—Environmental effects are clearly noticeable and are sufficient to
- destabilize important attributes of the resource.
- 18 For risk-based determinations (such as in the NRC's
- analyses of severe accidents such as spent fuel pool
- 20 fires), the probability of occurrence as well as the
- 21 potential consequences have been factored into the
- 22 determination of significance.
- 23 For some resource areas, the impact determination
- 24 language is specific to the authorizing regulation (e.g.,
- 25 "not likely to adversely impact" for endangered
- 26 species).

NRC's concept of risk combines the probability of an accident with the consequences of that accident. In other words, the NRC examines the following questions:

- What can go wrong?
- How likely is it?
- What would be the consequences?

More information can be found at <a href="http://www.nrc.gov/about-nrc/regulatory/risk-informed.html">http://www.nrc.gov/about-nrc/regulatory/risk-informed.html</a>.

**Executive Summary** 

# ES.12 What Environmental Resource Areas did the NRC Consider?

- Chapter 3 of the draft GEIS discusses the environment that exists at and around the facilities
- 4 where spent fuel is stored in spent fuel pools and at-reactor ISFSIs. The description of
- 5 resources in Chapter 3 provides information that is incorporated into the analyses of
- 6 environmental impacts of continued storage in Chapter 4 (at-reactor impacts) and Chapter 6
- 7 (cumulative impacts). The License Renewal GEIS (NUREG-1437, Volumes 1 and 2, Revision
- 8 1) was the primary source of information in Chapter 3. The NRC also referenced information
- 9 from site-specific environmental reviews, such as those for initial and renewal ISFSI licenses,
- the renewal of operating licenses, and operating licenses for new reactors.
- 11 The affected resource areas and attributes discussed in the draft GEIS are listed in Table ES-1.

**Table ES-1**. Affected Resource Areas for At-Reactor Spent Fuel Storage

Affected Resource Area	Attributes
Land Use	Site areas and land requirements for operating nuclear power plants; land requirements for at-reactor ISFSIs; general land characteristics and coverage; land use in the vicinity of nuclear power plants; locations of nuclear power plants
Socioeconomics	Regional social, economic, and demographic conditions around nuclear power plant sites, including employment, taxes, public services, housing demand, and traffic
Environmental Justice	Human health and environmental effects; the presence of minority and low-income populations; subsistence consumption of fish and wildlife.
Climate and Air Quality	Local and regional climate and air quality, including criteria pollutants and greenhouse gases
Geology and Soils	The physical setting of nuclear power plants and associated geologic strata and soils; different physiographic provinces in the United States.
Water Resources	Surface-water and groundwater use and quality; existing radioactive leaks at nuclear power plants and tritium contamination of groundwater
Ecological Resources	Terrestrial and aquatic resources, including varied habitat such as wetlands and floodplains, wildlife, aquatic organisms, and threatened, endangered, and protected species and habitat.
Historic and Cultural Resources	Description of historic and cultural resources that could occur at nuclear power plant sites; compliance with Section 106 of the National Historical Preservation Act of 1966
Noise	Ambient noise levels around existing spent fuel storage sites.
Aesthetics	The existing scenic quality of spent fuel storage sites, including viewsheds with water bodies, topographic features, other visual landscape characteristics

1

2

3

12

#### **Executive Summary**

1

#### **Table ES-1**. Affected Resource Areas for At-Reactor Spent Fuel Storage (cont'd)

Affected Resource Area	Attributes
Waste Management	Wastes generated by continued storage of spent fuel, including low-level radioactive waste, hazardous waste, mixed waste, nonradioactive/nonhazardous waste; pollution prevention; and waste minimization
Transportation	Transportation characteristics of reactor sites; workers involved in transportation activities; local, regional, and national transportation networks; populations that use them.
Public and Occupational Health	NRC requirements for radiological protection of the public and workers from the continued storage of spent fuel; public radiation doses from natural and artificial sources; regulatory framework for occupational hazards.

- 2 The affected environment and potential impacts of continued storage at an away-from-reactor
- 3 ISFSI are discussed in Chapter 5 (away-from-reactor impacts). The analysis of away-from-
- 4 reactor spent fuel storage in Chapter 5 is based, in general, on the description of the affected
- 5 environment provided in Chapter 3. However, some aspects of those discussions would not be
- 6 applicable, or would not be applicable in the same way, for an away-from-reactor ISFSI. The
- 7 affected resource areas and attributes discussed in Chapter 5 of the draft GEIS are listed in
- 8 Table ES-2.

9

Table ES-2. Affected Resource Areas for Away-From-Reactor Spent Fuel Storage

Affected Resource Area	Attributes
Land Use	Site areas and land requirements for an away-from-reactor ISFSI to store 40,000 MTU; general land characteristics and coverage
Socioeconomics	Regional social, economic, and demographic conditions around locations meeting the siting evaluation factors of 10 CFR Part 72, Subpart E, including employment, taxes, public services, housing demand, and traffic
Environmental Justice	The potential presence of minority and low-income populations; subsistence consumption of fish and wildlife around locations meeting the siting evaluation factors of 10 CFR Part 72, Subpart E.
Climate and Air Quality	Local and regional climate and air quality, including criteria pollutants and greenhouse gases
Geology and Soils	The physical setting of locations meeting the siting evaluation factors of 10 CFR Part 72, Subpart E and associated geologic strata and soils; the different physiographic provinces in the United States
Water Resources	Surface-water and groundwater use and quality around locations meeting the siting evaluation factors of 10 CFR Part 72, Subpart E

10

**Executive Summary** 

#### **Table ES-2**. Affected Resource Areas for Away-From-Reactor Spent Fuel Storage (cont'd)

Affected Resource Area	Attributes
Ecological Resources	Terrestrial and aquatic resources, including varied habitat such as wetlands and floodplains, wildlife, aquatic organisms, and threatened, endangered, and protected species and habitat
Historic and Cultural Resources	A description of historic and cultural resources, including traditional cultural properties; compliance with the National Historical Preservation Act of 1966, Section 106; results of a historic and cultural resources survey for the Private Fuel Storage, LLC, application for an away-from-reactor ISFSI
Noise	Ambient noise levels around general construction sites and as discussed in the Private Fuel Storage, LLC, application for an away-from-reactor ISFSI
Aesthetics	The existing scenic quality of locations meeting the siting evaluation factors of 10 CFR Part 72, Subpart E, including viewsheds with water bodies, topographic features, or other visual landscape characteristics
Waste Management	Wastes generated by continued storage of spent fuel, including low-level radioactive waste, hazardous waste, mixed waste, nonradioactive/nonhazardous waste; pollution prevention and waste minimization
Transportation	Transportation characteristics of locations meeting the siting evaluation factors of 10 CFR Part 72, Subpart E; workers involved in transportation activities; local, regional, and national transportation networks and populations that use them
Public and Occupational Health	NRC requirements for radiological protection of the public and workers from the continued storage of spent fuel; public radiation doses from natural and artificial sources; the regulatory framework for occupational hazards.

# ES.13 What are the Environmental Effects of Continued Storage?

- 4 Chapter 4 of the draft GEIS addresses potential environmental impacts of at-reactor continued
- 5 storage in spent fuel pools and at-reactor ISFSIs. Chapter 5 addresses impacts at away-from-
- 6 reactor ISFSIs. As applicable for each resource area, impact determinations were made for
- 7 each of the three spent fuel storage timeframes: short-term, long-term, and indefinite. The
- 8 following pages provide a short synopsis of impacts, followed by summary tables (Tables ES-3
- 9 and ES-4). At-reactor impacts of continued storage are addressed first, followed by away-from-
- 10 reactor impacts.

1

2

3

September 2013 xxxiii Draft NUREG–2157

#### **Executive Summary**

### 1 ES.13.1 Environmental Impacts of At-Reactor Spent Fuel Storage

- 2 ES.13.1.1 Land Use
- 3 Short-Term Storage. Impacts would be SMALL. Sixty years of continued at-reactor storage in a
- 4 spent fuel pool or ISFSI would not require disturbance of any new land or result in operational or
- 5 maintenance activities that would change land use.
- 6 Long-Term Storage. Impacts would be SMALL. Long-term storage at an at-reactor ISFSI
- 7 would not result in operational or maintenance activities that would change land-use conditions.
- 8 Construction of a DTS and replacement of an ISFSI and a DTS after 100 years would impact a
- 9 small fraction of the land committed for a nuclear power plant.
- 10 Indefinite Storage. Impacts would be SMALL. Impacts would be similar to long-term impacts—
- a small fraction of land would be impacted and land-use conditions would not change. Older
- 12 ISFSIs and DTS facilities would be demolished, and that land would be reclaimed or reused as
- 13 part of the cyclic replacements.

#### 14 ES.13.1.2 Socioeconomics

- 15 Short-Term Storage. Impacts would be SMALL. A small number of workers would be required
- 16 to maintain and monitor spent fuel pools and an at-reactor ISFSI, tax payments to local
- 17 jurisdictions would continue, and there would be no increased demand for housing and public
- 18 services.
- 19 Long-Term Storage. Impacts would be SMALL. The construction of a DTS would take about
- 20 1 to 2 years and the size of the construction and ISFSI replacement and operations workforce
- 21 would be small. Tax payments would continue and would remain relatively constant at post-
- 22 operations levels. Additionally, there would be no increased demand for housing and public
- 23 services.
- 24 Indefinite Storage. Impacts would be SMALL. Impacts would be similar to those described for
- 25 long-term storage. The workforce required for monitoring and replacement of DTS facilities and
- 26 ISFSIs would be small. Property tax revenue would continue as long as spent fuel remains
- 27 onsite.

#### 28 ES.13.1.3 Environmental Justice

- 29 Short-Term Storage. Continued maintenance and monitoring of spent fuel pools and at-reactor
- 30 ISFSIs would have minimal human health and environmental effects on minority and low-
- 31 income populations. As previously discussed for other resource areas, the overall contributory
- 32 human health and environmental effects from continued short-term spent fuel storage would be

**Executive Summary** 

- 1 limited in scope and SMALL for all populations. Therefore, minority and low-income populations
- 2 are not expected to experience disproportionately high and adverse human health and
- 3 environmental effects from the continued short-term storage of spent fuel.
- 4 Long-Term Storage. The continued maintenance and monitoring of spent fuel in at-reactor
- 5 ISFSIs would have minimal human health and environmental effects on minority and low-
- 6 income populations near these storage facilities. As previously discussed for other resource
- 7 areas, the overall contributory human health and environmental effects from continued long-
- 8 term spent fuel storage would be limited in scope and SMALL for all populations, except for
- 9 historic and cultural resources where impacts could be SMALL, MODERATE, or LARGE. The
- magnitude of adverse effect on historic properties and impact on historic and cultural resources
- 11 largely depend site-specific conditions. Measures such as implementation of historic and
- 12 cultural resource plans and procedures, agreements, and license conditions can be used to
- 13 avoid, minimize, or mitigate adverse effects. Therefore, minority and low-income populations
- 14 are not expected to experience disproportionately high and adverse human health and
- environmental effects from the continued long-term storage of spent fuel.
- 16 Indefinite Storage. The indefinite maintenance and monitoring of spent fuel in at-reactor ISFSIs
- 17 would have minimal human health and environmental effects on minority and low-income
- populations near these storage facilities. As previously discussed for the other resource areas,
- 19 the overall contributory human health and environmental effects from the indefinite storage of
- 20 spent fuel storage would be limited in scope and SMALL for all populations, except for historic
- 21 and cultural resources where impacts could be SMALL, MODERATE, or LARGE. If
- 22 replacement activities occur in previously disturbed areas, then impacts to historic and cultural
- 23 resources would be SMALL. Therefore, historic properties would not be adversely affected. If
- 24 construction activities occur in previously undisturbed areas or avoidance is not possible, then
- 25 there could be adverse effects to historic properties, and impacts to historic and cultural
- 26 resources could be SMALL, MODERATE, or LARGE depending on site-specific factors.
- 27 Minority and low-income populations are not expected to experience disproportionately high and
- adverse human health and environmental effects from the indefinite storage of spent fuel.

#### 29 **ES.13.1.4** Air Quality

- 30 Short-Term Storage. Impacts would be SMALL. Air emission impacts from spent fuel storage
- 31 activities from spent fuel pools and ISFSI during short-term storage would be substantially
- 32 smaller than air emissions during power generation. Heat released to the atmosphere from the
- dry casks would not be different than temperature changes that occur naturally.
- 34 Long-Term Storage. Impacts would be SMALL. Construction of a DTS, ongoing operation and
- 35 maintenance of the storage facilities, and replacement of an ISFSI and DTS after 100 years
- 36 would result in minor and temporary air emissions. Heat released to the atmosphere from the
- 37 dry casks would decrease throughout this period as decay heat diminishes.

#### **Executive Summary**

- 1 Indefinite Storage. Impacts would be SMALL. Impacts would be similar to those for long-term
- 2 storage ISFSI and DTS operation and replacement activities would result in minor and
- 3 temporary air emissions. Heat released to the atmosphere from the dry casks would decrease

**Greenhouse gases** are gases that trap heat in the atmosphere. The most

common greenhouse gases are carbon

dioxide, methane, nitrous oxide, and

contribute to global climate change.

fluorinated gases. Greenhouse gases

4 as the spent fuel cools over time.

#### 5 ES.13.1.5 Climate Change

- 6 Short-Term Storage. Impacts would be SMALL. The
- 7 annual level of greenhouse gases generated during
- 8 continued storage is a small percentage of the annual
- 9 levels generated in the United States.
- 10 Long-Term Storage. Impacts would be SMALL.
- 11 Impacts would be similar to short-term impacts, and greenhouse gas emissions would be a
- 12 small fraction of the overall level in the United States.
- 13 Indefinite Storage. Impacts would be SMALL. Greenhouse gas emissions would continue to
- be similar to long-term impacts; they would be a small fraction of the overall level in the
- 15 United States.

#### 16 ES.13.1.6 Geology and Soils

- 17 Short-Term Storage. Impacts would be SMALL. Continued spent fuel pool operation is not
- 18 expected to increase impacts to soil and geology. Impacts to soil from small spills and leaks
- 19 during operation and maintenance of ISFSIs would be minor because of monitoring and
- 20 environmental protection regulations. No new land would be disturbed for continued operation
- 21 of spent fuel pools and ISFSIs.
- 22 Long-Term Storage. Impacts would be SMALL. Construction, operation, and replacement of
- 23 the DTS and ISFSI would have minimal impacts to soils on the small fraction of land committed
- for the facilities, including soil compaction, soil erosion, and potential leaks of oils, greases, and
- 25 other construction materials. Ongoing operation and maintenance of ISFSIs and DTSs would
- 26 not be expected to have any additional impacts above those associated with construction. No
- 27 impacts to geology would be expected.
- 28 Indefinite Storage. Impacts would be SMALL. Impacts would be similar to those for long-term
- 29 storage. Replacement of ISFSIs and DTS facilities would occur on previously disturbed land
- and would minimize impacts to soils and geology.

Draft NUREG-2157 xxxvi September 2013

**Executive Summary** 

#### 1 ES.13.1.7 Surface-Water Quality and Use

- 2 Short-Term Storage. Impacts would be SMALL. Although unlikely, groundwater contamination
- 3 could affect surface-water quality (see discussion in Appendix E of the draft GEIS). Potential
- 4 impacts to surface-water quality and consumptive use from the continued operation of spent fuel
- 5 pools and ISFSIs would be less than for normal plant operations.
- 6 Long-Term Storage. Impacts would be SMALL. Potential consumptive-use and surface-water
- 7 quality impacts from construction and operation of a DTS would be minor, and replacement of
- 8 the DTS and ISFSI would be less intense than assumed for initial construction of these facilities.
- 9 Indefinite Storage. Impacts would be SMALL. Impacts would be similar to those for long-term
- 10 storage. Replacement of ISFSIs and DTS facilities once every 100 years would result in
- temporary and minimal impacts to surface-water quality and use.

#### 12 ES.13.1.8 Groundwater Quality and Use

- 13 Short-Term Storage. Impacts would be SMALL. Groundwater use would be significantly less
- 14 than that used during reactor operations. Continued storage of spent fuel could result in
- 15 nonradiological and radiological impacts to groundwater quality, including tritium contamination.
- 16 Appendix E of the draft GEIS contains additional supporting analysis of the environmental
- 17 impacts from spent fuel pool leaks. The analysis concludes that (1) there is a low probability of
- 18 a leak of sufficient quantity and duration to affect offsite locations and (2) site hydrologic
- 19 characteristics and monitoring programs ensure that impacts from spent fuel pool leaks would
- 20 be unlikely. Impacts to groundwater from continued storage in ISFSIs would be minimal
- 21 because ISFSI storage requires minimal water and produces minimal, localized, and easy-to-
- 22 remediate liquid effluents on or near ground surface.
- 23 Long-Term Storage. Impacts would be SMALL. Construction of a DTS would require minimal
- 24 groundwater use. With regard to storage facility-replacement activities, groundwater
- 25 consumptive use and quality impacts would be similar to those for initial construction of the
- 26 facilities, and would be minor and temporary.
- 27 Indefinite Storage. Impacts would be SMALL. Impacts would be similar to those for long-term
- 28 storage. Once every 100 years, groundwater would be required for demolishing and replacing
- 29 the ISFSI and DTS facilities. Consumptive use of groundwater and water-quality impacts would
- 30 be minor and temporary.

#### 31 ES.13.1.9 Terrestrial Resources

- 32 Short-Term Storage. Impacts would be SMALL. Impacts associated with the operation of spent
- 33 fuel pools would likely be bounded by the impacts analyzed in the License Renewal GEIS for

#### **Executive Summary**

- 1 those issues that were addressed generically in the License Renewal GEIS. For the issue of
- 2 water-use conflicts with terrestrial resources at plants with cooling ponds or cooling towers using
- 3 makeup water from a river, the NRC determined that the impacts from operating the spent fuel
- 4 pool during the short-term storage timeframe would be minimal, because the water withdrawal
- 5 requirements for spent fuel pool cooling are considerably lower than those for a power reactor.
- 6 Impacts associated with operating an at-reactor ISFSI would be minimal and similar to those
- 7 described in example Environmental Assessments reviewed for the GEIS.
- 8 Long-Term Storage. Impacts would be SMALL. Construction, repackaging, and replacement
- 9 activities for the ISFSI and DTS would have minimal impacts on terrestrial resources. Based on
- 10 a review of example Environmental Assessments, normal operations and replacement of DTS
- and ISFSI facilities would not generate significant noise, would not significantly affect the area
- 12 available for terrestrial wildlife, and would not adversely impact terrestrial environments or their
- 13 associated plant and animal species.
- 14 Indefinite Storage. Impacts would be SMALL. Impacts would be similar to long-term storage
- 15 impacts. Replacement of the ISFSI and DTS facilities would likely occur on land near the
- existing facilities and could be sited on previously disturbed ground and away from terrestrial
- 17 species and habitat.

#### 18 ES.13.1.10 Aquatic Ecology

- 19 Short-Term Storage. Impacts would be SMALL. Impacts associated with the operation of spent
- 20 fuel pools would likely be minimal and bounded by the impacts analyzed in the License Renewal
- 21 GEIS because of the lower withdrawal rates, lower discharge rates, and smaller thermal plume
- 22 for a spent fuel pool compared to an operating reactor with closed-cycle cooling. Impacts from
- 23 operation of onsite ISFSIs would be minimal because ISFSIs do not require water for cooling,
- 24 and ground-disturbing activities would have minimal impacts on aquatic ecology.
- 25 Long-Term Storage. Impacts would be SMALL. Construction, repackaging, and replacement
- 26 activities for the ISFSI and DTS would have minimal impacts on aquatic resources. The ISFSI
- 27 and DTS would not require water for cooling, would produce minimal gaseous or liquid effluents,
- and would have minimal impacts on aquatic resources.
- 29 Indefinite Storage. Impacts would be SMALL. Activities and impacts to aquatic resources
- 30 would be similar those described for long-term storage, although complete repackaging would
- 31 occur once every 100 years. Replacement of ISFSI and DTS facilities would occur on land near
- 32 existing facilities and could likely be sited on previously disturbed ground and away from
- 33 sensitive aquatic features.

**Executive Summary** 

**Endangered Species Act, Section 7**,

called "Interagency Cooperation," is the

mechanism by which Federal agencies

do not jeopardize the existence of any

NRC must consult with the U.S. Fish and

Fisheries Service when any action NRC

carries out, funds, or authorizes (such as

listed species. Under Section 7, the

Wildlife Service or National Marine

through a permit) may affect a listed

endangered or threatened species.

ensure that the actions they take, including those they fund or authorize,

#### ES.13.1.11 Special Status Species and Habitat

2 Short-Term Storage. The Endangered Species Act

1

- 3 (ESA) has several requirements that would help ensure
- 4 protection of listed species and critical habitat beyond
- 5 the licensed term of the reactor during short-term
- 6 storage. In complying with the ESA, the NRC would
- 7 evaluate the impacts from spent fuel pool construction,
- 8 operations, and decommissioning in a site-specific
- 9 review before the spent fuel pool is initially constructed
- 10 and operated. ESA protection would continue during
- 11 the short-term storage timeframe. NRC would be
- 12 required to reinitiate consultation with the U.S. Fish and
- 13 Wildlife Service (FWS) or the National Marine Fisheries
- 14 Service (NMFS) if the cooling system parameters
- 15 change, if a "take" occurs for a species not included in
- an incidental take permit, or if a new species is listed under the ESA. In addition, the NRC
- would either need to continue to require the licensee to abide by the conditions described in the
- 18 Biological Opinion or reinitiate consultation.
- 19 With regard to dry cask storage of spent fuel, given the small size and ability to site ISFSI
- 20 facilities away from sensitive ecological resources, the NRC concludes that continued storage of
- 21 spent fuel in at-reactor ISFSIs is not likely to adversely affect listed species or critical habitat. In
- the unlikely situation that ISFSIs could affect listed species or critical habitat, the NRC would be
- 23 required to initiate consultation with the NMFS or the FWS.
- 24 Long-Term Storage. In addition to routine maintenance and monitoring of ISFSIs, impacts from
- 25 the construction of a DTS and replacement of the DTS and ISFSIs on special status species
- 26 and habitat would be minimal because of the small size of the ISFSI and DTS facilities and
- 27 because no water is required for cooling. NRC assumes that the ISFSI and DTS facilities could
- 28 be sited to avoid listed species and critical habitat because of the small size of the construction
- 29 footprint and sufficient amount of previously disturbed areas on most nuclear power plant sites.
- 30 Therefore, the NRC concludes that construction of a DTS and replacement of the DTS and
- 31 ISFSI that would occur during the long-term storage timeframe are not likely to adversely affect
- 32 listed species or critical habitat, or essential fish habitat. In the unlikely situation that the ISFSI
- could affect listed species or critical habitat, the NRC would be required to initiate Section 7
- 34 ESA consultation with the NMFS or FWS for listed species or critical habitat, and consult with
- 35 the NMFS for essential fish habitat.
- 36 Indefinite Storage. Impacts from indefinite storage on special status species and habitat would
- 37 be minimal. The same consultation and any associated mitigation requirements described for
- 38 the short-term storage timeframe would apply to the construction of the DTS and replacement of

September 2013 xxxix Draft NUREG-2157

#### **Executive Summary**

- 1 the DTS and ISFSI facilities during indefinite storage. NRC concludes that the replacement of
- 2 the DTS and ISFSI that would occur during the indefinite storage timeframe is not likely to
- 3 adversely affect listed species or critical habitat, or essential fish habitat. In the unlikely
- 4 situation that the ISFSI could affect listed species or critical habitat, NRC would be required to
- 5 initiate Section 7 ESA consultation with NMFS or FWS (for listed species or critical habitat), and
- 6 consult NMFS (for essential fish habitat).

#### 7 ES.13.1.12 Historic and Cultural Resources

- 8 Short-Term Storage. Impacts would be SMALL. Because no ground-disturbing activities are
- 9 anticipated during the short-term storage timeframe, impacts associated with continued
- 10 operations and maintenance would be SMALL. Therefore, there would be no impacts on
- 11 historic and cultural resources.
- 12 Long-Term Storage. Impacts could be SMALL, MODERATE, or LARGE. Impacts from
- 13 continued operations and routine maintenance during the long-term storage timeframe would be
- 14 similar to those described in the short-term storage timeframe. The impacts would be SMALL
- 15 because no ground-disturbing activities would occur. NRC authorization to construct and
- operate a DTS and replace an at-reactor ISFSI and DTS would constitute Federal actions under
- 17 NEPA and would be undertakings under the National Historic Preservation Act of 1966 (NHPA).
- 18 In accordance with 36 CFR Part 800, a site-specific Section 106 review would be conducted for
- 19 each undertaking to determine whether historic properties are present in the area of potential
- 20 effect, and if so, whether these actions would result in any adverse effects upon these
- 21 properties. Impacts to historic and cultural resources would vary depending on what resources
- 22 are present. Resolution of adverse effects, if any, should be concluded prior to the closure of
- 23 the Section 106 process. Therefore, the potential impacts to historic and cultural resources
- 24 could be SMALL, MODERATE, or LARGE depending on site-specific factors.
- 25 Indefinite Storage. Impacts could be SMALL, MODERATE, or LARGE. If replacement activities
- occur in previously disturbed areas (i.e., in areas that have previously experienced construction
- 27 impacts) then impacts to historic and cultural resources would be SMALL. Therefore, historic
- 28 properties would not be adversely affected. If construction activities occur in previously
- 29 undisturbed areas or avoidance is not possible, then there could be adverse effects to historic
- 30 properties, and impacts to historic and cultural resources could be SMALL, MODERATE, or
- 31 LARGE depending on site-specific factors.

#### 32 ES.13.1.13 Noise

- 33 Short-Term Storage. Impacts would be SMALL. Spent fuel pool and dry cask storage noise
- 34 levels, noise duration, and distance between noise sources and receptors would generally not
- 35 be expected to produce noise impacts noticeable to the surrounding community.

**Executive Summary** 

- 1 Long-Term Storage. Impacts would be SMALL. Construction of the DTS and replacement of
- 2 the DTS and ISFSI, although temporary and representing a small portion of the overall time
- 3 period for spent fuel storage, would generate noise levels that exceed EPA-recommended noise
- 4 levels. Noise from dry cask storage operations would be infrequent and at lower levels than for
- 5 construction or replacement activities. Generally, for spent fuel storage, the noise levels, noise
- 6 duration, and distance between the noise sources and receptors would not be expected to
- 7 produce noise impacts noticeable to the surrounding community.
- 8 Indefinite Storage. Impacts would be SMALL. Spent fuel casks resting on concrete pads are
- 9 essentially a passive activity that does not generate noise. The most noise would be generated
- 10 by construction equipment associated with the replacement of the ISFSI and DTS facilities, and
- impacts would be similar to those during the long-term storage timeframe.

#### 12 **ES.13.1.14** Aesthetics

- 13 Short-Term Storage. Impacts would be SMALL. No changes to the visual profile are likely to
- 14 occur as a result of the continued operation and maintenance of the existing spent fuel pool and
- 15 at-reactor ISFSI.
- 16 Long-Term Storage. Impacts would be SMALL. Periodic construction, replacement, and
- 17 operation activities would not significantly alter the landscape of an ISFSI.
- 18 Indefinite Storage. Impacts would be SMALL. Impacts would be similar to long-term storage
- and would not significantly alter the landscape of an ISFSI.

#### 20 ES.13.1.15 Waste Management

- 21 Short-Term Storage. Impacts would be SMALL.
- 22 Continued at-reactor storage of spent fuel would
- 23 generate much less low-level, mixed, and
- 24 nonradioactive waste than an operating facility, and
- 25 licensees would continue to implement Federal and
- 26 State regulations and requirements regarding proper
- 27 management and disposal of wastes.
- 28 Long-Term Storage. Impacts would be SMALL.
- 29 The replacement of the ISFSI, repackaging of spent
- 30 fuel canisters, and construction, operation, and
- 31 replacement of the DTS is not expected to
- 32 significantly increase the low-level waste (LLW)
- 33 disposal capacity needed for reactor decommissioning, and LLW would continue to be managed
- 34 according to Federal regulations. The quantity of mixed waste generated from long-term

Low-level waste is a general term for a wide range of items that have become contaminated with radioactive material or have become radioactive through exposure to neutron radiation. The radioactivity in these wastes can range from just above natural background levels to much higher levels, such as seen in parts from inside the reactor vessel in a nuclear power reactor.

**Mixed waste** contains two components: low-level radioactive waste and hazardous waste, as defined in EPA regulations.

#### **Executive Summary**

- 1 storage would be a small fraction of that generated during the licensed life of the reactor.
- 2 Although large amounts of nonradioactive waste would be generated by replacement of dry
- 3 cask storage facilities, it would still be less than the waste generated during decommissioning
- 4 and would not likely have a noticeable impact on local or regional landfill capacity and
- 5 operations.
- 6 Indefinite Storage. Impacts would be SMALL to MODERATE. It is expected that sufficient LLW
- 7 disposal capacity would be made available when needed. A relatively small quantity of mixed
- 8 waste would be generated from indefinite storage and proper management and disposal
- 9 regulations would be followed. The amount of nonradioactive waste that would be generated
- and impacts to nonradioactive waste landfill capacity is difficult to accurately estimate over an
- 11 indefinite storage timeframe.

#### 12 ES.13.1.16 Transportation

- 13 Short-Term Storage. Impacts would be SMALL. A low volume of traffic and shipping activities
- is expected with the continued storage of spent fuel in spent fuel pools and at-reactor ISFSIs.
- 15 Long-Term Storage. Impacts would be SMALL. There would be small workforce requirements
- 16 for continued storage and aging management activities (relative to the power plant workforce)
- 17 and a low frequency of supply shipments and shipments of LLW from DTS activities, continued
- 18 dry cask storage operations, and ISFSI and DTS replacement activities.
- 19 Indefinite Storage. Impacts would be SMALL. There would be no significant changes to the
- 20 annual magnitude of traffic or waste shipments that were identified for long-term storage.

#### 21 ES.13.1.17 Public and Occupational Health

- 22 Short-Term Storage. Impacts would be SMALL. Annual
- 23 public and occupational doses would be maintained
- 24 below the annual dose limits established by 10 CFR
- 25 Part 72 for the public and 10 CFR Part 20 for
- 26 occupational personnel. Licensed facilities would also
- 27 be required by the above regulations to maintain an
- as-low-as-reasonably-achievable (ALARA) program,
- which would likely reduce the doses even further.
- 30 Appendix E of the draft GEIS provides additional information to support the environmental
- impact determination with respect to leaks from spent fuel pools on public health. Public health
- 32 regulatory limits could be exceeded in the very unlikely event a spent fuel pool leak remained
- 33 undetected for long periods of time. Preventive maintenance activities would be conducted in

xlii

- 34 accordance with Occupational Safety and Health Agency requirements and risks to
- occupational health and safety would be infrequent and minor.

**ALARA** is an acronym for "as low as (is) reasonably achievable," which means making every reasonable effort to maintain exposures to ionizing radiation as far below the dose limits as practical.

**Executive Summary** 

10 CFR Part 20 contains the NRC's

**10 CFR Part 72** contains the NRC's regulations for licensing storage

radiation protection regulations.

facilities for spent fuel and other

A design basis accident is a

postulated accident that a nuclear

to ensure public health and safety.

facility must be designed and built to

withstand without loss to the systems,

structures, and components necessary

radioactive waste.

- 1 Long-Term Storage. Impacts would be SMALL. Public
- 2 and occupational doses would be maintained well below
- 3 the dose limits established by 10 CFR Part 72 for the
- 4 public and 10 CFR Part 20 for occupational personnel.
- 5 Licensed facilities would also be required by these
- 6 regulations to maintain an ALARA program to ensure
- 7 radiation doses are maintained as low as is reasonably
- 8 achievable. Construction activities for the DTS would be
- 9 conducted in accordance with Occupational Safety and
- Health Agency requirements, and once in operation, ISFSI preventive maintenance would be
- 11 infrequent and minor.
- 12 Indefinite Storage. Impacts would be SMALL. Impacts to public and occupation health are
- 13 expected to be similar to those from long-term spent fuel storage activities.

#### 14 ES.13.1.18 Environmental Impacts of Postulated Accidents

- 15 Design Basis Accidents in Spent Fuel Pools. Impacts
- 16 would be SMALL. The postulated design basis
- 17 accidents considered in this draft GEIS for spent fuel
- 18 pools include hazards from natural phenomena, such as
- 19 earthquakes, floods, tornadoes, and hurricanes; hazards
- 20 from activities in the nearby facilities; and fuel handling-
- 21 related accidents. In addition, potential effects of climate
- 22 change are also considered. Based on the assessment
- 23 in Section 4.18, the environmental impacts of these postulated accidents involving continued
- 24 storage of spent fuel in pools are SMALL because all important safety structures, systems, and
- 25 components involved with the spent fuel storage are designed to withstand these design basis
- 26 accidents without compromising the safety functions.
- 27 Design Basis Accidents in Dry Cask Storage Systems. Impacts would be SMALL. All NRC-
- 28 licensed dry cask storage systems are designed to withstand all postulated design basis
- 29 accidents without any loss of safety functions. A DTS or a facility with equivalent capabilities
- 30 may potentially be needed to enable retrieval of spent fuel for inspection or repackaging.
- 31 Licensees of DTS facilities are required to design the facilities so that all safety-related
- 32 structures, systems, and components can withstand the design basis accidents without
- compromising any safety functions. Based on the assessment, the environmental impact of the
- 34 design basis accidents is SMALL because safety-related structures, systems, and components
- are designed to function in case of these accidents.
- 36 Severe Accidents in Spent Fuel Pools. Probability-weighted impacts would be SMALL. A spent
- 37 fuel pool may encounter severe events, such as loss of offsite power or beyond design basis

#### **Executive Summary**

- 1 earthquakes. Although it is theoretically possible that these events may lead to loss of spent
- 2 fuel pool cooling function resulting in spent fuel pool fire, the likelihood of such events is
- 3 extremely small. Additional discussion about spent fuel pool fires can be found in Appendix F.
- 4 Severe Accidents in Dry Cask Storage Systems. Probability-
- 5 weighted impacts would be SMALL. Although some handling
- 6 accidents such as a postulated drop of a canister could
- 7 exceed NRC's public dose standards, the likelihood of the
- 8 event is very low. Therefore, the environmental impact of
- 9 severe accidents in a dry storage facility is SMALL.

A **severe accident** is a type of accident that may challenge safety systems at a level much higher than expected.

#### ES.13.1.19 Potential Acts of Sabotage or Terrorism

11 The NRC finds that even though the environmental consequences of a successful attack on a

12 spent fuel pool beyond the licensed life for operation of a reactor are large, the very low

probability of a successful attack ensures that the environmental risk is SMALL. Similarly, for an

operational ISFSI during continued storage, the NRC finds that both the probability and

15 consequences of a successful attack are low, and therefore, the environmental risk is SMALL.

16 Therefore, the storage of spent fuel during continued storage will not constitute an unreasonable

17 risk to the public health and safety from acts of radiological sabotage, theft, or diversion of

18 special nuclear material. The environmental impacts of terrorism are an area of particular

19 controversy.

10

20

Table ES-3. Summary of Environmental Impacts of Continued At-Reactor Storage

Resource Area	Short-Term Storage	Long-Term Storage	Indefinite Storage
Land Use	SMALL	SMALL	SMALL
Socioeconomics	SMALL	SMALL	SMALL
Environmental Justice	No disproportionately high and adverse impacts	No disproportionately high and adverse impacts	No disproportionately high and adverse impacts
Air Quality	SMALL	SMALL	SMALL
Climate Change	SMALL	SMALL	SMALL
Geology and Soils	SMALL	SMALL	SMALL
Surface Water			
Quality	SMALL	SMALL	SMALL
Consumptive Use	SMALL	SMALL	SMALL
Groundwater			
Quality	SMALL	SMALL	SMALL
Consumptive Use	SMALL	SMALL	SMALL

21

**Executive Summary** 

#### 1 **Table ES-3**. Summary of Environmental Impacts of Continued At-Reactor Storage (cont'd)

Resource Area	Short-Term Storage	Long-Term Storage	Indefinite Storage
Terrestrial Resources	SMALL	SMALL	SMALL
Aquatic Ecology	SMALL	SMALL	SMALL
Special Status Species and Habitat	Impacts from the spent fuel pool would be determined as part of ESA Section 7 consultation; ISFSI operations are not likely to be adversely affected	Not likely to be adversely affected	Not likely to be adversely affected
Historic and Cultural Resources	SMALL	SMALL, MODERATE, or LARGE	SMALL, MODERATE, or LARGE
Noise	SMALL	SMALL	SMALL
Aesthetics	SMALL	SMALL	SMALL
Waste Management			
Low-Level Waste	SMALL	SMALL	SMALL
Mixed Waste	SMALL	SMALL	SMALL
Nonradioactive Waste	SMALL	SMALL	SMALL to MODERATE
Transportation	SMALL	SMALL	SMALL
Public and Occupational Health	SMALL	SMALL	SMALL
Accidents	SMALL	SMALL	SMALL
Sabotage or Terrorism	SMALL	SMALL	SMALL

#### 2 ES.13.2 Environmental Impacts of Away-From-Reactor Spent Fuel Storage

- 3 No away-from-reactor ISFSIs of the size considered in Chapter 5 of the draft GEIS
- 4 (40,000 metric tons uranium) have been constructed in the United States. For the analysis of
- 5 environmental impacts in Chapter 5 of this draft GEIS, the NRC assumes that construction and
- 6 operation of an away-from-reactor ISFSI would be similar to that proposed for the Private Fuel
- 7 Storage Facility on the Reservation of the Skull Valley Band of Goshute Indians in Tooele
- 8 County, Utah. The NRC analyzed the environmental impacts of constructing and operating
- 9 Private Fuel Storage Facility in NUREG-1714 (Volumes 1 and 2).

#### **Executive Summary**

#### 1 ES.13.2.1 Land Use

- 2 Short-Term Storage. Impacts would be SMALL. Construction of an ISFSI would change the
- 3 nature of land use within the site boundary and along access corridors. While this change
- 4 would be qualitatively substantial (e.g., from agricultural to industrial), the land parcel is
- 5 assumed to be sufficiently remote and small (when compared, for example, to any surrounding
- 6 county) that no quantitatively significant impact would occur.
- 7 Long-Term Storage. Impacts would be SMALL. Construction of a DTS would disturb a small
- 8 portion of the land committed for an away-from-reactor storage facility. To minimize land-use
- 9 impacts from replacement of the ISFSI and DTS facilities, the replacement facilities would likely
- 10 be constructed on land near the existing facilities, and the old facilities would likely be
- 11 demolished and the land reclaimed.
- 12 Indefinite Storage. Impacts would be SMALL. Only a small portion of the total land committed
- for development of an away-from-reactor ISFSI is required to support continued operations,
- 14 including periodic maintenance or replacement of equipment and repackaging of fuel. As
- 15 mentioned previously, replacement of the away-from-reactor ISFSI and DTS every 100 years
- would likely occur on land near the existing facilities.

#### 17 ES.13.2.2 Socioeconomics

- 18 Short-Term Storage. Adverse impacts would be SMALL. Based on the small workforce
- 19 required for construction and operations of an away-from-reactor facility, and any associated
- 20 indirect impacts to public services, housing, and education, the impacts of construction and
- 21 operation of a storage facility on those resources would be minor. Beneficial impacts to the
- 22 economy would be LARGE in the local area.
- 23 Long-Term Storage. Adverse impacts would be SMALL. Construction of a DTS would require a
- 24 workforce smaller than the workforce required for construction of an away-from-reactor ISFSI.
- 25 The labor force required for maintenance and replacement activities of an ISFSI and DTS would
- 26 not be expected to exceed the labor force required for construction of the storage facility as a
- whole. Beneficial impacts to the economy would be LARGE in the local area.
- 28 Indefinite Storage. Adverse impacts would be SMALL. If no repository becomes available,
- 29 operational and replacement activities would continue, beneficial impacts to the economy would
- 30 be LARGE in the local area.

#### 31 ES.13.2.3 Environmental Justice

- 32 Short-Term Storage. Although it is possible that an away-from-reactor ISFSI could raise
- 33 concerns related to environmental justice, the process of siting and licensing such a project

**Executive Summary** 

- 1 would be expected to ensure that these issues are addressed before a facility is licensed and
- 2 that there would be no significant environmental justice impacts.
- 3 Long-Term Storage. Because building a DTS is a much smaller project than building a nuclear
- 4 power plant and would occur within the ISFSI protected area, the impacts from construction of
- 5 the DTS would be within the envelope of impacts from the construction of the away-from-reactor
- 6 ISFSI. Because of the passive nature of operations and the temporary nature of any
- 7 construction associated with the DTS and the monitoring and maintenance of ISFSI pads and
- 8 dry casks, impacts on minority and low-income populations would not be disproportionately high
- 9 and adverse.
- 10 Indefinite Storage. The environmental impacts on minority and low-income populations if a
- 11 repository is not available to accept spent fuel, and away-from-reactor storage continues
- indefinitely, are the same as the impacts for long-term storage. Impacts on minority and low-
- income populations would not be disproportionately high and adverse.

#### 14 **ES.13.2.4** Air Quality

- 15 Short-Term Storage. Impacts would be SMALL to MODERATE. Construction of an away-from-
- reactor ISFSI would result in minimal emissions, but construction of the rail spur could produce
- 17 temporary and localized impacts that would be noticeable. ISFSI operations generate minor
- 18 levels of air emissions but not enough to be classified as a "major stationary source" of
- 19 emissions as defined in Federal air quality regulations. Locomotives transporting spent fuel to
- 20 an away-from-reactor ISFSI would emit exhaust pollutants in a distributed manner along the
- 21 transport route.
- 22 Long-Term Storage. Impacts would be SMALL. Operation activities are expected to be of
- 23 relatively short duration and limited in extent. The DTS is a relatively small facility, and the air
- 24 quality impacts associated with construction would be less than those associated with the
- 25 original construction of the ISFSI. Replacement of the DTS and ISFSI and maintenance of the
- 26 rail spur would involve only a fraction of the air emissions associated with initial construction of
- 27 an ISFSI. Exhaust from vehicles would not be expected to noticeably affect air quality for the
- 28 region.
- 29 Indefinite Storage. Impacts would be SMALL. Indefinite storage would consist of the same
- 30 short-duration and limited-extent activities and would result in the same impact magnitudes as
- 31 described for long-term storage except that they would continue indefinitely into the future.

#### 32 ES.13.2.5 Climate Change

- 33 Short-Term Storage. Impacts would be SMALL. Average annual greenhouse gas
- 34 emissions associated with building and operating an ISFSI as well as transportation

#### **Executive Summary**

- 1 (e.g., commuters, supplies, waste materials, and spent fuel) would be equivalent to the
- 2 annual emissions from about 1,720 passenger vehicles.
- 3 Long-Term Storage. Impacts would be SMALL. Construction of a DTS, replacement of dry
- 4 casks and pads, and maintenance activities would likely involve only a fraction of the
- 5 greenhouse gas emissions associated with the original construction of the ISFSI.
- 6 Indefinite Storage. Impacts would be SMALL. Greenhouse gas emissions would continue to be
- 7 similar to long-term impacts; they would be a small fraction of the overall level in the
- 8 United States.

#### 9 ES.13.2.6 Geology and Soils

- 10 Short-Term Storage. Impacts would be SMALL. The land required to construct an ISFSI would
- be relatively small, and soil erosion controls would minimize impacts.
- 12 Long-Term Storage. Impacts would be SMALL. Construction of a DTS would have minimal
- impacts to geology and soil because of the small size of the facility. Replacement of the ISFSI
- 14 pads and supporting facilities would likely occur on land near the existing facilities. The old
- 15 facilities would likely be demolished, and the land would likely be reclaimed.
- 16 Indefinite Storage. Impacts would be similar to long-term storage, SMALL. Replacement of
- 17 ISFSI and DTS facilities would likely occur on previously disturbed land and would minimize
- 18 impacts to soils and geology.

#### 19 ES.13.2.7 Surface-Water Quality and Use

- 20 Short-Term Storage. Impacts would be SMALL. Best management practices would be
- 21 implemented during construction of an ISFSI to address stormwater flows, soil erosion, and
- 22 siltation. Stormwater control measures would be required to comply with State-enforced water-
- 23 quality permits. Construction and operation of an ISFSI would require very little consumptive
- 24 use of water.
- 25 Long-Term Storage. Impacts would be SMALL. Given the relatively smaller size of a DTS as
- 26 compared to an ISFSI, much less water would be required to build a DTS. Consumptive use
- 27 and surface-water quality impacts would be no greater than those identified for initial
- 28 construction of the storage facilities.
- 29 Indefinite Storage. Impacts would be SMALL. Impacts would be similar to those for long-term
- 30 storage. Replacement of ISFSIs and DTS facilities once every 100 years would result in
- 31 temporary and minimal impacts to surface-water quality and use.

**Executive Summary** 

#### 1 ES.13.2.8 Groundwater Quality and Use

- 2 Short-Term Storage. Impacts would be SMALL. Methods necessary to control impacts to
- 3 groundwater quality during construction and operation of an ISFSI are well understood and
- 4 State-issued permits typically require the implementation of such controls. Construction and
- 5 operation of an ISFSI would require very little consumptive use of water.
- 6 Long-Term Storage. Impacts would be SMALL. Impacts on groundwater from a DTS would be
- 7 no larger than those considered for construction of the ISFSI. Likewise, the impacts of replacing
- 8 portions of the ISFSI over time would be no more than the impacts of the initial construction of
- 9 the facility, and would likely occur over a longer period of time.
- 10 Indefinite Storage. Impacts would be SMALL. Impacts would be similar to those for long-term
- 11 storage. Once every 100 years, groundwater may be required when demolishing and replacing
- the ISFSI and DTS facilities. Consumptive use of groundwater and water-quality impacts would
- 13 be minor and temporary.

#### 14 ES.13.2.9 Terrestrial Resources

- 15 Short-Term Storage. Impacts would be SMALL to MODERATE. Land area permanently
- disturbed for construction of an away-from-reactor dry cask storage facility would be relatively
- 17 small, and any impacts to wetlands would be addressed under the Clean Water Act. However,
- 18 construction could have some noticeable impacts to terrestrial resources, such as habitat loss,
- 19 displacement of wildlife, and incremental habitat fragmentation. ISFSI operations would have
- 20 minimal impacts on terrestrial resources.
- 21 Long-Term Storage. Impacts would be SMALL. Impacts from construction of a DTS would be
- 22 significantly less than those impacts expected from construction and operation of an ISFSI.
- 23 Because of its relatively small construction footprint, the DTS could be sited on previously
- 24 disturbed ground and away from sensitive terrestrial resources. Impacts from operational
- 25 activities would be minor. Replacement activities would occur once about every 100 years, and
- 26 would likely occur adjacent to existing facilities.
- 27 Indefinite Storage. Impacts would be SMALL. Replacement activities are not expected to add
- 28 additional impacts beyond those impacts expected for initial construction of the away-from-
- 29 reactor ISFSI and DTS. Operation of away-from reactor ISFSIs would not require any additional
- 30 land use beyond that set aside for original construction of the facility.

#### 31 ES.13.2.10 Aquatic Ecology

- 32 Short-Term Storage. Impacts would be SMALL. Construction and operation of an away-from-
- 33 reactor ISFSI would require limited water supplies, and effluents, if any, would be limited to

#### **Executive Summary**

- 1 stormwater and treated wastewater. Impacts to aquatic resources would tend to be limited by
- 2 certain factors, including the land area permanently disturbed would be relatively small; water
- 3 use for the construction and operation of the site would be limited; and any impacts from
- 4 discharges to water bodies would need to be addressed under the Clean Water Act, which
- 5 requires licensees to obtain a National Pollutant Discharge Elimination System permit for any
- 6 discharges to water bodies.
- 7 Long-Term Storage. Impacts would be SMALL. Building a DTS, and transferring, handling, and
- 8 aging management at an away-from-reactor ISFSI could result in ground-disturbing activities
- 9 that would have impacts similar to or less than impacts associated with the original construction
- 10 of the ISFSI. Replacement activities would likely occur adjacent to existing facilities, and
- 11 aquatic disturbances would result in relatively short-term impacts and aquatic environs would
- 12 recover naturally.
- 13 Indefinite Storage. Impacts would be SMALL. Activities associated with demolishing old
- 14 facilities and building replacement facilities once about every 100 years could result in minimal,
- 15 short-term impacts to aquatic resources. Impacts associated with ISFSI operation and
- 16 maintenance would also be small.

#### 17 ES.13.2.11 Special Status Species and Habitat

- 18 Short-Term Storage. Impacts from the initial construction and ongoing operation and
- maintenance of dry cask storage facilities to special status species and habitat would range
- 20 from minimal to noticeable, which would be similar to those described for terrestrial and aquatic
- 21 resources, with any noticeable impacts resulting from the construction of the ISFSI. An away-
- 22 from-reactor ISFSI could be sited to avoid adversely affecting special status species and
- 23 habitat. Assuming the ISFSI can be sited to avoid special status species and habitat, operating
- the ISFSI is not likely to adversely affect special status species and habitat. Impacts would be
- 25 determined as part of an ESA Section 7 consultation if continued storage would affect Federally
- 26 listed species or critical habitat. The NRC assumes that consultations would result in avoidance
- 27 or mitigation measures that would minimize impacts to protected species and habitat.
- 28 Long-Term Storage. During the long-term storage timeframe, replacement of the casks, pads,
- 29 and the DTS would result in impacts that would be less than initial construction impacts because
- 30 replacement activities would occur within the facility's operation area near existing facilities.
- 31 Assuming the ISFSI was sited to avoid special status species and habitat, operating and
- 32 replacing components of the ISFSI would not likely adversely affect special status species and
- 33 habitat.
- 34 Indefinite Storage. Impacts to special status species and habitat from continued operation of
- 35 away-from-reactor ISFSIs if a repository never becomes available would be similar to those

**Executive Summary** 

**Section 106 of the National Historic** 

Federal agencies to take into account

Preservation Act of 1966 requires

the effects of their undertakings on

historic properties.

- 1 described for the long-term storage timeframe. The same operations and maintenance
- 2 activities would occur repeatedly because the spent fuel remains at the facility indefinitely.

#### 3 ES.13.2.12 Historic and Cultural Resources

- 4 Short-Term Storage. Impacts would be SMALL,
- 5 MODERATE, or LARGE. Impacts to historic and cultural
- 6 resources would vary depending on what resources are
- 7 present, but would be minimized because (1) the land
- 8 area disturbed would be relatively small, (2) site
- 9 selection and placement of facilities on the site could be
- 10 readily adjusted to minimize impacts to historic and
- 11 cultural resources because the facility does not depend on significant water supply and has
- 12 limited electrical power needs, and (3) potential adverse effects could also be minimized
- 13 through development of agreements, license conditions, and implementation of the licensee's
- 14 historic and cultural resource management plans and procedures to protect known historic and
- 15 cultural resources and address inadvertent discoveries during construction.
- 16 Long-Term Storage. Impacts would be SMALL, MODERATE, or LARGE. Impacts from
- 17 continued operations, routine maintenance, replacement of the facilities at an away-from-reactor
- 18 ISFSI, and potential construction, operation, and replacement of a DTS would vary depending
- on what resources are present, proposed land disturbance, and if the licensee has management
- 20 plans and procedures that are protective of historic and cultural resources. Additionally, the
- 21 construction of a DTS and replacement of an ISFSI and the DTS would be Federal actions that
- 22 would require the NRC to conduct a site-specific assessment of potential impacts to historical
- 23 and cultural resources under Section 106 of NHPA.
- 24 Indefinite Storage. Impacts would be SMALL, MODERATE, or LARGE. Impacts would be
- 25 similar to those described for the long-term storage timeframe. Ground-disturbing activities
- 26 would likely occur in areas that have previously experienced construction impacts.

#### 27 ES.13.2.13 Noise

- 28 Short-Term Storage. Impacts would be SMALL. Noise impacts for an away-from-reactor ISFSI
- 29 could exceed EPA-recommended levels during some portions of construction and operation;
- 30 however, noise impacts would be short in duration and intermittent.
- 31 Long-Term Storage. Impacts would be SMALL. Noise impacts from continued operation and
- 32 routine maintenance of an away-from-reactor ISFSI would be minimal. Impacts from
- 33 construction of a DTS and replacement of the DTS and ISFSI would be similar to those for initial
- 34 construction of an ISFSI. These construction and replacement activities would be intermittent
- and short in duration, and noticeable noise levels would be limited to the nearest receptors.

#### **Executive Summary**

- 1 Indefinite Storage. Impacts would be SMALL. Impacts would be similar to those associated
- 2 with the long-term storage timeframe. Ongoing operation, maintenance, and replacement
- 3 activities would have minimal noise impacts.

#### 4 **ES.13.2.14** Aesthetics

- 5 Short-Term Storage. Impacts would be SMALL to MODERATE. Potential impacts to aesthetic
- 6 resources would include visibility of facility buildings, dry storage pads and canisters, and the
- 7 rail line and trains from across scenic water bodies, roadways, or from higher elevations.
- 8 Lighting of the facility would increase visibility. If constructed in an area with no prior industrial
- 9 development, the ISFSI probably would be expected to impact the local viewshed, and scenic
- 10 appeal of the site would be noticeably changed when viewed from various locations. Impacts
- 11 could be minimal if the ISFSI is built in a previously disturbed area.
- 12 Long-Term Storage. Impacts would be SMALL to MODERATE. Aesthetic impacts from
- transferring and handling spent fuel and aging management activities at an away-from-reactor
- 14 ISFSI are anticipated to be similar to the impacts for initial construction and short-term operation
- of the ISFSI. Periodic construction, demolition, and operation activities required for aging
- management would not significantly alter the preexisting impacts on aesthetic resources.
- 17 Indefinite Storage. Impacts would be SMALL to MODERATE. The same operations and
- 18 maintenance activities that are described for the long-term storage timeframe occur repeatedly
- 19 because the spent fuel remains at the facility indefinitely.

#### 20 ES.13.2.15 Waste Management

- 21 Short-Term Storage. Impacts would be SMALL. Construction activities would generate
- 22 excavation and construction debris, vegetation debris, and backfill. Operation of an away-from-
- 23 reactor ISFSI would involve limited waste generating activities. Small quantities of LLW may be
- 24 generated during routine operation and maintenance. Little to no mixed waste generation would
- 25 be expected. Small quantities of nonradioactive waste would be generated. All wastes would
- be managed and disposed of according to regulatory requirements.
- 27 Long-Term Storage. Impacts would be SMALL. Routine maintenance would generate minimal
- 28 quantities of waste. Construction and operation of a DTS and replacement of casks and ISFSI
- 29 and DTS facilities at an away-from-reactor ISFSI would generate LLW and nonradioactive
- 30 waste. Although the exact amount of LLW and nonradioactive waste depends on the level of
- 31 contamination, the quantity of waste generated from the replacement of the storage casks and
- 32 concrete storage pads is expected to be a fraction of the LLW generated during reactor
- 33 decommissioning, which was determined to have a SMALL impact in the Decommissioning
- 34 GEIS.

**Executive Summary** 

- 1 Indefinite Storage. Impacts would be SMALL to MODERATE. LLW, mixed waste, and
- 2 nonradioactive waste would continue to be generated indefinitely, and there could be noticeable
- 3 impacts on the local and regional landfill capacity for nonradioactive waste disposal.

#### 4 ES.13.2.16 Transportation

- 5 Short-Term Storage. Impacts would be SMALL to MODERATE. The environmental impacts of
- 6 transportation include impacts to regional traffic from commuting workers, supply shipments,
- 7 shipments of spent fuel to the ISFSI, and shipments of nonradioactive and radiological waste.
- 8 Impacts to traffic from workers commuting to and from the
- 9 away-from-reactor storage site depend on the size of the
- workforce, the capacity of the local road network, traffic
- 11 patterns, and the availability of alternative commuting
- 12 routes to and from the facility. The majority of impacts
- would be associated with the traffic during the initial
- 14 construction of the ISFSI. Shipment of spent fuel from
- 15 nuclear power plants to the ISFSI would be required to
- 16 comply with NRC and the U.S. Department of
- 17 Transportation (DOT) regulations. Radiological impacts
- to the public and workers from spent fuel shipments from
- 19 a reactor have previously been evaluated by the NRC (in
- 20 Table S-4 of 10 CFR 51.52) and were found to be small.

#### Table S-4 in 10 CFR 51.52

summarizes the environmental impacts of transportation of fuel and waste to and from a nuclear power plant. Data supporting the determinations in Table S-4 is contained in the NRC's Environmental Survey of Transportation of Radioactive Materials to and from Nuclear Power Plants, WASH–1238, December 1972, and Supp. 1 NUREG–75/038, April 1975.

- 21 Long-Term Storage. Impacts would be SMALL to MODERATE. Construction of a DTS would
- 22 require a smaller workforce than the initial construction of the ISFSI, so transportation impacts
- 23 from workers commuting would be less, but may still be noticeable. Shipments of LLW
- 24 generated by maintenance and replacement activities would be regulated by NRC and DOT
- 25 requirements and impacts to traffic and to public and worker radiological and nonradiological
- 26 safety would be minimal.
- 27 Indefinite Storage. Impacts would be SMALL to MODERATE. Annual transportation activities
- and associated environmental impacts would be similar to that analyzed for the long-term
- 29 storage timeframe.

#### ES.13.2.17 Public and Occupational Health

- 31 Short-Term Storage. Impacts would be SMALL. Nonradiological health impacts from the
- 32 construction of an away-from-reactor ISFSI include normal hazards associated with construction
- 33 such as pollutants (e.g., dust), and fatal and nonfatal occupational injuries (e.g., falls and
- 34 overexertion). Impacts would be minor and similar to an industrial facility of similar size. Public
- and occupation radiological doses would be maintained significantly below the dose limits

36

30

#### **Executive Summary**

- 1 established by 10 CFR Part 72 and 10 CFR Part 20. Licensed facilities would also be required
- 2 by those regulations to maintain an ALARA program, which would likely reduce the doses even
- 3 further.
- 4 Long-Term Storage. Impacts would be SMALL. Nonradiological health impacts associated with
- 5 replacement activities would be similar those for the original construction of the facility, although
- 6 replacement activities would take place over a longer period of time. Public and occupational
- 7 radiological doses would be maintained significantly below the dose limits established by
- 8 10 CFR Part 72 and 10 CFR Part 20. In addition, the dry cask storage facility would be required
- 9 to maintain an ALARA program that would further reduce radiological doses. Operation of the
- 10 DTS would involve increased doses to works and a very small increase in dose levels at the site
- boundary; however, the licensee would still be required to comply with regulations limiting dose.
- 12 Indefinite Storage. Impacts would be SMALL. For the indefinite storage timeframe, the types of
- 13 activities (construction, operation, and decommissioning) and associated health impacts would
- remain the same as those for the long-term storage timeframe.

#### 15 ES.13.2.18 Environmental Impacts of Postulated Accidents

- 16 Impacts would be SMALL. Consideration of accidents at an away-from-reactor ISFSI for all
- 17 three storage timeframes are similar to those for at-reactor ISFSIs (described in Chapter 4 of
- the draft GEIS). The postulated accidents analysis in the draft GEIS is applicable for all three
- 19 timeframes (short-term, long-term, and indefinite). NRC regulations in 10 CFR Part 72 require
- that structures, systems, and components important to safety will be designed to withstand the
- 21 effects of natural phenomena (such as earthquakes, tornadoes, and hurricanes) and human-
- 22 induced events without loss of capability to perform those safety functions. NRC siting
- 23 regulations also require applicants to take into consideration, among other things, physical
- characteristics of sites that are necessary for the safety analysis or that may have an impact on
- 25 plant design (such as the design basis earthquake). All these factors are considered in
- 26 determining the acceptability of the site and design criteria of a proposed dry cask storage
- 27 facility. The draft GEIS analysis considered an accident scenario in which wind-borne missiles
- 28 damage the concrete overpack of a dry cask. This accident would result in only slightly higher
- 29 occupational doses and only negligible increases in radiological doses at the boundary of the
- 30 site. The analysis also considered an accident resulting in a dry cask leaking, and determined
- 31 that radiological doses would still be below the limits in 10 CFR Part 20 and 10 CFR Part 72.

#### 32 ES.13.2.19 Potential Acts of Sabotage or Terrorism

- 33 The consideration of terrorism at an away-from-reactor ISFSI for all three storage timeframes
- 34 are similar to those for at-reactor ISFSIs (described in Chapter 4 of the draft GEIS). The
- probability and consequences of a successful attack on an away-from-reactor ISFSI are low;
- 36 therefore, the environmental risk is SMALL.

**Executive Summary** 

1 **Table ES-4**. Summary of Environmental Impacts of Away-From-Reactor Spent Fuel Storage

	01 17 01	Long-Term	Indefinite
Resource Area	Short-Term Storage	Storage	Storage
Land Use	SMALL	SMALL	SMALL
Socioeconomics	SMALL (adverse) to LARGE (beneficial)	SMALL (adverse) to LARGE (beneficial)	SMALL (adverse) to LARGE (beneficial)
Environmental Justice	No disproportionately high and adverse impacts	No disproportionately high and adverse impacts	No disproportionately high and adverse impacts
Air Quality	SMALL to MODERATE	SMALL	SMALL
Climate Change	SMALL	SMALL	SMALL
Geology and Soils	SMALL	SMALL	SMALL
Surface-Water Quality and Use	SMALL	SMALL	SMALL
Groundwater Quality and Use	SMALL	SMALL	SMALL
Terrestrial Resources	SMALL to MODERATE	SMALL	SMALL
Aquatic Ecology	SMALL	SMALL	SMALL
Special Status Species and Habitat	Impacts from the construction of the ISFSI would be determine part of an ESA Section 7 consultation. Assuming the ISFSI car sited to avoid special status species and habitat, operation and replacement of the ISFSI is not likely to adversely affect specia status species and habitat. Impacts would be determined as part an ESA Section 7 consultation if continued storage would affect listed species or critical habitat.		
Historic and Cultural Resources	SMALL, MODERATE, or LARGE	SMALL, MODERATE, or LARGE	SMALL, MODERATE, or LARGE
Noise	SMALL	SMALL	SMALL
Aesthetics	SMALL to MODERATE	SMALL to MODERATE	SMALL to MODERATE
Waste Management			
Low-Level Waste	SMALL	SMALL	SMALL
Mixed Waste	SMALL	SMALL	SMALL
Nonradioactive Waste	SMALL	SMALL	SMALL to MODERATE
Transportation			
Traffic	SMALL to MODERATE	SMALL to MODERATE	SMALL to MODERATE
Health	SMALL	SMALL	SMALL
Public and Occupational Health	SMALL	SMALL	SMALL
Accidents	SMALL	SMALL	SMALL
Sabotage or Terrorism	SMALL	SMALL	SMALL

**Cumulative impacts** result when the effects of an action are added to or

interact with other effects in a particular

place and within a particular time.

**Executive Summary** 

#### 1 ES.14 Did the NRC Look at Cumulative Effects?

- 2 In Chapter 6 of the draft GEIS, the NRC examined the
- 3 incremental impact of continued storage on each
- 4 resource area in combination with other past, present,
- 5 and reasonably foreseeable actions. The introductory
- 6 sections of Chapter 6 discuss the NRC's methodology
- 7 for assessing cumulative effects, including the spatial
- 8 and temporal bounds on which the NRC based its analyses, and provide a table that describes
- 9 national, regional, and local trends that informed the NRC's consideration of reasonably
- 10 foreseeable future actions. Trends that the NRC examined include increased energy demand,
- 11 continued use of radiological materials, increased water demand, population growth and
- 12 demographic shifts, increased urbanization, transportation, and other activities and
- 13 environmental stressors. The temporal boundary for the cumulative effects analysis includes
- 14 activities that could occur through decommissioning of at-reactor or away-from-reactor storage
- 15 facilities.

21

- 16 Table ES-5 provides a summary of the determinations made in Chapter 6. The second and
- 17 third columns list resource impact determinations made in Chapters 4 and 5. These impacts are
- 18 combined with the past, present, and reasonably foreseeable actions discussed in Chapter 6.
- 19 The last column lists the cumulative impacts to resource areas. Discussions about impact
- 20 differences resulting from cumulative effects can be found in Chapter 6 of the draft GEIS.

**Table ES-5**. Summary of Cumulative Effects for Continued Storage of Spent Fuel

Incremental Impact from Onsite Resource Area Storage		Incremental Impact from Offsite Storage	Cumulative Impact from Continued Storage and Other Federal and Non- Federal Activities
Land Use	SMALL	SMALL	SMALL to MODERATE
Socioeconomics	SMALL	SMALL	SMALL to LARGE
Environmental Justice	No dispro	portionately high and a	dverse impacts
Air Quality	SMALL	SMALL to MODERATE	SMALL to MODERATE
Climate Change	SMALL	SMALL	MODERATE
Geology and Soils	SMALL	SMALL	SMALL to MODERATE
Surface-Water Quality and Use	SMALL	SMALL to MODERATE	SMALL to LARGE
Groundwater Quality and Use	SMALL	SMALL	SMALL to LARGE
Terrestrial Resources	SMALL	SMALL to MODERATE	SMALL to MODERATE
Aquatic Ecology	SMALL	SMALL	SMALL to LARGE

Draft NUREG-2157 Ivi September 2013

**Executive Summary** 

#### **Table ES-5**. Summary of Cumulative Effects for Continued Storage of Spent Fuel (cont'd)

Resource Area	Incremental Impact from Onsite Storage	Incremental Impact from Offsite Storage	Cumulative Impact from Continued Storage and Other Federal and Non- Federal Activities
Historic and Cultural Resources	SMALL, MODERATE, or LARGE	SMALL, MODERATE, or LARGE	SMALL, MODERATE, or LARGE
Noise	SMALL	SMALL	SMALL to MODERATE
Aesthetics	SMALL	SMALL to MODERATE	SMALL to MODERATE
Waste Management	SMALL to MODERATE	SMALL to MODERATE	SMALL to LARGE
Transportation	SMALL	SMALL to MODERATE	SMALL to MODERATE
Public and Occupational Health	SMALL	SMALL	SMALL
Accidents	SMALL	SMALL	SMALL

#### **2 ES.15 Does the Draft GEIS Address Costs?**

- 3 Chapter 7 of the draft GEIS analyzes and compares the benefits and costs associated with the
- 4 proposed action (preparing a GEIS and revising 10 CFR 51.23), other action alternatives (the
- 5 GEIS-only and policy statement alternatives), and the no-action alternative. The alternatives do
- 6 not noticeably alter the environmental impacts from continued storage that the NRC addresses
- 7 in Chapters 4, 5, and 6 of the draft GEIS. Instead, the alternatives considered provide different
- 8 approaches that the NRC could apply to future licensing activities that can satisfy the agency's
- 9 responsibility to consider the potential environmental impacts of continued storage in deciding
- whether to issue certain new and renewed licenses. Section 7.1 of the draft GEIS includes
- 11 assumptions about financial costs and current and future licensing reviews that are the bases
- 12 for the cost and benefit analysis.

1

- 13 Section 7.6 of the draft GEIS summarizes and compares the estimated costs of the alternatives,
- 14 including the savings or expense of each action alternative when compared to the no-action
- 15 alternative. The cost for the proposed action (preparing a GEIS and revising 10 CFR 51.23) is
- 16 significantly lower than the cost for any of the alternatives. This occurs primarily because the
- 17 NRC does not undertake site-specific reviews of the continued storage issue in the course of
- individual licensing proceedings as part of the proposed action. In general, the no-action
- 19 alternative is substantially more costly than the proposed action, but less costly than either the
- 20 GEIS-only or policy statement alternatives. While the no-action alternative avoids the costs
- 21 associated with a GEIS and rulemaking, site-specific review costs are significantly higher than
- 22 the avoided costs of the GEIS and rulemaking. The GEIS-only and policy-statement

#### **Executive Summary**

4

5

- 1 alternatives avoid the need for rulemaking, but result in higher costs than the no-action
- 2 alternative because of the up-front costs of creating the GEIS and, for the policy-statement
- 3 alternative, the policy statement.

# ES.16 How did the NRC Address Spent Fuel Pool Fires and Leaks?

- 6 The NRC assessed the environmental impacts of spent fuel pool fires and leaks as part of the
- 7 analysis in the GEIS. Further, in response to the historic interest of the public in this issue, as
- 8 evidenced by comments in NRC's Waste Confidence rulemaking and related litigation, the NRC
- 9 prepared separate appendices to provide additional, more detailed discussion of the analyses
- supporting the impact determinations for spent fuel pool fires and leaks. Appendix E of the draft
- 11 GEIS describes the environmental impacts of spent fuel pool leaks during the short-term
- 12 storage timeframe, and Appendix F describes the environmental impacts of a spent fuel pool fire
- during the short-term storage timeframe. In the draft GEIS, the NRC assumes that all spent fuel
- being stored in spent fuel pools will be transferred to dry casks by the end of the 60-year (short-
- 15 term) storage timeframe.

#### 16 ES.16.1 Spent Fuel Pool Leaks

- 17 A variety of factors work together to make the likelihood of a spent fuel pool leak that leads to
- 18 noticeable offsite environmental impacts during continued storage very low, including the
- 19 combination of spent fuel pool design and maintenance, operational and regulatory practices
- 20 (e.g., leakage monitoring, NRC oversight, and, more recently, groundwater monitoring), site
- 21 hydrogeologic characteristics, and radionuclide transport properties.
- 22 For impacts to groundwater resources, though highly unlikely, it is possible that a leak of
- 23 sufficient quantity and duration could occur, resulting in noticeable impacts to groundwater
- 24 resources. The factors that could lead to a significant leak are many and varied. These factors
- 25 include the magnitude and duration of the leak, the radiological constituents of the leak, the
- 26 hydrologic conditions of the site, and the distance to the offsite groundwater resource. All these
- 27 factors, in addition to the assessment of past leaks and the promulgation of regulations requiring
- 28 monitoring and reporting of subsurface contamination, leads NRC to conclude that the
- 29 environmental impacts of a spent fuel pool leak during continued storage would be SMALL.
- 30 Public health concerns would be related to groundwater contamination and would be limited to
- 31 private wells nearest the site. In the event of uncontrolled and undetected discharges
- 32 associated with long-term spent fuel pool leaks to nearby surface waters, the annual discharge
- would be comparable to normal discharges associated with operating reactors, and would likely
- remain below limits in 10 CFR Part 50, Appendix I. If, in the very unlikely event that a pool leak
- 35 remained undetected for a long period of time, public health regulatory limits (i.e., EPA drinking

**Executive Summary** 

1 water standards) could potentially be exceeded. In that

2 circumstance, the public health impacts could be

- 3 **MODERATE.** However, it is unlikely that a leak of
- 4 sufficient quantity and duration could occur without
- 5 detection, or that such a leak would not be impeded by
- 6 the inherent hydrologic characteristics typical at spent
- 7 fuel pool locations. Therefore, based on the low
- 8 probability that a long-duration leak exceeding effluent
- 9 limits would go undetected and affect offsite groundwater
- 10 sources to the extent that a public health limit would be
- 11 exceeded, the NRC concludes that impacts during the
- 12 short-term storage timeframe would be SMALL.
- 13 For all other resource areas evaluated, the impacts from
- 14 a spent fuel pool leak would be SMALL.

### 15 ES.16.2 Spent Fuel Pool Fires

- 16 The spent fuel pool fire environmental impacts described
- in Appendix F are a summary of spent fuel pool fire risk
- 18 studies the NRC has completed since 1975. While most
- 19 of the earlier studies were concerned with spent fuel pool
- 20 fire risk during the operating life of a reactor, the most
- 21 recent risk study completed in 2001 examined the risk of
- spent fuel pool fires during the reactor decommissioning
- 23 period, which is the same storage timeframe of continued
- storage of spent fuel on which this draft GEIS is focused.

25 The conservative estimates used to assess the impacts of

26 spent fuel pool fires in NRC's previous analyses resulted

27 in frequency-weighted population doses and economic

28 impacts that were much less than the values calculated for a full power reactor accident

- 29 estimated in the 1996 and 2013 License Renewal GEIS for the assumptions found in previous
- analyses (e.g., spent fuel pool density, site population density, and time after shutdown for the
- 31 event to occur). Furthermore, mitigation measures implemented by licensees as a result of
- 32 NRC Orders have further lowered the risk of this class of accident. As a result, the NRC finds
- 33 that the 1996 and 2013 License Renewal GEIS conclusion that the probability-weighted
- 34 consequences of atmospheric releases, fallout onto open bodies of water, releases to
- 35 groundwater, and societal and economic impacts of spent fuel pool fires are SMALL is
- 36 applicable for a spent fuel pool fire during the continued storage timeframe.

Tritium is a radioactive isotope of hydrogen. Water containing tritium is normally released from nuclear power plants under controlled, monitored conditions that the NRC mandates to protect public health and safety. The NRC evaluates abnormal releases of tritium-contaminated water. More information about tritium from nuclear power plants can be found at <a href="http://www.nrc.gov/reading-rm/doc-collections/fact-sheets/tritium-radiation-fs.html">http://www.nrc.gov/reading-rm/doc-collections/fact-sheets/tritium-radiation-fs.html</a>.

The NRC's determination of SMALL for the environmental impacts of a spent fuel fire is based on a **probability-weighted consequence**. This means that the risk of a spent fuel fire informed the impact determination of SMALL.

The risk of a spent fuel fire is low because even though the consequences would be high, the probability is extremely low.

**Executive Summary** 

# ES.17 What is the Overall Conclusion of the Waste Confidence Draft GEIS?

3	Chanter 8 of t	the draft GEIS r	rovides a	summary of the	environmental	impacte a	nd
3	Chapter o or t	the diall Gelot	orovides a	Summary of the	environmentai	impacis a	ına

- 4 consequences of continued at-reactor and away-from-reactor spent fuel storage, a discussion
- 5 and cost-benefit analysis of the proposed action, other action alternatives, and the no-action
- 6 alternative, and a preliminary recommendation to the Commission regarding the preferred
- 7 alternative.

1

2

- 8 For at-reactor storage, the unavoidable adverse environmental impacts for each resource
- 9 area are SMALL, with the exception of waste-management impacts, which are SMALL to
- 10 MODERATE, and historic and cultural impacts, which are SMALL, MODERATE, or LARGE.
- 11 The moderate waste-management impacts are associated with the volume of nonhazardous
- 12 solid waste generated by assumed facility-replacement activities for only the indefinite
- 13 timeframe. The SMALL, MODERATE, or LARGE historic and cultural impacts are based on a
- 14 combination of the additional land-disturbing activities from DTS-construction and facility-
- 15 replacement activities during the long-term and indefinite storage timeframes and a range of
- site-specific characteristics that are assumed for the purpose of evaluating a reasonable range
- 17 of potential impacts.
- 18 For away-from-reactor storage, the unavoidable adverse environmental impacts for each
- 19 resource area are SMALL except for air quality, terrestrial ecology, aesthetics, waste
- 20 management, and transportation for which the impacts would be SMALL to MODERATE.
- 21 Socioeconomics impacts would range from SMALL to beneficial and LARGE and historic and
- 22 cultural impacts could be SMALL, MODERATE, or LARGE. The potential MODERATE impacts
- 23 to air quality, terrestrial wildlife, and transportation are based on construction-related potential
- 24 fugitive dust emissions, terrestrial wildlife direct and indirect mortalities, and temporary
- 25 construction traffic impacts. The potential MODERATE impacts to aesthetics and waste
- 26 management are based on noticeable changes to the viewshed from constructing a new ISFSI,
- 27 and the volume of nonhazardous solid waste generated by assumed ISFSI and DTS
- 28 replacement activities for only the indefinite timeframe. Potential LARGE impacts to
- 29 socioeconomics would be due to local economic tax revenue increases from an away-from-
- 30 reactor ISFSI. The potential LARGE impacts to historic and cultural and special status species
- 31 apply to assumed site-specific circumstances at an away-from-reactor ISFSI involving the
- 32 presence of these resources during construction activities and absence of effective protection
- 33 measures. Specifically, these potential historic and cultural impacts vary depending on whether
- 34 resources are present, the extent of proposed land disturbance, and if the licensee has
- 35 management plans and procedures that are protective of historic and cultural resources.
- 36 For both at-reactor and away-from-reactor ISFSIs, there would be no irreversible and
- 37 irretrievable commitments of resources during continued storage for most resources. However,

**Executive Summary** 

- 1 impacts on land use, aesthetics, historic and cultural resources, waste management, and
- 2 transportation would result in irreversible and irretrievable commitments. As finite resources,
- 3 the loss of historic and cultural resources would constitute irreversible and irretrievable impacts.
- 4 For the indefinite storage timeframe, land and visual resources allocated for spent fuel storage
- 5 would be committed in perpetuity as continued operations would preempt other productive land
- 6 uses and permanently affect the viewshed. Waste-management activities involving waste
- 7 treatment, storage, and disposal would result in irreversible commitment of capacity for waste
- 8 disposal. Transportation activities would involve irreversible and irretrievable commitment of
- 9 resources, including vehicle fuel for commuting workers and shipping activities.
- 10 Of the alternatives considered, the proposed action (i.e., preparing a GEIS and revising
- 10 CFR 51.23) is the most efficient regulatory approach for addressing the impacts of continued
- storage, and provides for the same level of environmental protection as the other alternatives.
- 13 The NRC quantitative analysis of costs shows that the cost for the proposed action is
- 14 significantly lower than the cost for any of the alternatives. This occurs primarily because the
- NRC does not undertake site-specific reviews of continued storage in the course of individual
- 16 licensing proceedings as part of the proposed action.

17

In conclusion, the NRC recommendation is to select the proposed action—revising 10 CFR 51.23—as the preferred alternative. The NRC recommendation is based on (1) NRC independent impact assessments of continued storage summarized in the draft GEIS, which would result in substantially the same impact conclusions for any of the evaluated alternatives; (2) NRC consideration of public scoping comments in the development of the draft GEIS; and (3) NRC analysis of the cost-benefit balance of the proposed action and alternatives. In making its preliminary recommendation, the NRC determined that none of the alternatives assessed were obviously superior to the proposed action.

18

19

20

# ES.18 How is the Draft GEIS Related to the Waste Confidence Rule?

- 21 This draft GEIS, if adopted, would provide a regulatory basis for the NRC's proposed
- 22 amendment to 10 CFR 51.23. Appendix B of the draft GEIS contains detailed information about
- 23 the previous Waste Confidence rule, and addresses two relevant topics from earlier versions of
- the Waste Confidence decisions: the technical feasibility for continued storage and repository
- OF availability NDC's conducions reposition there takes beared on the best available information
- availability. NRC's conclusions regarding these topics, based on the best available information,
- 26 continue to undergird the agency's environmental analysis.

September 2013 Ixi Draft NUREG–2157

**Executive Summary** 

1

2

11

12

13

14

15

16

17

20

# ES.19 Are There Any Areas of Controversy in the Draft GEIS?

- There are a number of areas of controversy that should be considered in preparing comments on the draft GEIS.
- The NRC has included detailed analyses of spent fuel pool leaks and spent fuel pool fires.
   Historically, the NRC has devoted considerable attention to these topics, and there has been intense public interest in these issues, as evidenced by comments received during the scoping period and during the litigation on the 2010 Waste Confidence update. The NRC therefore prepared separate appendices to provide additional detail regarding the studies and analyses that underlie the analyses of spent fuel pool fires and leaks.
  - 2. The NRC has included indefinite storage as one of the three timeframes analyzed in this draft GEIS. The NRC has devoted considerable attention to this timeframe in response to the intense public interest in this issue, as evidenced by comments received during the scoping period and during the litigation on the 2010 Waste Confidence update. Although the NRC believes it is likely that a repository will be available by 60 years after the end of a reactor's licensed life for operation, it does recognize that the availability of a repository is a controversial issue and has included an analysis of indefinite storage in the draft GEIS.
- 18 3. The NRC will update this list to reflect areas of controversy that are identified by public comments on this draft GEIS.

### ES.20 Are There Any Remaining Issues to be Resolved?

- 21 For the purposes of successfully completing the draft GEIS while meeting NEPA requirements,
- 22 the NRC believes there are numerous sources of the requisite technical data and information
- 23 available; therefore, there are no remaining issues that require resolution. In the reference
- 24 section of each chapter, the NRC has listed technical documents and reports on pertinent
- issues that are used to support the analyses in the draft GEIS. Additionally, the NRC will adopt
- or incorporate by reference all or part of existing EISs, as appropriate. The NRC will rely on
- 27 accurate and high quality information to ensure the Waste Confidence GEIS contains a
- 28 thorough and rigorous environmental impact analysis. As new information becomes available,
- the NRC will gauge the significance of the new information, and will review its conclusions as
- 30 necessary.

**Executive Summary** 

# ES.21 What are the Next Steps in the NRC's Waste Confidence Rulemaking?

- 3 The NRC is seeking comments on both the draft GEIS and proposed Waste Confidence rule.
- 4 A 75-day public comment period from August XSeptember 13, 2013, through November X26,
- 5 2013, will be scheduled to receive comments on the draft GEIS and the proposed Rule. During
- 6 that time, the NRC plans to conduct two nationally webcast meetings and eight regional public
- 7 meetings. There will be no need to submit separate comments on the draft GEIS and the
- 8 proposed Rule, as comments on the two documents will be treated the same. The 75-day
- 9 comment period from August XSeptember 13, 2013, through November X26, 2013, will be the
- 10 same for both the draft GEIS and proposed Rule.
- 11 Following closure of the comment period, the NRC will evaluate, summarize, and respond to the
- 12 comments received. The NRC will revise the draft GEIS and proposed Rule in response to
- 13 comments, as necessary, and, if appropriate, will issue a final GEIS and Rule. Comments on
- 14 the draft GEIS and proposed Rule will be summarized and responded to in a separate
- 15 document that will be issued with and referenced in the final GEIS and Federal Register Notice
- 16 for the final rule.

1

2

17

18

# ES.22 How Can I Obtain a Copy of and Comment on the Draft GEIS and Proposed Rule?

- 19 Ways of viewing or obtaining a copy of the draft GEIS are described below:
- View an electronic copy of the draft GEIS at <a href="http://www.nrc.gov/waste/spent-fuel-storage/wcd.html/www.nrc.gov/">http://www.nrc.gov/waste/spent-fuel-storage/wcd.html/www.nrc.gov/</a>
- View an electronic copy of the draft GEIS at <a href="www.regulations.gov">www.regulations.gov</a> using
   Docket ID No. NRC-2012-0246
- Request a free CD or hard copy of the draft GEIS by submitting a request to
   WCOutreach@nrc.gov, or by calling 1-301-492-3425287-0675
- There are many ways to submit comments on the draft GEIS and proposed Rule. You can
- 27 participate in one of the nationally webcast meetings, which will also be accessible by
- 28 telephone, or one of the regional public meetings, where you can state your comments and
- 29 obtain additional information related to the draft GEIS and proposed Rule. Comments received
- 30 during the public meetings will be transcribed and added to the record. Information on how to
- 31 participate in the webcast meetings, and the dates, times, and locations of the regional
- meetings can be found at <a href="http://www.nrc.gov/public-involve/public-meetings/index.cfm">http://www.nrc.gov/public-involve/public-meetings/index.cfm</a>.

#### **Executive Summary**

- 1 The NRC gives all comments equal weight, no matter who submits them or how they are
- 2 submitted. If you cannot participate in one of our nationally webcast meetings or regional public
- meetings, you can submit written comments through any of the methods below. 3
- Submit comments online at <a href="https://www.regulations.gov">www.regulations.gov</a> using Docket ID No. NRC-2012-0246 4
- E-mail comments to Rulemaking.Comments@nrc.gov, citing Docket ID No. NRC-2012-0246 5

6 7 8 9	Mail comments to	Secretary U.S. Nuclear Regulatory Commission Washington, DC 20555-0001 ATTN: Rulemakings and Adjudications Staff
10 11 12	Fax comments to	Secretary U.S. Nuclear Regulatory Commission 301-415-1101, citing Docket ID No. NRC-2012-0246
13		ents to 11555 Rockville Pike, Rockville, Maryland 20852, between

- 14 7:30 a.m. and 4:15 p.m. (Eastern Time) on Federal workdays; telephone 4-301-415-1677.

#### ES.23 When Can I Comment? 15

- 16 You can comment via mail, fax, www.regulations.gov, and e-mail any time from August
- XSeptember 13, 2013 through November X267, 2013. 17

18

### **Abbreviations/Acronyms**

ACHP Advisory Council on Historic Preservation

ADAMS Agencywide Documents Access and Management System

AEC U.S. Atomic Energy Commission ALARA as low as is reasonably achievable

ANS American Nuclear Society

ANSI American National Standards Institute
ASLBP Atomic Safety and Licensing Board Panel
ASME American Society of Mechanical Engineers

BMP best management practice

BWR boiling water reactor

CEDE committed effective dose equivalent
CEQ Council on Environmental Quality
CFR Code of Federal Regulations

CNWRA Center for Nuclear Waste Regulatory Analyses

CO<sub>2</sub> carbon dioxide COL combined license

dBA decibel(s) (acoustic)
D.C. District of Columbia

DOE U.S. Department of Energy

DOT U.S. Department of Transportation

DTS dry transfer system

EA Environmental Assessment
EIS environmental impact statement

EFH essential fish habitat EMF electromagnetic field

EPA U.S. Environmental Protection Agency EPRI Electric Power Research Institute

ESA Endangered Species Act of 1973, as amended

ESP early site permit

FEIS final environmental impact statement

FONSI finding of no significant impact

FR Federal Register

FSAR Final Safety Analysis Report

#### Abbreviations/Acronyms

FTE full-time equivalent

FWS U.S. Fish and Wildlife Service

GCRP U.S. Global Change Research Program

GEH General Electric-Hitachi

GEIS Generic Environmental Impact Statement

GHG greenhouse gases

HLW high-level waste

HSM horizontal storage modules

IAEA International Atomic Energy Agency

INL Idaho National Laboratory

iPWR integral pressurized water reactor

ISFSI independent spent fuel storage installation

LLW low-level waste LWR light water reactor

MCL maximum contaminant level MEI maximally exposed individual

MOX mixed oxide

MTU metric tons of uranium

NA not applicable

NAAQS National Ambient Air Quality Standards

NEPA National Environmental Policy Act of 1969, as amended NHPA National Historic Preservation Act of 1966, as amended

NMFS National Marine Fisheries Services

NMSS Office of Nuclear Material Safety and Safeguards
NPDES National Pollutant Discharge Elimination System

NRC U.S. Nuclear Regulatory Commission NRDC Natural Resources Defense Council NRHP National Register of Historic Places

OMB Office of Management and Budget

OSHA Occupational Safety and Health Administration

PFS Private Fuel Storage, LLC
PFSF Private Fuel Storage Facility

PM particulate matter

PM<sub>2.5</sub> particulate matter with a diameter of 2.5 microns or less

#### Abbreviations/Acronyms

PM<sub>10</sub> particulate matter with a diameter of 10 microns or less

PWR pressurized water reactors

RCRA Resource Conservation and Recovery Act of 1976, as amended

REMP radiological environmental monitoring program

TEDE total effective dose equivalent

TMI-2 Three Mile Island Unit 2

TN Transnuclear Inc.

TVA Tennessee Valley Authority

USACE U.S. Army Corps of Engineers

USC United States Code
USCB U.S. Census Bureau

## **Units of Measure**

1	Metric Prefixes		34	Length/Distance	<u>2</u>
2	tera (T-)	10 <sup>12</sup>	35	cm	centimeter(s)
3	giga (G-)	10 <sup>9</sup>	36	ft	foot or feet
4	mega (M-)	10 <sup>6</sup>	37	in.	inch(es)
5	kilo (k-)	10 <sup>3</sup>	38	km	kilometer(s)
6	hecto (h-)	10 <sup>2</sup>	39	m	meter(s)
7	deci (d-)	10 <sup>-1</sup>	40	mi	mile(s)
8	centi (c-)	10 <sup>-2</sup>	41	mm	millimeter(s)
9	milli (m-)	10 <sup>-3</sup>	42	yd	yard(s)
10	mirco (µ-)	10 <sup>-6</sup>	43		
11	nano (n-)	10 <sup>-9</sup>	44	<u>Volume</u>	
12	pico (p-)	10 <sup>-12</sup>	45	$m^3$	cubic meter(s)
13			46	yd <sup>3</sup>	cubic yard(s)
14	Radiological Un	<u>its</u>	47	ft <sup>3</sup>	cubic foot(feet)
15	μCi/ml	microcurie(s) per milliliter	48	L	liter(s)
16	Bq	becquerel(s)	49	gal	gallon(s)
17	Ci	curie(s)	50	gpd	gallon(s) per day
18	Ci/L	curies per liter	51	gpm	gallon(s) per minute
19	Ci/yr	curie(s) per year	52	OZ	ounce(s)
20	mrem	millirem	53		
21	mSv	millisievert(s)	54	<u>Area</u>	
22	pCi	picocurie(s)	55	ha	hectare(s)
23	pCi/L	picocurie(s) per liter	56	ac	acre(s)
24	R	roentgen	57	ft <sup>2</sup>	square foot(feet)
25	rad	special unit of absorbed	58	mi <sup>2</sup>	square mile(s)
26		dose	59	$m^2$	square meter(s)
27	rem	roentgen equivalent man	60		
28		(a special unit of radiation	61	Units of Time	
29		dose)	62	hr	hour(s)
30	S	siemens	63	mo	month
31	Sv	sievert	64	S	second(s)
32			65	yr	year(s)
33			66	min	minute
			67	Ryr	reactor year(s)
			68		
			69		

#### Units of Measure

1	<u>Units of Temperature</u>			Units of Weight	
2	°C	degree(s) Celsius	14	MT	metric ton(s) (or tonne[s])
3	°F	degree(s) Fahrenheit	15	MTU	metric ton(s) of uranium
4			16	T	ton(s)
5	Units of Concer	<u>itration</u>	17		
6	ppm	parts per million	18	Units of Power	
7	ppt	parts per thousand	19	Btu	British thermal unit(s)
8			20	GWd	gigawatt-day(s)
9	Units of Speed		21	MW	megawatt(s)
10	mph	mile(s) per hour	22	MW(e)	megawatt(s) electrical
11			23	Ci/L	curies per liter
12			24	L/d	liter(s) per day
			25	L/min	liter(s) per minute
			26	ml or mL	milliliter(s)
27					

### 1.0 Introduction

2	Since the inception of	f commercial nuclear r	ower, the I	J.S. Nuclear	Regulatory	Commission
_	Ciriod tire interpretation of	Commission of the chock of	30 W O 1 , 11 10 V	o.o. Haddidai	1 togalator	

- 3 (NRC) (including its predecessor, the Atomic Energy Commission) United States has worked to
- 4 find a disposal solution for spent nuclear fuel (spent fuel) generated by commercial nuclear
- 5 power reactors. In the late 1970s, the U.S. Nuclear Regulatory Commission (NRC) reexamined
- 6 an underlying assumption used in licensing reactors to that time—that a repository could be
- 7 secured for the ultimate disposal of spent fuel generated by nuclear reactors, and that spent fuel
- 8 could be safely stored in the interim. This analysis was called the Waste Confidence
- 9 proceeding.

1

17

- 10 This draft Waste Confidence Generic Environmental Impact Statement (draft GEIS) addresses
- 11 the environmental impacts of continuing to store spent fuel at a reactor site or at an away-from-
- reactor storage facility, after the end of a reactor's licensed life for operation until final
- disposition in a geologic repository ("continued storage"). This draft GEIS has been prepared to
- 14 fulfill the Commission's obligations under the National Environmental Policy Act of 1969, as
- 15 amended (NEPA) and NRC regulations implementing NEPA in Title 10 of the Code of Federal
- 16 Regulations (CFR) Part 51.

### 1.1 History of Waste Confidence

- 18 The first Waste Confidence rulemaking began in the late 1970s in response to two significant
- 19 legal proceedings. In 1977, the Commission denied a petition for rulemaking filed by the
- 20 Natural Resources Defense Council (NRDC) that asked the NRC to determine whether
- 21 radioactive wastes generated in nuclear power reactors can be disposed of without undue risk
- 22 to public health and safety and to refrain from granting pending or future requests for reactor
- 23 operating licenses until the NRC made a determination regarding disposal. The Commission
- 24 stated in its denial that, as a matter of policy, it "... would not continue to license reactors if it did
- 25 not have reasonable confidence that the wastes can and will in due course be disposed of
- 26 safely" (42 FR 34391). The Commission's denial of the NRDC petition was affirmed upon
- 27 judicial review (NRDC v. NRC). Since that time, the Federal government has adopted deep
- 28 geologic disposal as the national solution for spent fuel disposal (Nuclear Waste Policy Act of
- 29 1982). Recently, the U.S. Department of Energy (DOE) reaffirmed the Federal government's
- 30 commitment to the ultimate disposal of spent fuel, and predicted that a repository would be
- 31 available by 2048 (DOE 2013).
- 32 At about the same time the Commission denied the NRDC petition, the State of Minnesota and
- 33 the New England Coalition on Nuclear Pollution challenged license amendments that permitted

September 2013 1-1 Draft NUREG–2157

#### Introduction

- 1 expansion of the capacity of spent fuel storage pools at two nuclear power plants, Vermont
- 2 Yankee and Prairie Island. In 1979, the Court of Appeals for the District of Columbia (D.C.)
- 3 Circuit, in Minnesota v. NRC, remanded to the Commission the question of whether an offsite
- 4 storage or disposal solution would be available for the spent fuel at the two facilities at the
- 5 expiration of their licenses—at that time scheduled forin 2007 and 2009—and, if not, whether
- 6 the spent fuel could be stored safely at those reactor sites until an offsite solution was available.
- 7 In 1979, the NRC initiated a generic rulemaking that stemmed from these challenges and the
- 8 Court's remand in *Minnesota v. NRC*. The Waste Confidence rulemaking generically assessed
- 9 whether the Commission could have reasonable assurance that spent fuel produced by nuclear
- 10 power plants "... can be safely disposed of....when such disposal or offsite storage will be
- 11 available, and....whether radioactive wastes can be safely stored onsite past the expiration of
- existing facility licenses until offsite disposal or storage is available" (44 FR 61372). On
- August 31, 1984, the Commission published the Waste Confidence decision (49 FR 34658)
- 14 (Decision) and a final rule (49 FR 34688), codified at 10 CFR 51.23 (Rule). In addition to
- addressing the NRC's assessment of the issues presented by the Court's remand, the Decision
- provided an environmental assessment (EA) and finding of no significant impact (FONSI) to
- 17 support the Rule.
- 18 The analysis in 10 CFR 51.23 found that, for at least 30 years beyond the expiration of a
- 19 reactor's licensed life for operation, no significant environmental impacts would result from
- 20 storage of spent fuel, and expressed the Commission's reasonable assurance that a repository
- was likely to be available in the 2007 to 2009 timeframe. The Rule also stated that, as a result
- 22 of this generic determination, the NRC need not prepare any site-specific environmental
- 23 analysis in connection with continuing storage when issuing a license or amended license for a
- 24 new reactor or independent spent fuel storage facility (ISFSI) (10 CFR 51.23(b)).
- 25 The first review of the Decision and the Rule occurred in 1989 and 1990. This review resulted
- 26 in revisions to the Decision and the Rule to reflect revised expectations for the availability of the
- 27 first repository, and to clarify that the expiration of a reactor's licensed life for operation referred
- to the full 40-year initial license for operation and a 30-year revised or renewed license. On
- 29 September 18, 1990, the Commission published the revised Decision (55 FR 38474) and final
- 30 Rule (55 FR 38472).
- 31 The Commission conducted its second review of the Decision and the Rule in 1999 and
- 32 concluded that experience and developments after 1990 had confirmed the findings and made a
- 33 comprehensive reevaluation of the Decision and Rule unnecessary. The Commission also
- 34 stated that it would consider undertaking a comprehensive reevaluation when the pending
- 35 repository development and regulatory activities had run their course or if significant and
- 36 pertinent unexpected events occurred that raised substantial doubt about the continuing validity
- of the Waste Confidence decision (64 FR 68005).

Introduction

- 1 In 2008, the Commission decided to conduct its third review of the Decision and the Rule. This
- 2 review resulted in revisions to reflect revised expectations for the availability of the first
- 3 repository and to encompass at least 60 years of continued storage. In December 2010, the
- 4 Commission published its revised Decision (75 FR 81032) and final Rule (75 FR 81037).
- 5 In response to the 2010 rulemaking, the States of New York, New Jersey, Connecticut, and
- 6 Vermont; several public interest groups; and the Prairie Island Indian Community sought review
- 7 in the U.S. Court of Appeals for the D.C. Circuit challenging the Commission's NEPA analysis
- 8 that supported the Rule. On June 8, 2012, the Court ruled that some aspects of the
- 9 2010 Waste Confidence rulemaking did not satisfy the NRC's NEPA obligations. The Court
- 10 therefore vacated the Decision and the Rule and remanded the case to the NRC for further
- 11 proceedings consistent with the Decision (New York v. NRC).
- 12 The Court concluded that the Waste Confidence rulemaking proceeding is a major Federal
- 13 action necessitating either an environmental impact statement (EIS) or an EA that results in a
- 14 FONSI. The Court identified three deficiencies in the NRC's environmental analysis:
- Related to the Commission's conclusion that permanent disposal will be available "when necessary," the Court held that the Commission needed to evaluate the environmental effects of failing to secure permanent disposal, given the uncertainty about whether a repository would be built.
  - 2. Related to 60 years of continued storage, the Court concluded that the Commission had not adequately examined the risk of spent fuel pool leaks in a forward-looking fashion.
- 3. Also related to continued storage, the Court concluded that the Commission had not
   adequately examined the consequences of potential spent fuel pool fires.
  - In response to the Court's decision, the Commission stated in Commission Order CLI-12-16
- that it would not issue reactor or ISFSI licenses dependent upon the Waste Confidence rule
- until the Court's remand is appropriately addressed (NRC 2012a). This decision is not an
- 26 indication that the Commission lacks confidence in the availability of an ultimate disposal
- 27 solution, but rather reflects the Commission's need to develop an analysis that assesses the
- 28 environmental impacts of continued storage in a manner addressing the Court's remand.<sup>1</sup>
- 29 The Commission stated, however, that this determination extends only to issuance of the
- 30 reactor or ISFSI license, and that all licensing reviews and proceedings should continue to move

19

20

23

<sup>&</sup>lt;sup>1</sup> "Waste confidence undergirds certain agency licensing decisions, in particular new reactor licensing and reactor license renewal. Because of the recent court ruling striking down our current waste confidence provisions, we are now considering all available options for resolving the waste confidence issue, which could include generic or site-specific NRC actions, or some combination of both. We have not yet determined a course of action. But, in recognition of our duties under the law, we will not issue licenses dependent upon the Waste Confidence Decision or the Temporary Storage Rule until the court's remand is appropriately addressed." (NRC 2012a) at 4 *citations omitted*.

#### Introduction

- 1 forward. In SRM-COMSECY-12-016, the Commission directed the NRC to develop a GEIS to
- 2 support an updated Waste Confidence decision and rule (NRC 2012b).

### 3 1.2 Scope of the Generic Environmental Impact Statement

- 4 This draft GEIS analyzes the environmental impacts of continued storage, and also will provide
- 5 a regulatory basis for a proposed revision to the NRC's Waste Confidence rule.
- 6 The Waste Confidence rule, originally adopted by the Commission in 1984, satisfies part of the
- 7 Commission's NEPA obligation to prepare an environmental analysis prior to licensing a
- 8 commercial nuclear power reactor or a facility that will store the spent fuel generated by
- 9 these reactors.
- 10 For both power reactor and storage facilities, NEPA requires that the NRC address direct,
- indirect, and cumulative impacts of its licensing actions. Thus, in issuing a power reactor
- 12 license, the NRC must analyze the environmental impacts resulting from the generation of spent
- 13 fuel by the reactor and its continued storage pending ultimate disposal. Likewise, for an ISFSI,
- 14 the NRC must analyze the impacts of continued storage at the facility until ultimate disposal for
- 15 the spent fuel is available. The environmental impacts addressed in this draft GEIS are limited
- 16 to the environmental impacts of continued storage.
- 17 This draft GEIS considers three possible continued storage timeframes: (1) short-term storage
- 18 of no more than 60 years after the end of a reactor's licensed life for operation; (2) long-term
- 19 storage of no more than 160 years after the end of a reactor's licensed life for operation; and
- 20 (3) indefinite storage at a reactor site or at an away-from-reactor ISFSI. The indefinite storage
- 21 scenario assumes that disposal in a repository never becomes available.
- 22 As discussed above, the NRC has analyzed three timeframes that represent various scenarios
- for the length of continued storage that will be needed before spent fuel is sent to a repository.
- 24 The first, most likely, timeframe is the short-term timeframe, which analyzes 60 years of
- continued storage after the end of a reactor's licensed life for operation. As discussed in more
- 26 detail later this draft GEIS and in Appendix B to this draft GEIS, the NRC believes this is the
- 27 most likely timeframe because the DOE has expressed its intention to provide repository
- 28 capacity by 2048, which is about 10 years before the end of this timeframe for the oldest spent
- 29 fuel within the scope of this analysis. Further, international and domestic experience with deep
- 30 geologic repository programs supports a timeline of 25–35 years to provide repository capacity
- 31 for the disposal of spent fuel. The DOE's prediction of 2048 is in line with this expectation. The
- 32 NRC acknowledges, however, that the short-term timeframe, although the most likely, is not
- certain. Accordingly, this draft GEIS also analyzed two additional timeframes. The long-term
- 34 timeframe considers the environmental impacts of continued storage for a total of 160 years
- 35 after the end of a reactor's licensed life for operation. Finally, although the NRC considers it

Introduction

- 1 highly unlikely, this draft GEIS includes an analysis of an indefinite timeframe, which assumes
- 2 that a repository does not become available.

### **1.3 Purpose of the Generic Environmental Impact Statement**

- 4 This draft GEIS assesses the environmental impacts of continued storage and, if adopted,
- 5 would provide a regulatory basis for the NRC's proposed amendment to 10 CFR 51.23.
- 6 Consistent with principles of efficient use of agency resources and the Council on
- 7 Environmental Quality guidance, publication of this draft GEIS will help the Commission
- 8 decide whether the environmental impacts associated with continued storage can be considered
- 9 on a generic basis and codified in a rule. If so, then site-specific consideration of continued
- 10 storage would be unnecessary. As described in the introduction to this chapter, the
- 11 Commission has already generically considered continued storage and related impacts
- 12 addressed in 10 CFR 51.23 in various proceedings over the past 40 years. The Commission's
- operating experience from spent fuel storage and licensing dates back to the 1950s and
- supports the assessment of continued storage impacts in a draft GEIS for several reasons:
  - Continued storage will involve spent fuel storage facilities for which the environmental impacts of operation are sufficiently well understood as a result of lessons learned and knowledge gained from operating experience.
  - Activities associated with continued storage are expected to be within this well-understood range of operating experience; thus, environmental impacts can be reasonably predicted.
- Changes in the environment around spent fuel storage facilities are sufficiently gradual and predictable to be addressed using a generic approach.
- 22 This draft GEIS does not authorize issuance of any NRC license, but rather discloses the
- 23 environmental impacts associated with the continued storage of spent fuel. In addition, this
- 24 draft GEIS considers alternative approaches to assessing the environmental impacts of
- 25 continued storage (see Section 1.6).

15

16

17

18

19

26

### 1.4 Proposed Federal Action

- 27 The Commission proposes to issue a revised Rule, 10 CFR 51.23, that generically addresses
- 28 the environmental impacts of continued storage. This revision would adopt into regulation the
- 29 environmental impact analyses in this draft GEIS. Further, the revision would state that
- 30 because the impacts of continued storage have been generically assessed in this draft GEIS
- and codified in a Rule, NEPA analyses for future reactor and spent fuel storage facility licensing
- 32 actions would not need to separately consider the environmental impacts of continued storage.

September 2013 1-5 Draft NUREG–2157

Introduction

### 1.5 Purpose of and Need for the Proposed Action

- 2 The purpose and need for the proposed action are threefold: (1) to improve the efficiency of the
- 3 NRC's licensing process by generically addressing the environmental impacts of continued
- 4 storage; (2) to prepare a single document that reflects the NRC's current understanding of these
- 5 environmental impacts; and (3) to respond to the issues identified in the remand by the Court in
- 6 the New York v. NRC decision.
- 7 The NRC intends to codify the results of its analyses in this draft GEIS at 10 CFR 51.23.
- 8 NRC licensing proceedings for nuclear reactors and ISFSIs will continue to rely on the generic
- 9 determination in 10 CFR 51.23 to satisfy obligations under NEPA with respect to the
- 10 environmental impacts of continued storage.

### 11 1.6 Alternatives

- 12 The NRC could pursue several alternatives, other than the proposed action, to address the
- 13 environmental impacts of continued storage in its licensing actions.
- First, the NRC could take no action and address the environmental impacts from continued storage in each of its nuclear power plant and ISFSI initial licensing and license renewal proceedings.
- Second, the NRC could develop a GEIS without incorporating the results into a rule. This approach would allow the NRC to adopt this these draft GEIS findings into environmental reviews for future licensing activities, but without the binding effect of a rule.
- Third, the Commission could issue a policy statement. The policy statement would not bind
   licensees and applicants like a rule, but it would provide notice of the Commission's intent to
   incorporate the findings of the GEIS into environmental reviews for future licensing activities.

#### 23 1.6.1 No-Action Alternative

- 24 Under the no-action alternative, the NRC would take no action to generically address the
- 25 environmental impacts of continued storage. The NRC would then perform site-specific reviews
- of the environmental impacts of continued storage. These reviews would generally take place
- 27 within the context of existing environmental review processes for new reactor licensing, reactor
- 28 license renewal, and ISFSI licensing and renewals. In some cases, these reviews could involve
- 29 time- and resource-intensive considerations of issues that could readily be resolved on a
- 30 generic basis. Therefore, this alternative is not consistent with Council on Environmental
- 31 Quality guidance for achieving efficiency and timeliness under NEPA.
- 32 In the no-action alternative, it is likely that NRC would first construct complete analyses of the
- issues previously addressed by earlier Waste Confidence proceedings resulting in the adoption

Draft NUREG–2157 1-6 September 2013

Introduction

- and revision of 10 CFR 51.23 for use in site-specific NEPA reviews, and then incorporate by
- 2 reference the applicable findings from the first few published environmental documents that
- 3 used the analyses. This approach could ultimately lead the NRC to consider the issue through
- 4 a generic and replicable analysis.
- 5 From a procedural perspective, the main effect of the no-action alternative is that the NRC
- 6 would have to address, in site-specific reviews, the environmental impacts of continued storage
- 7 for individual licensing proceedings. Requiring the NRC to prepare site-specific discussions of
- 8 generic issues, like those associated with continued storage, could result in the considerable
- 9 expenditure of public, NRC, and applicant resources. Further, licensing boards could be
- required to hear nearly identical contentions in each proceeding on these generic issues.
- 11 Preparing and codifying the generic impacts of continued storage allows the NRC and the
- parties to its licensing proceedings to focus their limited resources on the site-specific issues
- that are unique to each licensing action.

#### 14 1.6.2 Other Reasonable Alternatives

- 15 In addition to the proposed action and the no-action alternative, this draft GEIS considers two
- other alternatives: a GEIS-only alternative and a policy-statement alternative.

#### 17 1.6.2.1 GEIS-Only Alternative

- 18 Instead of incorporating the results of this draft GEIS into a binding revision of 10 CFR 51.23,
- 19 the NRC could develop and issue a GEIS that addresses the generic environmental effects of
- 20 continued storage, which would then be used to support site-specific licensing reviews. This
- 21 nonbinding, "GEIS-only" alternative would add somewhat to the efficiency of NRC reviews by
- 22 addressing issues that are similar at all sites or that otherwise are susceptible to generic
- 23 consideration. For particular licensing actions, the EIS or EA could incorporate by reference
- 24 any finding or conclusion of the GEIS, but parties to a proceeding could still file contentions on
- 25 continued storage. This approach is consistent with Council on Environmental Quality guidance
- 26 regarding efficiency and timeliness under NEPA.
- 27 While this approach would be beneficial in terms of improved efficiency, the GEIS's findings and
- 28 conclusions would remain open to challenge in site-specific reviews for reactor and ISFSI
- 29 licensing proceedings. Although this incorporation-by-reference approach would satisfy NRC's
- 30 NEPA obligations, this alternative could enable parties in licensing proceedings to raise
- 31 contentions that challenge the conclusions of the GEIS. Thus, the "GEIS-only" approach would
- 32 eliminate some of the efficiency and time-savings that the NRC would gain through a binding
- 33 generic analysis of continued storage, although it would provide greater efficiencies than the no-
- 34 action (site-specific) alternative.

#### Introduction

- 1 Requiring the NRC to prepare multiple site-specific discussions of generic issues, when a
- 2 generic analysis would suffice, would result in considerable expenditure of public, NRC, and
- 3 applicant resources. Further, licensing boards might be required to hear nearly identical
- 4 contentions in individual licensing proceedings. Determining and codifying the generic impacts
- 5 of continued storage, on the other hand, would allow the NRC and parties to its licensing
- 6 proceedings to focus their limited resources on the site-specific issues that are unique to each
- 7 licensing action.

#### 8 1.6.2.2 Policy-Statement Alternative

- 9 Instead of incorporating a GEIS into a binding rule on the impacts of continued storage, the
- 10 Commission could issue a policy statement that expresses its intent to either incorporate the
- 11 environmental impacts determined by the GEIS into site-specific NEPA analyses or to prepare
- 12 a site-specific evaluation without regard to the GEIS for each NRC licensing action.
- 13 In general, a policy statement suffers from many of the same shortcomings as the no-action and
- 14 nonbinding GEIS alternatives. The NRC would still need to address the impacts of continued
- 15 storage in site-specific NEPA analyses either by incorporating the impacts from the GEIS or
- through the consideration of the impacts on a site-specific basis if no GEIS is adopted. Like the
- 17 no-action and nonbinding GEIS-only alternatives, the policy-statement alternative would reduce
- the efficiencies that the NRC would gain through a rule whose incorporation of environmental
- 19 impacts of continued storage would be binding in licensing proceedings, although it would at
- 20 least provide notice to parties that the Commission might elect to incorporate by reference all or
- 21 a portion of the existing GEIS.

29

- 22 Preparation of site-specific analyses of continuing storage impacts, either by incorporating a
- 23 generic analysis by reference or by ignoring earlier analyses altogether, would result in
- considerable expenditure of public, NRC, and applicant resources. Further, licensing boards
- 25 could be expected to hear nearly identical contentions in each proceeding on these generic
- 26 issues. Determining and codifying the generic impacts of continued storage would allow the
- 27 NRC and parties to its licensing proceedings to focus their limited resources on site-specific
- 28 issues that are unique to each licensing action.

#### 1.6.3 Alternatives Considered but Eliminated

- 30 Interested parties submitted numerous scoping comments suggesting that this draft GEIS
- 31 should consider other actions as alternatives to the proposed update to 10 CFR 51.23. In
- 32 this section, this draft GEIS considers and eliminates the most common suggested alternatives
- because they fail to address the purpose and need for this draft GEIS.

Introduction

#### 1 1.6.3.1 Cessation of Licensing or Cessation of Reactor Operation

- 2 Cessation of licensing activities and cessation of reactor operations do not satisfy the stated
- 3 purpose and need for this draft GEIS, which is to improve the efficiency of NRC's licensing
- 4 process, to prepare a single source that reflects the NRC's current understanding of the
- 5 environmental impacts of continued storage, and to comply with the remand in the New York v.
- 6 NRC decision. Abandonment of reactor licensing and the closure of existing plants is not a
- 7 reasonable alternative to the proposed action because these actions would not meet the NRC's
- 8 stated objectives in proposing to revise 10 CFR 51.23.
- 9 Through the Atomic Energy Act, Congress has mandated that the NRC establish criteria to
- allow the licensing of nuclear power plants. Therefore, without Congressional direction to do so,
- 11 the NRC may not deny a reactor license unless it determines that a license applicant has not
- met the NRC's regulatory standards for issuance of a license. Further, unless a threat to the
- public health and safety or the common defense and security exists, the NRC has no authority
- 14 to deprive current licensees of their vested interest in licenses already issued in compliance with
- 15 those regulatory standards. In separate rulemaking actions, the Commission has already
- 16 established criteria that provide reasonable assurance of public health and safety and due
- 17 consideration of environmental impacts in the construction and operation of nuclear power
- plants, including facilities for continuing storage of spent fuel.
- 19 Although cessation of nuclear power plant licensing and operations would halt the future
- 20 generation of spent fuel, other environmental impacts could result from the required
- 21 development of replacement power sources or demand reductions. Even then, the
- 22 environmental impacts of continued storage would not cease until sufficient repository capacity
- 23 becomes available.

#### 24 1.6.3.2 Implementing Additional Regulatory Requirements

- 25 Imposing new regulatory requirements, such as requiring licensees to implement hardened
- 26 at-reactor storage systems, reduce the density of spent fuel in pools, or expedite transfer of
- 27 spent fuel from pools to ISFSIs, is outside the scope of this proposed action, which includes
- 28 alternatives that improve the efficiency of the NRC's licensing process by generically addressing
- the environmental impacts of continued storage. Adoption of a revised 10 CFR 51.23,
- 30 supported by this draft GEIS, is not a licensing action, and does not impose new requirements
- 31 on licensees or applicants. Therefore, the NRC cannot impose new requirements or regulations
- 32 on the duration of spent fuel storage in pools through this proposed action. In separate
- 33 proceedings, the NRC is considering implementing revised security requirements as part of the
- 34 ongoing ISFSI security rulemaking effort. The rulemaking effort is described in the
- 35 December 16, 2009, Federal Register notice (74 FR 66589), "Draft Technical Basis for
- 36 Rulemaking Revising Security Requirements for Facilities Storing SNF [spent nuclear fuel] and
- 37 HLW [high-level waste]; Notice of Availability and Solicitation of Public Comments." Also, the

#### Introduction

- 1 NRC is separately considering expedited transfer of spent fuel from pools as part of lessons
- 2 learned from the March 11, 2011 earthquake and subsequent tsunami that badly damaged the
- 3 Fukushima I Nuclear Power Plant in Japan (NRC 2012c).

#### 4 1.6.4 Comparison of Reasonable Alternatives

- 5 The reasonable alternatives considered here include the proposed action (revising
- 6 10 CFR 51.23), no action (resulting in site-specific analyses in each licensing proceeding), a
- 7 generic EIS without a Rule (GEIS-only), and a Commission policy statement (GEIS-only or site-
- 8 specific analysis in each licensing proceeding).
- 9 The environmental impacts of these three alternatives are substantially the same, and the
- 10 licensed activities under all three alternatives remain the same. The alternatives merely
- 11 propose alternative means of analyzing the environmental impacts of continued storage. In
- 12 subsequent chapters of this draft GEIS, the NRC considers the potential environmental impacts
- that result from continued storage. Chapter 7 provides a cost-benefit analysis of the
- 14 alternatives.

15

### 1.7 Public and Agency Involvement

#### 16 1.7.1 Scoping Process

- 17 The NRC began the environmental review process by publishing a Notice of Intent to prepare
- 18 an EIS and conduct scoping in the Federal Register on October 25, 2012 (77 FR 65137). The
- 19 NRC conducted live and webcast public meetings on November 14, 2012 (NRC 2012d), and
- 20 conducted public webinars on December 5 and 6, 2012 (NRC 2012e). The NRC transcribed
- 21 the discussions that took place during the scoping meetings and webinars. The NRC received
- 22 approximately 700 pieces of comment correspondence, primarily through the website at
- 23 www.Regulations.gov (using Docket ID NRC-2012-0246) and, to a lesser extent, by fax and
- 24 mail. The scoping period formally closed on January 2, 2013, although staff considered
- comments received after this date to the extent practical.
- 26 Scoping participants included private citizens and representatives of Tribes and State
- 27 governments, the U.S. Environmental Protection Agency (EPA), multiple environmental and
- 28 advocacy groups, industry, and quasi-governmental organizations. In all, the NRC identified
- approximately 1,700 comments from the materials submitted.
- 30 The NRC responded to comments in its "Waste Confidence Generic Environmental Impact
- 31 Statement Scoping Process Summary Report" (NRC 2013a), which was published on March 4,
- 32 2013. The summary report, in accordance with 10 CFR 51.29(b), contained a summary of
- 33 conclusions reached by the NRC and issues identified as a result of the scoping process.

Draft NUREG-2157 1-10 September 2013

Introduction

- 1 Additional information regarding the summary report is provided in Appendix A. A summary of
- 2 outreach and correspondence related to the environmental review is provided in Appendix C.
- 3 Both this draft GEIS and the proposed Rule will have a concurrent 75-day public comment
- 4 period. The comment period will begin on the date of publication of EPA's Notice of Availability
- 5 of this draft GEIS in the Federal Register and will allow interested parties to comment on the
- 6 results of the environmental review and the proposed Waste Confidence rule. During this
- 7 period, the NRC will conduct public meetings to describe the results of the environmental
- 8 review, respond to questions, and accept public comments on this draft GEIS and proposed
- 9 rule. Comments received on this draft GEIS and the proposed Rule will be addressed in the
- 10 final GEIS and the Rule.

#### 11 1.7.2 Cooperating Agencies

- 12 The NRC did not identify any cooperating agencies for the Waste Confidence environmental
- 13 review, nor did the NRC receive any formal requests for cooperating agency status.

### 14 1.8 Analytical Approach

- 15 The NRC's methodology and approach to evaluating the environmental impacts of continued
- 16 storage follows the guidance in NUREG-1748, "Environmental Review Guidance for Licensing
- 17 Actions Associated with NMSS Programs: Final Report" (NRC 2003), where applicable.
- 18 This draft GEIS evaluates the potential environmental impacts of continued storage at reactor
- 19 sites in Chapter 4, and at away-from-reactor sites in Chapter 5. The environmental impacts are
- 20 evaluated for three timeframes based on when a repository would become available. This
- 21 section outlines the approach, timeframes, assumptions, and previous NEPA assessments the
- 22 NRC used in its evaluation.

#### 23 1.8.1 Approach to Impact Assessment

- 24 To evaluate the potential environmental impacts of continued storage at reactor sites
- (Chapter 4), the NRC assumes that spent fuel is stored in a pool and in an ISFSI, both of which
- 26 have already been constructed and are operating during reactor operations. Therefore, many of
- 27 the impacts of at-reactor continued spent fuel storage can be determined by comparing onsite
- 28 activities that occur during reactor operations to the reduced activities that occur during
- 29 continued storage. Where appropriate, the environmental impacts during reactor operations are
- 30 drawn from the License Renewal GEIS (NRC 2013b), which evaluates the impacts of continued
- 31 reactor operation. In addition, this draft GEIS uses analyses in EAs prepared for ISFSIs and
- 32 renewals of those ISFSI licenses.

#### Introduction

- 1 For the impacts of continued storage at an-away-from-reactor ISFSI, the NRC evaluated the
- 2 impacts of an ISFSI of the same size as described in the "Final Environmental Impact Statement
- 3 for the Construction and Operation of an Independent Spent Nuclear Fuel Storage Installation
- 4 on the Reservation of the Skull Valley Band of Goshute Indians and Related Transportation
- 5 Facility in Tooele County, Utah" (NRC 2001). Chapter 5 contains a list of the assumptions used
- 6 in that analysis. Unlike in Chapter 4, the generic analysis for away-from-reactor storage at an
- 7 ISFSI includes a general discussion of the construction of the facility. However, the site-specific
- 8 impacts of the construction and operation of any proposed ISFSI would be evaluated by NRC as
- 9 part of that ISFSI's licensing process.
- 10 For both the at-reactor and away-from-reactor storage sites, the NRC assumes that the
- 11 construction, operation, and replacement of a dry transfer system (DTS) facility is necessary at
- some point to handle the transfer of fuel. Chapter 2 provides the physical characteristics of the
- 13 reference DTS (see Section 2.1.4).

#### 1.8.2 Timeframes Evaluated

- 15 The NRC evaluated the environmental impacts of continued storage in three timeframes that
- begin once the licensed life of the reactor ends—short-term storage, long-term storage, and
- 17 indefinite storage (see Figure 1-1).

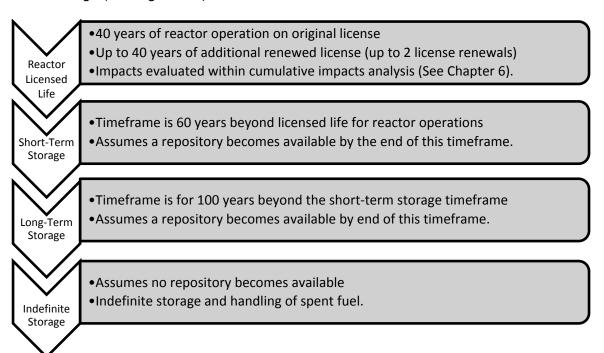


Figure 1-1. Continued Storage Timeframes

18 19

14

Introduction

- 1 The first timeframe—short-term storage—lasts for 60 years and begins after the end of the
- 2 licensed life for a nuclear power plant. The NRC evaluated the environmental impacts resulting
- 3 from the following activities that occur during the short-term storage timeframe:
- continued storage of spent fuel in spent fuel pools (at-reactor only) and ISFSIs
- routine maintenance of at-reactor spent fuel pools and ISFSIs (e.g., maintenance of concrete pads)
- construction and operation of an away-from-reactor ISFSI (including routine maintenance)
- handling and transfer of spent fuel from spent fuel pools to ISFSIs
- 9 The next timeframe—long-term storage—is 100 years and begins immediately after the short-
- 10 term storage timeframe. The NRC evaluated the environmental impacts resulting from the
- 11 following activities that occur during long-term storage:
- continued storage of spent fuel in ISFSIs, including routine maintenance
- one-time replacement of ISFSIs and spent fuel canisters and casks
- construction and operation of a DTS (including replacement)
- 15 For the long-term storage timeframe, the NRC assumes that all spent fuel has already been
- moved from the spent fuel pool to dry cask storage by the end of the short-term storage
- 17 timeframe. The spent fuel pool would be decommissioned within 60 years of permanent
- 18 cessation of operation, as required by 10 CFR 50.82.
- 19 The third timeframe—indefinite storage—assumes that a geologic repository does not become
- 20 available. In this timeframe, at-reactor spent fuel storage would continue to be stored onsite in
- 21 spent fuel pools until the end of the short-term storage timeframe and in at-reactor and away-
- 22 from-reactor ISFSIs indefinitely and away-from-reactor ISFSIs would continue to store spent fuel
- 23 in dry casks indefinitely. For the evaluation of environmental impacts if no repository becomes
- available, the following activities are considered:
- continued storage of spent fuel in ISFSIs, including routine maintenance
- replacement of ISFSIs and spent fuel canisters and casks every 100 years
- construction and operation of an away-from-reactor ISFSI (including replacement every 100 years)
- construction and operation of a DTS (including replacement every 100 years)
- 30 These activities are the same as those that would occur for long-term storage, but without a
- 31 repository, they would occur repeatedly.

Introduction

1

4

5

6

7

8

9

10

11

12

13

14 15

16

17

18 19

20

21

22

23

24

25

#### 1.8.3 **Analysis Assumptions**

2 To evaluate the potential environmental impacts of continued storage, this draft GEIS makes 3 several assumptions.

- Although the NRC recognizes that the precise time spent fuel is stored in pools and dry cask storage systems will vary from one reactor to another, this draft GEIS makes a number of reasonable assumptions regarding the length of time the fuel can be stored in a spent fuel pool and in a dry cask before the fuel needs to be moved or the facility needs to be replaced. With respect to spent fuel pool storage, the NRC assumes that all spent fuel is removed from the spent fuel pool and placed in dry cask storage in an ISFSI no later than 60 years after the end of the reactor's licensed life for operation. With respect to dry cask storage, the NRC assumes that the licensee uses a DTS during long-term and indefinite storage timeframes to move the spent fuel to a new dry cask every 100 years. Similarly, the NRC assumes that the DTS and the ISFSI pad are replaced every 100 years. For an ISFSI that reaches 100 years of age near the end of the short-term storage timeframe, the NRC assumes that the replacement would occur during the long-term storage timeframe.
- Based on its knowledge of and experience with the structure and operation of the various facilities that will provide continued storage, including the normal life of those facilities, the NRC believes that spent fuel pool storage could last for about 60 years beyond the licensed life for operation of the reactor where it is stored, and that each ISFSI will last about 100 years, for a total of 160 years or less of likely continued storage if a repository becomes available.
- Institutional controls, i.e., the continued regulation of spent nuclear fuel, will continue. This assumption avoids unreasonable speculation regarding what might happen in the future regarding Federal actions to provide for the safe storage of spent fuel. Although government agencies<sup>2</sup> and regulatory safety approaches can be expected to change over

<sup>&</sup>lt;sup>2</sup> Institutional controls are relied upon by Federal agencies that regulate hazards to public health and property that persist into the future. For example, the Environmental Protection Agency (EPA) relies on institutional controls to ensure that future land use at decontaminated sites is consistent with the type and level of cleanup at a site, and the Federal Emergency Management Agency and the U.S. Army Corps of Engineers use institutional controls to restrict development in floodplains (ELI 1995). Institutional controls associated with Federal programs typically include enforcement tools to address potential problems involving improper or incomplete implementation, maintenance, and breaches of institutional controls. Examples of institutional controls include permits, Federal Facility Agreements, and environmental covenants that apply continuously with present and future ownership of the subject property (under either state statute or common law) (EPA 2012). Some Federal agencies acknowledge that it may be necessary to have permanent institutional controls (USACE 2000). In addition, EPA recognizes that "[f]or some response actions, institutional controls may be selected as a permanent measure to prevent unacceptable exposures to contamination that remains in place" (EPA 2012). The Department of Energy (DOE), at their Savannah River Site facility, asserts that the entire site will remain under federal government ownership within its current boundaries in perpetuity (DOE 2000).

Introduction

long periods of time into the future, the history of radiation protection has generally been towards ensuring increased safety as knowledge of radiation and effectiveness of safety measures has improved. For the purpose of the analyses in this draft GEIS, the NRC assumes that regulatory control of radiation safety will remain at the same level of regulatory control as currently exists today.

1

2

3

4 5

6

7

8

10

11

12

13 14

15

16

17

18

- Institutional controls will continue. This assumption avoids unreasonable speculation regarding what might happen in the future regarding Federal actions to provide for the safe storage of spent fuel. Although government agencies and regulatory safety approaches can be expected to change over long periods of time into the future, the history of radiation protection has generally been towards ensuring increased safety as knowledge of radiation and effectiveness of safety measures has improved. For the purpose of the analyses in this draft GEIS, the NRC assumes that regulatory control of radiation safety will remain at the same level of regulatory control as currently exists today.
- The DOE analyzed a no-action alternative in their Final EIS for Yucca Mountain (DOE 2008) that considered the loss of institutional controls. In particular, the DOE considered a specific scenario in which spent fuel and high-level radioactive waste would remain in dry storage at commercial and DOE sites and would be under institutional controls for approximately 100 years, and beyond that time, it was assumed there would be no institutional controls.

When reviewing site remedies at Comprehensive Environmental Response, Compensation, and Liability Act (CERCLA) sites, EPA does not consider loss of institutional controls. Rather, as required by section 121(c) of CERCLA and consistent with 40 CFR 300.430(f)(4)(ii), EPA conducts five-year reviews of the IC components of the implemented remedy (EPA 2011). For disposal sites where waste is buried in place or disposed in the subsurface, DOE does consider loss of institutional controls in their Environmental Impact Statements (EISs). For example, in their post-closure EIS analysis for the Savannah River Site F- and H-Tank Farms, DOE assessed the potential impacts if institutional controls were lost after 100 years and residents move into or intruders entered the tank farm areas (DOE 2002). However, DOE's post closure analysis of the F- and H-Tank Farms needed to demonstrate that the tank closure meets applicable disposal performance requirements, which is unrelated to the indefinite storage of licensed spent nuclear fuel considered in this draft Generic EIS. DOE also took a similar approach in their EIS analysis for the Waste Isolation Pilot Plant site where it was assumed that the earliest time that penetration of the buried material could occur was 100 years after repository closure (i.e., the end of the active institutional control period) (DOE 1997). DOE's approach to the loss of institutional controls at a dry cask storage facility was provided in its Yucca Mountain EIS (DOE 2008). In its analysis, DOE found that the loss of institutional controls resulted in catastrophic impacts for several resource areas. These approaches to institutional controls were related to post-closure buried radioactive waste and are not relevant to the indefinite dry cask storage of licensed spent nuclear fuel considered in Waste Confidence. A dry cask spent nuclear fuel storage facility is not sited, designed, or built to avoid active maintenance like a low-level waste disposal facility. Further, at some period beyond the closure of the disposal facility, there is a potential that the knowledge of the intended purpose of the facility could be lost, thereby increasing the likelihood that an inadvertent intrusion could occur. In contrast, a dry storage facility is typically a visible surface structure requiring active maintenance and security, making loss of institutional control so unlikely that it is a remote and speculative occurrence. Given that the National Environmental Policy Act does not require consideration of remote and speculative issues, this analysis has not been included in this GEIS.

#### Introduction

- The NRC provided comments to the DOE related to their assumption about the loss of institutional controls (NRC 2000). The NRC stated that it did not consider the loss of institutional controls a reasonable assumption because the Federal government would continue to control licensed material under its authority for as long as necessary to protect the public health and safety.
  - A DTS will be built at each ISFSI location during long-term storage timeframe to facilitate spent fuel transfer and handling.
  - The NRC assumes a 100-year replacement cycle for spent fuel canisters and casks. This
    assumption is consistent with assumptions made in the Yucca Mountain Final EIS (DOE
    2008).
- The 100-year replacement cycle also assumes replacement of the ISFSI facility and DTS.
  - Based on currently available information, the 100-year replacement cycle provides a
    reasonably conservative assumption for a storage facility that would require replacement at
    a future point in time. However, this assumption does not mean that dry cask storage
    systems and facilities need to be replaced every 100 years to maintain safe storage.
  - The NRC assumes that the land used for the ISFSI pads and DTS would be reclaimed after
    the facilities are demolished and, therefore, could be used again in the next 100-year
    replacement cycle. The NRC believes this assumption is reasonable because the
    characteristics of the previously disturbed land is are already known and is are suitable for
    ISFSI and DTS design and construction.
  - The NRC assumes that aging management, including routine maintenance activities and programs occurs between replacements. These "routine" or planned maintenance activities are distinct from the "replacement" of facilities and equipment.
  - The spent fuel is moved from the spent fuel pool to dry cask storage within the short-term storage timeframe.
  - The-Under NRC regulations, a nuclear power plant that operates for the term specified in its license is required to complete decommissioning within 60 years after the licensed life for operations in accordance with 10 CFR 50.82 or 52.110. Under these regulations, a plant that terminates its license early is required to complete decommissioning within 60 years after the permanent cessation of operation. Consistent with this requirement, the NRC assumes that by the end of the short-term storage timeframe, a licensee will either terminate its Part 50 or 52 license and receive a specific Part 72 ISFSI license (see 10 CFR Part 72, Subpart C) or apply to receive Commission approval under 10 CFR 50.82(a)(3) or 52.110(c) to continue decommissioning under its Part 50 or 52 license. Accordingly, the NRC would conduct any appropriate site-specific NEPA analysis for either issuance of a Part 72 ISFSI license upon termination of the licensee's Part 50 or 52 license or approval to continue decommissioning beyond 60 years after ceasing operations in accordance with 10 CFR 50.82(a)(3) or 52.110(c). Further, the NRC assumes that replacing an ISFSI and licensing a

Introduction

DTS are licensing actions that would be subject to separate site-specific NEPA reviews. The ISFSI and DTS would be decommissioned separately. NRC assumes that nuclear power plant decommissioning occurs within 60 years after the licensed life for operations in accordance with 10 CFR 50.82 or 52.110. The NRC also assumes that, by the end of the short-term storage timeframe, a licensee will either terminate its Part 50 or 52 license and receive a specific Part 72 ISFSI license (see 10 CFR Part 72, Subpart C) or receive Commission approval under 10 CFR 50.82(a)(3) or 52.110(c) to continue decommissioning under its Part 50 or 52 license. In either case, the NRC assumes that the NRC will conduct an appropriate site-specific NEPA analysis for either issuance of a Part 72 ISFSI license or approval to continue decommissioning in accordance with 10 CFR 50.82(a)(3) or 52.110(c). The ISFSI and DTS would be decommissioned separately.

- Replacement of the entire ISFSI would occur over the course of each 100-year interval, starting at the beginning of the long-term storage timeframe.
- Construction, operation, and replacement of the DTS are assumed to occur within the longterm storage timeframe. If the DTS is built at the beginning of the long-term storage timeframe, it could be near the end of its useful life by the end of that storage timeframe. To be conservative, the NRC included the impacts of replacing the DTS one time during the long-term storage timeframe.
- Because an away-from-reactor ISFSI could store fuel from several different reactors, the earliest an away-from-reactor ISFSI would enter the short-term timeframe is when the first of these reactors reaches the end of its licensed life for operation.
- The amount of spent fuel generated is based on the assumption that the nuclear power plant operates for 80 years (40-year initial term plus two 20-year renewed terms).3
- A typical spent fuel pool of 700 metric tons of uranium (MTU) storage capacity reaches its licensed capacity limit about 30 years into the licensed life for operation of a reactor. At that point, some of the spent fuel would need to be removed from the spent fuel pool and transferred to a dry cask storage system at either an at-reactor or away-from-reactor ISFSI.
- The environmental impacts of constructing a "spent fuel pool island," which allows the spent fuel pool to be isolated from other reactor plant systems to facilitate decommissioning, are considered within the analysis of cumulative effects in Chapter 6. Because a new spent fuel pool cooling system would be smaller in size and have fewer associated impacts than existing spent fuel pool cooling systems, the environmental impacts of operating the new spent fuel pool cooling system in support of continued storage in the spent fuel pool, would be bound by the impacts of operating the existing cooling system described in Chapter 4.

September 2013

1

2

3 4

5

6

7

8

9

10

11

12

13

14

15 16

17

18

19

20

21 22

23

24

25

26 27

28

29

30 31

32

33

34

1-17

<sup>&</sup>lt;sup>3</sup> The Commission's regulations provide that renewed operating licenses may be subsequently renewed, although no licensee has yet submitted an application for such a subsequent renewal. has not determined as a matter of policy that a second renewal is a possibility. This draft GEIS included two renewals as a conservative assumption in evaluating potential environmental impacts.

#### Introduction

1

2

3

4

5

6

7

12

- It is assumed that an ISFSI of sufficient size to hold all spent fuel generated will be constructed during the licensed life for operation will be constructed.
- Sufficient low-level waste (LLW) disposal capacity will be made available when needed.
  Historically, the demand for LLW disposal capacity has been met by private industry. NRC
  expects that this trend will continue in the future. For example, in response to demand for
  LLW disposal capacity, Waste Control Specialists, LLC, opened a LLW disposal facility in
  Andrews County, Texas on April 27, 2012.
- The analyses in this draft GEIS are based on current technology and regulations. Appendix B
- 9 provides further information supporting the analysis assumptions. These analyses are not
- intended to be, and should not be interpreted as, representative of any specific storage facility
- or site in the United States where spent fuel is currently stored or could be stored in the future.

#### 1.8.4 Other Environmental Analyses

- Numerous NRC proceedings, regulations, or NEPA documents address the environmental
- impacts of other NRC-regulated activities: the licensed life for operation of a commercial
- nuclear power facility, the licensed life of an ISFSI, spent fuel transportation, the nuclear fuel
- 16 cycle, license termination, and ultimate spent fuel disposal. This is depicted in Figure 1-2. A
- 17 brief description of these other NEPA documents and regulations are presented below. Some
- 18 of the NEPA documents used to support the analyses in this draft GEIS are listed in Table 1-1.

19

2

# TRACKED CHANGES

# **Nuclear Power Plants and ISFSIs Licensed Life for Operations** •Initial Licensing EISs, License Renewals SEISs, and License Amendments EAs for nuclear power plants •Initial Licensing EISs and EAs and License Renewal EAs for ISFSIs •Transportation Impacts - 10 CFR 51.52 •Uranium Fuel Cycle - 10 CFR 51.51 **Nuclear Power Plant Decommissioning** Decommissioning GEIS **Nuclear Power Plant License Termination** License Termination EIS **Continued Storage of Spent Fuel** •Activity covered by this draft GEIS. **Ultimate Disposal of Spent Fuel** •Will be evaluated in a future EIS. •Generic Discussion of Impacts of a Repository - Table S-3

Figure 1-2. NEPA Analyses for Other NRC Activities

#### Introduction

1

Table 1-1. List of NEPA Documents Used in Preparation of this Draft GEIS

Document	Agency	Date	Availability
Final EIS for a Geologic Repository for the Disposal of Spent Nuclear Fuel and High-Level Radioactive Waste at Yucca Mountain, Nye County, Nevada and its supplements	DOE	June 2008	Online at <u>www.energy.gov</u> ML081750212 <sup>(a)</sup>
Generic EISs			
Final Generic EIS on Decommissioning of Nuclear Facilities Supplement 1 Regarding the Decommissioning of Nuclear Power Reactors	NRC	November 2002	NUREG-0586 <sup>(b)</sup> ML023470323
Spent Fuel Transportation Risk Assessment	NRC	May 2012	NUREG-2125 <sup>(b)</sup> ML12125A218
Final Generic EIS on Handling and Storage of Spent Light Water Power Reactor Fuel	NRC	August 1979	NUREG-0575 <sup>(b)</sup> ML022550127
ISFSI Licensing			
EA for 10 CFR Part 72 Licensing Requirements for the Independent Storage of Spent Fuel and High-Level Radioactive Waste	NRC	August 1984	NUREG-1092 <sup>(b)</sup> ML091050510
Final EIS for the Construction and Operation of an Independent Spent Nuclear Fuel Storage Installation on the Reservation of the Skull Valley Band of Goshute Indians and Related Transportation Facility in Tooele County, Utah	NRC	December 2001	NUREG-1714 <sup>(b)</sup> ML020150217
Environmental Assessment Related to the Construction and Operation of the H.B. Robinson Independent Spent Fuel Storage Installation	NRC	March 1986	ML060200531 <sup>(a)</sup>
Environmental Assessment for the Trojan Independent Spent Fuel Storage Installation	NRC	November 1996	ML060410416 <sup>(a)</sup>
Environmental Assessment for the License Renewal of the General Electric Morris Operation Independent Spent Fuel Storage Installation in Morris, Illinois	NRC	November 2004	ML043360415 <sup>(a)</sup>

2

Introduction

Table 1-1. List of NEPA Documents Used in Preparation of this Draft GEIS (cont'd)

Document	Agency	Date	Availability
Final Environmental Impact Statement for the Construction and Operation of an Independent Spent Fuel Storage Installation to Store the Three Mile Island Unit 2 Spent Fuel at the Idaho National Engineering and Environmental Laboratory	NRC	March 1998	NUREG-1626 <sup>(b)</sup> ML123480202
Environmental Assessment Related to the Construction and Operation of the Oconee Nuclear Station Independent Spent Fuel Storage Installation - Redacted	NRC	October 1988	ML123480209 <sup>(a)</sup> (Redacted)
Environmental Assessment Related to the Construction and Operation of the Calvert Cliffs Independent Spent Fuel Storage Installation – Redacted	NRC	March 1991	ML123480177 <sup>(a)</sup> (Redacted)
Environmental Assessment for Proposed Renewal of Calvert Cliffs Nuclear Power Plant Independent Spent Fuel Storage Installation	NRC	April 2012	ML121220084 <sup>(a)</sup>
Environmental Assessment Related to the Construction and Operation of the Fort St. Vrain Independent Spent Fuel Storage Installation	NRC	February 1991	ML123480181 <sup>(a)</sup> (Redacted)
Environmental Assessment Related to the Construction and Operation of the Humboldt Bay Independent Spent Fuel Storage Installation	NRC	October 2005	ML052430106
Notice of Issuance of Environmental Assessment and Finding of No Significant Impact for the Diablo Canyon Independent Spent Fuel Storage Installation	NRC	October 2003	ML032970369
Environmental Assessment Related to the Construction and Operation of the Rancho Seco Independent Spent Fuel Storage Installation	NRC	August 1994	ML123480187 <sup>(a)</sup> (Redacted)
Environmental Assessment Related to the Construction and Operation of the North Anna Independent Spent Fuel Storage Installation	NRC	March 1997	ML123480192 <sup>(a)</sup> (Redacted)

#### Introduction

Table 1-1. List of NEPA Documents Used in Preparation of this Draft GEIS (cont'd)

Document	Agency	Date	Availability
Reactor License Renewals			
Generic Environmental Impact Statement for License Renewal of Nuclear Plants, Rev. 1	NRC	May 2013	NUREG-1437 <sup>(b)</sup> Vol. 1 ML13106A241 Vol. 2. ML13106A242 Vol. 3. ML13106A244
Supplemental Environmental Impact Statement for Wolf Creek Generating Station License Renewal	NRC	May 2008	NUREG-1437, Supplement 32 <sup>(b)</sup>
New Reactor Licensing			
Environmental Impact Statement for the Combined License (COL) for Enrico Fermi Unit 3	NRC	January 2013	NUREG-2105 <sup>(b)</sup> Vol. 1 ML12307A172 Vol. 2 ML12307A176 Vol. 3 ML12307A177 Vol. 4 ML12307A202
Environmental Impact Statement for Combined Licenses (COLs) for South Texas Project Electric Generating Station Units 3 and 4	NRC	February 2011	NUREG-1937 <sup>(b)</sup> Vol. 1 ML111290826 Vol. 2 ML11049A001
Environmental Impact Statement for the Combined License (COL) for Calvert Cliffs Nuclear Power Plant Unit 3	NRC	May 2011	NUREG-1936 <sup>(b)</sup> ML12026A658
Draft Environmental Impact Statement for Combined Licenses (COLs) for William States Lee III Nuclear Station Units 1 and 2	NRC	December 2011	NUREG-2111 Vol. 1 ML11343A010 Vol. 2 ML11343A011
Previous Waste Confidence Rules and Deci	sions		
Federal Register Notice – "Consideration of Environmental Impacts of Temporary Storage of Spent Fuel After Cessation of Reactor Operation; Waste Confidence Decision Update; Final Rules"	NRC	December 2010	75 FR 81032
Federal Register Notice – "Waste Confidence Decision Review: Status"	NRC	December 1999	64 FR 68005
Federal Register Notice – "Consideration of Environmental Impacts of Temporary Storage of Spent Fuel After Cessation of Reactor Operation; and Waste Confidence Decision Review; Final Rules"	NRC	September 1990	55 FR 38472

Draft NUREG-2157 1-22 September 2013

Introduction

Table 1-1. List of NEPA Documents Used in Preparation of this Draft GEIS (cont'd)

Document	Agency	Date	Availability
Federal Register Notice – "Waste Confidence Decision and Requirements for icensee Actions Regarding the Disposition of Spent Fuel Upon Expiration of Reactor Operating Licenses; Final Rules"	NRC	August 1984	49 FR 34658

- The storage of spent fuel during the initial licensed term for operation of a nuclear reactor is 2 considered within the site-specific EIS for either a 10 CFR Part 50 or 10 CFR Part 52 licensing
- 3 review.

1

- 4 The impacts from renewing the operating licenses for commercial nuclear power plants for up to
- 5 an additional 20 years are evaluated in site-specific EISs, which tier off the License Renewal
- 6 GEIS (NRC 2013b). The License Renewal GEIS addresses spent fuel storage during the
- 7 license renewal term. The findings from the License Renewal GEIS with respect to
- 8 environmental impacts of continued nuclear power plant operations have been codified in
- 9 regulation (in 10 CFR Part 51, Table B-1 of Appendix B to Subpart A).
- 10 The impacts from storage of spent fuel during the initial and renewed licensed terms of an ISFSI
- 11 are addressed in site-specific NEPA reviews for licensees that elect to construct ISFSIs with
- specific licenses under 10 CFR Part 72. For those licensees that elect to construct an ISFSI 12
- 13 under a general license, the environmental review has already been conducted and
- 14 documented in an EA (NRC 1989).
- 15 The impacts from decommissioning nuclear power plants have previously been evaluated in
- 16 Final Generic Environmental Impact Statement on Decommissioning of Nuclear Facilities
- 17 Supplement 1 Regarding the Decommissioning of Nuclear Power Reactors Main Report
- 18 (Decommissioning GEIS) (NRC 2002), although the Decommissioning GEIS expressly excludes
- matters related to the environmental impacts of continued storage. 19
- 20 The environmental impacts of portions of the uranium fuel cycle that occur before new fuel is
- 21 delivered to the plant and after spent fuel is sent to a disposal site have been evaluated and are
- codified in regulation (10 CFR 51.51, Table S-3). 22
- 23 Impacts from the transportation of fuel and waste to and from a nuclear power reactor are
- 24 codified in regulation (10 CFR 51.52, Table S-4).
- 25 The environmental impacts of residual radioactivity remaining after license termination are
- 26 addressed in the Generic Environmental Impact Statement in Support of Rulemaking on

#### Introduction

5

- 1 Radiological Criteria for License Termination of NRC-Licensed Nuclear Facilities: Final Report
- 2 (License Termination Rule GEIS) (NRC 1997).
- 3 The environmental impacts of a specific geologic repository will be addressed in the EIS that the
- 4 DOE is required to submit for any geologic repository application that it submits.

#### 1.8.5 Significance of Environmental Impacts

- 6 The NRC has established a standard of *significance* for assessing environmental issues. In
- 7 NRC environmental reviews, significance indicates the importance of likely environmental
- 8 impacts and is determined by considering two variables: *context* and *intensity*. Context is the
- 9 geographic, biophysical, and social setting in which the effects will occur. Intensity refers to the
- 10 severity of the impact, in whatever context it occurs. The NRC uses a three-level standard of
- 11 significance based upon the President's Council on Environmental Quality guidelines
- 12 (40 CFR 1508.27):
- 13 SMALL Environmental effects are not detectable or are so minor that they will neither
- destabilize nor noticeably alter any important attribute of the resource. For the purposes
- of assessing radiological impacts, the Commission has concluded that radiological
- impacts that do not exceed permissible levels in the Commission's regulations are
- 17 considered small.
- 18 MODERATE Environmental effects are sufficient to alter noticeably, but not to
- destabilize, important attributes of the resource.
- 20 LARGE Environmental effects are clearly noticeable and are sufficient to destabilize
- 21 important attributes of the resource.
- 22 For issues in which the significance determination is based on risk (i.e., the probability of
- 23 occurrence as well as the potential consequences), the probability of occurrence as well as the
- 24 potential consequences have been factored into the determination of significance. For some
- 25 resource areas, the impact determination language is specific to the authorizing regulation or
- statute (e.g., "not likely to adversely impact" for historic and cultural resources).

#### 1.8.6 Issues Eliminated from Review in this GEIS

- 28 The NRC is evaluating the continued storage of commercial spent fuel in this draft GEIS. Thus,
- 29 certain topics are not addressed because they are not within the scope of this review. These
- 30 topics include:

27

- noncommercial spent fuel (e.g., defense waste)
- commercial high level waste generated from reprocessing

Draft NUREG–2157 1-24 September 2013

Introduction

- greater-than-class-C LLW
- advanced reactors (e.g., high-temperature and gas-cooled reactors)
- foreign spent fuel
- nonpower reactor spent fuel (e.g., test and research reactors)
- need for nuclear power
- reprocessing of commercial spent fuel
- 7 The "Waste Confidence Generic Environmental Impact Statement Scoping Process Summary
- 8 Report" (NRC 2013a) provides additional details on topics that are considered out of scope for
- 9 this draft GEIS.

10

#### 1.8.7 Draft GEIS Contents

- 11 The subsequent chapters of this draft GEIS are organized as follows. Chapter 2 describes
- 12 typical facility characteristics and activities that are used to assess environmental impacts of
- 13 continued storage. Chapter 3 describes the affected environment. Chapters 4 and 5 include
- 14 analyses of potential environmental impacts of at-reactor storage (Chapter 4) and away-from-
- 15 reactor storage (Chapter 5). Chapter 6 evaluates the cumulative impacts of continued storage
- with other reasonable past, present, and reasonably foreseeable actions. Chapter 7 provides
- 17 cost-benefit analyses of the alternatives. Chapter 8 summarizes the findings of the preceding
- 18 chapters and presents the NRC's recommendation with respect to which alternative should be
- 19 chosen. Chapter 9 provides a list of the staff who authored this draft GEIS.
- 20 Appendices to this draft GEIS provide the following additional information:
- Appendix A Scoping Comments
- Appendix B Technical Feasibility of Continued Storage and Repository Availability
- Appendix C Outreach and Correspondence
- Appendix D Draft GEIS Comments and Responses
- Appendix E Analysis of Spent Fuel Pool Leaks
- Appendix F Spent Fuel Pool Fires
- Appendix G Spent Fuel Storage Facilities
- Appendix H Estimated Costs of Alternatives

#### Introduction

### 1.9 Other Applicable Federal Requirements

- 2 **Atomic Energy Act of 1954, as amended** The Atomic Energy Act of 1954, as amended,
- 3 provides fundamental jurisdictional authority to the DOE and the NRC over governmental and
- 4 commercial use of nuclear materials. This Act ensures proper management, production,
- 5 possession, and use of radioactive materials. To comply with the Act, NRC has established
- 6 requirements published in Title 10 of the CFR.
- 7 This Act gives NRC authority to regulate the possession, transfer, storage, and disposal of
- 8 nuclear materials, as well as aspects of transportation packaging design for radioactive
- 9 materials that include testing for packaging certification. This Act gives EPA the authority to
- 10 develop standards for the protection of the environment and public health from radioactive
- 11 material.
- 12 National Environmental Policy Act of 1969, as amended The NRC has prepared this draft
- 13 GEIS in accordance with the NRC's implementing regulations for NEPA (10 CFR Part 51).
- 14 Energy Reorganization Act of 1974, as amended The Energy Reorganization Act of 1974
- 15 (Act of 1974), as amended, established the NRC. Under the Atomic Energy Act of 1954, a
- single agency, the Atomic Energy Commission, had responsibility for the development and
- production of nuclear weapons and for both the development and the safety regulation of the
- 18 civilian uses of nuclear materials. The Act of 1974 split these functions, assigning to one
- 19 agency, now the DOE, the responsibility for the development and production of nuclear
- weapons, promotion of nuclear power, and other energy-related work, and assigning to the NRC
- 21 the regulatory work, which does not include regulation of defense nuclear facilities. The Act of
- 22 1974 gave the Commission its collegial structure and established its major offices. The later
- 23 amendment to the Act of 1974 also provided protections for employees who identify nuclear
- 24 safety concerns.
- 25 **Nuclear Waste Policy Act of 1982, as amended** The Nuclear Waste Policy Act provides for
- the research and development of repositories for the disposal of high-level radioactive waste.
- 27 spent fuel, and low-level radioactive waste. The Act assigns responsibility for the construction
- 28 of a deep geologic repository to the DOE.
- 29 Administrative Procedure Act of 1946, as amended The Administrative Procedure Act is
- 30 the fundamental law governing the processes of Federal administrative agencies. It requires,
- 31 for example, that affected persons be given adequate notice of proposed rules and an
- 32 opportunity to comment on the proposed rules. This Act gives interested persons the right to
- 33 petition an agency for the issuance, amendment, or repeal of a rule. It also provides standards
- 34 for judicial review of agency actions.

Introduction

- 1 The Administrative Procedure Act has been amended often and now incorporates several other
- 2 acts. Three of these incorporated acts deal with access to information: The Freedom of
- 3 Information Act, The Government in the Sunshine Act, and The Privacy Act. The Freedom of
- 4 Information Act requires that agencies make public their rules, adjudicatory decisions,
- 5 statements of policy, instructions to staff that affect a member of the public, and, upon request,
- 6 other material that does not fall into one of the act's exceptions for material dealing with national
- 7 security, trade secrets, and other sensitive information. The Government in the Sunshine Act
- 8 requires that collegial bodies such as the Commission hold their meetings in public, with
- 9 certain exceptions for meetings on matters such as national security. The Privacy Act limits
- 10 release of certain information about individuals.
- 11 Two other incorporated acts are noteworthy: The Regulatory Flexibility Act and The
- 12 Congressional Review Act. The Regulatory Flexibility Act requires that agencies consider the
- 13 special needs and concerns of small entities in conducting rulemaking. The Congressional
- 14 Review Act requires that every agency rule be submitted to Congress before being made
- effective, and that, before being made effective, every "major" rule sit before Congress for
- 16 60 days, during which time the rule can be subjected to an accelerated process that can lead
- to a statutory modification or disapproval of the rule.

### 18 1.10 References

- 19 10 CFR Part 2. Code of Federal Regulations, Title 10, Energy, Part 2, "Agency Rules of
- 20 Practice and Procedure." Washington, D.C.
- 21 10 CFR Part 50. Code of Federal Regulations, Title 10, Energy, Part 50, "Domestic Licensing of
- 22 Production and Utilization Facilities." Washington, D.C.
- 23 10 CFR Part 51. Code of Federal Regulations, Title 10, Energy, Part 51, "Environmental
- 24 Protection Regulations for Domestic Licensing and Related Regulatory Functions."
- 25 Washington, D.C.
- 26 10 CFR Part 52. Code of Federal Regulations, Title 10, Energy, Part 52, "Licenses,
- 27 Certifications, and Approvals for Nuclear Power Plants." Washington, D.C.
- 28 10 CFR Part 72. Code of Federal Regulations, Title 10, Energy, Part 72, "Licensing
- 29 Requirements for the Independent Storage of Spent Nuclear Fuel, High-Level Radioactive
- 30 Waste, and Reactor-Related Greater Than Class C Waste." Washington, D.C.
- 40 CFR Parts 1500 through 1508. Code of Federal Regulations, Title 40, Protection of
- 32 Environment, Parts 1500 "Purpose, Policy, and Mandate" through 1508 "Terminology and
- 33 Index." Washington, D.C.

#### Introduction

- 1 42 FR 34391. July 5, 1977. "Denial of Petition for Rulemaking." Federal Register, U.S. Nuclear
- 2 Regulatory Commission, Washington, D.C.
- 3 44 FR 61372. October 25, 1979. "Storage and Disposal of Nuclear Waste." Federal Register,
- 4 U.S. Nuclear Regulatory Commission, Washington, D.C.
- 5 49 FR 34658. August 31, 1984. "Waste Confidence Decision and Requirements for Licensee
- 6 Actions Regarding the Disposition of Spent Fuel Upon Expiration of Reactor Operating
- 7 Licenses; Final Rules." Federal Register, U.S. Nuclear Regulatory Commission,
- 8 Washington, D.C.
- 9 49 FR 34688. August 31, 1984. "Waste Confidence Decision." Federal Register, U.S. Nuclear
- 10 Regulatory Commission, Washington, D.C.
- 11 55 FR 38472. September 18, 1990. "Consideration of Environmental Impacts of Temporary
- 12 Storage of Spent Fuel After Cessation of Reactor Operation; and Waste Confidence Decision
- 13 Review; Final Rules." Federal Register, U.S. Nuclear Regulatory Commission,
- 14 Washington, D.C.
- 15 55 FR 38474. September 18, 1990. "Waste Confidence Decision Review." Federal Register,
- 16 U.S. Nuclear Regulatory Commission, Washington, D.C.
- 17 64 FR 68005. December 6, 1999. "Waste Confidence Decision Review: Status." Federal
- 18 Register, U.S. Nuclear Regulatory Commission, Washington, D.C.
- 19 74 FR 66589. December 16, 2009. "10 CFR 72 and 73." Federal Register, U.S. Nuclear
- 20 Regulatory Commission, Washington D.C.
- 21 75 FR 81032. December 23, 2010. "Consideration of Environmental Impacts of Temporary
- 22 Storage of Spent Fuel After Cessation of Reactor Operation; Waste Confidence Decision
- 23 Update; Final Rules." Federal Register, U.S. Nuclear Regulatory Commission,
- 24 Washington, D.C.
- 25 75 FR 81037. December 23, 2010. "Waste Confidence Decision Update." Federal Register,
- 26 U.S. Nuclear Regulatory Commission, Washington, D.C.
- 27 77 FR 65137. October 25, 2012. "Notice of Intent To Prepare an Environmental Impact
- 28 Statement for the Consideration of Environmental Impacts of Temporary Storage of
- 29 Spent Fuel After Cessation of Reactor Operation." Federal Register, U.S. Nuclear Regulatory
- 30 Commission, Washington, D.C.
- 31 Administrative Procedures Act. 5 USC 500, et seq.
- 32 Atomic Energy Act of 1954. 42 USC 2011, et seg.

Introduction

<ol> <li>Congressional Review Act.</li> </ol>	5	USC	801	-808.
---	---	-----	-----	-------

- 2 DOE (U.S. Department of Energy). 1997. Waste Isolation Pilot Plant Disposal Phase Final
- 3 Supplemental Environmental Impact Statement. DOE/EIS-0026-S-2, Carlsbad Area Office,
- 4 Carlsbad, New Mexico. Available at http://www.wipp.energy.gov/library/seis/MainMenu.pdf

5

- 6 DOE (U.S. Department of Energy). 2000. Savannah River Site Long Range Comprehensive
- 7 Plan. PIT-MISC-0041. Accession No. ML111220334.
- 8 DOE (U.S. Department of Energy). 2002. Savannah River Site High-Level Waste Tank Closure
- 9 Final Environmental Impact Statement. DOE/EIS-0303, Savannah River Operations Office,
- 10 Aiken, South Carolina. Available at http://www.doe.gov/sites/prod/files/EIS-0303-FEIS-01-
- 11 2002.pdf.
- 12 DOE (U.S. Department of Energy). 2008. Final Supplemental Environmental Impact Statement
- 13 for a Geologic Repository for the Disposal of Spent Nuclear Fuel and High-Level Radioactive
- 14 Waste at Yucca Mountain, Nye County, Nevada. DOE EIS-0250F-S1, Office of Civilian
- 15 Radioactive Waste Management, Las Vegas, Nevada. Accession No. ML081750212.
- 16 DOE (U.S. Department of Energy). 2013. Strategy for the Management and Disposal of Used
- 17 Nuclear Fuel and High-Level Radioactive Waste. Washington, D.C. Accession
- 18 No. ML13011A138.
- 19 ELI (Environmental Law Institute). 1995. Institutional Controls in Use: A Report by the
- 20 Environmental Law Institute to the Environmental Protection Agency. Washington, D.C.
- 21 Available at <a href="http://www.elistore.org/reports">http://www.elistore.org/reports</a> detail.asp?ID=372.
- 22 EPA (U.S. Environmental Protection Agency). 2011. Recommended Evaluation of Institutional
- 23 Controls: Supplement to the 'Comprehensive Five-Year Review Guidance. OSWER Directive
- 9355.7-18. Available at <a href="http://www.epa.gov/superfund/policy/ic/guide/641333.pdf">http://www.epa.gov/superfund/policy/ic/guide/641333.pdf</a>.
- 25 EPA (U.S. Environmental Protection Agency). 2012. Institutional Controls: A Guide to Preparing

1-29

- 26 Institutional Control Implementation and Assurance Plans at Contaminated Sites. EPA-540-R-
- 27 09-002. Available at
- 28 <a href="http://www.epa.gov/superfund/policy/ic/guide/ICIAP%20guidance%20(FINAL)%20-">http://www.epa.gov/superfund/policy/ic/guide/ICIAP%20guidance%20(FINAL)%20-</a>
- 29 %2012.04.2012.pdf.

30

- 31 Energy Reorganization Act of 1974, as amended. 42 USC 5801.
- 32 Freedom of Information Act. 5 USC 552.

September 2013

#### Introduction

- 1 Government in the Sunshine Act of 1976. 5 USC 552b.
- 2 National Environmental Policy Act (NEPA) of 1969. USC 4321–4347.
- 3 Natural Resources Defense Council (NRDC) v. U. S. Nuclear Regulatory Commission (NRC).
- 4 1978. 582 F. 2d 166, U.S. Court of Appeals, District of Columbia Circuit.
- 5 NRC (U.S. Nuclear Regulatory Commission). 1984. Environmental Assessment for 10 CFR
- 6 Part 72 "Licensing Requirements for the Independent Spent Fuel and High-Level Radioactive
- 7 Waste." NUREG-1092, Washington, D.C. ML091050510.
- 8 NRC (U.S. Nuclear Regulatory Commission). 1989. Environmental Assessment and Finding of
- 9 No Significant Impact for Proposed Rule Entitled, "Storage of Spent Nuclear Fuel in NRC-
- 10 Approved Storage Casks at Nuclear Power Reactor Sites." Washington, D.C. Accession
- 11 No. ML051230231.
- 12 NRC (U.S. Nuclear Regulatory Commission). 1997. Generic Environmental Impact Statement
- in Support of Rulemaking on Radiological Criteria for License Termination of NRC-Licensed
- 14 Nuclear Facilities: Final Report. NUREG-1497, Volume 1, Washington, D.C. Accession
- 15 No. ML042310492.
- 16 NRC (U.S. Nuclear Regulatory Commission). 2000. Letter from William Kane, NRC, to Ivan
- 17 Itkin, DOE dated February 22, 2000, regarding "NRC's Comments on the U.S. DOE's
- 18 Environmental Impact Statement for a Geologic Repository for the Disposal of Spent Nuclear
- 19 Fuel and High-Level Radioactive Waste at Yucca Mountain, Nye County, Nevada."
- 20 Washington, D.C. Accession No. ML003684722.
- 21 NRC (U.S. Nuclear Regulatory Commission). 2001. Final Environmental Impact Statement for
- 22 the Construction and Operation of an Independent Spent Nuclear Fuel Storage Installation on
- 23 the Reservation of the Skull Valley Band of Goshute Indians and Related Transportation Facility
- 24 in Tooele County, Utah. NUREG-1714, Volume 1, Washington, D.C. Accession
- 25 No. *ML020150217.*
- 26 NRC (U.S. Nuclear Regulatory Commission). 2002. Final Generic Environmental Impact
- 27 Statement on Decommissioning of Nuclear Facilities Supplement 1 Regarding the
- 28 Decommissioning of Nuclear Power Reactors Main Report. NUREG-0586, Supplement 1,
- Volume 1, Washington, D.C. Accession No. ML023470323.
- 30 NRC (U.S. Nuclear Regulatory Commission). 2003. Environmental Review Guidance for
- 31 Licensing Actions Associated with NMSS Programs: Final Report. NUREG-1748,
- 32 Washington, D.C. Accession No. ML032450279.

Introduction

- 1 NRC (U.S. Nuclear Regulatory Commission). 2012a. Memorandum and Order dated August 7,
- 2 2012, regarding "Petition to Suspend Final Decision on All Pending Reactor Licensing
- 3 Proceedings." Commission Order CLI-12-16, Washington, D.C. Accession
- 4 No. ML12220A094.
- 5 NRC U.S. Nuclear Regulatory Commission). 2012b. Memorandum from R.W. Borchardt to
- 6 A.L. Vietti-Cook dated September 6, 2012, regarding "Staff Requirements COMSECY–
- 7 12-0016 Approach for Addressing Policy Issues Resulting from Court Decision to Vacate
- 8 Waste Confidence Decision and Rule." Washington, D.C. Accession No. ML12250A032.
- 9 NRC (U.S. Nuclear Regulatory Commission). 2012c. Program Plans for Tier 3
- 10 Recommendations. SECY12 0095, Washington, D.C. Accession Nos. ML12208A208 (SECY);
- 11 ML12165A092 (Enclosure 1); ML12165A093 (Enclosure 2); and ML12208A210 (Enclosure 3).
- 12 NRC (U.S. Nuclear Regulatory Commission). 2012d. Summary of Public Scoping Meetings for
- 13 Environmental Impact Statement to Support Waste Confidence Rulemaking. Washington, D.C.
- 14 Accession No. ML12339A281.
- 15 NRC (U.S. Nuclear Regulatory Commission). 2012e. Summary of Public Scoping Webinars for
- 16 the Environmental Impact Statement to Support the Waste Confidence Rulemaking.
- 17 Washington, D.C. Accession No. ML12356A293.
- 18 NRC (U.S. Nuclear Regulatory Commission). 2013a. Waste Confidence Generic
- 19 Environmental Impact Statement Scoping Process Summary Report. Washington, D.C.
- 20 Accession No. ML13060A128.
- 21 NRC (U.S. Nuclear Regulatory Commission). 2013b. Generic Environmental Impact Statement
- 22 for License Renewal of Nuclear Plants. NUREG-1437, Revision 1, Washington, D.C.
- 23 Accession No. ML13107A023.
- 24 Nuclear Waste Policy Act of 1982. 42 USC 10101, et seq.
- 25 Privacy Act of 1974. 5 USC 552a.
- 26 Regulatory Flexibility Act of 1981. 5 USC 601–612.
- 27 State of Minnesota v. U.S. Nuclear Regulatory Commission (NRC). 1979. Nos. 78–1269 and
- 28 78–2032, U.S. Court of Appeals, District of Columbia Circuit.
- 29 State of New York, et al. v. U.S. Nuclear Regulatory Commission (NRC). 2012. No. 11–1045,
- 30 U.S. Court of Appeals, District of Columbia Circuit.
- 31 USACE (U.S. Army Corps of Engineers). 2000. Establishing and Maintaining Institutional
- 32 Controls for Ordinance and Explosives (OE). EP 1110-1-24. Available at



1 <a href="http://publications.usace.army.mil/publications/eng-pamphlets/EP\_1110-1-24/EP\_1110-1-

2 <u>24.pdf.</u>

### 2.0 Generic Facility Descriptions and Activities

- 2 This chapter describes typical facility characteristics and activities that the U.S. Nuclear
- 3 Regulatory Commission (NRC) used to assess environmental impacts that may occur from
- 4 continued storage of spent nuclear fuel (spent fuel) beyond the licensed life for operation of a
- 5 reactor (continued storage).

1

### 6 2.1 Generic Facility Descriptions

- 7 Most commercial spent fuel is stored at reactor sites in spent fuel pools and at-reactor
- 8 independent spent fuel storage installations (ISFSIs). Some commercial spent fuel is stored
- 9 under NRC regulatory oversight at away-from-reactor ISFSIs such as the GE-Hitachi Nuclear
- 10 Energy Americas, LLC, Morris wet storage facility in Morris, Illinois (GEH Morris) and the
- 11 U.S. Department of Energy's (DOE) Three Mile Island, Unit 2, Fuel Debris ISFSI at the Idaho
- 12 National Engineering Laboratory. 1,2 The remainder of the commercial spent fuel has either
- been reprocessed at the former Nuclear Fuel Services reprocessing facility in western New York
- or removed from reactor sites by the DOE, or its predecessor agencies, and is no longer
- regulated by the NRC. The spent fuel addressed by the generic analysis in this draft *Waste*
- 16 Confidence Generic Environmental Impact Statement (draft GEIS) is the commercial spent fuel
- 17 regulated by the NRC. Spent fuel or commercial high-level waste derived from reprocessing of
- 18 spent fuel under the control of other agencies of the Federal government is not included in this
- 19 generic analysis. Additional information on the scope of this draft GEIS is presented in
- 20 Chapter 1.
- 21 The following sections provide generic descriptions of NRC-licensed facilities that store
- 22 commercial spent fuel, with an emphasis on characteristics relevant to continued storage.
- 23 These descriptions provide physical context for the generic activities described in Section 2.2.

#### 24 2.1.1 At-Reactor Continued Storage Site Descriptions

- 25 The following sections describe the general characteristics of at-reactor continued storage sites,
- 26 which are identical to nuclear power plant sites.

Draft NUREG-2157

September 2013 2-1

<sup>&</sup>lt;sup>1</sup> DOE holds three ISFSI licenses from NRC: (1) the Fort St. Vrain at-reactor ISFSI in Platteville, Colorado; (2) the away-from-reactor Three Mile Island ISFSI; and (3) the yet-to-be-constructed away-from-reactor Idaho Spent Fuel Facility.

<sup>&</sup>lt;sup>2</sup> In 2006, the NRC granted a license to Private Fuel Storage, LLC (PFS), to construct and operate an away-from-reactor ISFSI in Skull Valley, Utah. PFS did not construct the proposed ISFSI and, on December 20, 2012, it submitted a request to the NRC to terminate its license (PFS 2012).

Generic Facility Descriptions and Activities

1

30

31

32

33

34

35

36

37

38

#### 2.1.1.1 General Description of Single-Unit Nuclear Power Plant Site

- 2 This section describes a generic single-unit nuclear power plant site, which is where continued
- 3 storage will occur in spent fuel pools and at-reactor ISFSIs. Key differences between a single-
- 4 unit site and multiple-unit site, relevant to continued storage, are described in Section 2.1.1.2.
- 5 A nuclear power plant site, including its associated ISFSI, contains a number of buildings or
- 6 structures. Among them are a containment building or reactor building, turbine building,
- 7 auxiliary building, vent stacks, meteorological towers, and cooling systems (which may include
- 8 cooling towers). A nuclear power plant also includes large parking areas, security fencing,
- 9 switchyards, water-intake and -discharge facilities, and transmission lines. While reactor,
- 10 turbine, and auxiliary buildings are often clad or painted in colors that are intended to reduce or
- 11 mitigate their visual presence, the heights of many of the structures, coupled with safety lights,
- make power plants visible from many directions and from great distances. Typical heights of
- 13 structures found on these facilities are as follows: reactor buildings are 90 m (300 ft), turbine
- buildings are 30 m (100 ft), stacks are 90 m (300 ft), meteorological towers are 60 m (200 ft),
- 15 natural draft cooling towers are higher than 150 m (500 ft), and mechanical draft cooling towers
- 16 are 30 m (100 ft) tall. Transmission-line towers are between 20 and 50 m (70 and 170 ft) in
- 17 height, depending on the voltage being carried (NRC 2013a).
- 18 There are two types of power reactors currently in use in the United States—boiling water
- 19 reactors (BWRs) and pressurized water reactors (PWRs). In general, all nuclear power plant
- sites, when operating, are similar in terms of the types of onsite structures; however, the layout
- 21 of buildings and structures varies considerably among the sites. In addition, while these
- 22 buildings and structures are necessary during operations, many of the structures may be
- 23 removed, mothballed, or entombed as a result of the decommissioning process, depending on
- 24 several factors, including which decommissioning option licensees select and other operational
- 25 considerations. Many of these structures will be present at the beginning of continued storage
- analyzed in this draft GEIS. As decommissioning of the reactor facility progresses, the number
- of onsite structures will decline until only continued storage-related structures are present at the
- beginning of the long-term storage timeframe. The following list describes typical structures
- 29 located on most sites following the permanent cessation of reactor operations (NRC 2013a):
  - Containment or reactor building. The containment or reactor building of a PWR is a massive
    concrete or steel structure that houses the reactor vessel, reactor coolant piping and pumps,
    steam generators, pressurizer, pumps, and associated piping. In general, the reactor
    building of a BWR includes a containment structure and a shield building. The reactor
    containment building is a massive steel and concrete structure that houses the reactor
    vessel, the reactor coolant piping and pumps, and the suppression pool. It is located inside
    a shield building.
  - Fuel building. For PWRs, the fuel building has a fuel pool that is used to store and service spent fuel and prepare new fuel for insertion into the reactor. This building is connected to

Draft NUREG-2157 2-2 September 2013

Generic Facility Descriptions and Activities

- the reactor containment building by a transfer tube or channel that is used to move new fuel into the reactor and move spent fuel out of the reactor for storage. For plants with a BWR/6 reactor, spent fuel is stored in an adjacent Fuel Building or Fuel Handling Building.
- Turbine building. The turbine building houses the turbine generators, condenser, feedwater
   heaters, condensate and feedwater pumps, waste-heat rejection system, pumps, and
   equipment that support those systems.
  - Auxiliary buildings. Auxiliary buildings house support systems (e.g., the ventilation system, emergency core cooling system, laundry facilities, water treatment system, and waste treatment system). An auxiliary building may also contain the emergency diesel generators and, in some PWRs, the diesel fuel storage facility.
- Diesel generator building. Often a separate building houses the emergency diesel
   generators if they are not located in the auxiliary building.

7

8

9

10

- Pump houses. Various pump houses for circulating water, standby service water, or
   makeup water may be onsite.
- Cooling towers. Cooling towers are structures designed to remove excess heat from the condenser without dumping the heat directly into waterbodies (e.g., lakes or rivers). The two principal types of cooling towers are mechanical draft towers and natural draft towers. Most nuclear plants with once-through cooling do not have cooling towers. However, seven facilities with once-through cooling also have cooling towers that are used to reduce the temperature of the water before it is released to the environment.
- Radwaste facilities. Radioactive waste facilities may be contained in an auxiliary building or located in a separate radwaste building.
- Ventilation stack. Many older nuclear power plants, particularly BWRs, have ventilation stacks to discharge gaseous waste effluents and ventilation air directly to the outside.
   These stacks can be 90 m (300 ft) tall or higher and contain monitoring systems to ensure that radioactive gaseous discharges are below fixed release limits.
- Switchyard and transmission lines. Facilities typically contain a large switchyard that connects the site to the regional power distribution system.
- Administrative, training, and security buildings. In most cases, administrative, training, and security buildings are located outside the protected area of the plant.
- Independent spent fuel storage installations. An ISFSI is designed and constructed for the interim storage of spent fuel pending permanent disposal. ISFSIs are used by operating plants to add spent fuel storage capacity beyond that available in spent fuel pools.
- Nuclear power plant facilities are large industrial complexes with land-use requirements generally amounting to 40 to 50 ha (100 to 125 ac) for the reactor containment building,

#### Generic Facility Descriptions and Activities

- 1 auxiliary buildings, cooling system structures, administration and training offices, and other
- 2 facilities (e.g., switchyards, security facilities, and parking lots). Areas disturbed during
- 3 construction of the power plant generally have been returned to prior uses or were ecologically
- 4 restored when construction ended. Site areas range from 34 ha (84 ac) for the San Onofre
- 5 plant in California to 5,700 ha (14,000 ac) for the Clinton plant in Illinois. Almost 60 percent of
- 6 plant sites encompass 200 to 800 ha (500 to 2,000 ac), with 28 site areas ranging from 200 to
- 7 400 ha (500 to 1,000 ac) and an additional 12 sites encompassing 400 to 800 ha (1,000 to
- 8 2,000 ac). Larger land areas are often associated with elaborate man-made closed-cycle
- 9 cooling systems that include cooling lagoons, spray canals, reservoirs, artificial lakes, and buffer
- 10 areas (NRC 2013a).
- Nuclear power plant sites are located in a range of political jurisdictions, including towns,
- townships, service districts, counties, parishes, and states. Typically, the nearest resident lives
- about 0.4 km (0.25 mi) from a nuclear power plant and ISFSI. At more than 50 percent of the
- sites, the population density within a 80-km (50-mi) radius is fewer than 77 persons/km<sup>2</sup>
- 15 (200 persons/mi<sup>2</sup>), and at more than 80 percent of the sites, the density within 80 km (50 mi) is
- 16 fewer than 193 persons/km² (500 persons/mi²). The largest population density is around the
- 17 Indian Point Nuclear Generating Station in upper Westchester County, New York, which has a
- population density within 80 km (50 mi) of more than 825 persons/km<sup>2</sup> (2,138 persons/mi<sup>2</sup>).
- 19 Within the 80-km (50-mi) radius, State, Federal, and Native American lands are present to
- 20 various extents (NRC 2013a).

29

- 21 The nuclear power plant structures that are used for continued storage of spent fuel, namely
- 22 spent fuel pools and at-reactor ISFSIs, are described in more detail in Section 2.1.2 of this draft
- 23 GEIS. Power plant-specific data on spent fuel pools and ISFSIs is provided in Appendix G of
- this draft GEIS. As shown in Appendix G, spent fuel pool licensed capacities at single-unit
- 25 PWR power plants range from 544 assemblies at H.B. Robinson Steam Electric Plant, Unit 2, to
- 26 2,363 assemblies at the Callaway Plant and Wolf Creek Generating Station. At BWR plants,
- 27 spent fuel pool capacities range from 1,803 assemblies at the Brunswick Steam Electric
- 28 Generating plant to 4,608 assemblies at Fermi Unit 2.

#### 2.1.1.2 General Description of Multiple-Unit Nuclear Power Plant Sites

- 30 During continued storage at a multiple-unit site, other onsite reactors may be in different
- 31 stages of their life cycles: under construction; operating; or decommissioning. Subject to
- 32 NRC regulations that ensure independence of safety systems, multiple reactors may share
- 33 systems, structures, and components (e.g., a spent fuel pool). Existing nuclear power
- 34 plants with shared spent fuel pools are summarized in Table 2-1. Dresden Units 2 and 3
- and Comanche Peak Units 1 and 2 do not share a pool, but have two pools in one structure.
- 36 Other common structures at multiple-unit sites include cooling system infrastructure,
- 37 switchyards, and ISFSIs (Sailor et al. 1987).

Generic Facility Descriptions and Activities

 Table 2-1.
 U.S. Pressurized Water Reactors with Shared Spent Fuel Pools

Power Plant <sup>(a)</sup>	Shared Pool Capacity Assemblies (cores)
Braidwood	2,984 (13.5)
Byron	2,984 (13.5)
Calvert Cliffs	1,830 (8.4)
D.C. Cook	3,613 (18.7)
North Anna	1,737 (11.1)
Oconee <sup>(b)</sup>	1,312 (7.4)
Point Beach	1,502 (12.4)
Prairie Island	1,582 (13.1)
Surry Units	1,044 (6.6)
Zion <sup>(c)</sup>	3,012 (15.6)

- (a) Source: Individual plant operating licenses www.nrc.gov.
- (b) Oconee Units 1 and 2 share a pool. Unit 3 has a separate pool.
- (c) Zion Units 1 and 2 were permanently shut down on February 13, 1998.
- 2 As noted in the Decommissioning GEIS (NRC 2002a), licensees that choose to shut down one
- 3 reactor at a multi-reactor site usually choose a decommissioning option that allows the
- 4 shutdown reactor to be placed in a safe, stable condition and maintained in that state until other
- 5 reactors shut down, so that all reactors at a site can be decommissioned simultaneously.<sup>3</sup> In
- 6 these cases, a licensee may opt to store spent fuel in the shutdown reactor's spent fuel pool
- 7 until all reactors undergo decommissioning. Alternatively, the licensee may transfer some or all
- 8 of the spent fuel in the shutdown reactor's spent fuel pool to spent fuel pools for the other
- 9 operating reactors or to an at-reactor or away-from-reactor ISFSI, and begin some
- dismantlement activities in the shutdown reactor's spent fuel pool. As discussed in Chapter 1,
- 11 the NRC assumes that, in compliance with current decommissioning requirements, all of a
- 12 reactor's spent fuel will have been removed from the spent fuel pool within 60 years after the
- 13 end of the reactor's licensed life for operation.

### 2.1.1.3 Reactor and Fuel Technologies

- 15 Several commercial reactor designs have been built and operated in the United States. As
- described below, the generic analysis in this draft GEIS is focused on past, present, and future
- 17 spent fuel types that will be subject to a future NRC licensing action. These fuel types include:
- 18 fuel types that have been used in the past and continue to be stored under an NRC license; fuel
- 19 types that are presently used; and fuel types for which the characteristics are similar to fuel
- used today, are well understood, and may be used in the near future.

September 2013

1

<sup>&</sup>lt;sup>3</sup> See Section 2.2 below for a description of the SAFSTOR option.

Generic Facility Descriptions and Activities

### **Light Water Reactors**

1

- 2 The majority of reactors that have been licensed for commercial operation in the United States.
- 3 including the currently operating nuclear power plants and those under construction, are light
- 4 water reactors. Light water reactors use ordinary water as coolant and a neutron moderator to
- 5 initiate and control the nuclear reaction. The two light water reactor designs in use are PWRs
- 6 and BWRs. There are 69 PWRs and 35 BWRs operating in the United States today.4 This is
- 7 important for the generic analysis of continued storage because these reactors all use similar

**Enrichment**: Enriching uranium

increases the proportion of uranium

atoms that can be "split" by fission to

release energy (usually in the form of

heat) that can be used to produce

electricity.

- 8 fuel, which means that the NRC can generically consider the environmental impacts of
- 9 continuing to store spent fuel after a reactor's licensed life for operation.
- 10 The nuclear fuel typically used in both types of
- 11 reactors is uranium enriched to a concentration of 2
- 12 to 5 percent of the uranium-235 isotope. The fuel is
- 13 in the form of cylindrical uranium dioxide (UO<sub>2</sub>)
- 14 pellets, approximately 1 cm (0.4 in) in diameter and
- 1 to 1.5 cm (0.4 to 0.6 in) in height. The fuel pellets 15
- 16 are stacked and sealed inside a hollow cylindrical
- 17 fuel rod made of zirconium alloy. As described
- 18 further below, a small amount of stainless-steel-clad fuel was used in the past and is still being
- 19 stored under NRC licenses. The fuel rods are approximately 4.3 m (14 ft) long. They are
- 20 bundled into fuel assemblies that generally consist of 15 x 15 or 17 x 17 rods for PWRs and
- 21 8 x 8 or 10 x 10 rods for BWRs. For PWRs, there are typically 150 to 200 fuel assemblies,
- 22 containing between 179 and 264 fuel rods per assembly, loaded into the core when operating.
- 23 For BWRs, there are typically between 370 and 800 fuel assemblies, containing between 91
- 24 and 96 fuel rods per assembly, loaded into the core when operating. The mass of uranium fuel
- 25 in a typical light water reactor core is about 90 MTU, regardless of whether the reactor is a PWR
- 26 or BWR design.
- 27 As shown in Table 2-2, fuel with stainless-steel cladding was used at five plants that are all shut
- 28
- 29
- 30
- 31
- 32 covered by NRC licenses.

down. LaCrosse was the last decommissioning plant to transfer its stainless-clad fuel from its pool into an at-reactor dry storage ISFSI in September 2012 (UxC 2013). Some of the Haddam Neck and San Onofre Unit 1 stainless-clad fuel is stored at the GEH Morris away-from-reactor ISFSI and the remainder is in at-reactor dry storage. The continued storage of this fuel is

<sup>&</sup>lt;sup>4</sup> Crystal River Nuclear Generating Plant, Unit 3, and Kewaunee Power Station, both PWRs, have announced plans to permanently cease operations.

Generic Facility Descriptions and Activities

 Table 2-2.
 Stainless-Steel-Clad Fuel at Decommissioning Plants

Plant	Discharged Stainless-Clad Assemblies <sup>(a)</sup>	Stored at GEH Morris ISFSI <sup>(b)</sup>
Haddam Neck	945 <sup>(c)</sup>	82
Indian Point Unit 1	160	
LaCrosse	333	
San Onofre Unit 1	665	270
Yankee Rowe	76	
Total	2,179	352

Sources:

- (a) EIA 1994.
- (b) NRC 2004a.
- (c) S. Cohen & Associates, Inc. 1998.
- 2 The amount of spent fuel accumulated at a reactor over its licensed life depends on factors such
- 3 as how long the reactor operates each year, the duration of outages, spent fuel burnup, and
- 4 operating lifetime. For purposes of analysis in this draft GEIS, the NRC assumes reactors
- 5 operate with high capacity factors and short outages, which results in the generation of more
- 6 spent fuel.

- 7 Spent fuel burnup describes the extent to which energy has been extracted from nuclear fuel.
- 8 Burnup is the actual energy released per mass of initial fuel in GWd/MTU. Spent fuel is
- 9 considered to have low burnup if the burnup is less than 45 GWd/MTU. At low burnups, about
- 10 one-fourth to one-third of the spent fuel assemblies are removed from the reactor and replaced
- 11 every 12 to 18 months. Therefore, the amount of spent fuel discharged from a light water
- 12 reactor to its spent fuel pool is about 20 MTU per year. After 80 years of reactor operation, this
- 13 amounts to about 1,600 MTU of spent fuel. A reactor could operate for 80 years if the licensee
- requested, and the NRC granted, two 20-year renewals of its initial 40-year operating license.
- 15 Currently, the average discharge burnup for PWRs and BWRs is approximately 48 and
- 16 43 GWd/MTU, respectively (EPRI 2010). By 2020 it is projected that the maximum discharge
- burnups for PWRs and BWRs will be 58 and 48 GWd/MTU, respectively (EPRI 2010). The
- 18 current trend toward extended irradiation cycles and higher fuel enrichments of up to 5 weight
- 19 percent uranium-235 has led to an increase of the burnup range for discharged nuclear fuel
- 20 assemblies in the United States that is expected to exceed 60 GWd/MTU. For plants at which
- 21 higher fuel burnups are authorized, the period between outages may be extended to 24 months
- 22 and the annual discharge of spent fuel reduced to about 15 MTU per year. Should a nuclear
- 23 power plant operate for up to 80 years with high-burnup fuel, it would generate about
- 24 1,200 MTU of spent fuel. For purposes of analysis in this draft GEIS, the NRC relies for
- 25 impact analysis on the larger reactor lifetime amount of spent fuel discharged at low burnups
- 26 (i.e., 1,600 MTU), unless otherwise stated in the description of environmental impacts. This is
- because many of the environmental impacts (e.g., land use, geology and soils, and terrestrial

### Generic Facility Descriptions and Activities

- 1 resources) will depend upon the greater amount of space needed to store the larger amounts of
- 2 spent fuel that would be generated at low burnups. In cases where high-burnup fuel is a
- 3 consideration in the impact determination, which is the case with spent fuel pool fires, this is
- 4 explained in the supporting analysis.

### 5 Mixed Oxide Fuel

- 6 Mixed oxide (MOX) fuel is a type of nuclear reactor fuel that contains plutonium oxide mixed
- 7 with either natural or depleted uranium oxide in ceramic pellet form. Using plutonium reduces
- 8 the amount of enriched uranium needed to produce a controlled reaction in commercial light
- 9 water reactors. MOX fuel was produced and used in the United States prior to the mid-1970s;
- 10 during that time, the United States reprocessed nuclear fuel and recovered plutonium for reuse
- 11 as MOX fuel in light water reactors. MOX fuel was used at Quad Cities, San Onofre, Big Rock
- 12 Point, Dresden Unit 1 and, as recently as 2005–2008, Catawba Unit 1. Catawba Unit 1 used
- 13 four MOX lead test assemblies that were part of a nonproliferation project conducted by the
- 14 National Nuclear Security Administration. Because the MOX fuel is substantially similar to
- existing uranium oxide light water reactor fuel and was, in fact, used in existing light water
- reactors in the United States, it is within the scope of this draft GEIS.
- 17 MOX fuel is not currently being produced in the United States; however, an application is
- 18 pending before the NRC for Shaw AREVA MOX Services (formerly Duke COGEMA Stone &
- 19 Webster) to manufacture MOX fuel at the Mixed Oxide Fuel Fabrication Facility at the Savannah
- 20 River Site in South Carolina as part of the National Nuclear Security Administration's ongoing
- 21 nonproliferation project. The MOX fuel proposed to be manufactured by Shaw AREVA MOX
- 22 Services is a blend of plutonium dioxide, extracted from retired nuclear weapons and other
- sources of surplus plutonium, and depleted uranium dioxide, which is a byproduct of the
- 24 uranium enrichment process. Because the MOX fuel that would be generated at the Mixed
- 25 Oxide Fuel Fabrication Facility is substantially similar to existing light water reactor fuel and is,
- 26 in fact, intended for use in existing light water reactors in the United States, MOX fuel from this
- 27 project is within the scope of this draft GEIS.

### 28 Integral Pressurized Water Reactors

- 29 The NRC is preparing to review a number of integral pressurized water reactor (iPWR) designs
- 30 that are currently under development. An iPWR is a small modular reactor that uses light water
- 31 reactor technology. Current iPWR designs employ light water reactor technology with current
- 32 design fuel and secondary loop steam generators, but also incorporate a number of advanced
- 33 features and characteristics (NRC 2012a). The NRC is currently engaged in preapplication
- activities with several applicants for light water small modular reactors.

Generic Facility Descriptions and Activities

- 1 Because the light water reactor fuel that would be used in iPWR designs is substantially similar
- 2 to existing light water reactor fuel (i.e., zirconium-clad, low-enriched uranium oxide pellets in
- 3 square fuel rod arrays), it is within the scope of this draft GEIS.

### 4 Other Commercial Reactor and Fuel Designs

- 5 In addition to light water reactors, two other reactor technologies are sufficiently well developed
- 6 to be deployed for use as commercial nuclear power plants: the high-temperature gas-cooled
- 7 reactor and the liquid metal fast reactor. As described in more detail below, with the exception
- 8 of high-temperature gas reactor fuel stored in the Fort Saint Vrain ISFSI, spent fuel generated
- 9 by these technologies is not within the scope of the analysis in this draft GEIS because neither
- technology is in commercial use or under development in the United States at this time.

### 11 <u>High-Temperature Gas-Cooled Reactors</u>

- 12 A high-temperature gas-cooled reactor is a type of nuclear fission reactor that typically operates
- 13 at a very high temperature, is graphite-moderated, and uses an inert gas such as helium as its
- primary coolant. Fuel may be loaded in the core in a prismatic or pebble bed design. In the
- 15 United States, there have been two high-temperature gas-cooled reactors built and
- 16 commercially operated: Fort Saint Vrain and Peach Bottom Unit 1. Fort Saint Vrain has been
- 17 decommissioned, and Peach Bottom Unit 1 is in the process of decommissioning. The
- 18 Fort Saint Vrain spent fuel continues to be stored at an NRC-licensed ISFSI in Plattesville.
- 19 Colorado, and is within the scope of this draft GEIS.<sup>5</sup> Peach Bottom Unit 1 fuel is under Federal
- 20 government control at the Idaho National Laboratory and is not within the scope of this draft
- 21 GEIS because it is no longer regulated by the NRC.
- The NRC is participating in preapplication reviews of the DOE's Next Generation Nuclear Plant.
- 23 The Next Generation Nuclear Plant would use nuclear fuel comprised of tristructural-isotropic-
- 24 coated fuel particles contained in either fuel pebbles or prismatic fuel assemblies. The uranium
- 25 oxycarbide kernels in each particle would be encapsulated in successive layers of silicon
- 26 carbide and pyrolitic carbon.
- 27 Because this fuel type has not completed fuel qualification testing, it is not yet a commercially
- 28 viable technology. If this technology should become viable and the NRC is asked to review one
- 29 or more license applications for a high-temperature gas-cooled reactor facility, then the
- 30 environmental impacts of continued storage of spent fuel will be considered in individual
- 31 licensing proceedings unless the NRC updates the GEIS and corresponding rule to include the
- 32 environmental impacts of storing this type of fuel after a reactor's licensed life for operation.

-

<sup>&</sup>lt;sup>5</sup> The NRC renewed the operating license for the Fort St. Vrain ISFSI in May 2011, after completing an environmental assessment and finding of no significant impact (76 FR 30399).

Generic Facility Descriptions and Activities

### 1 Liquid Metal Fast Reactor

- 2 Liquid metal fast reactors use a molten metal (e.g., sodium) as their primary coolant. Fuel for a
- 3 liquid metal fast reactor varies by concept, but typically consists of a mix of uranium and
- 4 zirconium or a mix of uranium, plutonium, and zirconium. In the United States, Enrico Fermi
- 5 Unit 1 was a liquid-sodium-cooled fast reactor that operated between 1963 and 1972. Fermi
- 6 Unit 1 is in the process of decommissioning and all spent fuel has been removed from the site
- 7 and is now the responsibility of the DOE.
- 8 The NRC is engaged in preliminary preapplication discussions with the designers of three liquid
- 9 metal fast reactors—Toshiba Corporation's Super-Safe, Small and Simple design, General
- 10 Electric Hitachi's Power Reactor Innovative Small Module design, and Gen4 Energy's Gen4
- 11 Module design. The fuel types in these designs range from a mix of uranium-zirconium or
- 12 uranium-plutonium-zirconium metal alloys to stainless-steel-clad uranium nitride.
- 13 These fuel types have not completed fuel qualification testing and are not yet commercially
- 14 viable technologies. If these technologies should become viable and the NRC is asked to
- 15 review one or more license applications for a liquid metal fast reactor facility, then the
- 16 environmental impacts of continued storage of spent fuel will be considered in individual
- 17 licensing proceedings unless the NRC updates the GEIS and corresponding rule to include the
- 18 environmental impacts of storing this type of fuel after a reactor's licensed life for operation.

### 19 2.1.2 Onsite Spent Fuel Storage and Handling

- 20 As of the end of 2011, the amount of commercial spent fuel in storage at commercial nuclear
- 21 power plants is an estimated 67,500 MTU. The amount of spent fuel in storage at commercial
- 22 nuclear power plants is expected to increase at a rate of approximately 2,000 MTU per year
- 23 (NRC 2012a).
- 24 Licensees have designed spent fuel pools to temporarily store spent fuel in pools of
- 25 continuously circulating water that cool the spent fuel assemblies and provide shielding from
- 26 radiation. When industry designed the current fleet of operating nuclear power plants, it
- 27 expected that, after a few years, the plant operators would transport spent fuel to one or more
- reprocessing plants. However, as a result of historic decision-making on reprocessing no
- 29 commercial spent fuel reprocessing facilities are currently operating or planned in the
- 30 United States (NRC 2012b).

<sup>6</sup> In furtherance of anti-proliferation policies, the Federal government declared a moratorium on reprocessing spent fuel in 1976. This moratorium was lifted in 1981, but in 1993, President Clinton issued a policy statement that the United States does not encourage civil use of plutonium, including

technologies. Currently, there is no Federal moratorium on reprocessing.

reprocessing. In 2001, President Bush's National Energy Policy encouraged research into reprocessing

Generic Facility Descriptions and Activities

### 2.1.2.1 Spent Fuel Pools

- 2 Spent fuel pools are designed to store and cool spent fuel following its removal from a reactor.
- 3 Spent fuel pools are massive and durable structures constructed from thick, reinforced-concrete
- 4 walls and slabs that vary between 0.7 and 3 m (2 and 10 ft) thick. Typically, spent fuel pools are
- at least 12 m (40 ft) deep, allowing the spent fuel to be covered by at least 6 m (20 ft) of water,
- 6 which provides adequate shielding from the radiation for anyone near the pool. All spent fuel
- 7 pools currently in operation are lined with stainless-steel liners that vary in thickness from 6 to
- 8 13 mm (0.25 to 0.5 in.). Further, all spent fuel pools have either a leak-detection system or
- 9 administrative controls to monitor the spent fuel pool liner (NRC 2012a). Typically, leak-
- 10 detection systems are made up of several individually monitored channels or are designed so
- 11 that leaked water empties into monitored drains. Leaked water is directed to a sump, liquid
- 12 radioactive waste treatment system, or other cleanup or collection system.
- 13 Reactor designers originally anticipated that spent fuel would be stored for less than 1 year
- before being shipped to a reprocessing plant for separation of the fissile isotopes. For this
- 15 reason, currently operating reactors originally had storage capacity for one full core plus one or
- two additional discharged batches of spent fuel. When the United States abandoned spent fuel
- 17 reprocessing and spent fuel pools began to fill up, licensees expanded fuel storage capacity by
- 18 replacing the original storage racks with higher density fuel racks. Licensees achieved the
- 19 higher density by taking into account in their safety assessments the neutron-absorbing
- 20 characteristics of the stainless-steel structure of the storage racks and incorporating plates or
- 21 sheets containing a neutron absorber material for reactivity control (EPRI 1988). As a result, a
- 22 typical spent fuel pool at a light water reactor now holds the equivalent of about six reactor core
- 23 loads, or about 700 MTU (see Appendix G).
- 24 On this basis, the NRC has adopted as its reference spent fuel pool, one that has 700 MTU
- 25 storage capacity that reaches its licensed capacity limit in about 35 years into licensed life for
- operation of a reactor. At that point, some of the spent fuel would need to be removed from the
- 27 spent fuel pool and transferred to a dry cask storage system at either an at-reactor or away-
- 28 from-reactor ISFSI.
- 29 Two events have resulted in changes to NRC requirements for physical security and the safe
- operation of spent fuel pools. The first was the terrorist attacks on September 11, 2001. The
- 31 NRC ordered all operating nuclear power plants to immediately implement compensatory
- 32 security measures. In addition, the NRC issued orders to decommissioning reactor licensees
- 33 that imposed additional security measures associated with access authorization, fitness for duty,
- 34 and behavior observation. In 2009, the NRC completed a rulemaking that codified generally
- 35 applicable security requirements for operating power plants (74 FR 13926).
- 36 Second, in response to the March 11, 2011 severe earthquake and subsequent tsunami that
- 37 resulted in extensive damage to the six nuclear power reactors at Japan's Fukushima Dai-ichi


#### Generic Facility Descriptions and Activities

- 1 site, the NRC established a task force of senior agency experts (Near-Term Task Force). On
- 2 July 12, 2011, the Near-Term Task Force issued its report, which concluded that there was no
- 3 imminent risk from continued operation and licensing activities (NRC 2011a). Based on its
- 4 analysis, the Near-Term Task Force made 12 overarching recommendations for changes to
- 5 ensure the continued safety of U.S. nuclear power plants.
- 6 Several of these recommendations addressed spent fuel pool integrity and assurance of
- 7 adequate makeup water in the event of a serious accident. In response to the Near-Term Task
- 8 Force's recommendations, the NRC issued multiple orders and a request for information to all of
- 9 its nuclear power plant licensees on March 12, 2012. The orders addressed: (1) mitigating
- strategies for beyond-design basis external events; and (2) reliable spent fuel pool
- instrumentation. In addition, the NRC issued a formal request for information to all licensees to
- 12 assist the agency in reevaluating seismic and flooding hazards at operating reactor sites and
- determining whether appropriate staffing and communication can be relied upon to coordinate
- 14 event response during a prolonged station blackout event, as was experienced at Fukushima
- 15 Dai-ichi. The NRC will use the information collected to determine whether to update the design
- basis and systems, structures, and components important to safety, including spent fuel pools.
- 17 However, because the NRC has not yet received responses to the request for information and
- has not decided whether any license needs to be modified, suspended, or revoked, for
- 19 purposes of analysis in this draft GEIS, the NRC assumes that the existing regulatory
- 20 framework remains unchanged.

### 21 2.1.2.2 At-Reactor Independent Spent Fuel Storage Installations

- 22 Spent fuel pools, as discussed above, have limited capacity to store a reactor's spent fuel. As
- 23 noted, the NRC has adopted a reference pool of 700 MTU storage capacity that reaches its
- 24 licensed capacity limit about 35 years into licensed life for operation of a reactor. At that point,
- 25 the licensee needs a dry cask storage system to store older fuel that has cooled sufficiently and
- can be removed safely from the pool. These dry cask storage systems are located in ISFSIs at
- 27 reactor sites and are licensed by the NRC. Dry cask storage shields people and the
- 28 environment from radiation and keeps the spent fuel dry and nonreactive (NRC 2012a).
- 29 There are many different dry cask storage systems, but most fall into two main categories based
- on how they are loaded. The first is the bare fuel, or direct-load, casks, in which spent fuel is
- 31 loaded directly into a basket that is integrated into the cask. Bare fuel casks, which tend to be
- 32 all metal construction, are generally bolted closed. The second is a canister-based system in
- 33 which spent fuel is loaded into a basket inside a cylinder called a canister. The canister is
- 34 usually loaded while inside a transfer cask, then welded and transferred vertically into either a
- 35 concrete or metal storage overpack or horizontally into a concrete storage module
- 36 (e.g., NUHOMS) (DOE 2012a). Typical dry cask storage systems are shown in Figure 2-1.

### Generic Facility Descriptions and Activities



At some nuclear reactors across the country, spent fuel is kept on site, typically above ground, in systems basically similar to the ones shown here. Once the spent fuel has sufficiently cooled, it is loaded into special canisters that are designed to hold nuclear fuel assemblies (shown left). Water and air are removed. The canister is filled with inert gas, welded shut and rigorously tested for leaks. The dry casks are then loaded onto concrete pads. Some systems store fuel vertically (bottom left) and some are oriented horizontally (bottom right).



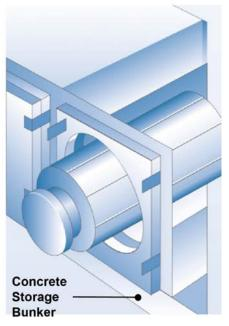


Figure 2-1. Dry Storage of Spent Fuel (Source: NRC 2012a)

1 2

- 1 Dry cask storage systems are licensed by the NRC for storage only or for storage and
- 2 transportation. Storage-only casks are not certified for transportation under 10 CFR Part 71,
- 3 "Packaging and Transportation of Radioactive Material." Casks and canisters licensed for both
- 4 storage and transportation are generally referred to as dual-purpose casks and dual-purpose
- 5 canisters. Some vendors refer to their dual-purpose casks or canisters as "multipurpose"
- 6 canisters, which implies that it would be suitable for storage, transportation, and disposal.
- 7 However, in the absence of a repository program, there are no specifications for disposal
- 8 canisters and, therefore, no dual-purpose casks or canisters have been certified as
- 9 multipurpose (DOE 2012a).
- 10 There are 69 ISFSIs licensed to operate in 34 states. As of the beginning of 2012, ISFSIs were
- storing spent fuel in over 1,700 loaded dry casks. Of the currently licensed ISFSIs, 54 are
- operating under general licenses and 15 have specific licenses (NRC 2013b). Figure 2-2 shows
- the locations of U.S. ISFSIs. Information on ISFSIs is presented in Appendix G of this draft
- 14 GEIS.
- 15 NRC authorizes construction and operation of ISFSIs by general and specific licenses. A
- 16 general license is created by regulation and confers the right upon the general licensee to
- 17 proceed with the licensed activity without further review or approval by the NRC. A specific
- 18 license, by contrast, requires an application to perform the licensed activity and NRC review and
- 19 approval by granting the license.
- 20 As these concepts apply to ISFSIs, every nuclear power reactor licensee holds a general
- 21 license, by virtue of 10 CFR Part 72, Subpart K, which authorizes storage of spent fuel in casks
- 22 whose design has been approved by the NRC. Licensees must evaluate the safety of using the
- 23 approved casks at the ISFSI for site-specific conditions, including man-made and natural
- 24 hazards, and must conform to all requirements under Subpart K for use of the approved design.
- 25 In addition, licensees must review their programs for operating the reactor (e.g., physical
- 26 security, radiation protection, or emergency planning) to determine if those programs are
- 27 affected by use of the casks and, if so, to seek approval from the NRC for any necessary
- 28 changes to those programs.
- 29 Further, a reactor licensee can seek a specific license to construct and operate an ISFSI, which
- 30 requires NRC's review of the safety, environmental, and physical security aspects of the
- 31 proposed facility and the licensee's financial qualifications. If the NRC concludes the proposed
- 32 ISFSI meets licensing criteria, the NRC grants the specific license. This license contains
- various conditions (e.g., leak testing and monitoring) and specifies the quantity and type of
- 34 material the licensee is authorized to store at the site. A specific license runs for a term of up to
- 35 40 years and may be renewed in accordance with all applicable requirements without limit for an
- 36 additional 40 years (NRC 2012a).

Generic Facility Descriptions and Activities

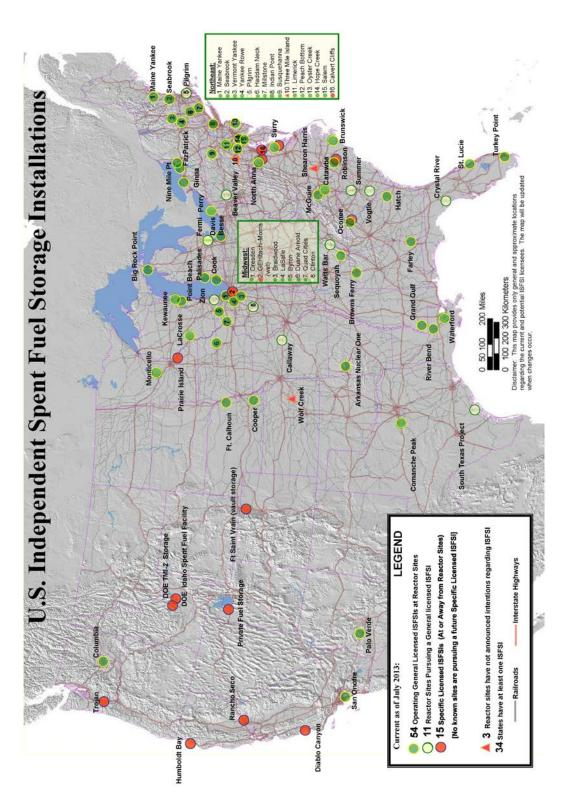


Figure 2-2. Licensed/Operating ISFSIs by State (Source: NRC 2013b)

September 2013 2-15 Draft NUREG-2157

- 1 As described in more detail in Section 2.2.1, nuclear power plant licensees will undertake major
- 2 decommissioning activities during the 60 years following permanent cessation of reactor
- 3 operations. During major decommissioning activities, the licensees will transfer spent fuel from
- 4 spent fuel pools to either an at-reactor or away-from-reactor ISFSI. When the at-reactor ISFSI
- 5 is the only spent fuel storage structure left onsite, the facility is referred to as an "ISFSI-only
- 6 site." Existing ISFSI-only sites include Big Rock Point, Haddam Neck, Fort St. Vrain, Maine
- 7 Yankee, Rancho Seco, Trojan, and Yankee Rowe.
- 8 The NRC requires licensees to develop spent fuel management plans that include specific
- 9 consideration of a plan for removal of spent fuel stored under a general license, and spent fuel
- management before decommissioning systems and components needed for moving, unloading,
- and shipping spent fuel (10 CFR 50.54(bb) and 72.218).<sup>7</sup>
- 12 Following the terrorist attacks on September 11, 2001, the NRC issued Orders to ISFSI
- 13 licensees to require certain compensatory measures. For example, on May 23, 2002, the NRC
- issued an Order to the GEH Morris wet storage ISFSI (NRC 2002b). On October 16, 2002, the
- 15 NRC also issued Orders to specifically licensed and generally-licensed dry storage ISFSIs
- 16 (including those with near-term plans to store spent fuel in an ISFSI under a general license).
- 17 These Orders apply to prospective licensees. The details of these Orders are withheld from the
- 18 public for security reasons.
- 19 In addition to NRC licensing requirements, licensees may also be subject to individual State
- 20 requirements. For example, the State of Minnesota Public Utilities Commission requires an
- 21 applicant to receive a "certificate of need" prior to constructing an ISFSI.
- 22 Example of At-Reactor ISFSIs
- 23 Dry cask storage systems in use in the United States are summarized in Appendix G. Two
- 24 common systems are described below.
- 25 A common vertical dry cask storage system currently in use in at-reactor ISFSIs is Holtec
- 26 International's HI-STORM 100. The HI-STORM cylindrical overpack is stored on an ISFSI pad
- 27 with its longitudinal axis in a vertical orientation. For example, its MPC-32 multipurpose canister
- 28 can hold up to 32 PWR fuel assemblies. Canisters are also available for BWR spent fuel. As a
- 29 result, dry storage of the entire 1,600 MTU of spent fuel generated by a typical reactor,
- 30 assuming all spent fuel is eventually transferred from the spent fuel pool, would require about
- 31 100 casks. Each storage cask is about 3.4 m (11 ft) wide and 6.1 m (20 ft) tall. The layout of
- 32 casks on an ISFSI pad is guided by operational considerations at each site. However, a
- 33 nominal layout involves casks separated by about 4.5 m (15 ft). Therefore, a typical ISFSI pad

<sup>&</sup>lt;sup>7</sup> The regulations reference "irradiated-fuel-management plans." For the purposes of this discussion there is no difference between irradiated fuel and spent fuel.

Generic Facility Descriptions and Activities

- 1 with 100 casks located inside a protected area common to the power plant, and arranged as
- 2 10 rows of 10 casks each, would cover about  $46 \times 46$  m (150  $\times$  150 ft). Therefore, the total area
- 3 of the ISFSI pad would be about 0.2 ha (0.5 ac) (Holtec 2000). For purposes of analysis in this
- 4 draft GEIS, the NRC assumes that an ISFSI of sufficient size to hold all spent fuel generated
- 5 during licensed life for operation is constructed during the reactor's licensed life for operation.
- 6 A common horizontal dry cask storage system currently in use in at-reactor ISFSIs is available
- 7 from Transnuclear, Inc., a wholly-owned subsidiary of AREVA North America. The NUHOMS
- 8 horizontal cask system uses dry shielded canisters that are placed in concrete horizontal
- 9 storage modules (HSMs). Among the NRC-approved canister designs is the NUHOMS-61BT
- 10 dry shielded canister. This canister can hold 61 BWR fuel assemblies. Canisters are also
- 11 available for PWR spent fuel. For a BWR, the HSM is about 6.0 m (20 ft) long, 4.6 m (15 ft)
- high and 2.9 m (9.7 ft) wide. As a result, dry storage of 1,600 MTU of spent fuel generated by a
- 13 generic BWR, assuming all spent fuel is eventually transferred from the spent fuel pool to an
- 14 at-reactor ISFSI, would require about 150 HSMs. If HSMs were installed in rows and placed
- back-to-back in 2 x 10 arrays, an ISFSI with 150 HSMs would require about 7 double module
- rows and a single module row of 10 HSMs. Allowing for a 6-m- (20-ft-) wide concrete approach
- 17 slab on the entrance side of each HSM, a 150 HSM ISFSI site would be about 60 m (200 ft)
- wide and 220 m (720 ft) long. Therefore, the total area of the horizontal ISFSI, including the
- 19 protected area, would be about 1.3 ha (3.6 ac).

### 20 2.1.3 Away-from-Reactor ISFSIs

- 21 Existing away-from-reactor ISFSIs include the GEH Morris wet storage facility in Morris, Illinois
- 22 and the DOE's Three Mile Island, Unit 2 Fuel Debris ISFSI at the Idaho National Engineering
- 23 Laboratory. Further, the NRC has issued a license to Private Fuel Storage, LLC (PFS) for an
- 24 away-from-reactor ISFSI, which would have been located on the reservation of the Skull Valley
- 25 Band of Goshute Indians (NRC 2004b).
- 26 A future away-from-reactor ISFSI could accept spent fuel from one or more nuclear power
- 27 plants. For purposes of this draft GEIS, the NRC assumes that the industry could develop an
- 28 away-from-reactor ISFSI that would store up to 40,000 MTU of spent fuel from various nuclear
- 29 power plant sites using existing technologies. Spent fuel would be moved from operating or
- 30 decommissioning reactor sites, or ISFSI-only sites, to an away-from-reactor ISFSI or ISFSIs,
- and then from the away-from-reactor ISFSI to one or more permanent repositories. Aside from
- 32 the existing GEH Morris wet storage facility, the NRC assumes that, in the future, a portion of
- 33 the industry's spent fuel would be stored in one or more dry cask storage systems at an away-
- 34 from-reactor ISFSI.
- 35 In 2006, the NRC granted a license to PFS, to construct and operate an away-from-reactor
- 36 ISFSI in Skull Valley, Utah. PFS, a consortium of eight nuclear power utilities, proposed to
- 37 construct the site on the reservation of the Skull Valley Band of Goshute Indians, about 80 km

#### Generic Facility Descriptions and Activities

- 1 (50 mi) southwest of Salt Lake City, Utah. The private fuel storage facility was intended for
- 2 temporary aboveground storage, using the Holtec HI-STORM dual-purpose canister-based cask
- 3 system, of up to 40,000 MTU of spent fuel from U.S. commercial nuclear power plants. PFS
- 4 proposed to build the ISFSI on a 330-ha (820-ac) site leased from the Skull Valley Band of
- 5 Goshute Indians. The site would be located in the northwest corner of the reservation
- 6 approximately 6 km (3.5 mi) from the Skull Valley Band's village. The proposed PFS ISFSI has
- 7 not been constructed. On December 20, 2012, PFS submitted a request to the NRC to
- 8 terminate its license (PFS 2012). Despite no immediate plans to construct the PFS facility,
- 9 issuance of the PFS license supports the assumption in this GEIS that an away-from-reactor
- 10 ISFSI is technically feasible and that the NRC can license an away-from-reactor storage facility.
- 11 Thus, the NRC's analysis of construction, operation, and decommissioning activities and
- impacts for an away-from-reactor ISFSI in NUREG-1714 are reflected in this draft GEIS
- 13 (NRC 2001).

28

29

30

31

32

### 14 Consolidated Storage

- On January 29, 2010, the President of the United States directed the Secretary of Energy to
- 16 establish a "Blue Ribbon Commission on America's Nuclear Future." The Blue Ribbon
- 17 Commission was tasked with conducting a comprehensive review of policies for managing the
- 18 back end of the nuclear fuel cycle and recommending a new strategy. The Blue Ribbon
- 19 Commission issued its findings and conclusions in January 2012. Among the findings and
- 20 conclusions related to continued storage of spent fuel was a strategy for prompt efforts to
- 21 develop one or more consolidated storage facilities.
- 22 In January 2013, DOE published its response to the Blue Ribbon Commission
- 23 recommendations titled, "Strategy for the Management and Disposal of Used Nuclear Fuel and
- 24 High-Level Radioactive Waste" (DOE 2013). This strategy implements a program over the next
- 25 10 years that, with congressional authorization, will:
- site, design, construct, license, and begin operation of a pilot interim storage facility by 2021 with an initial focus on accepting spent fuel from shutdown reactor sites
  - advance toward the siting and licensing of a larger interim storage facility to be available by 2025 with sufficient capacity to provide flexibility in the waste-management system and allow for acceptance of enough spent fuel to reduce expected government liabilities
  - make demonstrable progress on the siting and characterization of repository sites to facilitate the availability of a geologic repository by 2048
- 33 The Federal government's support for interim storage supports the NRC's decision to consider
- 34 this type of facility as one of the reasonably foreseeable interim solutions for spent fuel storage
- 35 pending ultimate disposal at a repository.

Draft NUREG-2157 2-18 September 2013

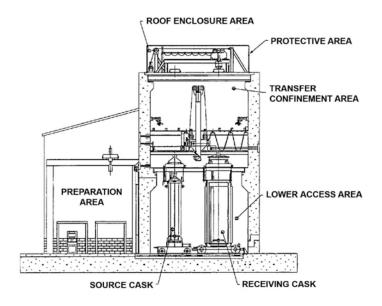
Generic Facility Descriptions and Activities

### 1 2.1.4 Dry Transfer System

- 2 Although there are no dry transfer systems (DTSs) at U.S. nuclear power plant sites today, the
- 3 potential need for a DTS, or facility with equivalent capability, to enable retrieval of spent fuel
- 4 from ISFSIs for inspection or repackaging will increase as the duration and quantity of fuel in dry
- 5 storage increases. A DTS would enhance management of spent fuel inspection and
- 6 repackaging at all ISFSI sites and provide additional flexibility at all dry storage sites by enabling
- 7 repackaging without the need to return the spent fuel to a pool. A DTS would also help reduce
- 8 risks associated with unplanned events or unforeseen conditions and facilitate storage
- 9 reconfiguration to meet future storage, transport, or disposal requirements (Carlsen 2012).
- 10 Several DTS designs and related concepts have been put forward over the past few decades.
- 11 Among these designs is a design developed by Transnuclear, Inc. in the early 1990s under a
- 12 cooperative agreement between the DOE and the Electric Power Research Institute (EPRI).
- 13 Although the conceptual design was based on transferring spent fuel from a 30-ton 4-assembly
- source cask to a 125-ton receiving cask, the DTS could be adapted to be suitable for any two
- 15 casks (Carlsen 2012).
- 16 On September 30, 1996, the DOE submitted to the NRC for review a topical safety analysis
- 17 report on the Transnuclear-EPRI DTS design (DOE 1996). In November 2000, the NRC issued
- an assessment report in which it found the DTS concept has merit. The DOE, however, did not
- 19 request a license for the DTS (NRC 2000a).
- 20 The reference DTS considered in this draft GEIS is a two-level concrete and steel structure with
- 21 an attached single-level weather-resistant preengineered steel building. The concrete and steel
- 22 structure provides both confinement and shielding during fuel-transfer operations. The DTS
- 23 was designed to enable loading of one receiving cask in ten 24-hour days and unloading one
- 24 source cask in one 24-hour day.
- 25 The key facility parameters and characteristics described in the September 30, 1996 topical
- 26 safety analysis report are summarized below.
- 27 The reference DTS is a reinforced-concrete rectangular box structure with internal floor
- 28 dimensions of about 8 x 5.5 m (26 x 18 ft) and about 14 m (47 ft) tall. The system also includes
- 29 an attached, prefabricated, aluminum Butler-type building referred to as the preparation area
- 30 with dimensions of about 11.6 x 7.6 m (38  $\times$  25 ft) wide and 11.6 m (38 ft) tall. The basemat for
- 31 the facility measures  $14.9 \times 21.9$  m ( $49 \times 72$  ft), and the security zone would be about
- 32  $76 \times 91 \text{ m} (250 \times 300 \text{ ft}) \text{ (i.e., less than 0.7 ha [2 ac])}.$
- 33 As shown in Figure 2-3, the preparation area is located at ground level of the DTS. The lower
- 34 access area is next to the preparation area and directly below the transfer confinement area.
- 35 The lower access area provides shielding, confinement, and positioning for the open source and

### Generic Facility Descriptions and Activities

- 1 receiving casks during spent fuel transfers. An 18- to 23-cm (7- to 9-in.)-thick steel sliding door
- 2 separates the lower access area from the preparation area. The transfer confinement area is
- 3 the upper level of the DTS, directly above the lower access area. The transfer confinement
- 4 area provides the physical confinement boundary and radiation shielding between spent fuel
- 5 and the environment.



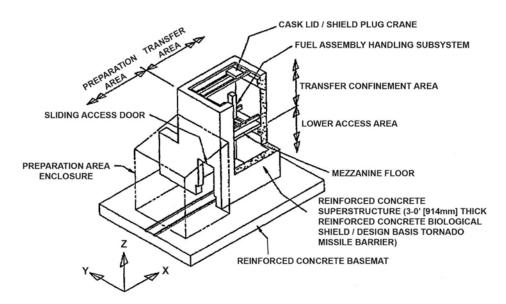


Figure 2-3. Conceptual Sketches of a Dry Transfer System (DOE 1996)

- 1 Transnuclear-EPRI found that radioactive waste generation could not be readily quantified, as it
- 2 depends strongly on reactor-specific conditions, primarily the crud levels on the fuel assemblies.
- 3 Table 6.1-1 of the topical safety analysis report showed the expected waste sources, including
- 4 decontamination wastes, spalled material in a crud catcher, and prefilters and high-efficiency
- 5 particulate air filters used in the heating ventilation and air conditioning system. Others wastes
- 6 considered included mechanical lubricants and precipitation runoff. The DTS does not rely on
- 7 water-supply lines. Water is brought to the facility in bottles and used for general purpose
- 8 cleaning only.
- 9 The reference DTS, if licensed, would have operated under the radiological protection
- 10 requirements of 10 CFR Part 20, "Standards for Protection Against Radiation." Occupational
- doses for various tasks performed in the DTS are provided in Table 7.4-1 of the topical safety
- 12 analysis report (DOE 1996). Total estimated occupational doses from loading a single cask are
- 13 about 0.5 person-rem.
- 14 Maximum offsite doses reported in Table 7.6-1 of the topical safety analysis report were
- estimated to range from 44 mrem per year at 100 m to 2 mrem per year at 500 m.
- 16 As with other facilities licensed under 10 CFR Part 72, the design events identified in
- 17 ANSI/ANS 57.9 (ANSI/ANS 1992) form the basis for the accident analyses performed for the
- 18 DTS. The bounding accident results for a distance of 100 m are a stuck fuel assembly
- 19 (47 mrem) and a loss-of-confinement barrier (721 mrem).
- 20 This draft GEIS considers the environmental impacts of constructing a reference DTS to provide
- 21 a complete picture of the environmental impacts of continued storage. This draft GEIS does not
- 22 license or approve construction or operation of a DTS. A separate licensing action would be
- 23 necessary before a licensee may construct and operate a site-specific DTS.
- 24 For the purposes of analysis in this draft GEIS, the NRC relies primarily on the facility
- 25 description of the Transnuclear-EPRI DTS described above. However, for some impact
- 26 assessments in this draft GEIS, the NRC has drawn from to the "Environmental Impact
- 27 Statement for the Proposed Idaho Spent Fuel Facility at the Idaho National Engineering and
- 28 Environmental Laboratory in Butte County, Idaho" (NRC 2004b). The NRC licensed the Idaho
- 29 Spent Fuel Facility in November 2004, but DOE has not constructed the facility. However, the
- 30 proposed facility has the capability to handle bare spent fuel for the purposes of repackaging
- and storing spent fuel from Peach Bottom Unit 1, the Shippingport Atomic Power Station; and
- 32 various training, research, and isotope reactors built by General Atomics. Because the Idaho
- 33 Spent Fuel Facility, like the DTS, includes design features that allow bare fuel-handling
- 34 operations to repackage spent fuel from DOE transfer casks to new storage containers, the
- 35 NRC has concluded that some environmental impacts of the facility would be comparable to
- 36 those of a DTS.

Generic Facility Descriptions and Activities

## 1 2.2 Generic Activity Descriptions

- 2 As described in Chapter 1, this draft GEIS analyzes environmental impacts of the continued
- 3 storage of spent fuel in terms of three timeframes: short-term, long-term, and indefinite storage.
- 4 As described below, the activities at spent fuel storage facilities during the short-term timeframe
- 5 coincide with nuclear power plant decommissioning activities. By the beginning of the long-term
- 6 timeframe, reactor licensees will have removed all spent fuel from the spent fuel pool and
- 7 decommissioned all remaining nuclear power plant structures. At that point, all spent fuel will be
- 8 stored in either an at-reactor or away-from-reactor ISFSI. During the long-term storage
- 9 timeframe, the NRC has conservatively assumed for the purpose of analysis in this draft GEIS,
- 10 that the need will arise for the transfer of spent fuel assemblies from aged dry cask storage
- 11 systems to newer systems of the same or newer design. In addition, the NRC assumes that
- storage pads and modules would need to be replaced periodically.

### 13 2.2.1 Short-Term Storage Activities

- 14 As depicted in the generic timeline in Figure 2-4, after about 35 years of operation at low fuel
- burnups, or about 46 years of high-burnup operation, the spent fuel pool at a typical reactor
- 16 reaches capacity and spent fuel must be removed from the pool to ensure full core offload
- 17 capability. The inventory of spent fuel that exceeds spent fuel pool capacity may be transferred
- 18 to dry cask storage at an at-reactor or away-from-reactor ISFSI. This draft GEIS focuses on the
- 19 activities and impacts associated with continued storage in a spent fuel pool and dry cask. This
- section explains the activities that occur during short-term storage:
- decommissioning of the plant systems, structures, and components not required for continued storage of spent fuel
- routine maintenance of the pool and ISFSI
- transfer of spent fuel from the pool to the at-reactor or away-from-reactor ISFSI

### 25 2.2.1.1 Decommissioning Activities during Short-Term Storage

- A number of activities occur after a reactor licensee declares permanent cessation of operations.
- 27 These activities are divided into three phases: (1) initial activities; (2) major decommissioning
- 28 and storage activities; and (3) license-termination activities. The initial activities include the
- 29 licensee's certification to the NRC within 30 days of the decision or requirement to permanently
- 30 cease operations. This is followed by certification of permanent fuel removal from the reactor.
- 31 Within 2 years of permanent shutdown, the licensee is required to submit to the NRC a post-
- 32 shutdown decommissioning activities report that includes a description of planned
- 33 decommissioning activities along with a schedule, an estimate of expected costs, and a
- 34 discussion that provides the reasons for concluding that previously issued environmental impact
- 35 statements bound the site-specific decommissioning activities (NRC 2000b).

Generic Facility Descriptions and Activities

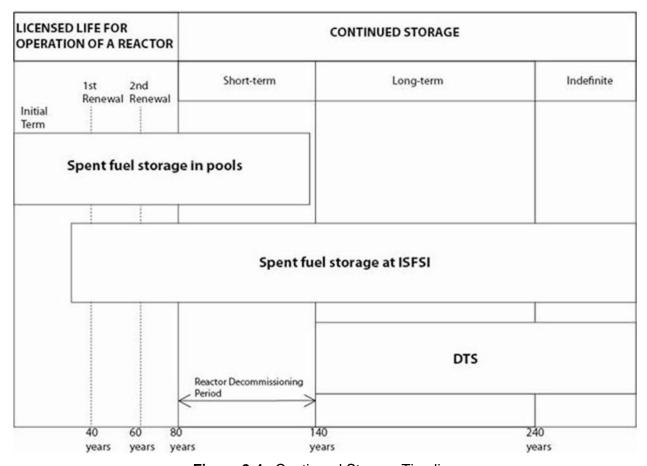


Figure 2-4. Continued Storage Timeline

Licensees may choose from three decommissioning options: DECON, SAFSTOR, and ENTOMB:

 DECON: The equipment, structures, and portions of the facility and site that contain radioactive contaminants are promptly removed or decontaminated to a level that permits termination of the license shortly after cessation of operations.

SAFSTOR: The facility is placed in a safe, stable condition and maintained in that state (safe storage) until it is subsequently decontaminated and dismantled to levels that permit license termination. The implementation of SAFSTOR includes those activities necessary for the final decontamination and dismantlement of the facility. During SAFSTOR, a facility is left intact, but the fuel has been removed from the reactor vessel and radioactive liquids have been drained from systems and components and then processed. Radioactive decay

September 2013 2-23 Draft NUREG–2157

### Generic Facility Descriptions and Activities

1 2 3	and radioactive material that must be disposed of during decontamination and dismantlement.
4 5 6 7 8	ENTOMB: Radioactive structures, systems, and components are encased in a structurally long-lived substance, such as concrete. The entombed structure is appropriately maintained, and continued surveillance is carried out until the radioactivity decays to a level that permits termination of the license <sup>8</sup> (NRC 2000b).
9 10 11 12 13 14 15 16	The choice of decommissioning option is left to the licensee, but decommissioning must conform to the NRC's regulations. This choice is communicated to the NRC and the public in the post-shutdown decommissioning activities report. In addition, the licensee may choose to combine the DECON and SAFSTOR options. For example, after power operations cease at a facility, a licensee could use a short storage period for planning purposes, followed by removal of large components (such as the steam generators, pressurizer, and reactor vessel internals), place the facility in storage for 30 years, and eventually finish the decontamination and dismantlement process (NRC 2000b).
17 18 19 20 21 22	Although the selection of the decommissioning option is up to the licensee, the NRC requires the licensee to reevaluate its selection if the option (1) could not be completed as described, (2) could not be completed within 60 years of the permanent cessation of plant operations, (3) included activities that would endanger the health and safety of the public by being outside of the NRC's health and safety regulations, or (4) would result in a significant impact to the environment (NRC 2000b).
23 24 25 26 27 28 29 30 31	In accordance with the license-termination requirements for power reactors in 10 CFR 50.82(a)(3) and 52.110(c), decommissioning will be completed within 60 years of permanent cessation of operations. Completion of decommissioning beyond 60 years will be approved by the Commission only when necessary to protect public health and safety. Factors that will be considered by the Commission include unavailability of waste disposal capacity and other site-specific factors, including the presence of other nuclear facilities at the site. Given this regulatory framework, it may be reasonably assumed that each nuclear power plant, including its onsite spent fuel pool, will be decommissioned within 60 years of permanent cessation of operations (NRC 2000b).
32 33 34	Licensees may begin major decommissioning activities 90 days after the NRC has received the post-shutdown decommissioning activities report. "Major decommissioning activity" is defined in 10 CFR 50.2 and means, for a nuclear power reactor facility, any activity that results in

<sup>8</sup> Because most power reactors will have radionuclides in concentrations exceeding the limits for unrestricted use even after 100 years, this option will generally not be feasible (NRC 2000b).

Generic Facility Descriptions and Activities

- 1 permanent removal of major radioactive components, permanently modifies the structure of the
- 2 containment, or results in dismantling components for shipment containing greater than class C
- 3 waste in accordance with 10 CFR 61.55 (NRC 2000b). Finally, once decommissioning is
- 4 completed, and any spent fuel stored by the licensee is removed from the site, a licensee may
- 5 apply to the NRC to terminate its Part 50 license. A licensee is required to submit to the NRC a
- 6 license-termination plan as a supplement to its Final Safety Analysis Report at least 2 years
- 7 prior to the expected termination of the license as scheduled in the post-shutdown
- 8 decommissioning activities report (NRC 2000b).

### 2.2.1.2 Activities in Spent Fuel Pools

- 10 Spent fuel pools are cooled by continuously circulating water that cools the spent fuel
- 11 assemblies and provides shielding from radiation. During the short-term storage timeframe, the
- 12 pools will be used to store fuel until a licensee decides to remove the spent fuel as part of
- 13 implementing either the SAFSTOR or DECON decommissioning option. Beyond the
- 14 decommissioning period, the NRC assumes that all of the spent fuel has been transferred to a
- dry cask storage system in an at-reactor or away-from-reactor ISFSI, as no other option
- 16 currently exists.

- 17 During the short-term storage timeframe, spent fuel in the pool continues to generate decay
- heat from radioactive decay. The rate at which the decay heat is generated decreases the
- 19 longer the reactor has been shut down. Storing the spent fuel in a pool of water provides an
- 20 adequate heat sink for the removal of heat from the irradiated fuel. In addition, the fuel is
- 21 located under water so that the radiation emanating from the fuel is shielded by the water, thus
- significantly limiting workers' exposure to radiation. After the spent fuel has cooled adequately,
- 23 it can be removed from the pool and stored in an ISFSI in air-cooled dry casks. At the earliest,
- 24 such as for low-burnup spent fuel, transfer of spent fuel to an ISFSI occurs after the fuel has
- cooled for 5 years (NRC 2002a). Minimum cooling times for high-burnup fuel vary with burnup
- and initial uranium enrichment for different dry cask storage systems, ranging from 5 to
- 27 >20 years.
- 28 Spent fuel pools are cooled by spent fuel pool cooling systems, which typically consist of pumps
- 29 to circulate cooling water through the system, a purification system of filters and a
- demineralizer, and a heat exchanger (which transfers the heat from the spent fuel pool cooling
- 31 system to the service-water system or its equivalent). The operation of the purification system
- 32 generates some liquid low-level radioactive waste and some solid low-level radioactive waste in
- 33 the form of demineralizer resins. Some licensees opt to modify the existing spent fuel pool
- 34 support systems by installing self-contained spent fuel pool cooling and cleanup systems and
- 35 monitoring, controls and electrical power. These modifications effectively isolate the spent fuel

<sup>&</sup>lt;sup>9</sup> A licensee may terminate its Part 50 license earlier if the remaining spent fuel is stored under a specific license issued under 10 CFR Part 72.

#### Generic Facility Descriptions and Activities

- 1 pool from the remainder of plant structures, systems and components, thereby creating a "spent
- 2 fuel pool island." This approach allows decommissioning to begin on the remainder of the plant
- 3 while the spent fuel is safely stored (EPRI 2005). As described in Chapter 4 of this draft GEIS,
- 4 the operation of a new self-contained system would be bounded by the impacts of operating the
- 5 existing cooling system, which are also described in Chapter 4. The environmental impacts of
- 6 constructing a new spent fuel pool cooling system, which facilitates decommissioning activities,
- 7 is addressed in Chapter 6 of this draft GEIS.
- 8 For plants that enter SAFSTOR, the spent fuel pool will continue to be subject to preventative
- 9 and corrective maintenance, including maintenance of the structure, its security systems,
- 10 radiation protection and environmental monitoring programs, and processing of radioactive
- 11 waste that may be generated.
- 12 For purposes of analysis in this draft GEIS, the NRC assumes timely decommissioning of the
- 13 reactor in accordance with requirements in 10 CFR 50.82 and 52.110(c). As a result, all spent
- 14 fuel in storage in the spent fuel pool is assumed to be transported to a repository, if it is
- available, or to either an at-reactor or away-from-reactor ISFSI within 60 years beyond the
- 16 licensed life for operation of the reactor.

### 17 2.2.1.3 Activities at At-Reactor ISFSIs

- 18 Operation and maintenance activities at an at-reactor ISFSI are focused on inspections.
- 19 monitoring, and training, and some limited physical and continuous electronic surveillance. The
- staff that must be trained for ISFSI operations include staff for operations, maintenance, health
- 21 physics, and security personnel. A licensee will also maintain an emergency response plan for
- 22 ISFSI-related events.
- 23 In accordance with 10 CFR 72.42, the initial license term for an ISFSI must not exceed 40 years
- 24 and licenses may be renewed upon NRC approval for a period not to exceed 40 years. ISFSI
- 25 license renewal applications must include, among other things: (1) time-limited aging analyses
- that demonstrate that structures, systems, and components important to safety will continue to
- 27 perform their intended safety function for the requested period of extended operation and (2) a
- 28 description of the aging management program for management of issues associated with aging
- that could adversely affect structures, systems, and components important to safety. The NRC
- 30 reviews renewal applications using its recently issued "Standard Review Plan for Renewal of
- 31 Spent Fuel Dry Cask Storage System Licenses and Certificates of Compliance" (NRC 2011b).
- 32 The kinds of aging effects managed under an aging management program include, but are not
- 33 limited to: concrete cracking and spalling; loss of confinement; loss of material; and reduction in
- 34 heat transfer (e.g., by blocked air duct screens). The application of aging management
- 35 programs may include structure monitoring; monitoring of protective coating on carbon steel

Generic Facility Descriptions and Activities

- 1 structures; ventilation surveillance; welded canister seal and leakage monitoring programs; and
- 2 bolted canister seal and leakage monitoring programs (DOE 2012b).

### 3 2.2.1.4 Activities at Away-from-Reactor ISFSIs

- 4 In assessing environmental impacts from construction and operation at an away-from-reactor
- 5 ISFSI, the NRC has drawn from the private fuel storage facility environmental impact statement
- 6 prepared by the NRC (NRC 2001). The proposed PFS facility was designed to store up to
- 7 40,000 MTU (44,000 tons of spent fuel) and was licensed to operate for 20 years. The NRC
- 8 now allows an initial license term of 40 years with 40-year renewal terms. While this draft GEIS
- 9 uses the general attributes of such a facility to assess likely impacts for purposes of this
- analysis, it should be recognized that the environmental impacts of constructing and operating
- an away-from-reactor ISFSI would be evaluated in more details in an environmental review
- 12 associated with a site-specific license application.
- 13 Based on the construction plans for the proposed private fuel storage facility, construction of the
- 14 away-from-reactor ISFSI would include construction of major buildings (e.g., administrative,
- 15 security, and maintenance) including a canister transfer building and installation of concrete
- storage pads, batch plant, access and heavy haul roads, parking areas, and potentially new rail
- 17 lines. A peak workforce of approximately 250 workers would be expected (NRC 2001).
- 18 Groundwater wells could be installed for potable water use or aboveground storage tanks could
- 19 be erected for potable water and water for fires and the batch plant.
- 20 Should storage at an away-from-reactor ISFSI continue for such a time as bare fuel handling
- 21 would be required for inspection or maintenance, then a DTS could be constructed at the
- 22 facility.

30

- 23 Operation of the away-from-reactor ISFSI would include receiving, transferring, storage, and
- 24 repackaging of spent fuel. If a repository becomes available, operations could include the
- 25 transfer of spent fuel canisters to shipping casks and transportation to the repository.
- 26 Approximately 100 to 200 loaded shipping casks would be received at the postulated facility
- 27 each year (NRC 2001). The shipping casks would be brought into the canister transfer building
- where the spent fuel would be transferred from the shipping cask to a storage cask. The
- storage casks would then be placed on the concrete storage pads.

### 2.2.2 Long-Term Storage Activities

- 31 As described below, the new activities associated with long-term storage include continued
- 32 facility maintenance, construction and operation of a DTS, and storage facility replacement.
- 33 The maintenance activities during the long-term storage activities are the same as for the

### Generic Facility Descriptions and Activities

- 1 short-term, including any additional monitoring and inspections that may arise as part of
- 2 implementation of ongoing aging management programs.

### 3 2.2.2.1 Construction and Operation of a DTS

- 4 As described in Section 2.1.4, the NRC assumes a DTS, or its equivalent, would be used to
- 5 transfer fuel as needed for inspection or repackaging. For purposes of this draft GEIS, the NRC
- 6 assumes the reference DTS would be constructed, operated, and replaced once during the
- 7 long-term storage timeframe, and every 100 years thereafter. The reference DTS would occupy
- 8 about 0.04 ha (0.1 ac) and would have a total restricted access area of 0.7 ha (2 ac). The NRC
- 9 assumes that construction of a reference DTS would take 1 to 2 years.
- 10 DOE has described the operation of a reference DTS in the "Dry Transfer System Topical
- 11 Safety Analysis Report" (DOE 1996). A summary is provided here to illustrate the process of
- 12 spent fuel repackaging.
- 13 The reference DTS includes three major areas:
- 14 preparation area
- 15 lower access area
- transfer confinement area
- 17 As shown in Figure 2-3, receiving casks and source casks enter the preparation area and exit
- the DTS on rail-mounted trolleys. To begin spent fuel transfer operations, a receiving cask (i.e.,
- 19 the cask into which fuel will be transferred) is transported to the DTS. The receiving cask is
- 20 positioned and loaded on a receiving cask transfer trolley at the DTS and rolled into the
- 21 preparation area. Next, the receiving cask lid and outer and inner canister lids are removed.
- 22 Finally, the receiving cask is moved into the lower access area and mated to the transfer
- 23 confinement area.
- 24 A source cask (i.e., the cask from which fuel will be transferred) follows a similar path as the
- 25 receiving cask into the lower access area and is mated to the transfer confinement area. No
- 26 personnel are present in the lower access area for the transfer operations; all transfer
- 27 operations are controlled remotely. The lids on both the receiving cask and source cask are
- 28 removed to prepare for spent fuel transfer. The fuel-assembly-handling subsystem in the
- transfer confinement area is used to grab and lift a spent fuel assembly from the source cask.
- 30 The spent fuel assembly is lifted inside a transfer tube and then moved over an empty position
- 31 in the receiving cask. The spent fuel assembly is lowered into the receiving cask and detached
- 32 from the lifting device. When spent fuel transfers are complete, both casks are closed,
- 33 detached from the transfer confinement area, and ultimately removed from the lower access
- 34 area back to the preparation area.

### Generic Facility Descriptions and Activities

- 1 Maintenance and monitoring activities at the DTS would include routine inspections and testing
- 2 of the spent fuel and cask transfer and handling equipment (e.g., lift platforms and associated
- 3 mechanical equipment) and process and effluent radiation monitoring.

### 4 2.2.2.2 Replacement of Storage and Handling Facilities

- 5 For purposes of analysis in this draft GEIS, the NRC assumes that storage facilities will require
- 6 complete replacement over the 100-year long-term storage timeframe. Replacement activities
- 7 are assumed to occur as needed throughout the 100-year long-term storage timeframe, but not
- 8 all at once over a relatively short interval (e.g., 2 years). Replacement activities include the
- 9 following:
- construction of a new ISFSI pads adjacent to, or nearby, the initial pads
- construction of replacement storage casks or HSMs
- movement of canisters in good condition to new casks or HSMs
- use of the initial and replacement DTS to transfer fuel to new canisters and casks, as
- 14 necessary
- replacement of the DTS

### 16 2.2.3 Indefinite Storage Activities

- 17 Should a repository not become available within the long-term storage timeframe, then activities
- 18 described for the long-term storage timeframe in Section 2.2.2 are assumed to continue
- 19 indefinitely. For purposes of analysis in this draft GEIS, the NRC assumes that storage facilities
- 20 (i.e., an ISFSI and its associated DTS) would be replaced once every 100 years.

### 21 2.3 References

- 22 10 CFR Part 20. Code of Federal Regulations, Title 10, Energy, Part 20, "Standards for
- 23 Protection against Radiation." Washington, D.C.
- 24 10 CFR Part 50. Code of Federal Regulations, Title 10, Energy, Part 50, "Domestic Licensing of
- 25 Production and Utilization Facilities." Washington, D.C.
- 26 10 CFR Part 52. Code of Federal Regulations, Title 10, Energy, Part 52, "Licenses,
- 27 Certifications, and Approvals for Nuclear Power Plants." Washington, D.C.
- 28 10 CFR Part 61. Code of Federal Regulations, Title 10, Energy, Part 61, "Licensing
- 29 Requirements for Land Disposal of Radioactive Waste." Washington, D.C.

- 1 10 CFR Part 71. Code of Federal Regulations, Title 10, Energy, Part 71, "Packaging and
- 2 Transportation of Radioactive Material." Washington, D.C.
- 3 10 CFR Part 72. Code of Federal Regulations, Title 10, Energy, Part 72, "Licensing
- 4 Requirements for the Independent Storage of Spent Nuclear Fuel, High-Level Radioactive
- 5 Waste, and Reactor-Related Greater than Class C Waste." Washington, D.C.
- 6 74 FR 13926. March 27, 2009. "Power Reactor Security Requirements." Federal Register,
- 7 U.S. Nuclear Regulatory Commission, Washington, D.C.
- 8 76 FR 30399. May 25, 2011. "Duke Energy Carolinas, LLC, Oconee Nuclear Station, Units 1,
- 9 2, and 3, Notice of Consideration of Issuance of Amendment to Facility Operating License,
- 10 Proposed No Significant Hazards Consideration Determination, and Opportunity for a Hearing
- 11 and Order Imposing Procedures for Document Access to Sensitive Unclassified Non-
- 12 Safeguards Information." Federal Register, U.S. Nuclear Regulatory Commission,
- 13 Washington, D.C.
- 14 ANSI/ANS (American National Standards Institute/American Nuclear Society). 1992. Design
- 15 Criteria for an Independent Spent Fuel Storage Installation (Dry Storage Type).
- ANSI/ANS 57.9–1992, La Grange Park, Illinois. Available at <a href="http://www.techstreet.com/cgi-10">http://www.techstreet.com/cgi-10</a>
- 17 <u>bin/detail?doc no=ans%7C57 9 1992 r2000 ;product id=21087.</u>
- 18 Carlsen, B.W. and M.B. Raap. 2012. Dry Transfer Systems for Used Nuclear Fuel.
- 19 INL/EXT-12-26218, Idaho National Laboratory, Idaho Falls, Idaho. Available at
- 20 http://www.inl.gov/technicalpublications/Documents/5516346.pdf.
- 21 DOE (U.S. Department of Energy). 1996. Dry Transfer System Topical Safety Analysis Report.
- Volume I, Washington, D.C. Accession No. ML060730035.
- 23 DOE (U.S. Department of Energy). 2012a. Gap Analysis to Support Extended Storage of Used
- 24 Nuclear Fuel. Revision 0, FCRD-USED-2011-000136, PNNL-20509, Washington, D.C.
- 25 Available at http://energy.gov/sites/prod/files/Gap%20Analysis%20Rev%200%20Final.pdf.
- 26 DOE (U.S. Department of Energy). 2012b. Managing Aging Effects on Dry Cask Storage
- 27 Systems for Extended Long-Term Storage and Transportation of Used Fuel. FCRD-USED-
- 28 2012–000119, ANL-12/29, Washington, D.C. Available at
- 29 http://www.ipd.anl.gov/anlpubs/2012/07/73873.pdf.
- 30 DOE (U.S. Department of Energy). 2013. Strategy for the Management and Disposal of Used
- 31 Nuclear Fuel and High-Level Radioactive Waste. Washington, D.C. Accession
- 32 No. ML13011A138.

- 1 EIA (Energy Information Administration). 1994. Spent Nuclear Fuel Discharges from
- 2 U.S. Reactors 1992. SR/CNEAF/94–01. Washington, D.C. Available at
- 3 http://www.ntis.gov/search/product.aspx?ABBR=DE94011195.
- 4 EPRI (Electric Power Research Institute). 1988. An Assessment of Boraflex Performance in
- 5 Spent-Nuclear-Fuel Storage Racks. NP-6159, Palo Alto, California. Accession
- 6 No. ML003736666.
- 7 EPRI (Electric Power Research Institute). 2005. Maine Yankee Decommissioning –
- 8 Experience Report: Detailed Experiences 1997–2004. Technical Report No. 1011734,
- 9 Palo Alto, California. Accession No. ML12338A389.
- 10 EPRI (Electric Power Research Institute). 2010. Impacts Associated With Transfer of Spent
- 11 Nuclear Fuel from Spent Fuel Storage Pools to Dry Storage After Five Years of Cooling.
- 12 TR-1021049, Palo Alto, California. Available at
- 13 http://www.epri.com/abstracts/Pages/ProductAbstract.aspx?ProductId=00000000001021049.
- 14 Holtec International. 2000. Final Safety Analysis Report for the Holtec International Storage
- 15 and Transfer Operation Reinforced Module Cask System (HI-STORM 100 Cask System).
- 16 Revision 0. Marlton, New Jersey. Accession No. ML072420254.
- 17 NRC (U.S. Nuclear Regulatory Commission). 2000a. Letter from E. W. Brach to L. Steward
- dated November 13, 2000, regarding "Issuance of Assessment Report for the Dry Transfer
- 19 System." Washington, D.C. Accession Nos. ML003769027 (letter) and ML003769386.
- 20 NRC (U.S. Nuclear Regulatory Commission). 2000b. Decommissioning of Nuclear Power
- 21 Reactors. Regulatory Guide 1.184, Washington, D.C. Accession No. ML003701137.
- 22 NRC (U.S. Nuclear Regulatory Commission). 2001. Final Environmental Impact Statement for
- 23 the Construction and Operation of an Independent Spent Fuel Storage Installation on the
- 24 Reservation of the Skull Valley Band of Goshute Indians and Related Transportation Facility in
- 25 Tooele County, Utah. NUREG-1714, Volume 1, Washington, D.C. Accession
- 26 No. ML020150217.
- 27 NRC (U.S. Nuclear Regulatory Commission). 2002a. Generic Environmental Impact Statement
- on Decommissioning of Nuclear Facilities: Regarding the Decommissioning of Nuclear Power
- 29 Reactors. NUREG-0586, Supplement 1, Volumes 1 and 2, Washington, D.C. Accession
- 30 Nos. ML023470327 and ML023500228.
- 31 NRC (U.S. Nuclear Regulatory Commission). 2002b. Order Modifying License (Effective
- 32 Immediately) [General Electric Company Morris Operation]. Washington, D.C. Accession
- 33 No. ML021080507.

- 1 NRC (U.S. Nuclear Regulatory Commission). 2004a. General Electric Company Morris
- 2 Operation Technical Specifications for Safety. License SNM-2500, Morris, Illinois. Accession
- 3 No. ML043630567.
- 4 NRC (U.S. Nuclear Regulatory Commission). 2004b. Environmental Impact Statement for the
- 5 Proposed Idaho Spent Fuel Facility at the Idaho National Engineering and Environmental
- 6 Laboratory in Butte County, Idaho. NUREG-1773, Washington, D.C. Accession
- 7 No. ML040490135.
- 8 NRC (U.S. Nuclear Regulatory Commission). 2011a. Recommendations for Enhancing
- 9 Reactor Safety in the 21st Century: The Near-Term Task Force Review of Insights from the
- 10 Fukushima Dai-ichi Accident. SECY-11-0093, Washington, D.C. Accession
- 11 No. ML111861807.
- 12 NRC (U.S. Nuclear Regulatory Commission). 2011b. Standard Review Plan for Renewal of
- 13 Spent Fuel Dry Cask Storage System Licenses and Certificates of Compliance. NUREG-1927,
- 14 Washington, D.C. Accession No. ML111020115.
- 15 NRC (U.S. Nuclear Regulatory Commission). 2012a. *Information Digest*, 2012–201403.
- 16 NUREG-1350, Volume 24, Washington, D.C. Accession No. ML12241A166.
- 17 NRC (U.S. Nuclear Regulatory Commission). 2012b. A Summary of Aging Effects and Their
- 18 Management in Reactor Spent Fuel Pools, Refueling Cavities, Tori, and Safety-Related
- 19 Concrete Structures. NUREG/CR-7111, Washington, D.C. Accession No. ML12047A184.
- 20 NRC (U.S. Nuclear Regulatory Commission). 2013a. Generic Environmental Impact Statement
- 21 for License Renewal of Nuclear Plants. NUREG-1437, Revision 1, Washington, D.C.
- 22 Accession No. ML13107A023.
- 23 NRC (U.S. Nuclear Regulatory Commission). 2013b. U.S. Independent Spent Fuel Storage
- 24 Installations. Washington, D.C. Accession No. ML13197A187. NRC (U.S. Nuclear Regulatory
- 25 Commission). 2013b. List of Power Reactor Units. Washington, D.C. Available at
- 26 <a href="http://www.nrc.gov/reactors/operating/list-power-reactor-units.html">http://www.nrc.gov/reactors/operating/list-power-reactor-units.html</a>.
- 27 PFS (Private Fuel Storage LLC). 2012. Letter from R. Palmberg to NRC dated December 20,
- 28 2012, regarding "Termination of NRC License No. SNM-2513 for Private Fuel Storage LLC."
- 29 La Crosse, Wisconsin. Accession No. ML12356A063.
- 30 S. Cohen & Associates, Inc. 1998. Effectiveness of Fuel Rod Cladding as an Engineered
- 31 Barrier in the Yucca Mountain Repository. McLean, VA. Accession No. ML033500112.

- 1 Sailor, V. L, K. R. Perkins, J. R. Weeks, and H. R. Connell. 1987. Severe Accidents in Spent
- 2 Fuel Pools in Support of Generic Safety Issue 82. NUREG/CR-4982, BNL-NUREG-52093,
- 3 Washington, D.C. Available at <a href="http://www.osti.gov/bridge/servlets/purl/6135335-">http://www.osti.gov/bridge/servlets/purl/6135335-</a>
- 4 <u>5voofL/6135335.pdf</u>.
- 5 Ux Consulting (UxC). 2013. StoreFUEL 14(173). Roswell, Georgia. Available at
- 6 <a href="http://uxc.com/products/rpt sf stf.aspx">http://uxc.com/products/rpt sf stf.aspx</a>.

### 3.0 Affected Environment

- 2 For purposes of the evaluation in this draft Waste Confidence Generic Environmental Impact
- 3 Statement (draft GEIS), the affected environment is the environment that exists at and around
- 4 the facilities that store spent nuclear fuel (spent fuel) after the end of a reactor's licensed life for
- 5 operation. Spent fuel is stored in at-reactor spent fuel pools and independent spent fuel storage
- 6 installations (ISFSIs). Where appropriate, this chapter will discuss the environmental impacts
- 7 during reactor operations to establish the baseline affected environment at the beginning of
- 8 continued storage.

1

- 9 The affected environment and potential impacts of continued storage at an away-from-reactor
- 10 ISFSI are discussed in Chapter 5 and are not addressed further in this chapter. Because
- 11 conditions at at-reactor ISFSIs are at least partially the result of past construction and
- operations at power plants, the impacts of these past and ongoing operations and how
- they have shaped the environment help to establish the baseline affected environment.
- 14 A comprehensive description of the affected environment during operations is provided in the
- 15 Generic Environmental Impact Statement for License Renewal of Nuclear Plants (License
- Renewal GEIS) (NRC 2013a) and the analysis in this draft GEIS relies on that description to
- help establish the affected environment for continued storage. Sections 3.1 through 3.16
- provide a general description of the affected at-reactor environment for each resource area.
- 19 Descriptions of the typical facilities and activities that occur during continued storage are
- 20 described in Chapter 2. The potential environmental impacts of continued storage at reactor
- 21 sites are evaluated in Chapter 4.

### 3.1 Land Use

- 23 This section describes the affected environment in terms of land use associated with continued
- 24 storage of spent fuel.

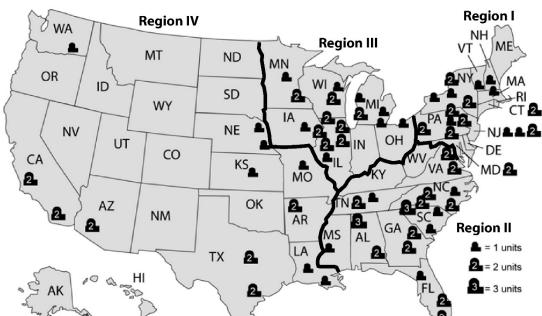
- 25 The general characteristics of nuclear power plants are described in Section 2.1.1 of this draft
- 26 GEIS. Operating commercial nuclear power plant sites range in area from 34 ha (84 ac) to
- 27 5,700 ha (14,000 ac) (NRC 2013a). Nuclear power plant sites are zoned for industrial use with
- 28 land requirements generally amounting to 40 to 50 ha (100 to 125 ac) for the reactor
- 29 containment building, auxiliary buildings, cooling system structures, administration and training
- 30 offices, and other facilities (e.g., switchyards, security facilities, and parking lots). Areas
- 31 disturbed during construction of the power plant generally were returned to prior uses when
- 32 construction was completed. Other land commitments include transmission line right-of-ways
- and cooling lakes (if used) (NRC 2013a).

#### Affected Environment

- 1 As described in the License Renewal GEIS (NRC 2013a), areas surrounding nuclear power
- 2 plant sites typically consist of flat to rolling countryside in wooded or agricultural areas.
- 3 Information on land cover within 8 km (5 mi) of commercial nuclear power plants is summarized
- 4 in Table 3.2–1 of the License Renewal GEIS (NRC 2013a). Most of the land cover near plants
- 5 is undeveloped land (forest, wetlands, herbaceous cover, and shrub/scrub land), agricultural
- 6 land, or open water. U.S. Nuclear Regulatory Commission (NRC) regions and the location of
- 7 operating reactors within the United States are shown in Figure 3-1. In Region I (Northeast) and
- 8 Region II (Southeast), more than 80 percent of land cover surrounding most plants is open
- 9 water, forest, wetlands, and agricultural. Power plants in Region III (northern Midwest) are
- mostly surrounded (approximately 80 percent) by agricultural land, open water, and forests. In
- Region IV (West and southern Midwest), more than 90 percent of land cover surrounding most
- 12 plants is agricultural land, shrub/scrub land, open water, forest, herbaceous cover, and wetlands
- 13 (NRC 2013a).

Affected Environment

## **U.S. Operating Commercial Nuclear Power Reactors**



U.S. Operating Commercial Nuclear Power Reactors

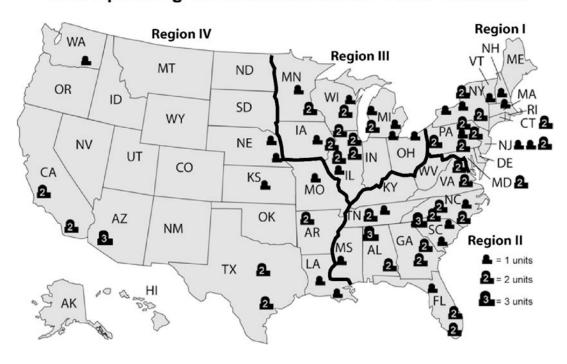


Figure 3-1. Map of NRC Regions Showing Locations of Operating Reactors (NRC 2012a)

2

#### Affected Environment

1

2 3 4 5	Nuclear power plants and their at-reactor ISFSIs are located in a range of political jurisdictions including towns, townships, service districts, counties, parishes, and states. The distances of plants from metropolitan and residential areas vary among sites. Most sites are not very remote (i.e., they are not more than about 32 km [20 mi] from a community of 25,000 people or 80 km
6	[50 mi] from a community of 100,000 people). State, Federal, and Native American lands are
7	present to various extents within the 80-km (50-mi) radius of power plants (NRC 2013a).
8	During the period from 1960 to 1980, with utilities and local government actively encouraging
9	growth (Metz 1983), commercial and industrial land uses tended to expand within the 16-km
10	(10-mi) radius around nuclear power plants at the expense of agriculture (NRC 2013a). In some
11	instances, the roads and water lines built for plant purposes encouraged residential and
12	industrial growth. As described in Section 2.1, the distance of the nearest resident to a nuclear
13	power plant and ISFSI is typically about 0.4 km (0.25 mi). Recently, local jurisdictions have
14 15	adopted comprehensive land use or master plans to control residential and commercial growth
13	and preserve agricultural land around nuclear power plants (NRC 2013a).
16	Commercial nuclear power plant sites are owned and maintained by investor-owned utilities or
17	merchant generators (i.e., independent power producers) that operate the associated power
18	plants. While many plant owners use the land solely for generating electricity, some owners
19	allow other uses for the land. Some plant owners lease land for agricultural (farming) and
20	forestry production, permit cemetery and historical site access, and designate portions of their
21	sites for recreation, management of natural areas, and wildlife conservation. As a result of
22	security concerns after September 11, 2001, licensees have implemented improved site security
23	measures, such as upgraded fencing, reduced site access, and increased signage detailing site
24	access and restrictions (NRC 2013a).

- 25 Spent fuel pools are housed in shield buildings at nuclear power plants with boiling water
- 26 reactors or in fuel buildings at plants with pressurized water reactors (NRC 2013a). Continued
- 27 storage in spent fuel pools would require only the building housing the spent fuel pool and any
- 28 cooling system infrastructure that keeps the spent fuel cool. Land requirements for spent fuel
- 29 pools are small in comparison to the total nuclear power plant site area.
- 30 At most operating nuclear power plants, at-reactor ISFSIs have been constructed to provide
- 31 increased spent fuel storage because the spent fuel pools have reached capacity. The majority
- of ISFSIs are located at licensed nuclear power plant sites. Currently, there are 69 ISFSIs
- 33 licensed to operate in 34 states. Of these ISFSIs, 54 operate under a general license at reactor
- 34 sites and 15 received NRC-issued, site-specific licenses at either reactor sites or at away-from-
- 35 reactor sites (NRC 2013b).
- 36 Land requirements for at-reactor ISFSIs (either at operating or decommissioned power plants)
- 37 are small in comparison to the total power plant site area. Spent fuel storage under either a

Draft NUREG–2157 3-4 September 2013

Affected Environment

- 1 general license or a site-specific license at an operating reactor consists of the casks, a cask
- 2 transfer system (i.e., cranes and mobile equipment necessary to move the casks), and
- 3 reinforced concrete pads on which the casks are placed (NRC 1989). Table 3-1 provides
- 4 comparisons of land area needed for ISFSIs at various nuclear power plants in contrast to the
- 5 total land area of power plant sites.

6

7

8

Table 3-1. Land Area Characteristics of Operating Nuclear Power Plants with Site-Specific **ISFSI** Licenses

	Total Site Area	Land Area Developed for ISFSI	Land Area of Concrete Pad(s)
Plant	ha (ac)	ha (ac)	ha (ac)
Calvert Cliffs	843 (2,108)	2.4 (6)	0.2 (0.5)
Diablo Canyon	304 (760)	1.6–2 (4–5)	0.48 (1.2)
Surry	336 (840)	6 (15)	0.2 (0.5)
H.B. Robinson	2,408 (6,020)	0.06 (0.15)	0.06 (0.04)
North Anna	721 (1,803)	4 (10)	0.2 (0.5)
Oconee	204 (510)	1.2 (3)	0.16 (0.4)
Prairie Island	224 (560)	4 (10)	0.16 (0.4)
Sources: NRC 2012b	; 2009a; 2008; 2005a,b; 20	003; 1992	, ,

#### **Socioeconomics** 3.2

- 9 This section describes the general socioeconomic factors that could be directly or indirectly 10 affected by continued storage. For the draft GEIS, the NRC assumes that all nuclear power
- 11 plant sites have constructed at-reactor ISFSIs by the end of a reactor's licensed life for
- 12 operation. Further, by this time, the socioeconomic effects of reactor operations have become
- 13 well established because regional socioeconomic conditions will have adjusted to the presence
- 14 of the nuclear power plant. During the period of reactor operations, local communities will have
- 15 adjusted to fluctuations in workforce caused by regularly scheduled refueling and maintenance
- 16 outages. Changes in employment and tax payments caused by the transition from reactor
- 17 operations to decommissioning, and the continued storage of spent fuel, can have a direct and
- 18 indirect effect on public services and housing demand, as well as traffic volumes in the region
- 19 around each nuclear power plant site.
- 20 In general, nuclear power plant sites in the United States are located in one of two broad
- 21 regional economic settings: rural or semi-urban. Rural areas have relatively simple economies
- 22 in which agriculture is the primary economic activity (NRC 2013a). Rural economies have
- 23 smaller, less diversified labor markets that are often composed of lower-paying occupations
- 24 requiring less skill (NRC 2013a). Examples of nuclear power plant sites located in rural
- 25 environments include Diablo Canyon, Grand Gulf, Oconee, Peach Bottom, Susquehanna, Three
- 26 Mile Island, and Wolf Creek. Semi-urban areas have more complex economic structures,

#### Affected Environment

- 1 containing a wider range of industries, with larger and more diverse labor markets (NRC 2013a).
- 2 Examples of power plant sites in semi-urban areas include Indian Point, Limerick, Millstone, and
- 3 Palo Verde.
- 4 For the purposes of this draft GEIS, the socioeconomic region of influence is defined by where
- 5 spent fuel storage workers and their families reside, spend their income, and use their benefits,
- 6 thereby directly and indirectly affecting the economic conditions of the region. Local and
- 7 regional communities provide the people, goods, and services needed to support spent fuel
- 8 storage operations. Spent fuel storage operations, in turn, provide wages and benefits for
- 9 people and dollar expenditures for goods and services.
- 10 Currently, there are 69 ISFSIs licensed to operate in 34 states (NRC 2013b). NRC has
- 11 prepared several environmental assessments (EAs) for constructing and operating at-reactor
- 12 ISFSIs. A review of these EAs found that the construction workforce for an ISFSI ranged from
- approximately 20 to 60 workers for approximately 1 year (NRC 2003; 2005b,c; 1991a). In most
- 14 cases, the construction workforce was comprised of locally available construction workers and
- existing power plant operations and security personnel. Since most at-reactor ISFSIs were
- 16 constructed during the licensed life of the reactor (including renewed license periods), most
- 17 reactor licensees added a small number of additional workers (less than three) to support ISFSI
- 18 operations (NRC 1988, 1985, 1991b). No additional workers were required to maintain or
- monitor continued ISFSI operations for license renewal (NRC 2005a,b; 2009a; 1991a; 2012b).
- 20 As a nuclear power plant transitions to decommissioning and continued storage, the staffing
- 21 requirement decreases. Compared to nuclear power plant operations which requires 600 to
- 22 2,400 workers, and decommissioning which requires 100 to 200 workers, continued storage at
- 23 spent fuel pool and at-reactor ISFSI requires far fewer workers, which will likely range from 20 to
- 24 85 workers, depending on the continued storage activity at any given time. As discussed in
- 25 Chapter 1 of this draft GEIS, the environmental impacts of decommissioning are not considered
- to be part of continued storage.

27

### 3.2.1 Employment and Income

- 28 Regional socioeconomic conditions associated with continued storage can vary depending on
- 29 the location of the at-reactor storage site and the size of the storage workforce. Impacts
- 30 associated with reactor shutdown and decommissioning are discussed with respect to
- 31 cumulative impacts in Chapter 6 of this draft GEIS. Some systems that were used during
- 32 reactor operations would remain in operation to ensure spent fuel pool cooling prior to the
- 33 transfer of spent fuel from the pool to an at-reactor ISFSI. During continued storage, a reduced
- 34 workforce would maintain and monitor the spent fuel pool and ISFSI. Workforce numbers would
- vary from site to site. At GEH Morris, an away-from-reactor spent fuel pool storage facility;
- 36 fewer than 20 full-time employees monitor and maintain the spent fuel at the site (NRC 2004).
- 37 In 2005, the Electric Power Research Institute and Maine Yankee Atomic Power Company

Draft NUREG–2157 3-6 September 2013

#### Affected Environment

1	prepared a report that provides detailed information on the decommissioning of Maine Yankee
2	Atomic Power Station (EPRI and Maine Yankee 2005). At Maine Yankee (EPRI and Maine
3	Yankee 2005), approximately 85 workers completed fuel transfer from the spent fuel pool to the
1	at-reactor ISFSI. After fuel transfer was completed, overall staffing at Maine Yankee was
5	reduced further (EPRI and Maine Yankee 2005). Currently, Maine Yankee maintains a staff of

September 2013 3-7 Draft NUREG–2157

#### Affected Environment

- 1 30 to 35 workers, which consist of operations and security personnel (MYAPC 2013). In
- 2 contrast, at Fort St. Vrain, the applicant estimated that a minimal staff of 10 workers was
- 3 needed for ISFSI operations (NRC 1991a).

#### 4 3.2.2 Taxes

- 5 Tax payments to local communities vary widely and the magnitude of tax payments depends on
- 6 a number of factors including the state tax laws and established tax payment agreements with
- 7 local tax authorities. These tax payments, whether occurring in rural or semi-urban areas,
- 8 provide support for public services at the local level (NRC 2013a). After termination of reactor
- 9 operations, property tax payments would continue to provide revenue, albeit at a reduced rate,
- 10 for State and local governments to spend on education, public safety, local government
- 11 services, and transportation. For example during plant operations, Maine Yankee paid
- 12 approximately \$12 million a year to the Town of Wiscasset. Following plant shutdown, the town
- initially agreed to a reduction in taxes to approximately \$6.1 million. Then, subsequent 2-year
- 14 agreements were reached, and the annual tax liability was reduced to approximately \$1 million
- 15 (EPRI and Maine Yankee 2005). For the 2012–2013 tax year, Maine Yankee paid
- 16 approximately \$1,003,000 in property taxes and fees (MYAPC 2013). Portland General Electric,
- 17 the licensee for the decommissioned Trojan site, which stopped electrical generation in
- 18 November 1992, has maintained an at-reactor ISFSI and paid \$1,075,228.77 in property taxes
- 19 for the 2012 tax year (Columbia County 2013). Pacific Gas and Electric, the licensee for
- 20 Humboldt Bay, which shutdown in July 1976, and has maintained an at-reactor spent fuel pool
- 21 paid \$1,951,266 in property taxes to Humboldt County for the 2012–2013 tax year (PG&E
- 22 2012). Connecticut Yankee Atomic Power Company, the licensee for Haddam Neck that
- 23 shutdown in December 1996, paid approximately \$1,200,000 in property taxes for the 2012 tax
- 24 year to the town of Haddam (CYAPC 2012).

#### 25 **3.2.3 Demography**

- 26 Nuclear power plants sites and their associated spent fuel pools and at-reactor ISFSIs are
- 27 located in a range of political jurisdictions (e.g., towns, townships, service districts, counties,
- 28 parishes, Native American lands, and states). More than 50 percent of the sites have a
- 29 population density within an 80-km (50-mi) radius of fewer than 77 people/km<sup>2</sup> (200 people/mi<sup>2</sup>).
- 30 In general, the nearest resident nuclear power plant is typically about 0.4 km (0.25 mi) (NRC
- 31 2013a). Demographic characteristics vary in the region around each nuclear power plant site
- 32 and may be affected by the remoteness of the nuclear plant to regional population centers
- 33 (NRC 2013a).
- 34 Many communities have transient populations associated with regional tourist and recreational
- 35 activities, weekend and summer homes, or populations of students who attend regional colleges
- 36 and other educational institutions. For example, nuclear power plant sites located in coastal
- 37 regions, such as D.C. Cook and Palisades on Lake Michigan, Oyster Creek on the New Jersey

Affected Environment

- 1 shore north of Atlantic City, and Diablo Canyon north of Avila Beach, have summer, weekend,
- 2 and retirement populations and a range of recreational and environmental amenities that attract
- 3 visitors from nearby metropolitan population centers (NRC 2013a). The regions around
- 4 Vermont Yankee and Diablo Canyon power stations attract visitors seeking outdoor recreational
- 5 activities for camping, skiing, and hiking in nearby state parks (NRC 2013a, 2003).
- 6 In addition to transient populations, farms and factories in rural communities often employ
- 7 migrant workers on a seasonal basis. For example, berry production near the D.C. Cook and
- 8 Palisades Nuclear Plants is a local agricultural activity that employs a sizable migrant labor
- 9 force in the summer (NRC 2013a).

#### 10 **3.2.4 Housing**

- 11 Housing markets in the vicinities of nuclear power plant sites and the spent fuel pools and
- 12 at-reactor ISFSIs associated with the power plants vary considerably, with wide ranges in the
- 13 number of housing units, vacancy rates, and the type and quality of housing (NRC 2013a).
- 14 Although housing demand may be temporarily affected by the number of workers employed at
- a nuclear power plant site (NRC 2013a), actual housing choices are not likely to be affected by
- 16 the presence of a nuclear power plant or construction or operation of an at-reactor ISFSI
- 17 (NRC 2002). Rather, housing demand and choices are more likely to be in response to housing
- prices and commutes to a nearby urban area (NRC 2002). Nuclear power plants located in
- rural communities have relatively small housing markets (i.e., low housing availability), stable
- 20 housing prices, lower median house values, and moderate and stable vacancy rates. In semi-
- 21 urban regions, housing markets are likely to change more rapidly with population growth near
- 22 metropolitan areas (NRC 2013a).

#### 23 3.2.5 Public Services

- 24 Licensees of nuclear power plant sites pay taxes to local and State governments. Revenues
- 25 from these tax payments support public services at local levels (NRC 2013a). Changes in
- 26 employment and tax payments caused by the transition from reactor operations to
- 27 decommissioning and continued storage can have a direct and indirect effect on public services
- in the region around each nuclear power plant site. Although the most important source of
- 29 revenue for local communities are property taxes, other sources of revenue include levies of
- 30 electricity output and direct funding for local educational facilities and programs. As discussed
- 31 in Section 3.2.2, after termination of reactor operations, property tax payments would continue
- 32 to provide revenue, albeit at a reduced rate, for State and local governments to spend on public
- 33 services (e.g., education, public safety, local government services, and transportation).

#### Affected Environment

### 1 3.2.6 Transportation

- 2 Local and regional transportation networks and traffic volumes in the vicinity of nuclear power
- 3 plant sites and associated spent fuel pools and at-reactor ISFSIs associated with the power
- 4 plants vary considerably depending on the regional population density, location, size of local
- 5 communities, and the nature of economic development patterns (NRC 2013a). For continued
- 6 storage, it is anticipated that roadways used during plant operations would continue to be used
- 7 for access to the ISFSI after reactor ceases operation. In both rural and semi-rural locations
- 8 most sites have only one access road, which may experience congestion at peak travel times
- 9 (NRC 2013a). For further information on transportation networks see Section 3.12.

### 10 3.3 Environmental Justice

- 11 This section describes the affected environment in the vicinity of at-reactor spent fuel storage
- 12 sites with respect to environmental justice factors that could occur during continued storage.
- 13 The environmental justice analysis assesses
- 14 the potential for disproportionately high and
- 15 adverse human health or environmental effects
- on minority and low-income populations that
- 17 could result from continued storage.
- 18 Under Executive Order 12898 (59 FR 7629),
- 19 Federal agencies are responsible for
- 20 identifying and addressing potential
- 21 disproportionately high and adverse human
- 22 health and environmental impacts on minority
- 23 and low-income populations. Environmental
- 24 justice refers to a Federal policy implemented
- 25 to ensure that minority, low-income, and tribal
- 26 communities historically excluded from
- 27 environmental decision-making are given
- 28 equal opportunities to participate in decision-

# Address Environmental Justice in Minority Populations and Low-Income Populations

Executive Order 12898, Federal Actions to

"Each federal agency, whenever practicable and appropriate, shall collect, maintain, and analyze information assessing and comparing environmental and human health risks borne by populations identified by race, national origin, or income. To the extent practical and appropriate, Federal agencies shall use this information to determine whether their programs, policies, and activities have disproportionately high and adverse human health or environmental effects on minority populations and low-income populations" (59 FR 7629).

- 29 making processes. In 2004, the Commission issued a Policy Statement on the Treatment of
- 30 Environmental Justice Matters in NRC Regulatory and Licensing Actions (69 FR 52040), which
- 31 states "The Commission is committed to the general goals set forth in Executive Order 12898,
- 32 and strives to meet those goals as part of its National Environmental Policy Act (NEPA) review
- 33 process" (NRC 2013a).

Draft NUREG–2157 3-10 September 2013

Affected Environment

- The Council of Environmental Quality (CEQ) provides the following definitions to consider when conducting environmental justice reviews within the framework of NEPA, in "Environmental Justice: Guidance under the National Environmental Policy Act" (CEQ 1997):
  - Disproportionately High and Adverse Human Health Effects—Adverse health effects are
    measured in risks and rates that could result in latent cancer fatalities, as well as other fatal
    or nonfatal adverse impacts on human health. Adverse health effects may include bodily
    impairment, infirmity, illness, or death. Disproportionately high and adverse human health
    effects occur when the risk or rate of exposure to an environmental hazard for a minority or
    low-income population is significant (as employed by NEPA) and appreciably exceeds the
    risk or exposure rate for the general population or for another appropriate comparison
    group.
  - Disproportionately High and Adverse Environmental Effects—A disproportionately high environmental impact that is significant (as employed by NEPA) refers to an impact or risk of an impact on the natural or physical environment in a low-income or minority community that appreciably exceeds the environmental impact on the larger community. Such effects may include ecological, cultural, human health, economic, or social impacts. An adverse environmental impact is an impact that is determined to be both harmful and significant (as employed by NEPA). In assessing cultural and aesthetic environmental impacts, impacts that uniquely affect geographically dislocated or dispersed minority or low-income populations or American Indian tribes are considered.
  - Minority individuals—Individuals who identify themselves as members of the following
    population groups: Hispanic or Latino, American Indian or Alaska Native, Asian, Black or
    African American, Native Hawaiian or Other Pacific Islander, or two or more races meaning
    individuals who identified themselves on a Census form as being a member of two or more
    races, for example, Hispanic and Asian.
  - Minority populations—Minority populations are identified when (1) the minority population of an affected area exceeds 50 percent or (2) the minority population percentage of the affected area is meaningfully greater than the minority population percentage in the general population or other appropriate unit of geographic analysis. Minority populations may be communities of individuals living in close geographic proximity to one another, or they may be a geographically dispersed or transient set of individuals, such as migrant workers or American Indians, who, as a group, experience common conditions with regard to environmental exposure or environmental effects. The appropriate geographic unit of analysis may be a political jurisdiction, county, region, or State, or some other similar unit that is chosen so as not to artificially dilute or inflate the affected minority population.
  - Low-income population—Low-income population is defined as individuals or families living below the poverty level as defined by the U.S. Census Bureau's Current Population Reports, Series P–60 on Income and Poverty (USCB 2007). Low-income populations may

#### Affected Environment

1	be communities	of individuals	livina in close	e aeoaraphic i	oroximity to one	another, or they
			9	3 - 3 - 1		

- may be a set of individuals, such as migrant workers, who, as a group, experience common
- 3 conditions.

2

- 4 Consistent with the NRC's Policy Statement (69 FR 52040), affected populations are defined as
- 5 minority and low-income populations who reside within an 80-km (50-mi) radius of a nuclear
- 6 power plant site. Data on low-income and minority individuals are usually collected and
- 7 analyzed at the census tract or census block group level (NRC 2013a).
- 8 For the continued storage of spent fuel, the NRC will comply with Executive Order 12898
- 9 through implementation of its NEPA requirements in Title 10 of the Code of Federal Regulations
- 10 (CFR) Part 51 by considering impacts to minority and low-income populations in this draft GEIS.
- 11 It should be noted, however, that the Waste Confidence rulemaking is not a licensing action; it
- does not authorize the initial or continued operation of any nuclear power plant, and it does not
- 13 authorize storage of spent fuel. Neither this rulemaking nor this draft GEIS identify specific sites
- 14 for NRC licensing actions that would trigger a site-specific assessment.
- 15 This draft GEIS describes the potential impacts to minority and low-income populations
- 16 associated with continued storage of spent fuel at both at- and away-from-reactor ISFSIs. In
- 17 this regard, the NRC has determined that it can provide an assessment of the environmental
- 18 justice impacts during continued storage as compared to environmental justice impacts of
- 19 storage during reactor operations.
- 20 For site-specific licensing actions, the NRC addresses environmental justice matters by
- 21 (1) identifying the location of minority and low-income populations that may be affected by long-
- term storage of spent fuel at nuclear power plant sites, (2) determining whether there would be
- 23 any potential human health or environmental effects to these populations and special pathway
- receptors, and (3) determining if any of the effects may be disproportionately high and adverse.
- 25 The NRC has and will continue to prepare a site-specific environmental analysis, including an
- 26 assessment of potential impacts to minority and low-income populations prior to any future NRC
- 27 licensing action.
- As discussed in Section 3.2 of this draft GEIS, nuclear power plant sites in the United States are
- 29 located in one of two broad regional economic settings: rural or semi-urban. Demographic
- 30 characteristics vary in the region around each nuclear power plant site and may be affected by
- 31 the remoteness of the nuclear plant to regional population centers (NRC 2013a). Nuclear power
- 32 plants located in both rural and semi-urban areas can have varying concentrations of minority
- and low-income communities. Prairie Island Nuclear Generating Plant near Red Wing,
- 34 Minnesota, is an example of a facility in a rural environment. The Prairie Island Indian
- 35 Community is located immediately next to the Prairie Island Nuclear Generating Plant and is the
- 36 closest minority population and American Indian community to spent fuel storage pools and an
- 37 at-reactor ISFSI.

Affected Environment

#### 1 Subsistence Consumption of Fish and Wildlife

- 2 Section 4-4 of Executive Order 12898 (59 FR 7629) directs Federal agencies, whenever
- 3 practical and appropriate, to collect and analyze information on the consumption patterns of
- 4 populations that rely principally on fish or wildlife for subsistence and to communicate the risks
- 5 of these consumption patterns to the public. In this draft GEIS, NRC considered whether there
- 6 were any means for minority or low-income populations to be disproportionately affected by
- 7 examining impacts to American Indians, Hispanics, migrant workers, and other traditional
- 8 lifestyle special pathway receptors. Special pathways take into account the levels of
- 9 radiological and nonradiological contaminants in native vegetation, crops, soils and sediments,
- 10 groundwater, surface water, fish, and game animals on or near power plant sites that have
- 11 at-reactor spent fuel storage pools and ISFSIs.
- 12 The special-pathway-receptors analysis is an important part of the environmental justice
- analysis because consumption patterns may reflect the traditional or cultural practices of
- minority and low-income populations in an area, such as migrant workers or Native Americans.
- 15 Traditional use of an area can be indicative of properties or resources that are historically
- 16 significant for a living community to maintain its cultural heritage. These places—called
- 17 traditional cultural properties—are discussed in Section 3.11 of this draft GEIS. For example, in
- the Prairie Island Nuclear Generating Plant license renewal review, the Prairie Island Indian
- 19 Community provided NRC information about the traditional use of Prairie Island as a summer
- 20 encampment for fishing, hunting, gathering medicines and foods, and raising crops. During the
- 21 review, the Prairie Island Indian Community also expressed concern about native plants on
- 22 Prairie Island being displaced by invasive species and human health impacts associated with
- the use of plants that are culturally significant to the Prairie Island Indian Community.
- 24 Operating nuclear power plants must have a comprehensive radiological environmental
- 25 monitoring program to assess the impact of site operations on the environment. During plant
- operations, nuclear power plant operators collect samples from aquatic pathways (e.g., fish,
- 27 surface water, and sediment) and terrestrial pathways (e.g., airborne particulates, radioiodine,
- 28 milk, food products, crops, and direct radiation). Contaminant concentrations found in native
- 29 vegetation, crops, soils, sediment, surface water, fish, and game animals in areas surrounding
- 30 nuclear power plants are usually quite low (i.e., at or near the threshold of detection) and are
- 31 seldom above background levels (NRC 2013a).

### 32 3.4 Climate and Air Quality

- 33 This section describes the local and regional climate, air quality, and sources of greenhouse gas
- 34 emissions during continued storage.

#### Affected Environment

#### 1 3.4.1 Climate

- 2 This section describes the climate near spent fuel pools and at-reactor ISFSIs. For this
- 3 resource area, the License Renewal GEIS (NRC 2013a) provides the baseline description of the
- 4 affected environment at the start of continued storage. As described in the License Renewal
- 5 GEIS, weather conditions at nuclear power plant sites vary depending on the year, season, time
- 6 of day, and site-specific conditions, such as whether the site is located near coastal zones or in
- 7 or near terrain with complex features (e.g., steep slopes, ravines, and valleys). These
- 8 conditions can be generally described by climate zones according to average temperatures. On
- 9 the basis of temperature alone, there are three major climate zones: polar, temperate, and
- 10 tropical. Within each of the three major climate zones, there are marine and continental
- 11 climates. Areas near an ocean or other large body of water have a marine climate. Areas
- 12 located within a large landmass have a continental climate. Typically, areas with a marine
- 13 climate receive more precipitation and have a more moderate climate. A continental climate
- has less precipitation and a greater range in climate. Regional or localized refinements in
- 15 climate descriptions and assessments can be made by considering other important climate
- variables and climate-influencing geographic variables, such as precipitation, humidity, surface
- 17 roughness, proximity to oceans or large lakes, soil moisture, albedo (i.e., the fraction of solar
- 18 energy [shortwave radiation] reflected from the Earth back into space), snow cover, and
- 19 associated linkages and feedback mechanisms. Localized microclimates can be defined by
- 20 considering factors such as urban latent and sensible heat flux and building-generated
- 21 turbulence. Both national and regional maximum and minimum average annual temperature
- 22 and precipitation climates over the 30 years from 1971 through 2000 are summarized in
- 23 Section D.2 in Appendix D of the License Renewal GEIS (NRC 2013a).
- 24 The frequency and intensity of tornadoes, straight winds, and wind-borne missiles are a
- consideration in the design of both spent fuel storage pools and dry cask storage systems.
- 26 Natural phenomena hazards, including design bases for high winds and wind-borne missiles are
- considered in the design bases of spent fuel storage facilities, as discussed in Section 4.18.

#### 3.4.2 Greenhouse Gases

28

- 29 Based on assessments by the Global Climate Research Program (GCRP) and the National
- 30 Academy of Sciences' National Research Council, the U.S. Environmental Protection Agency
- 31 (EPA) determined that potential changes in climate caused by greenhouse gas (GHG)
- 32 emissions could endanger public health and welfare (74 FR 66496). The EPA indicated that,
- 33 while ambient concentrations of GHGs do not cause direct adverse health effects (such as
- respiratory or toxic effects), public health risks and impacts can result indirectly from changes in
- 35 climate. Based on EPA's determination, the NRC recognizes that GHGs contribute to climate
- 36 change, climate change can affect health and the environment, and mitigation actions are
- 37 necessary to reduce impacts. The NRC considers carbon dioxide and other GHG emissions in
- 38 its environmental reviews, and includes consideration of emissions from construction and

Affected Environment

- 1 operation of a facility (NRC 2009b). NRC guidance (NRC 2010, 2011a, 2013d) also addresses
- 2 consideration of GHGs and carbon dioxide in its environmental reviews for new power reactors.
- 3 Historically, long-term carbon dioxide levels extending back 800,000 years have ranged
- 4 between 170 and 300 parts per million; the GCRP estimates that present-day carbon dioxide
- 5 concentrations are about 385 parts per million (GCRP 2009).
- 6 According to GCRP estimates, carbon dioxide levels at the end of the century will range
- 7 between 500 and 900 parts per million (GCRP 2009). This corresponds with, at worst, a
- 8 projected increase in average temperature through the end of the century (around 2090) of
- 9 between 4° to 6°C (7° to 11°F) (GCRP 2009). The GCRP also presented the projected change
- in precipitation from the "recent past" (1961 to 1979) through the end of the century (around
- 11 2090). Further, the GCRP forecasts that future precipitation will increase in northern areas,
- while southern areas, particularly in the West, will become drier (GCRP 2009). These estimates
- assume that no policies explicitly designed to address climate change are adopted.

#### 3.4.3 Criteria Pollutants

- 15 The EPA has set National Ambient Air Quality Standards (NAAQS) (40 CFR Part 50) for six
- 16 criteria pollutants, including sulfur dioxide, nitrogen dioxide, carbon monoxide, ozone, particulate
- matter (PM; PM<sub>10</sub>, and PM<sub>2.5</sub>), and lead. Primary NAAQS specify maximum ambient (outdoor
- air) concentration levels of the criteria pollutants with the aim of protecting public health with an
- 19 adequate margin of safety. 1 Secondary NAAQS specify maximum concentration levels with the
- 20 aim of protecting public welfare.<sup>2</sup> States can have their own State Ambient Air Quality
- 21 Standards. State Ambient Air Quality Standards must be at least as stringent as the NAAQS,
- 22 and they can include standards for additional pollutants. If a State has no standard
- corresponding to one of the NAAQS, then the NAAQS apply. EPA's Tribal Authority Rule
- 24 (63 FR 7254) also identifies provisions of the Clean Air Act that treat eligible Federally
- 25 recognized tribes as a state.

<sup>1</sup> Based on EPA regulations, primary (health-based) standards are requisite to protect public health with an "adequate margin of safety" is intended to address uncertainties associated with inconclusive evidence, and to provide a reasonable degree of protection against hazards that research has not yet identified.

\_

14

<sup>&</sup>lt;sup>2</sup> Based on EPA regulations, secondary (welfare-based) standards are requisite to protect the "public welfare" from any known or anticipated adverse effects. Welfare effects include "effects on soils, water, crops, vegetation, man-made materials, animals, wildlife, weather, visibility and climate…" (Hassett-Sipple 2011).

#### Affected Environment

1 The EPA generally designates	s a nonat	tainment
--------------------------------	-----------	----------

- 2 area based upon air quality monitoring data or
- 3 modeling studies that show the area violates, or
- 4 contributes to violations of the national standard.
- 5 The area also is referred to as an air quality
- 6 control region, which the EPA designates for air
- 7 quality management purposes and which
- 8 typically consists of one or more counties. The
- 9 EPA designates the area as attainment/
- 10 unclassifiable if the area meets the standard or
- 11 expects to meet the standard despite a lack of
- 12 monitoring data or modeling studies. After the
- 13 air quality in a nonattainment area improves so
- that it no longer violates or contributes to
- 15 violations of the standard and the State or Tribe
- 16 adopts an EPA-approved plan to maintain the
- 17 standard, EPA can re-designate the area as
- 18 attainment. These areas are known as
- maintenance areas. In the License Renewal GEIS (NRC 2013a), the NRC identified operating
- 20 plants located within or adjacent to counties with designated nonattainment areas. EPA
- 21 periodically reviews ambient pollution concentrations throughout the country and reclassifies
- 22 the attainment status of areas. Attainment designation status for areas is presented in
- 23 40 CFR Part 81.
- 24 Each State develops an implementation plan that includes a strategy for attaining or maintaining
- 25 the NAAQS, modeling that demonstrates attainment or maintenance, and various rules,
- 26 regulations, and programs that provide the necessary air pollutant emissions reductions. On
- 27 tribal lands, Federally recognized Indian tribes can develop their own tribal implementation plan,
- 28 similar to State implementation plans. If the State or Tribe fails to submit a required plan, EPA
- 29 can promulgate a plan known as a Federal implementation plan. In accordance with
- 30 Section 176(c) of the Clean Air Act and the General Conformity Regulations (40 CFR Part 51
- and Part 93), the NRC must analyze its licensing actions to ensure that its Federal action
- 32 conforms to any applicable implementation plan. Conformity determinations are required when
- a department, agency, or instrumentality of the Federal government engages in, supports in any
- 34 way or provides financial assistance for, licenses or permits, or approves any activity to ensure
- 35 that the activity conforms to an applicable implementation plan. Currently, the General
- 36 Conformity Regulations (40 CFR Part 51 and Part 93) apply to all Federal actions that are taken
- in nonattainment or maintenance areas.
- 38 The NRC will evaluate and document the need for a conformity determination for the activities
- 39 within its authority that require an NRC license. These evaluations are completed as part of

Three EPA Air Quality Designations

- NonAttainmentNonattainment: Any area that does not meet (or that contributes to ambient air quality in a nearby area that does not meet) the national primary or secondary ambient air quality standard for the pollutant.
- NonaAttainment: Any area (other than an area identified in clause (i)) that meets the national primary or secondary ambient air quality standard for the pollutant.
- Unclassifiable: Any area that cannot be classified on the basis of available information as meeting or not meeting the national primary or secondary ambient air quality standard for the pollutant.

#### Affected Environment

- 1 licensing actions involving new reactors, reactor license renewal, and any specifically licensed
- 2 ISFSI. Most NRC licensing actions involve emissions well below de minimis levels established
- 3 by EPA in the General Conformity Regulations (e.g., 100 tons per year for nitrogen oxide
- 4 emissions [a precursor to ozone] in maintenance areas). As described further in Chapter 4,
- 5 emissions of criteria pollutants during continued storage are likely to remain below *de minimis*
- 6 levels at all sites, and a general conformity determination would not be required.

### 7 3.5 Geology and Soils

- 8 This section describes the geology and soils that have the potential to be affected by continued
- 9 storage of spent fuel.
- 10 The geologic environment of a nuclear power plant consists of the regional physiography,
- 11 tectonic setting, and composition and physical properties of the bedrock and sedimentary strata
- 12 underlying the site. Geologic hazards are also a condition of the geologic environment,
- including faulting and seismicity (NRC 2013a). Seismic hazards are the most ubiquitous of the
- 14 geologic hazards, and almost all parts in the United States are subject to some potential for
- 15 earthquake-induced vibrations. The likelihood and intensity of earthquake-induced vibratory
- 16 ground motion at reactors depend on two factors. First, the number, frequency, and location of
- 17 earthquakes depend on the site's tectonic setting, tectonic activity, and nature of the seismic
- sources. Second, the physical characteristics of bedrock and soils beneath the site determine
- 19 how earthquake energy is attenuated or amplified as it travels from the earthquake sources to
- 20 the site. Both factors are integral to the development of the earthquake hazard assessments
- 21 that form the bases for the seismic design of spent fuel pools and dry cask storage systems.
- 22 Natural phenomena hazards in the design basis of spent fuel storage facilities, including seismic
- 23 design, are addressed in Section 4.18, "Environmental Impacts of Postulated Accidents."
- 24 The general characteristics of nuclear power plants are discussed in Section 2.1.1 of this draft
- 25 GEIS, in the License Renewal GEIS, and in environmental statements and environmental
- 26 impact statements prepared for initial construction and operation of nuclear power plants. All
- 27 safety-related structures (e.g., seismic category 1 structures) at nuclear power plants are
- 28 founded either on competent natural or engineered strata to ensure that no safety-related
- 29 facilities are constructed in potentially unstable materials (NRC 2013a).
- 30 During construction of nuclear power plants, soil is disturbed for buildings, roads, parking
- 31 lots, underground utilities (including cooling water system intake and discharge systems),
- 32 aboveground utility structures (including transmission lines), cooling towers, and other
- 33 structures (NRC 2013a), including at-reactor ISFSIs, which are usually constructed during
- 34 nuclear power plant operations. Nuclear power plant sites range in size from 34 ha (84 ac)
- at the San Onofre plant in California to 5702 ha (14,090 ac) at the Clinton plant in Illinois.

#### Affected Environment

- 1 At-reactor ISFSIs range in size from 0.06 to 6 ha (0.15 to 15 ac). The proportion of land that
- 2 remains undisturbed or undeveloped by construction activities varies from site to site.
- 3 Soils form over time in response to weathering and erosion of parent materials (underlying
- 4 bedrock or sediments), and as soils mature, they develop distinct horizons or layers that have
- 5 varying properties and potential uses. Across the United States, soils have a variety of
- 6 compositions and related physical properties, depending on the local geologic conditions and
- 7 climate. The degree of infiltration and the relative movement of groundwater or contaminants
- 8 through the soils depend on these physical properties.
- 9 The geologic resources in the vicinity of each nuclear plant and at-reactor ISFSI vary with the
- 10 location and land-use activities. For example, where mining operations occur (e.g., sand and
- 11 gravel pit operations or quarrying for crushed stone), there is little if any interaction between
- 12 plant operations and local mining industries. However, some nuclear plants may purchase
- materials for landscaping and site construction from local sources. Commercial mining or
- 14 quarrying operations are not allowed within nuclear power plant boundaries (NRC 2013a).

### 15 3.6 Surface-Water Quality and Use

- 16 This section describes the surface water use and quality that could be affected by the continued
- 17 storage of spent fuel in spent fuel pools and at-reactor ISFSIs.
- 18 Because nuclear reactor operations rely predominantly on water for cooling, most nuclear power
- 19 plant sites are located near reliable sources of water. These sources are often surface
- 20 waterbodies such as rivers, lakes, oceans, bays, and reservoirs and other man-made
- 21 impoundments (NRC 2013a). The single exception is the Palo Verde Nuclear Generating
- 22 Station in Arizona, which uses treated municipal wastewater for cooling water. Of the 65 sites in
- the United States that contain NRC-licensed nuclear power plants, 32 are located near rivers,
- 24 22 near lakes and reservoirs, 5 near oceans, and 5 near estuaries and bays. These
- 25 waterbodies form part of the affected environment for storage of spent fuel in spent fuel pools
- and at-reactor ISFSIs. Local drainage features at and near nuclear power plant sites, such as
- 27 creeks and small streams, provide avenues for surface-water movement and interaction with
- 28 surface waterbodies. Depending on regional precipitation regimes, local topography, and
- 29 drainage patterns, operation of spent fuel pools and at-reactor ISFSIs may affect the availability
- and quality of these nearby surface-water resources.
- 31 Provisions of the Clean Water Act regulate the discharge of pollutants into waters of the
- 32 United States. Discharges of cooling water and other plant wastewaters are monitored through
- 33 the National Pollution Discharge Elimination System (NPDES) program administered by the
- 34 EPA, or, where delegated, individual States. An NPDES permit is developed with two levels of
- 35 controls: (1) technology-based limits and (2) water quality-based limits. NPDES permit terms

Draft NUREG-2157 3-18 September 2013

#### Affected Environment

- 1 may not exceed 5 years, and the applicant must reapply at least 180 days prior to the permit
- 2 expiration date. The NPDES permit contains requirements that limit the flow rates and pollutant
- 3 concentrations that may be discharged at permitted outfalls. Biocides and other contaminants
- 4 in discharged cooling waters are governed by NPDES permit restrictions to reduce the potential
- 5 for toxic effects on nontargeted organisms (e.g., native mussels and fish). NPDES permits
- 6 impose temperature limits for effluents (which may vary by season) and/or a maximum
- 7 temperature increase above the ambient water temperature (referred to as "delta-T," which also
- 8 may vary by season). Other aspects of the permit may include the compliance measuring
- 9 location and restrictions against plant shutdowns during winter to avoid drastic temperature
- 10 changes in surface waterbodies. The permit also may include biological monitoring parameters
- that are primarily associated with the discharge of cooling water.
- 12 Wastewater discharge is also covered through NPDES permitting, and it includes biochemical
- monitoring parameters. Conditions of discharge for each plant are specified in its NPDES
- permit issued by the State or EPA. Most plants have a stormwater management plan, with the
- 15 parameter limits of the storm water outfalls included in the NPDES permit. Plants also may
- have a spill prevention, control, and countermeasures plan that provides information on
- potential liquid spill hazards and the appropriate absorbent materials to use if a spill occurs.
- 18 In an effort to minimize or eliminate impacts to the water quality of receiving waterbodies, best
- management practices are typically included as conditions within NPDES permits. Best
- 20 management practices are measures used to control the adverse stormwater-related effects of
- 21 land disturbance and development. They include structural devices designed to remove
- 22 pollutants, reduce runoff rates and volumes, and protect aquatic habitats. Best management
- practices also include nonstructural or administrative approaches, such as training to educate
- staff on the proper handling and disposal of potential pollutants.
- 25 After cessation of reactor operations at the nuclear power plant sites, water use would be
- 26 reduced to spent fuel pool cooling, radiation protection for workers, maintenance, human
- 27 consumption, and personal hygiene.

28

### 3.7 Groundwater Quality and Use

- 29 This section describes the groundwater use and quality that could be affected by the continued
- 30 storage of spent fuel in spent fuel pools and at-reactor ISFSIs.
- 31 Groundwater, which has been used as a water supply source throughout recorded history, is
- 32 found in the voids of unconsolidated geologic materials (e.g., sand and gravel), in fractures of
- 33 consolidated rocks (e.g., sedimentary, metamorphic, igneous, and volcanic rocks), and in
- 34 conduits/channels of carbonates (e.g., limestone and dolomites). Where groundwater can be
- 35 found in the subsurface depends on the geologic history of an area. The quantity and quality of

#### Affected Environment

- 1 groundwater for domestic uses depends on site-specific conditions. Anthropogenic impacts
- 2 may affect groundwater quality, but those impacts also are site specific. Both unconfined and
- 3 confined aguifers that can provide a potential water supply source for domestic use may exist
- 4 beneath a nuclear power plant site. The type of aquifers and their properties at nuclear power
- 5 plant sites are site specific and can vary considerably.
- 6 In the eastern United States, most nuclear power plant sites are located in two large regional
- 7 groundwater provinces: (1) the first is composed of the Atlantic and Eastern Gulf coastal plain,
- 8 the Southeastern coastal plain, and the Gulf of Mexico coastal plain; and (2) the second is
- 9 composed of the Central Glaciated and the Central Nonglaciated plains (Back et al. 1988). The
- 10 first groundwater province, which extends from New Jersey south to Florida and west along the
- Gulf of Mexico, includes aguifers that have moderate to very high transmissivity values,
- moderate to high recharge rates, and moderate- to high-yield wells. In contrast, the second
- 13 groundwater province, which includes the Great Lakes and upper Midwest, includes aquifers
- 14 that have moderate to high transmissivity values, lower recharge rates, and low- to moderate-
- 15 yield wells.
- 16 In addition, several nuclear power plant sites are located in the Piedmont and Blue Ridge and
- 17 the Appalachian Plateau and Valley and Ridge groundwater regions (Back et al. 1988).
- 18 Aguifers in the Piedmont and Blue Ridge region have low transmissivity values, and while
- recharge rates are moderate to high, typical wells have very low yields. By contrast, aquifers in
- the Appalachian Plateau and Valley and Ridge have moderate to high transmissivity values,
- 21 moderate to high recharge rates, and low to moderate-yield wells.
- 22 Two of the four nuclear power plant sites located in the western United States use cooling water
- 23 from the Pacific Ocean. These two nuclear power plants are located in the Pacific Coast Range
- 24 region of California. The geologic complexity of this region creates diverse hydrogeologic
- conditions. Another power plant in the west uses cooling water from the Columbia River, which
- 26 dissects the prolific bedded basalt aquifer system of the Columbia Lava Plateau, while the
- 27 fourth, located in the Central Alluvial Basins of the arid desert southwest, uses treated municipal
- wastewater for cooling (Back et al. 1988).
- 29 Many of the nuclear power reactor sites in the United States that are adjacent to lakes, rivers,
- 30 reservoirs, and engineered cooling ponds are constructed on unconsolidated stream, glacial,
- and lake deposits that host shallow, unconfined to semi-confined aquifers (Back et al. 1988).
- 32 Where unconsolidated permeable deposits are thin or not inter-bedded with lower permeability
- 33 sediments, local groundwater flow systems may be hydraulically connected to deeper, regional
- 34 to sub-regional groundwater flow systems in underlying permeable unconsolidated deposits,
- 35 coarse-grained sandstone, carbonate units with solution features, and folded or fractured
- 36 crystalline rocks. Where shallow aguifers are immediately underlain by thick, impermeable
- 37 shale or massive, unjointed carbonate strata, there is likely little or no hydraulic connection with
- deeper, regional groundwater flow systems.

#### Affected Environment

- 1 Contaminants may enter an aquifer system and be transported with the hydraulic gradient. The
- 2 direction and rate of contaminant transport will depend on the site-specific properties of the
- 3 aquifer. For relatively permeable aquifers with a substantial hydraulic gradient, contaminants
- 4 would be transported down-gradient quickly. For relatively permeable aquifers with a low
- 5 hydraulic gradient, contaminants would move very slowly down-gradient. Typically, a
- 6 contaminant plume would be elongated in the direction of the hydraulic gradient because
- 7 transverse mixing (transverse dispersion) is much less than in the groundwater flow direction
- 8 (longitudinal dispersion) (Todd 1960). For relatively low permeable aquifers, contaminants
- 9 would move very slowly.
- 10 As noted in the License Renewal GEIS (NRC 2013a), leaks and spills during the licensed life for
- operation at reactors have resulted in groundwater and soil contamination. Industrial practices
- 12 involving the use of solvents, heavy metals, or other chemicals and unlined wastewater lagoons
- have the potential to contaminate site groundwater, soil, and subsoil. Contamination is subject
- 14 to State- and EPA-regulated cleanup and monitoring programs (NRC 2013a). In addition,
- radionuclides, particularly tritium, have been released to groundwater at many plants.
- 16 Underground system leaks of process water also have been discovered in recent years at
- 17 several plants. A description of spent fuel pool leaks at NRC-licensed facilities is included in
- 18 Appendix E.
- 19 Because tritium travels through groundwater faster than most other radionuclides, tritium is
- 20 generally the first radionuclide to be identified in groundwater after a radioactive spill or leak.
- 21 There are 65 locations in the United States where commercial nuclear power plants are
- 22 operating. Records indicate that, at some time during their operating history, 42 of these sites
- 23 have had leaks or spills involving tritium concentrations in excess of the 20,000 pCi/L drinking
- 24 water standard established in the Safe Drinking Water Act. Nineteen sites are currently
- reporting tritium concentrations, from a leak or spill, in excess of 20,000 pCi/L onsite. However,
- 26 no site is currently detecting tritium in excess of 20,000 pCi/L offsite, or in drinking water
- 27 (NRC 2012c).
- 28 On June 17, 2011, the NRC issued the Decommissioning Planning Rule (76 FR 35512). This
- rule, through changes to the regulations at 10 CFR 20.1406 and 20.1501, requires licensees to
- 30 "... minimize the introduction of significant residual radioactivity into the site, including the
- 31 subsurface, and to perform radiological surveys to identify the extent of significant residual
- 32 radioactivity at their sites, including the subsurface" (NRC 2012d). As a result, all currently
- 33 operating NRC-licensed nuclear power plants and any nuclear power plant that may be built in
- 34 the future are required to perform groundwater monitoring to determine the extent of any
- existing contamination and to aid in the timely detection of any future contamination. Timely
- 36 detection of leakage will allow licensees to identify and repair leaks and employ mitigation
- 37 measures, as necessary, to minimize or eliminate any environmental impacts that would result
- 38 from leaks.

#### Affected Environment

- 1 Licensees that have implemented a groundwater monitoring program consistent with the
- 2 Nuclear Energy Institute Groundwater Protection Initiative are considered to have an adequate
- 3 program for the purposes of the Decommissioning Planning Rule (NRC 2011b). Additional
- 4 discussion pertaining to groundwater monitoring can be found in Appendix E of this draft GEIS.

### 5 3.8 Terrestrial Resources

- 6 This section describes the general terrestrial resources that could be affected by continued
- 7 storage of spent fuel in spent fuel pools and at-reactor ISFSIs. Terrestrial plant and animal
- 8 communities found on land may be subject to potential effects associated with spent fuel
- 9 storage facilities (wet storage in spent fuel pools or dry storage in casks).
- 10 Nuclear power plants (which include spent fuel pools) and associated at-reactor ISFSIs (which
- are located on nuclear power plant sites) are sited in a wide variety of terrestrial habitat types
- 12 from coastal to intermountain landscapes. Terrestrial habitats vary widely depending on their
- 13 ecoregion, or geographic location especially in relation to the climate, landforms, and soil
- 14 characteristics. Surrounding land uses and land forms (e.g., deserts and mountains)
- 15 significantly influence the local and regional biodiversity and ecosystem. For example, an arid
- 16 desert location is likely to have less biodiversity than a temperate rainforest. In addition,
- 17 impacts at the local level in the immediate vicinity of nuclear power plants and associated
- 18 at-reactor ISFSIs that have relatively intact, functioning ecosystems because of the lack of
- 19 extensive development and disturbance would provide higher quality habitat and biodiversity as
- 20 opposed to heavily industrialized areas where larger areas of habitat loss and disturbances
- 21 decreases habitat quality and biodiversity.
- 22 For the purposes of this analysis, terrestrial ecological resources are described in terms of
- 23 upland vegetation and habitats, lowland and wetland vegetation and habitats, and wildlife.

#### 24 3.8.1 Upland Vegetation and Habitats

- 25 In general, upland terrestrial vegetation and habitats include habitats such as forests,
- 26 grasslands, and shrublands as opposed to lowland areas. These habitats experience changes,
- 27 called succession, within the vegetation communities in response to land-disturbing activities.
- 28 The level of disturbance varies by land-use management activities (see Section 3.1). Typically,
- 29 areas within the security fence at a nuclear power plant and associated at-reactor ISFSI have
- 30 been modified by construction and maintenance activities and are maintained as modified
- 31 landscapes for operational and security purposes. Some of these areas could contain relatively
- 32 undisturbed habitat. Disturbed habitats are characterized mainly by grasses, forbs, and shrubs
- 33 that represent the early successional stage. A maintenance activity, such as mowing and
- 34 herbicide or pesticide applications, limits the diversity and maturity of plant species that are
- 35 present. After construction of nuclear power plants and during maintenance activities, non-

#### Affected Environment

- 1 native plant species and weeds often replace the naturally occurring vegetation while natural
- 2 forest or shrubland in various degrees of disturbance may be present outside the security fence
- 3 (NRC 2013a). The affected habitats for continued storage would be similar to habitats
- 4 described in the License Renewal GEIS because spent fuel pools and at-reactor ISFSIs are
- 5 located at the nuclear power reactor sites described in the License Renewal GEIS.
- 6 Several operational activities at nuclear power plants may have effects on upland vegetative
- 7 communities and habitats. As described in License Renewal GEIS (NRC 2013a), terrestrial
- 8 habitats near nuclear power plants can be subject to small amounts of radionuclides.
- 9 Radionuclides, such as tritium, and other constituents in cooling water systems, such as
- 10 biocides, that enter shallow groundwater can also be taken up by terrestrial plant species.
- 11 Maintenance activities along nuclear power plant transmission line corridors (cutting vegetation
- and using herbicides) within the property boundary of a nuclear power plant can contribute to
- 13 habitat fragmentation and affect the distribution of plant and animal species in areas near the
- 14 corridors. Nuclear power plants with closed-cycle cooling water systems may deposit water
- 15 (and salt) droplets on vegetation and increase humidity in the area relatively close to the cooling
- 16 towers during the period that the spent fuel pool is operated. In addition, heat dissipated during
- 17 power plant operations by a combination of radiation, conduction, and convection can expose
- 18 terrestrial habitats to elevated temperatures (NRC 2013a).

#### 19 3.8.2 Lowland and Wetland Vegetation and Habitats

- 20 Lowlands along rivers, streams, and coastlines may include floodplains and several types of
- wetlands (riverine, palustrine, lacustrine, estuarine, and marine) that support fish and wildlife.
- 22 As of 2007, wetlands covered an average of 3 percent of the land area near nuclear power
- plants and at-reactor ISFSIs, as mapped by the National Wetland Inventory (FWS 2007).
- Wetlands exclude permanently flooded areas that occupy, on average, about 10 percent of the
- area within 8 km (5 mi) of nuclear power plants (NRC 2013a). Wetland vegetation is
- 26 hydrophytic (i.e., able to withstand waterlogged conditions) whether anchored on relatively dry
- 27 land or in standing water. Depending on the wetland type, vegetation can vary widely from
- 28 flowering plants, grasses, shrubs (reeds, sedges, and rushes), ferns, and trees.
- 29 During the initial nuclear power plant license periods, wetlands near nuclear power plants were
- 30 affected by construction and operation activities (e.g., maintaining power line corridors, dredging
- 31 wetland sediments, and sediment disposal) that caused storm water runoff, changes in
- 32 vegetative plant community characteristics, altered hydrology, decreased water quality, and
- 33 sedimentation. Some wetlands have been affected by nuclear power plant cooling systems that
- 34 can increase the salinity of stream segments, increase water temperatures, and introduce
- 35 contaminants to wetlands that receive groundwater discharge. However, wetlands have also
- 36 been created at some power plants that use cooling ponds (NRC 2013a).

#### Affected Environment

#### 1 **3.8.3 Wildlife**

- 2 Terrestrial animals (i.e., land mammals, insects, birds, amphibians, and reptiles) in the vicinity of
- 3 a nuclear power plant and associated at-reactor ISFSI are typical of species found in a
- 4 particular ecoregion and vary widely across the United States. The removal of vegetation
- 5 during plant construction and operations have affected the habitat quality and, at some sites,
- 6 reduced the available habitat by hundreds of acres. Wildlife biodiversity and ecological function
- 7 in disturbed areas of nuclear power plant sites, including at-reactor ISFSIs, is different than in
- 8 undisturbed areas, in part because the wildlife communities supported by disturbed areas are
- 9 different than those that undisturbed areas support (NRC 2013a). Disruptive human activities
- 10 (e.g., noise, ground vibrations, mechanical equipment, vehicles, and physical obstructions) also
- 11 repel animals that are less tolerant to such disturbances. At the beginning of continued storage,
- 12 these disturbed and undisturbed areas will be identical to the areas that existed during
- 13 operations.

27

- Maintenance activities along nuclear power plant transmission line corridors within the property
- 15 boundary of the plant, which will continue for during continued storage, affects the distribution of
- 16 plant and animal species in areas near the corridors and expose wildlife to nonionizing radiation
- 17 exposure from transmission line electromagnetic fields (NRC 2013a).
- 18 Wildlife species that rely on and use the water resources at the reactor site will continue to be
- 19 affected by continued storage. For example, the ongoing use of the spent fuel pool cooling
- 20 system could introduce hazards to some wildlife and could create water-use conflicts with
- 21 wildlife in the area. Wildlife species that occupy onsite habitats are exposed to a variety of
- 22 contaminants and factors associated with nuclear power plant and at-reactor ISFSI operations
- 23 and maintenance. The maintenance required for landscaped areas generally keeps the
- 24 diversity of wildlife at a reduced level compared to unmaintained surrounding habitats. Wildlife
- 25 species within the security areas are typically limited by the low quality of the habitat present
- and generally include common species adapted to industrial developments (NRC 2013a).

### 3.9 Aquatic Ecology

- 28 This section describes the general aquatic resources that could be affected by the continued
- 29 storage of spent fuel in spent fuel pools and at-reactor ISFSIs. Aquatic biota found in water,
- 30 may be subject to potential effects associated with spent fuel storage facilities (wet storage in
- 31 spent fuel pools or dry storage in casks).
- 32 The information contained in the following sections is a brief summary of aquatic resources
- 33 known to exist near nuclear power plant sites which include spent fuel pools and associated
- 34 at-reactor ISFSIs. The majority of this information comes from the License Renewal GEIS
- 35 (NRC 2013a), which describes a range of potentially affected aquatic resources that may be

#### Affected Environment

- 1 found in the vicinity of nuclear power plants. The affected environment for continued storage
- 2 would be similar to the affected environment described in the License Renewal GEIS because
- 3 spent fuel pools and at-reactor ISFSIs are located within power reactor sites, and the end of
- 4 reactor operations would not significantly alter the affected environment for these resources. A
- 5 more detailed account of the range of aquatic environments existing at these facilities can be
- 6 found in the License Renewal GEIS.
- 7 Nuclear power plant sites must be located near waterbodies that are large enough to
- 8 adequately meet the demands of a plant's cooling systems. At-reactor ISFSIs are generally
- 9 located near power plants. Therefore, nuclear power plant sites are usually placed near marine
- and estuarine coastal areas, on the Great Lakes, and along major rivers and reservoirs. A few
- power plants are sited near small streams (e.g., the V.C. Summer plant in South Carolina and
- the Clinton plant in Illinois), and initial construction activities included impounding the streams to
- 13 create cooling ponds or reservoirs.
- 14 To establish the affected environment for this analysis, aquatic resources are described in terms
- of aquatic habitats (freshwater rivers, reservoirs, and lakes and coastal estuarine and marine
- systems) and aquatic biota (fish, macroinvertebrates, zooplankton, phytoplankton and
- 17 macrophytes, other aquatic vertebrates and invertebrates, and aquatic vegetation).

#### 18 3.9.1 Aquatic Habitats

- 19 A wide range of aquatic habitats occur in the vicinity of U.S. nuclear power plant sites due to
- 20 differences in geographies, physical conditions (e.g., substrate type, temperature, turbidity, and
- 21 light penetration), chemical conditions (e.g., dissolved oxygen levels and nutrient
- 22 concentrations), biological interactions (e.g., consumption of various algal and invertebrate
- 23 species that provide habitats, such as sea grass or shellfish beds), seasonal influences, and
- 24 man-made modifications. The interactions of these factors often define the specific type of
- 25 aquatic habitats and communities within a particular area. Three main aquatic ecosystem types
- occur near nuclear power plant sites: freshwater, estuarine, and marine ecosystems.

#### 27 3.9.1.1 Freshwater Systems

- 28 Freshwater systems are generally classified into two groups based on the degree of water
- 29 movement. Lentic systems are waterbodies with standing or slow-flowing water, such as ponds,
- 30 lakes, reservoirs, and some canals. During warmer months, the upper and lower depths will
- 31 stratify or become two layers that have different oxygen content and nutrient status. Lotic
- 32 habitats, on the other hand, feature moving water and include natural rivers and streams and
- 33 some artificial waterways. Most lotic habitats do not stratify (Morrow and Fischenich 2000).
- 34 Some freshwater aquatic species may occur in both lentic and lotic habitats. However, many
- 35 species are adapted to the physical, chemical, and ecological characteristics of one system or

#### Affected Environment

- 1 the other and the overall ecological communities
- 2 present within these aquatic ecosystem types differ
- 3 for different regions of the country (NRC 2013a).
- 4 A number of major rivers provide cooling water for
- 5 nuclear power plant sites. The geographic area,
- 6 gradient of the river bed, velocity of the current, and
- 7 source of nutrients and organic matter at the base of
- 8 the food chain will largely determine species
- 9 composition and ecological conditions within riverine
- 10 environments. In some instances, nuclear power
- 11 plants that use rivers for cooling are located on
- 12 sections of rivers that have been impounded,
- 13 creating reservoirs. Impoundment of a river can alter
- 14 ecological communities occurring in a given
- 15 waterbody by blocking movement of aquatic
- 16 organisms, changing flow and temperature
- 17 characteristics, adding chemical pollutants, and
- 18 introducing non-native species. Fish species in
- 19 numerous reservoirs are often stocked and managed
- 20 to support local recreational fisheries (NRC 2013a).
- 21 Littoral, pelagic, and profundal habitat zones are all
- 22 found within lentic systems and are classified on the
- 23 basis of water depth and light penetration in the
- 24 water. Littoral habitats refer to nearshore shallower
- 25 waters where sufficient light reaches the bottom to enable rooted plants to grow. Pelagic
- 26 habitats include open offshore waters where light intensity is great enough for photosynthesis to
- 27 occur. Profundal habitats are found in deep-water areas where light penetration is insufficient to
- 28 support photosynthesis (Armantrout 1998). Unique ecological communities inhabit each zone,
- 29 reflecting the preferences and tolerances of various aquatic species (NRC 2013a).
- 30 In the Great Lakes, species diversity and biomass of fish are greater nearshore than in the
- 31 offshore areas since these areas feature habitats and conditions that are favorable for most
- 32 species of Great Lakes fish for at least some portion of their life cycle (Edsall and Charlton
- 33 1997). Threats to the ecological integrity of the Great Lakes include eutrophication (nutrient
- 34 enrichment), land-use changes, overfishing, invasive species, and pollution (Beeton 2002).
- 35 Regulations and best management practices have been implemented to reduce nutrient
- inputs and control land use changes, such as shoreline alteration and destruction of wetlands.
- 37 Invasive species, however, have become a major problem as nonindigenous species gain
- 38 access to the Great Lakes. The introduction of invasive species can result in changes to
- 39 native ecological communities (NRC 2013a).

#### Aquatic Ecosystem Types

- Freshwater: Waters that contain a salt concentration or salinity of less than 0.5 parts per thousand (ppt) or 0.05 percent.
  - Lentic: Stagnant or slow-flowing fresh water (e.g., lakes and ponds).
  - Lotic: Flowing fresh water with a measurable velocity (e.g., rivers and streams).
- Marine: Waters that contain a salt concentration of about 30 ppt (e.g., ocean overlying the continental shelf and associated shores).
- *Estuarine*: Coastal bodies of water, where freshwater merges with marine waters. The waterbodies are often semi-enclosed and have a free connection with marine ecosystems (e.g., bays, inlets, lagoons, and ocean-flooded river valleys). Salinity concentrations fluctuate between 0 and 30 ppt, varying spatially and temporally due to location and tidal activity.

Affected Environment

#### 1 3.9.1.2 Estuarine Ecosystems

- 2 Brackish to saltwater estuarine ecosystems occur along the coastlines of the United States.
- 3 General habitat types found within estuarine ecosystems include the mouths of rivers, tidal
- 4 streams, shorelines, salt marshes, mangroves, sea grass communities, soft-sediment habitats
- 5 (e.g., mudflats and shellfish beds), and open water. Estuaries can serve as important staging
- 6 points during the migration of certain fish species providing a refuge from predation while
- 7 physiologically adjusting to the changes in salinity. Numerous marine fish and invertebrate
- 8 species spawn in or use estuaries as places for young fish to develop before moving to marine
- 9 habitats. Estuarine habitats also support important commercial or recreational finfish and
- 10 shellfish species (NRC 2013a).

#### 11 3.9.1.3 Marine Ecosystems

- Marine ecosystems occur along the coastline and offshore of the United States. General habitat
- 13 types within marine ecosystems include the rocky intertidal, rocky subtidal, deep-sea
- 14 communities, sea grass communities (e.g., kelp beds), soft-sediment communities (e.g., sandy
- bottom or mudflats), and the open water or pelagic habitats. Species often compete for space
- within rocky subtidal and intertidal habitats. The area where species eventually settle is often a
- 17 tradeoff between accommodating physiological stress and avoiding predation and/or
- 18 competition with other species. For example, lower depths may provide a more ideal habitat in
- terms of physical requirements (e.g., temperature, pressure, salinity, and avoiding desiccation),
- 20 but shallower areas may provide a refuge from predation. As a result, many organisms
- 21 (including seaweeds, invertebrates, and some fish) that use rocky subtidal and intertidal habitats
- are restricted to a depth zone that balances physiological and biological pressures (Witman
- 23 1987). Marine habitats support important commercial or recreational finfish and shellfish
- 24 species (NRC 2013a).

#### 25 **3.9.2 Aquatic Organisms**

- 26 Aquatic organisms are known to occur near nuclear power plant sites. The following
- 27 discussions provide high-level overviews of aquatic organisms that are known to exist in
- 28 habitats near nuclear power plant sites. Additional details regarding aquatic organisms and
- 29 species that occur near nuclear power plant sites are provided in the License Renewal GEIS
- 30 (NRC 2013a).

#### 31 **3.9.2.1** Fish

- 32 Fish can be characterized as freshwater, estuarine, marine, and migratory (e.g., anadromous
- and catadromous) species. The first three categories are based on salinity regimes. For
- 34 example, freshwater fish usually inhabit waters with a salinity of less than 0.5 parts per
- 35 thousand (ppt), although some species can tolerate a salinity as high as 10 ppt; estuarine fish

#### Affected Environment

- 1 inhabit tidal waters with salinities that range between 0 and 30 ppt; and marine fish typically live
- 2 and reproduce in coastal and oceanic waters with salinities that are at or more than 30 ppt.
- 3 Migratory fish are generally categorized by their migratory patterns, or periodic movements that
- 4 result in regularly alternating between two or more separate habitats (Northcote 1978). For
- 5 example, anadromous species migrate from the ocean waters to freshwater to spawn, while the
- 6 opposite situation occurs for catadromous species. Amphidromous species also migrate
- 7 between fresh and saltwater, but these migrations are not related to the reproductive cycle.
- 8 Potamodromous species migrate entirely within a freshwater system (e.g., some species tend to
- 9 move to upstream areas for spawning) whereas oceanodromous species migrate entirely within
- 10 the ocean (e.g., some species tend to move northward as waters warm and southward as they
- 11 cool). A number of fish species that occur in the vicinity of the power plants are considered
- 12 commercially or recreationally important, while others serve as forage for those species
- 13 (NRC 2013a).
- 14 Fish are also categorized by the water depth that they inhabit. For example, pelagic fish live
- within the water column. Demersal fish live on or near the bottom of the sea floor (or bottom of
- the waterbody) and benthic fish live on the sea floor (or bottom of the waterbody). The
- 17 distribution of demersal and benthic fish is usually highly dependent on the type of substrate
- that lines the floor of the waterbody. For example, certain fish prefer soft, sandy bottom habitat,
- whereas other fish prefer rocky substrates with crevices in which to hide. Other typical bottom
- 20 water substrates that provide fish habitat include mud flats, kelp beds, submerged aquatic
- vegetation, salt marshes, mangroves, shellfish beds, and coral reefs.

#### 22 3.9.2.2 Aquatic Macroinvertebrates

- A broad range of aquatic macroinvertebrates may be found near nuclear power plant sites.
- 24 Macroinvertebrates are responsible for controlling key ecosystem processes, including primary
- production, decomposition, nutrient regeneration, water chemistry, and water clarity. Mussels
- consume plankton (i.e., planktivores) and are prey items for some fish and other vertebrates.
- 27 Macroinvertebrates require good water quality and physical habitat conditions that will support
- populations of their host fish species. Williams et al. (1993) reported that, of the nearly
- 29 300 native freshwater mussels in the United States and Canada, nearly 72 percent are
- 30 considered endangered, threatened, or of special concern, almost 5 percent are of
- 31 undetermined status, and less than 24 percent are considered stable. Mussels occur in the
- 32 vicinity of most plants that use freshwater as a cooling water source. Several species of
- 33 non-native freshwater mussels and clams have been introduced to the United States and have
- 34 reached nuisance levels. These species can alter trophic and nutrient dynamics of aquatic
- 35 ecosystems and displace native mussels. Many of the nuclear plants have programs in place to
- 36 monitor for these nuisance species and, as appropriate, to control them, usually using biocides
- 37 (NRC 2013a).

Affected Environment

#### 1 3.9.2.3 Zooplankton

- 2 Zooplankton are small animals that float, drift, or weakly swim in the water column of any
- 3 waterbody, and include, among other forms, fish eggs and larvae with limited swimming ability,
- 4 larvae of benthic invertebrates, medusoid forms of hydrozoans, copepods, shrimp, and krill
- 5 (Euphausiids). Plankton are often categorized by how and where they inhabit the water column,
- 6 including holoplankton (plankton that spend their entire lifecycle within the water column),
- 7 meroplankton (plankton that spend a portion of their lifecycle in the water column), and
- 8 demersal (benthic species that primarily reside on the seafloor but migrate into the water
- 9 column on a regular basis). Zooplankton is an important link between phytoplankton and fish or
- 10 other secondary consumers (NRC 2013a).

#### 3.9.2.4 Phytoplankton and Aquatic Macrophytes

- 12 Phytoplankton, also referred to as microalgae, contain chlorophyll and require sunlight to live
- and grow. Most phytoplankton are buoyant and float in the upper part of the ocean, where
- sunlight penetrates the water. Phytoplankton is an important food source for some invertebrate
- and fish species and is important for carbon fixation (converting carbon dioxide to organic
- 16 materials via photosynthesis). Periphyton (algae attached to solid submerged objects) includes
- 17 species of diatoms and other algae that grow on natural or artificial substrates.

#### 18 3.9.2.5 Other Aquatic Invertebrates and Vertebrates

- 19 Other important aquatic species include cephalopods (e.g., squid and octopus), marine
- 20 mammals (e.g., seals and whales), sea turtles, and reptiles. These species may be present
- 21 near at-reactor storage facilities; however, because of the significantly reduced water demands
- 22 for spent fuel pool cooling during continued storage, these larger organisms are more likely to
- 23 avoid being impinged or entrained by the cooling system, and are therefore not discussed in
- 24 Chapter 4 of this draft GEIS.

#### 25 3.9.2.6 Aquatic Vegetation

- 26 Aquatic vegetation, including kelp, submerged aquatic vegetation, and sea grasses, provide
- 27 important habitat for aquatic organisms and are often referred to as underground meadows or
- 28 forests. Aquatic vegetation provides food, structurally complex habitat, areas to hide from
- 29 predators, and spawning grounds for many aquatic species.

30

11

Affected Environment

### **3.10 Special Status Species and Habitats**

- 2 Several Federal and State acts protect aquatic and
- 3 terrestrial species and habitats. Federally listed
- 4 species, critical habitat, essential fish habitat (EFH),
- 5 and other special status species and habitats are
- 6 known to occur near nuclear power plant sites
- 7 (NRC 2013a). The License Renewal GEIS provides
- 8 additional details on the types of special status
- 9 species that have occurred near nuclear power
- 10 plants, such as sea turtles, fish, birds, and other
- 11 protected species.
- 12 Federally listed threatened and endangered species
- 13 and critical habitat are protected under the
- 14 Endangered Species Act of 1973 (ESA), while State-
- 15 listed species and habitats are protected under
- 16 provisions of various State regulations. Under the
- 17 ESA, the NRC must consult with the U.S. Fish and
- 18 Wildlife Service (FWS) and the National Marine
- 19 Fisheries Service (NMFS) for actions that could affect
- 20 Federally listed species or critical habitat. Prior to
- 21 initial licensing, the NRC would be required to consult
- 22 with the FWS and/or the NMFS under Section 7 of
- the ESA to determine the presence of and potential
- 24 impacts to any Federally listed species or critical
- 25 habitat at or near the site. Section 7 ESA
- 26 consultation could also be required after a license is
- 27 granted if operations could impact a listed species or
- 28 if a species is newly listed under ESA and that
- 29 species occurs near the NRC-licensed facility, as
- 30 described in more detail in Section 4.11. The
- 31 objective of the consultation is to identify and assess
- 32 potential impacts to listed species and critical habitat.
- 33 Any ongoing or proposed activity associated with the
- 34 operation or maintenance of spent fuel pools or
- 35 ISFSIs that has the potential to affect a listed species
- 36 requires that the NRC initiate consultation under Section 7 of the Endangered Species Act with
- 37 the FWS or the NMFS depending on the species. Additional information on how the
- 38 consultation process is used to identify, evaluate, and mitigate potential impacts to Federally
- 39 listed species and critical habitat is discussed in Chapter 4.

#### Terms Related to Threatened, Endangered, and Protected Species and Habitats

- Endangered Species: Animal or plant species in danger of extinction throughout all or a significant portion of its range.
- Threatened Species: Animal or plant species likely to become endangered within the foreseeable future throughout all or a significant portion of its range.
- Candidate Species: Animal or plant species for which the FWS or NMFS has on file sufficient information on vulnerability and threats to support a proposal to list it as endangered or threatened.
- Proposed Species: Animal or plant species that is proposed in the Federal Register to be listed under Section 4 of the Endangered Species Act.
- Critical Habitat: Specific geographic areas, whether occupied by a listed species or not, that are essential for its conservation and that have been formally designated by rule published in the Federal Register.
- Essential Fish Habitat: Those waters and substrates needed by Federally managed marine and anadromous fish for spawning, breeding, feeding, or growth to maturity.

#### Affected Environment

- 1 The Magnuson-Stevens Fishery Conservation and Management Act, as amended, calls for the
- 2 description, identification, and management of EFH to help conserve and manage Federal
- 3 fishery resources. EFH is defined as those waters and substrates that are necessary to fish for
- 4 spawning, breeding, feeding, or growth to maturity. Spent fuel pools that withdraw and
- 5 discharge water to marine, estuarine, and coastal waters near designated EFH have the
- 6 potential to affect EFH because they have a potential to alter, damage, or destroy EFH
- 7 components, thereby affecting the fishery resources that use them (NRC 2013a).
- 8 Marine mammals are protected under the Marine Mammal Protection Act of 1972, as amended,
- 9 which also assigns responsibility for managing cetaceans (i.e., porpoises and whales), and
- pinnipeds (i.e., seals, fur seals, and sea lions) to the NMFS. The Act prohibits, with certain
- exceptions, the "take" (i.e., harming) of marine mammals in U.S. waters. Both the Magnuson-
- 12 Stevens Act and Marine Mammal Protection Act are administered by the NMFS.
- 13 The Bald and Golden Eagle Protection Act of 1940, as amended, provides for the protection of
- the bald eagle (Haliaeetus leucocephalus) and the golden eagle (Aguila chrysaetos) by
- prohibiting the taking, possession, and commerce of these birds, their nests, or their eggs. The
- 16 Act prescribes criminal and civil penalties for persons violating the conventions identified in
- 17 16 USC 668. In addition, the Migratory Bird Treaty Act of 1918, as amended, protects migratory
- 18 birds included in the terms of the conventions identified in 16 USC 703. Both acts are
- 19 administered by the FWS.

20

### 3.11 Historic and Cultural Resources

- 21 This section describes the historic and cultural
- resources that could be affected by continued
- 23 storage. For the purposes of this draft GEIS, the
- area of potential effect is the area that may be
- 25 impacted by land disturbing activities or other
- 26 operational activities associated with continued
- storage of spent fuel (whether in spent fuel pools or
- at an at-reactor ISFSI) including the viewshed. This
- 29 determination is made irrespective of land ownership
- 30 or control. A description of these sites, including
- 31 spent fuel pools and at-reactor ISFSIs, is provided in
- 32 Section 2.1 of this draft GEIS.
- 33 Historic and cultural resources are the remains of
- 34 past human activity and include prehistoric era and
- 35 historic era archaeological sites, historic districts, buildings, or objects with an associated
- 36 historical, cultural, archaeological, architectural, community, or aesthetic value. Historic and

#### Historic Property (36 CFR 800.16(I)(1))

Any prehistoric or historic district, site, building, structure, or object included in, or eligible for inclusion in, the *National Register of Historic Places* maintained by the Secretary of the Interior. Historic properties also include artifacts, records, and remains that are related to and located within such properties. The term includes properties of traditional religious and cultural importance to an Indian Tribe or Native Hawaiian organization and that meet the *National Register* criteria.

#### Affected Environment

- 1 cultural resources also include traditional cultural properties that are important to a living
- 2 community of people for maintaining their culture. "Historic property" is the legal term for a
- 3 historic or cultural resource that is eligible for listing on the National Register of Historic Places
- 4 (NRHP) (NRC 2013a).
- 5 The National Historic Preservation Act of 1966, as amended (NHPA) requires Federal agencies
- 6 to take into account the effects of their undertakings on historic properties. Historic properties
- 7 are defined as resources that are eligible for listing on the NRHP. The criteria for NRHP
- 8 eligibility are listed in 36 CFR 60.4 and include, among other things, (1) association with
- 9 significant events that have made a significant contribution to the broad patterns of history,
- 10 (2) association with the lives of persons significant in the past, (3) embodiment of distinctive
- 11 characteristics of type, period, or method of construction, and (4) sites or places that have
- 12 yielded or may be likely to yield important information in history or prehistory (ACHP 2008). The
- 13 historic preservation review process (Section 106 of the NHPA) is outlined in regulations issued
- by the Advisory Council on Historic Preservation in 36 CFR Part 800.
- 15 The prehistoric era refers to the period before Europeans arrived in North America in the 1490s.
- 16 Some of the most heavily used areas during this period were along rivers, lakes, and the
- 17 seashore. These locations provided freshwater and the most abundant food sources, as well as
- the most efficient ways to travel. As a result, prehistoric era archaeological sites tend to be
- 19 found along these waterways. Prehistoric archaeological resources include small temporary
- 20 camps, larger seasonal camps that were revisited year after year, large village sites that were
- 21 occupied continuously over several years or potentially for centuries, or specialized-use areas
- 22 associated with fishing or hunting or with tool and pottery manufacture (NRC 2013a).
- 23 The historic era refers to the period after Europeans arrived in North America. Similar to
- 24 prehistoric populations, historic era sites tend to be clustered near waterways because water
- 25 provided a means for transportation and trade, and supported agriculture. Historic era
- 26 resources include farmsteads, mills, forts, residences, industrial sites (such as mines or canals),
- 27 and shipwrecks (NRC 2013a).
- 28 Traditional cultural properties are historic and cultural resources that are associated with cultural
- 29 practices or beliefs of a living community, and are often associated with Native American
- 30 cultures. Traditional cultural properties can be considered historic properties and be included
- on the NRHP. Examples include traditional gathering areas where particular plants or materials
- were harvested, locations where a community has traditionally carried out economic, artistic, or
- other cultural practices important to maintaining its identity, or burial locations that connect
- individuals or groups with their ancestors. The locations of traditional cultural properties are
- often kept private; State Historic Preservation Offices can often be unaware of these locations
- 36 (NRC 2013a).

#### Affected Environment

- 1 Historic and cultural resources, especially archaeological sites, are sensitive to disturbance and
- 2 are nonrenewable. Even a small amount of ground disturbance (e.g., ground clearing and
- 3 grading) could affect a small but very significant resource. Much of the information contained in
- 4 an archaeological site is derived from the spatial relationships between soil layers and
- 5 associated artifacts. Once these spatial relationships are altered, they can never be reclaimed.
- 6 (NRC 2013a)
- 7 Nuclear power plant sites are located in areas of focused past human activities (along
- 8 waterways) and, as such, there is a potential for historic and cultural resources to be present
- 9 near most nuclear power plants. For example, as part of the recent License Renewal GEIS
- 10 update, the NRC reviewed historic and cultural resource reviews that were performed for
- 40 license renewals. For sites that had conducted field investigations, on average, the number
- of historic and cultural resources present were 35 per site (NRC 2013a). Sites identified
- included a variety of resources, including village and town sites, and cemeteries (NRC 2013a).
- 14 Most existing nuclear power plants in the United States were constructed in the 1960s, 1970s,
- and early 1980s. Although the NHPA was passed in 1966, the process for complying with the
- 16 law was developing during the 1970s and early 1980s (NRC 2013a). Many existing nuclear
- 17 power plant sites were not investigated for the presence of historic and cultural resources prior
- 18 to initial facility construction. Extensive ground-disturbing activities occurred during initial
- 19 nuclear power plant construction, and much of the land in and immediately surrounding the
- 20 power block was extensively disturbed. It is unlikely that historic and cultural resources are
- 21 present within heavily disturbed areas. However, developed and less-developed portions of a
- power plant site, including areas that were not extensively disturbed (e.g., construction laydown
- 23 areas), could still contain unknown historic and cultural resources. Laydown areas are lands
- that were cleared, graded, and used to support fabrication and installation activities during initial
- 25 power plant construction.
- 26 For continued storage, the NRC will consider impacts to historic and cultural resources in this
- 27 draft GEIS through its NEPA requirements in 10 CFR Part 51. Neither the Waste Confidence
- 28 rulemaking nor this draft GEIS identifies specific sites for NRC licensing actions that would
- 29 trigger Section 106 consultation requirements that are normally conducted during site-specific
- 30 licensing reviews. This rulemaking is not a licensing action; it does not authorize the initial or
- 31 continued operation of any nuclear power plant, and it does not authorize storage of spent fuel.
- 32 This draft GEIS describes the potential impacts to historic and cultural resources associated
- 33 with continued storage of spent fuel at both at-reactor and away-from-reactor ISFSIs.
- 34 For site-specific licensing actions (i.e., new reactor licensing, reactor license renewal, and site-
- 35 specific at-reactor and away-from-reactor ISFSIs), applicants are required to provide historic
- 36 and cultural resource information in environmental reports submitted with license applications.
- 37 To prepare these assessments, applicants conduct cultural resource surveys. This information
- 38 assists NRC in its review of the potential impacts to historic and cultural resources. As part of

#### Affected Environment

- 1 these site-specific licensing actions, the NRC has and will continue to comply with the
- 2 consultation requirements in the NHPA regulations in 36 CFR Part 800 and consult with State
- 3 Historic Preservation Offices or appropriate Tribal Historic Preservation Officer, Tribal
- 4 representatives, and other interested parties to determine the area of potential effect and if the
- 5 licensing action would affect historic properties. As identified in 36 CFR 800.2, interested
- 6 parties can include representatives of the local government, the license applicant, the Advisory
- 7 Council on Historic Preservation, the public, and organizations with a demonstrated interest in
- 8 the undertaking. The NRC will consider information provided by these consulting parties when
- 9 making determinations under the NHPA. If historic and cultural resources are present within the
- 10 area of potential effect, identification of historic properties, adverse effects, and potential
- 11 resolution of adverse effects will be done through consultation and application of the NRHP
- 12 criteria in 36 CFR 60.4.

### 3.12 Noise

13

- 14 This section describes noise associated with continued storage. The affected environment is
- the environment that exists at and around spent fuel pools and at-reactor ISFSIs where
- 16 continued storage activities would occur. Noise describes unwanted sound that is undesirable
- 17 because it interferes with speech, communication, or hearing; is intense enough to damage
- hearing; or is otherwise annoying (NRC 2002). A common sound measurement used to
- 19 indicate sound intensity is the A-weighted sound level (designated as decibel-A or dB(A)). The
- 20 decibel expresses sound levels on a logarithmic scale and accounts for the response of the
- 21 human ear. The noise levels experienced at spent fuel storage locations at a particular point in
- 22 time depends on what noise generating activities are occurring in the vicinity.
- 23 Ambient noise levels depend in part on the amount of development that has occurred in the
- 24 area around nuclear power plant sites. In rural or low-population areas, background noise
- levels are typically in a range of 35 to 45 dB(A) (NRC 2013a). In areas where more
- development has occurred, the surrounding community and highway noise results in baseline
- 27 noise levels around 60 to 65 dB(A) (NRC 2013a). Over time, the ambient noise levels at a
- 28 particular location can change as the area experiences changes in development. For example,
- 29 if new development activities that generate additional noise are initiated, then the ambient noise
- 30 levels in the area would increase.
- 31 Noise can be examined from the perspective of two different receptor groups: workers and the
- 32 general public. There are no Federal regulations for public exposure to noise. Impacts are
- 33 primarily evaluated in terms of adverse reactions of the public to noise. EPA has developed
- 34 guideline sound levels below which the general public should be protected from activity
- 35 interference and annoyance. For residential areas, EPA identified thresholds over a 24-hour
- 36 period of 45 dB(A) for indoor exposures and 55 dB(A) for outdoor exposures (EPA 1974). At
- 37 the Federal level, the Occupational Safety and Health Administration regulates noise

Draft NUREG-2157 3-34 September 2013

Affected Environment

- 1 exposure for workers. The permissible noise exposure limit varies by duration. The limit
- 2 ranges from 90 dB(A) for a duration of 8 hours per day to 115 dB(A) for 15 minutes or less
- 3 (29 CFR 1910.95).
- 4 Baseline noise characteristics would also include noise generated by spent fuel storage
- 5 activities. Noise has been assessed in various site-specific at-reactor ISFSI environmental
- 6 reviews such as the Calvert Cliffs ISFSI license renewal (NRC 2012b) for dry cask storage and
- 7 the GEH Morris ISFSI license renewal (NRC 2004) for pool storage. Activities that involve
- 8 construction equipment, such as decommissioning, generate the most ongoing noise, with
- 9 earthwork and excavation equipment noise levels exceeding 90 dB(A) (NRC 2002). Noise
- 10 associated with continued storage is primarily limited to mobile sources associated with the
- 11 movement of spent fuel between the spent fuel pool and the dry cask storage pad (see
- 12 NRC 2012b).
- 13 Proximity is a factor when assessing impacts because noise levels decrease as distance from
- 14 the source increases. Spent fuel storage facilities typically have large buffer areas between the
- 15 facility and the nearest receptor. In addition, other barriers such as buildings, vegetation, and
- 16 topography can also reduce noise levels.

### 17 3.13 Aesthetics

- 18 Aesthetic resources refer to the visual appeal of a tract of land. The scenic quality of an area
- may include natural and man-made landscapes and the ways in which the two are integrated.
- 20 Aesthetic resources can include scenic viewsheds with waterbodies, topographic features, or
- 21 other visual landscape characteristics. The baseline for evaluation of impacts to aesthetic
- 22 resources is the existing visual condition of a site. Assessment of potential impacts to aesthetic
- 23 resources requires evaluation of the degree to which a project would contrast adversely with the
- 24 existing landscape. Section 2.1 provides a generic description of nuclear power plant sites and
- 25 storage facilities.

### 3.14 Waste Management

- 27 This subsection describes the various types of wastes generated by continued storage of spent
- 28 fuel.

26

#### 29 3.14.1 Low-Level Radioactive Waste

- 30 Low-level waste (LLW) is radioactive material that (1) is not high-level radioactive waste, spent
- 31 fuel, or byproduct material (as defined in Section 11e(2) of the Atomic Energy Act of 1954 and
- 32 (2) is classified by the NRC, consistent with existing law, as low-level radioactive waste (as
- defined in the Low-Level Radioactive Waste Policy Act, as amended).

#### Affected Environment

- 1 Almost all LLW generated from reactor operation, including spent fuel storage in pools and
- 2 ISFSIs, is shipped offsite, either directly to a disposal facility or to a processing center before
- 3 being sent to a disposal site. The number of shipments leaving each reactor site varies but
- 4 generally ranges from a few to about 100 per year. 10 CFR Part 20, Subpart K, discusses the
- 5 various means by which the licensees may dispose of their radioactive waste. The
- 6 transportation and land disposal of solid radioactive wastes are performed in accordance with
- 7 the applicable requirements of 10 CFR Part 71 and 10 CFR Part 61, respectively.
- 8 There are currently four operating disposal facilities in the United States that are licensed to
- 9 accept commercial-origin LLW. They are located in Barnwell, South Carolina; Richland,
- 10 Washington; Clive, Utah; and Andrews County, Texas. The facility in Utah, operated by
- 11 EnergySolutions, is licensed to accept only Class A LLW, whereas the other three facilities can
- 12 accept Class A, B, and C wastes (GAO 2004). In 2001, the South Carolina legislature imposed
- 13 restrictions on the Barnwell facility such that after June 2008, the facility can accept waste from
- 14 generators in only three States: South Carolina, New Jersey, and Connecticut. The Barnwell
- facility is projected to close in 2038 (EnergySolutions 2012). The Richland facility accepts LLW
- 16 from only 11 States: Washington, Alaska, Hawaii, Idaho, Montana, Oregon, Utah, Wyoming,
- 17 Colorado, Nevada, and New Mexico. It is expected to close in 2056. The EnergySolutions
- 18 facility in Utah accepts only Class A waste, but the waste can come from any state. This facility
- 19 currently does not have a projected closing date. Waste Control Specialists, LLC, facility in
- 20 Texas accepts Class A, B, and C LLW from Texas and Vermont per the Texas Low-Level
- 21 Radioactive Waste Disposal Compact. Individual waste generators located outside of Texas
- 22 and Vermont may apply for an agreement to import non-Compact generated waste for disposal
- at the Waste Control Specialists, LLC site. Currently, there is no projected closing date for this
- 24 facility.
- 25 Operating nuclear power plants, including activities associated with spent fuel storage, generate
- 26 LLW generally consisting of air filters, cleaning rags, protective tape, paper and plastic
- 27 coverings, discarded contaminated clothing, tools, equipment parts, and solid laboratory wastes
- 28 (all these are collectively known as dry active waste) and wet wastes that result during the
- 29 processing and recycling of contaminated liquids at the plants. Wet wastes generally consist of
- 30 spent demineralizer or ion exchange resins, and spent filter material from the equipment drain,
- 31 floor drain, and water cleanup systems. The wet wastes are generally solidified, dried, or
- dewatered to make them acceptable at a disposal site (NRC 2013a).
- 33 The quantity of LLW generated by reactor operation, including spent fuel storage in spent fuel
- pools, varies annually depending on the number of maintenance activities (NRC 2013a). A
- pressurized water reactor, on average, generates approximately 300 m<sup>3</sup> (10,600 ft<sup>3</sup>) and
- 36 1,000 Ci (3.7  $\times$  10<sup>13</sup> Bq) of LLW per year (Table 6.6 in NRC 2013a). The annual volume and
- 37 activity of LLW generated at a boiling water reactor are approximately twice the values indicated
- for a pressurized water reactor. Approximately 95 percent of this waste is Class A (NEI 2013).

#### Affected Environment

- 1 After reactor operations have ceased, the number and types of activities generating LLW will
- 2 decrease. Therefore, the annual quantity of LLW generated from storage of spent fuel during
- 3 continued storage is expected to be a small fraction of that generated while the nuclear power
- 4 plant is operating because there are less waste generating activities occurring.

#### 5 **3.14.2 Mixed Waste**

- 6 Wastes that are both radioactive and hazardous
- 7 are called mixed waste. These wastes are
- 8 regulated by the EPA or an authorized State for the
- 9 hazardous component, and by the NRC or an
- 10 agreement State for the radioactive component.
- 11 The types of mixed wastes generated in the
- 12 storage of spent fuel include organics (e.g., waste
- oils and halogenated organics), metals (e.g., lead,
- mercury, chromium, and cadmium), solvents,
- 15 paints, and cutting fluids.
- 16 The quantity of mixed waste generated by an
- 17 operating nuclear power plant is generally relatively
- 18 small (NRC 2013a). For example, the EIS for the
- 19 Fermi Unit 3 combined license application stated
- 20 that less than 0.5 m<sup>3</sup>/yr (0.65 yd<sup>3</sup>/yr) of mixed waste
- 21 would be generated during operation (NRC 2013c).
- 22 Because of the added complexity of dual
- 23 regulation, the management and disposal of mixed
- 24 waste is more problematic than for the other types
- 25 of wastes. Similar to hazardous waste, mixed
- 26 waste is generally accumulated onsite in
- 27 designated areas as authorized under the
- 28 Resource Conservation and Recovery Act (RCRA), and then shipped offsite for treatment as
- 29 appropriate and for disposal. The only disposal facilities that are authorized to receive mixed
- 30 LLW for disposal at present are the EnergySolutions and the Waste Control Specialists, LLC,
- 31 facilities as discussed in Section 3.14.1.

#### 3.14.3 Hazardous Waste

32

- 33 Hazardous waste is defined by the EPA in 40 CFR Part 261, "Identification and Listing of
- Hazardous Waste," as solid waste that (1) is listed by the EPA as being hazardous; (2) exhibits
- one of the characteristics of ignitability, corrosiveness, reactivity, or toxicity; or (3) is not
- 36 excluded by the EPA from regulation as being hazardous. All aspects of hazardous waste

# Other Waste Types Associated with Spent Fuel Storage

*Mixed Waste:* Waste that is both hazardous and radioactive.

Hazardous Waste: A solid waste or combination of solid wastes that, because of its quantity, concentration, or physical, chemical, or infectious characteristics, may (1) cause or significantly contribute to an increase in mortality or an increase in serious irreversible or incapacitating reversible illness or (2) pose a substantial present or potential hazard to human health or the environment when improperly treated, stored, transported, disposed of, or otherwise managed (as defined in the Resource Conservation and Recovery Act, as amended, 1976).

#### Nonradioactive Nonhazardous Waste:

Waste that is neither radioactive nor hazardous.

#### Affected Environment

- 1 generation, treatment, transportation, and disposal are strictly regulated by the EPA or by the
- 2 States under agreement with the EPA per the regulations promulgated under RCRA.
- 3 The types of hazardous waste typically generated by nuclear power plants during storage
- 4 operations include waste paints, laboratory packs, and solvents. The quantities of these wastes
- 5 generated by an operating nuclear power plant can vary between facilities, but the quantities
- 6 generally are relatively small when compared with the quantities at most other industrial facilities
- 7 that generate hazardous waste (NRC 2013a). Nuclear power plants would likely accumulate
- 8 their hazardous waste onsite as authorized under RCRA and transport it to a treatment facility.
- 9 Residues remaining after treatment are sent to a permanent disposal facility. There are many
- 10 RCRA-permitted treatment and disposal facilities available throughout the United States.

#### 11 3.14.4 Nonradioactive, Nonhazardous Waste

- 12 Similar to other industrial activity, the continued storage of spent fuel will generate wastes that
- 13 are not contaminated with either radionuclides or hazardous chemicals. These wastes include
- 14 trash, paper, wood, construction and demolition materials, and sanitary wastes (sewage). Solid
- wastes, defined as nonhazardous by 40 CFR Part 261, are collected and disposed of in a local
- 16 landfill. Sanitary wastes may be treated onsite and the residues are sent to local landfills, or
- 17 discharged directly to a municipal sewage treatment facility. Sanitary waste may also be
- 18 collected in onsite septic tanks, which are emptied periodically, and then the waste is shipped to
- 19 a local sanitary waste treatment plant. The wastes and sewage are tested for radionuclides
- 20 before being sent offsite to ensure that no inadvertent contamination occurs. Offsite releases
- 21 from onsite sewage treatment plants are conducted under NPDES permits. As with operating
- 22 nuclear power plants, stormwater runoff may be collected and tested before it is discharged
- 23 offsite (NRC 2013a).

#### 24 3.14.5 Pollution Prevention and Waste Minimization

- 25 Waste minimization and pollution prevention are important elements of operations at all nuclear
- power plants and at-reactor ISFSIs. Licensees are required to consider pollution prevention
- 27 measures as dictated by the Pollution Prevention Act of 1990 and RCRA.
- 28 In addition, as noted in the License Renewal GEIS and in recent EISs for new reactors and
- 29 license renewal applications, licensees are likely to have waste minimization programs in place
- 30 that are aimed at minimizing the quantities of waste sent offsite for treatment or disposal.
- 31 Waste minimization techniques employed by the licensees may include source reduction and
- 32 recycling of materials either onsite or offsite. The establishment of a waste minimization
- 33 program is also a requirement for managing hazardous wastes under RCRA.

Affected Environment

### 3.15 Transportation

1

- 2 The affected environment for transportation associated with continued storage includes the
- 3 characteristics of the reactor site that support transportation activities, workers involved in
- 4 transportation activities, and the local, regional, and national transportation networks and
- 5 populations that use or live along these networks.
- 6 All nuclear power plants sites are serviced by controlled access roads. In addition to the access
- 7 roads, many of the plants also have railroad connections for moving heavy equipment and other
- 8 materials. Some of the plants that are located on navigable waters, such as rivers, Great
- 9 Lakes, or oceans, have facilities to receive and ship loads on barges (NRC 2013a). Power plant
- 10 sites provide a network of roads and sidewalks for vehicles and pedestrians as well as parking
- 11 areas for workers and visitors (NRC 2013a).
- 12 Local and regional transportation networks in the vicinity of nuclear power plant sites may vary
- 13 considerably depending on the regional population density, location, and size of local
- 14 communities, nature of economic development patterns, location of the region relative to
- 15 interregional transportation corridors, and land surface features, such as mountains, rivers, and
- 16 lakes. The impacts of employee commuting patterns on the transportation network in the
- 17 vicinity of nuclear power plants depend on the extent to which these factors limit or facilitate
- traffic movements and on the size of the plant workforce that uses the network at any given
- 19 time. Impacts at the local level in the immediate vicinity of power plant sites vary depending on
- 20 the capacity of the local road network, local traffic patterns, and particularly the availability of
- 21 alternate routes for power plant workers. Given the rural locations of most power plant sites,
- 22 site traffic has a small impact on the local road system, since often there is not much other
- traffic on local roads in the immediate vicinity of the plant. Because most sites have only one
- 24 access road, there may be congestion on this road at certain times, such as during shift
- 25 changes (NRC 2013a).
- 26 For transportation of radioactive material from a nuclear power plant site, the affected
- 27 environment includes all rural, suburban, and urban populations living along the transportation
- 28 routes within range of exposure to radiation emitted from the packaged material during normal
- 29 transportation activities or that could be exposed in the unlikely event of a severe accident
- 30 involving release of radioactive material. The affected environment also includes those
- 31 members of the public that could be exposed to radiation emitted from the packaged material
- during normal transportation activities including people in vehicles on the same transportation
- 33 route, people living along transportation routes, and people at truck stops and workers that are
- 34 involved with the transportation activities.

#### Affected Environment

6

### 1 3.16 Public and Occupational Health

- 2 This section describes the affected environment during continued storage with respect to the
- 3 radiological protection of the public and workers. Public radiation doses from natural and
- 4 artificial sources other than spent fuel are also described. This section also describes the
- 5 regulatory framework for protection from occupational hazards.

#### 3.16.1 Radiological Exposure

- 7 Nuclear power plants, spent fuel pools, and
- 8 at-reactor ISFSIs cause doses to members of the
- 9 public and onsite workers. The Atomic Energy Act
- of 1954 requires the NRC to promulgate, inspect,
- and enforce standards that provide an adequate
- 12 level of protection for public health and safety and
- 13 the environment. The NRC continuously evaluates
- 14 the latest radiation protection recommendations from
- 15 international and national scientific bodies to
- 16 establish the requirements for nuclear power plant
- 17 licensees. The NRC has established multiple layers
- 18 of radiation protection limits to protect the public
- 19 against potential health risks from exposure to
- 20 effluent discharges from nuclear power plant
- 21 operations. If the licensees exceed a certain fraction
- of these dose levels in a calendar quarter, they are
- 23 required to notify the NRC, investigate the cause,
- 24 and initiate corrective actions within the specified
- 25 timeframe (10 CFR 20.2201 and 20.2203).

#### **Definitions**

- Total effective dose equivalent (TEDE): Sum of the effective dose equivalent (for external exposure) and the committed effective dose equivalent (for internal exposure).
- Committed effective dose equivalent (CEDE): Sum of the products of the weighting factors for body organs or tissues that are irradiated and the committed dose equivalent to these organs or tissues.
- Deep dose equivalent: Applies to external whole-body exposure and is the dose equivalent at a tissue depth of 1 cm (0.39 in.).
- 26 Nuclear power reactors and their associated spent fuel pools and ISFSIs in the United States
- 27 are licensed by the NRC and must comply with NRC regulations and conditions specified in the
- 28 license in order to operate. The licensees are required to comply with 10 CFR Part 20,
- 29 Subpart C, "Occupational Dose Limits for Adults," and 10 CFR Part 20, Subpart D, "Radiation
- 30 Dose Limits for Individual Members of the Public." Additionally, the EPA provides environmental
- radiation protection standards for the uranium fuel cycle in 40 CFR Part 190.

#### 32 3.16.1.1 Regulatory Requirements for Occupational Exposure

- 33 A plant licensee must maintain individual doses to workers within the 10 CFR 20.1201
- 34 occupational dose limits that are summarized in Table 3-2 and incorporate provisions to
- 35 maintain doses as low as is reasonably achievable. Under 10 CFR 20.2206, the NRC requires
- 36 licensees to submit an annual report of the results of individual monitoring carried out by the

Affected Environment

- 1 licensee for each individual for whom monitoring was required by 10 CFR 20.1502 during that
- 2 year. Annually, the NRC publishes a volume of the results of annual reporting of all licensees in
- 3 the publically available NUREG-0713, Volume 32, "Occupational Radiation Exposure at
- Commercial Nuclear Power Reactors and Other Facilities 2010" (NRC 2012e). 4

#### Table 3-2. Occupational Dose Limits for Adults Established by 10 CFR Part 20

Tissue	Dose Limit <sup>(a)</sup>
Whole body or any individual organ or tissue other than the lens of the eye	More limiting of 5 rem/yr TEDE to whole body or 50 rem/yr sum of the deep dose equivalent and the committed dose equivalent to any individual organ or tissue other than the lens of the eye
Lens of the eye	15 rem/yr dose equivalent
Skin of the whole body, or skin of any extremity	50 rem/yr shallow dose equivalent

5

- 6 Under 10 CFR 20.2202 and 20.2203, the NRC requires all licensees to submit reports of all
- 7 occurrences involving personnel radiation exposures that exceed certain control levels. The
- 8 control levels are used to investigate occurrences and to take corrective actions as necessary.
- 9 Depending on the magnitude of the exposure, reporting is required immediately, within
- 10 24 hours, or within 30 days.

#### 11 3.16.1.2 Regulatory Requirements for Public Exposure

- 12 During continued storage in spent fuel pools, liquid, gaseous, and solid radioactive waste
- management systems would be used to collect and treat the radioactive materials produced as 13
- 14 byproducts. These systems would process radioactive liquid, gaseous, and solid effluents to
- 15 maintain releases within regulatory limits and to levels as low as is reasonably achievable
- 16 before releasing them to the environment. Waste processing systems are designed to meet the
- design objectives of 10 CFR Part 50, Appendix I, "Numerical Guides for Design Objectives and 17
- 18 Limiting Conditions for Operation to Meet the Criterion 'As Low as is Reasonably Achievable' for
- 19 Radioactive Material in Light-Water-Cooled Nuclear Power Reactor Effluents".
- 20 NRC regulations in 10 CFR 72.104 identify criteria for radioactive materials in effluents and
- 21 direct radiation from an ISFSI. These criteria include that, for normal operations and anticipated
- 22 occurrences, the annual dose equivalent to any real individual located beyond the controlled
- 23 area must not exceed 25 mrem (0.25 mSv) to the whole body, 75 mrem (0.75 mSv) to the
- 24 thyroid, and 25 mrem (0.25 mSv) to any other critical organ as a result of exposure to planned
- discharges of radioactive materials, direct radiation, and any other radiation from uranium fuel 25

Draft NUREG-2157 September 2013 3-41

#### Affected Environment

8

9

- 1 cycle operations within the region. This regulation also requires that operational restrictions be
- 2 established to meet as low as is reasonably achievable objectives.

#### 3 3.16.2 Radiological Exposure from Naturally Occurring and Artificial Sources

- 4 Table 3-3 identifies background doses to a typical member of the U.S. population. In the table,
- 5 the annual values are rounded to the nearest 1 percent. A total average annual effective dose
- 6 equivalent to members of the U.S. population (i.e., 620 mrem/yr) comes from two primary
- 7 sources: (1) naturally occurring background radiation and (2) medical exposure to patients.

**Table 3-3**. Average Annual Effective Dose Equivalent of Ionizing Radiation to a Member of the U.S. Population for 2006

	Effective Dose Equivalent		
Source	mrem	Percent of Total	
Ubiquitous background			
Radon and thoron	228	37	
Natural			
Cosmic	33	5	
Terrestrial	21	3	
Internal	29	5	
Total ubiquitous background	311	50	
Medical			
Computed tomography	147	24	
Nuclear medicine	77	12	
Interventional fluoroscopy	43	7	
Conventional radiography and fluoroscopy	33	5	
Total medical	300	48	
Consumer products	13	2	
Industrial, security, medical, educational and research	0.3	0.05	
Occupational	0.5	0.08	
Total	624.8	100	
Source: Adapted from NCRP 2009			

Natural radiation sources other than radon result in 13 percent of the typical radiation dose

<sup>11</sup> received. The larger source of radiation dose in ubiquitous background (37 percent) is from

radon, particularly because of homes and other buildings that trap radon and significantly

enhance its dose contribution over open-air living. The remaining 50 percent of the average

#### Affected Environment

- 1 annual effective dose equivalent consists of radiation mostly from medical procedures
- 2 (computed tomography, 24 percent; nuclear medicine, 12 percent; interventional fluoroscopy,
- 3 7 percent; and conventional radiography and fluoroscopy, 5 percent) and a small fraction from
- 4 consumer products (2 percent). The consumer product exposure category includes exposure to
- 5 members of the public from building materials, commercial air travel, cigarette smoking, mining
- 6 and agricultural products, combustion of fossil fuels, highway and road construction materials,
- 7 and glass and ceramic products. The industrial, security, medical, education, and research
- 8 exposure category includes exposure to the members of the public from nuclear power
- 9 generation; U.S. Department of Energy (DOE) installations; decommissioning and radioactive
- waste; industrial, medical, education, and research activities; contact with nuclear medicine
- 11 patients; and security inspection systems. The occupational exposure category includes
- 12 exposure to workers from medical, aviation, commercial nuclear power, industry and commerce,
- education and research, government, the DOE, and military installations. Radiation exposures
- 14 from occupational activities, industrial, security, medical, educational and research contribute
- insignificantly to the total average effective dose equivalent.

### 16 **3.16.3 Occupational Hazards**

- 17 The Occupational Safety and Health Administration (OSHA) is responsible for developing and
- 18 enforcing workplace safety regulations. OSHA was created by the Occupational Safety and
- 19 Health Act of 1970, which was enacted to safeguard the health of workers. Facility conditions
- that result in an occupational risk, but do not affect the safety of licensed radioactive materials,
- are under the statutory authority of OSHA rather than the NRC as set forth in a Memorandum of
- 22 Understanding (53 FR 43950) between the NRC and OSHA. Regardless, occupational hazards
- 23 can be minimized when workers adhere to safety standards and use appropriate protective
- 24 equipment; however, fatalities and injuries from accidents can still occur.

### 25 3.17 References

- 26 10 CFR Part 20. Code of Federal Regulations, Title 10, Energy, Part 20, "Standards for
- 27 Protection Against Radiation." Washington, D.C.
- 28 10 CFR Part 50. Code of Federal Regulations, Title 10, Energy, Part 50, "Domestic Licensing of
- 29 Production and Utilization Facilities." Washington, D.C.
- 30 10 CFR Part 51. Code of Federal Regulations, Title 10, Energy, Part 51, "Environmental
- 31 Protection Regulations for Domestic Licensing and Related Regulatory Functions."
- 32 Washington, D.C.
- 33 10 CFR Part 61. Code of Federal Regulations, Title 10, Energy, Part 61, "Licensing
- 34 Requirements for Land Disposal of Radioactive Waste." Washington, D.C.

- 1 10 CFR Part 71. Code of Federal Regulations, Title 10, Energy, Part 71, "Packaging and
- 2 Transportation of Radioactive Material." Washington, D.C.
- 3 10 CFR Part 72. Code of Federal Regulations, Title 10, Energy, "Licensing Requirements for
- 4 the Independent Storage of Spent Nuclear Fuel, High-Level Radioactive Waste, and Reactor-
- 5 Related Greater Than Class C Waste." Washington, D.C.
- 6 29 CFR 1910. Code of Federal Regulations, Title 29, Labor, Part 1910, "Occupational Safety
- 7 and Health Standards." Washington, D.C.
- 8 36 CFR Part 60. Code of Federal Regulations, Title 36, Parks, Forests, and Public Property,
- 9 Part 60, National Register of Historic Places." Washington, D.C.
- 10 36 CFR Part 800. Code of Federal Regulations, Title 36, Parks, Forests, and Public Property,
- 11 Part 800, "Protection of Historic Properties." Washington, D.C.
- 40 CFR Part 50. Code of Federal Regulations, Title 40, Protection of the Environment, Part 50,
- 13 "National Primary and Secondary Ambient Air Quality Standards." Washington, D.C.
- 14 40 CFR 51. Code of Federal Regulations, Title 40, Protection of the Environment, Part 51,
- 15 "Requirements for Preparation, Adoption, and Submittal of Implementation Plans."
- 16 Washington, D.C.
- 17 40 CFR 81. Code of Federal Regulations, Title 40, Protection of the Environment, Part 81,
- 18 "Designation of Areas for Air Quality Planning Purposes." Washington, D.C.
- 19 40 CFR 93. Code of Federal Regulations, Title 40, Protection of the Environment, Part 93,
- 20 "Determining Conformity of Federal Actions to State or Federal Implementation Plans."
- 21 Washington, D.C.
- 22 40 CFR Part 190. Code of Federal Regulations, Title 40, Protection of the Environment,
- 23 Part 190, "Environmental Radiation Protection Standards for Nuclear Power Operations."
- 24 Washington, D.C.
- 25 40 CFR Part 261. Code of Federal Regulations, Title 40, Protection of the Environment,
- 26 Part 261, "Identification and Listing of Hazardous Waste." Washington, D.C.
- 27 53 FR 43950. October 31, 1988. "Memorandum of Understanding (MOU); Nuclear Regulatory
- 28 Commission." Federal Register. U.S. Nuclear Regulatory Commission, Washington, D.C.
- 29 59 FR 7629. February 16, 1994. Federal Actions to Address Environmental Justice in Minority
- 30 Populations and Low-Income Populations. Federal Register. U.S. Environmental Protection
- 31 Agency, Washington, D.C.

- 1 63 FR 7254. February 12, 1998. "Indian Tribes: Air Quality Planning and Management."
- 2 Federal Register. U.S. Nuclear Regulatory Commission, Washington, D.C.
- 3 69 FR 52040. August 24, 2004. "Policy Statement on the Treatment of Environmental Justice
- 4 Matters in NRC Regulatory and Licensing Actions." Federal Register. U.S. Nuclear Regulatory
- 5 Commission, Washington, D.C.
- 6 74 FR 66496. December 15, 2009. "Endangerment and Cause or Contribute Findings for
- 7 Greenhouse Gases under Section 202(a) of the Clean Air Act." Federal Register.
- 8 U.S. Environmental Protection Agency, Washington, D.C.
- 9 76 FR 35512. June 17, 2011. "Decommissioning Planning." Federal Register. U.S. Nuclear
- 10 Regulatory Commission, Washington, D.C.
- 11 ACHP (Advisory Council on Historic Preservation). 2008. National Register Evaluation Criteria.
- 12 Washington, D.C. Accession No. ML082880723.
- 13 Armantrout, N.B. 1998. Glossary of Aquatic Habitat Inventory Terminology. Western Division
- 14 of American Fisheries Society, Bethesda, Maryland.
- 15 Atomic Energy Act of 1954, as amended. 42 USC 2011 et seg.
- 16 Back, W., J.S. Rosenshein, and P.R. Seaber, eds. 1988. The Geology of North America:
- 17 Volume O-2: Hydrogeology. The Geological Society of America, Boulder, Colorado.
- 18 Bald and Golden Eagle Protection Act of 1940, as amended. 16 USC 668–668d, et seq.
- 19 Beeton, A.M. 2002. "Large Freshwater Lakes: Present State, Trends, and Future."
- 20 Environmental Conservation 29(1):21–38, New York, New York.
- 21 CEQ (Council on Environmental Quality). 1997. Environmental Justice: Guidance Under the
- 22 National Environmental Policy Act. Executive Office of the President, Washington, D.C.
- 23 Available at
- 24 <a href="http://www.epa.gov/compliance/ej/resources/policy/ej\_guidance">http://www.epa.gov/compliance/ej/resources/policy/ej\_guidance</a> nepa ceg1297.pdf.
- 25 Clean Air Act. 42 USC 7401 et seq.
- 26 Columbia County. 2013. "Summary of Assessment and Tax Roll 2012–13." Columbia County,
- 27 Mt. St. Helens, Oregon. Accession No. ML13099A042.
- 28 CYAPC (Connecticut Yankee Atomic Power Company). 2012. Haddam Neck Plant
- 29 Independent Spent Fuel Storage Installation Decommissioning Funding Plan. East Hampton,
- 30 Connecticut. Package Accession No. ML123630241.

- 1 Edsall, T. and M. Charlton. 1997. *Nearshore Waters of the Great Lakes*. U.S. Environmental
- 2 Protection Agency and Environment Canada, Washington, D.C. and Downsview, Ontario.
- 3 Available at http://www.on.ec.gc.ca/solec/nearshore-water/paper/part5.html.
- 4 Endangered Species Act of 1973. 16 USC 1361, et seq.
- 5 EnergySolutions. 2012. FY 2012/2013 Least Cost Operating Plan Barnwell Disposal Facility.
- 6 BEDL-12-024. Barnwell, South Carolina. Available at
- 7 <u>http://dms.psc.sc.gov/pdf/matters/0FC14AB1-155D-2817-10B95B39AB319DC1.pdf.</u>
- 8 EPA (U.S. Environmental Protection Agency). 1974. Information on Levels of Environmental
- 9 Noise Requisite to Protect Public Health and Welfare with an Adequate Margin of Safety.
- 10 550/9–74–004, Washington, D.C.
- 11 EPRI and Maine Yankee. 2005. Maine Yankee Decommissioning Experience Report: Detailed
- 12 Experiences 1997–2004. Palo Alto, California and Wiscasset, Maine. Accession
- 13 No. ML12088A297.
- 14 FWS (U.S. Fish and Wildlife Service). 2007. National Wetlands Inventory. U.S. Department of
- the Interior, Washington, D.C. Available at <a href="http://www.fws.gov/wetlands/index.html">http://www.fws.gov/wetlands/index.html</a>.
- 16 GAO (General Accounting Office). 2004. Low-Level Radioactive Waste—Disposal Availability
- 17 Adequate in Short Term, but Oversight Needed To Identify Any Future Shortfalls.
- 18 GAO-04-604, U.S. Nuclear Regulatory Commission, Washington, D.C. Available at
- 19 http://www.gao.gov/assets/250/242883.pdf.
- 20 GCRP (U.S. Global Change Research Program). 2009. Global Climate Change Impacts in the
- 21 United States. T.R. Karl, J.M. Melillo, and T.C. Peterson, eds. Cambridge University Press,
- 22 New York, New York. Available at http://downloads.globalchange.gov/usimpacts/pdfs/climate-
- 23 impacts-report.pdf. Accession No. ML100580077.
- 24 Hasseett-Snipple, B.M. 2011. National Ambient Air Quality Standards (NAAQS) for Particulate
- 25 Matter (PM): Current Review Focus on Primary PM<sub>2.5</sub> Standards. EPA/WESTAR Residential
- 26 Wood Smoke Workshop, Salt Lake City, Utah.
- 27 Low-Level Radioactive Waste Policy Act. 42 USC 2021, et seq. (1986).
- 28 Magnuson-Stevens Fishery Conservation and Management Act. 16 USC 1801, et seq.
- 29 Marine Mammal Protection Act. 16 USC 1361, et seq.
- 30 Metz, W. 1983. Population and Land Use Change in the Vicinity of Operating Nuclear Power
- 31 Station—An Anthology. Brookhaven National Laboratory, Upton, New York.

- 1 Migratory Bird Treaty Act of 1918, as amended. 16 USC 703–712.
- 2 Morrow, J.V. and J.C. Fischenich. 2000. Habitat Requirements for Freshwater Fishes. ERDC
- 3 TN-EMRRPSR-06. U.S. Army Engineer Research and Development Center, Vicksburg,
- 4 Mississippi. Available at <a href="http://el.erdc.usace.army.mil/elpubs/pdf/sr06.pdf">http://el.erdc.usace.army.mil/elpubs/pdf/sr06.pdf</a>. Accessed
- 5 November 12, 2007).
- 6 MYAPC (Maine Yankee Atomic Power Company). 2013. Maine Yankee Independent Spent
- 7 Fuel Storage Installation Revised Decommissioning Funding Plan. Wiscasset, Maine. Package
- 8 Accession No. ML130460347.
- 9 NCRP (National Council on Radiation Protection and Measurements). 2009. *Ionizing Radiation*
- 10 Exposure of the Population of the United States. Report 160, Bethesda, Maryland.
- 11 National Environmental Policy Act of 1969 (NEPA). USC 4321–4347.
- 12 National Historic Preservation Act of 1966, as amended (NHPA). 16 USC 470, et seq.
- NEI (Nuclear Energy Institute). 2013. Low-Level Radioactive Waste. Washington, D.C.
- 14 Accession No. ML13100A276.
- Northcote, T.G. 1978. "Migratory strategies and production in freshwater fishes." *Ecology of*
- 16 Freshwater Fish Production: 326–359, New York, New York.
- 17 NRC (U.S. Nuclear Regulatory Commission). 1985. Environmental Assessment Related to the
- 18 Construction and Operation of the Surry Dry Cask Independent Spent Fuel Storage Installation.
- 19 Washington, D.C.
- 20 NRC (U.S. Nuclear Regulatory Commission). 1988. Environmental Assessment Related to the
- 21 Construction and Operation of the Oconee Nuclear Station Independent Spent Fuel Storage
- 22 Installation. Washington, D.C. Accession No. ML123480209.
- 23 NRC (U.S. Nuclear Regulatory Commission). 1989. Environmental Assessment and Finding of
- 24 No Significant Impact for Proposed Rule Entitled, "Storage of Spent Nuclear Fuel in NRC-
- 25 Approved Storage Casks at Nuclear Power Reactor Sites." Washington, D.C. Accession
- 26 No. ML051230231.
- 27 NRC (U.S. Nuclear Regulatory Commission). 1991a. Environmental Assessment Related to
- 28 Construction and Operation of the Fort St. Vrain Independent Spent Fuel Storage Installation.
- 29 Docket No. 72–009, Public Service Company of Colorado. Washington, D.C. Accession
- 30 No. ML062710252.

- 1 NRC (U.S. Nuclear Regulatory Commission). 1991b. Environmental Assessment Related to
- 2 the Construction and Operation of the Calvert Cliffs Independent Spent Fuel Storage
- 3 Installation. Washington, D.C. Accession No. ML022550053.
- 4 NRC (U.S. Nuclear Regulatory Commission). 1992. Environmental Assessment Related to
- 5 Construction and Operation of the Prairie Island Independent Spent Fuel Storage Installation.
- 6 Washington, D.C. Accession No. ML090260415.
- 7 NRC (U.S. Nuclear Regulatory Commission). 2002. Final Generic Environmental Impact
- 8 Statement on Decommissioning of Nuclear Facilities: Regarding the Decommissioning of
- 9 Nuclear Power Reactors. NUREG-0586, Supplement 1, Volume 1, Washington, D.C.
- 10 Accession Nos. ML023470304 and ML023500228.
- 11 NRC (U.S. Nuclear Regulatory Commission). 2003. Environmental Assessment Related to the
- 12 Construction and Operation of the Diablo Canyon Independent Spent Fuel Storage Installation.
- 13 Washington, D.C. Accession No. ML032970370.
- 14 NRC (U.S. Nuclear Regulatory Commission). 2004. Environmental Assessment for the License
- 15 Renewal of the General Electric Morris Operation Independent Spent Fuel Storage Installation
- in Morris, Illinois. Washington, D.C. Accession No. ML043360415.
- 17 NRC (U.S. Nuclear Regulatory Commission). 2005a. Environmental Assessment Related to
- 18 the Renewal of the H.B. Robinson Steam Electric Plant, Unit No. 2 Independent Spent Fuel
- 19 Storage Installation License Special Nuclear Materials License No. SNM-2502.
- 20 Washington, D.C. Accession No. ML050700137.
- 21 NRC (U.S. Nuclear Regulatory Commission). 2005b. Environmental Assessment Related to
- 22 the Renewal of the License for the Surry Independent Spent Fuel Storage Installation.
- 23 Washington, D.C. Accession No. ML040560238.
- 24 NRC (U.S. Nuclear Regulatory Commission). 2005c. Environmental Assessment Related to
- 25 the Construction and Operation of the Humboldt Bay Independent Spent Fuel Storage
- 26 Installation. Washington, D.C. Accession No. ML052430106.
- 27 NRC (U.S. Nuclear Regulatory Commission). 2008. North Anna Independent Spent Fuel
- 28 Storage Installation, Final Safety Analysis Report. Revision 6, Washington, D.C. Accession
- 29 No. ML110180557.
- 30 NRC (U.S. Nuclear Regulatory Commission). 2009a. Environmental Assessment for the
- 31 Renewal of U.S. Nuclear Regulatory Commission License No. SNM-2503 for Oconee Nuclear
- 32 Power Station Independent Spent Fuel Storage Installation. Washington, D.C. Accession
- 33 No. ML091340557.

- 1 NRC. (U.S. Nuclear Regulatory Commission). 2009b. *Memorandum and Order [Duke Energy*
- 2 Carolinas, LLC and Tennessee Valley Authority Greenhouse Gas Emissions]. CLI-09-21,
- 3 Washington, D.C. Accession No. ML093070690.
- 4 NRC (U.S. Nuclear Regulatory Commission). 2010. Memorandum from S.C. Flanders to
- 5 B. Clayton dated December 10, 2010, regarding "Addressing Construction and Preconstruction
- 6 Activities, Greenhouse Gas Issues, General Conformity Determinations, Environmental Justice,
- 7 Need for Power, Cumulative Impact Analysis, and Cultural/Historical Resources Analysis Issues
- 8 in Environmental Impact Statements." Washington, D.C. Accession No. ML100760503.
- 9 NRC (U.S. Nuclear Regulatory Commission). 2011a. Memorandum from B. Clayton to
- 10 S.C. Flanders dated March 4, 2011, regarding "Revision 1—Addressing the Construction and
- 11 Preconstruction Activities, Greenhouse Gas Issues, General Conformity Determinations,
- 12 Environmental Justice, the Need for Power, Cumulative Impact Analysis, and Cultural/Historical
- 13 Resources Analysis Issues In Environmental Impact Statements." Washington, D.C. Accession
- 14 No. ML110380369.
- 15 NRC (U.S. Nuclear Regulatory Commission). 2011b. Policy Issue (Information) from
- 16 R.W. Borchardt to The Commissioners dated February 9, 2011, regarding "Senior Management
- 17 Review of Overall Regulatory Approach to Groundwater Protection." SECY-11-0019,
- 18 Washington, D.C. Accession No. ML110050525.
- 19 NRC (U.S. Nuclear Regulatory Commission). 2012a. Information Digest, 2012–2013.
- 20 NUREG-1350, Volume 24, Washington, D.C. Accession No. ML12241A166.
- 21 NRC (U.S. Nuclear Regulatory Commission). 2012b. Environmental Assessment for the
- 22 Proposed Renewal of U.S. Nuclear Regulatory Commission License No. SNM-2505 for Calvert
- 23 Cliffs Nuclear Power Plant, LLC's Independent Spent Fuel Storage Installation.
- 24 Washington, D.C. Accession No. ML121220084.
- 25 NRC (U.S. Nuclear Regulatory Commission). 2012c. List of Historical Leaks and Spills at
- 26 U.S. Commercial Nuclear Power Plants. Revision 10, Washington, D.C. Accession
- 27 No. ML101270439.
- 28 NRC (U.S. Nuclear Regulatory Commission). 2012d. Predecisional Draft Proposed Draft
- 29 Guidance Decommissioning Planning During Operations. Washington, D.C. Accession
- 30 No. ML12179A246.
- 31 NRC (U.S. Nuclear Regulatory Commission). 2012e. Occupational Radiation Exposure at
- 32 Commercial Nuclear Power Reactors and Other Facilities 2010. NUREG-0713, Volume 32,
- 33 Washington, D.C. Accession No. ML120950282.

- 1 NRC (U.S. Nuclear Regulatory Commission). 2013a. Generic Environmental Impact Statement
- 2 for License Renewal of Nuclear Plants. NUREG-1437, Revision 1, Washington, D.C. Package
- 3 Accession No. ML13107A023.
- 4 NRC (U.S. Nuclear Regulatory Commission). 2013b. U.S. Independent Spent Fuel Storage
- 5 Installations [map]. Washington, D.C. Accession No. ML13057A527.
- 6 NRC (U.S. Nuclear Regulatory Commission). 2013c. Final Environmental Impact Statement for
- 7 Combined Licenses (COL) for Enrico Fermi Unit 3. NUREG-2105, Volumes 1 and 2.
- 8 Washington, D.C. Accession Nos. ML12307A172 (Vol 1) and ML12307A176 (Vol 2).
- 9 NRC (U.S. Nuclear Regulatory Commission). 2013d. Staff Guidance to Support ISG-026
- 10 Attachment 1 Regarding Greenhouse Gas and Climate Change Impacts for New Reactor
- 11 Environmental Impact Statements. Washington, D.C. Accession No. ML12356A500.
- 12 Occupational Safety and Health Act. 29 USC 651, et seq.
- 13 PG&E (Pacific Gas and Electric Company). 2012. "PG&E Making \$157 Million in Property Tax
- 14 Payments to 49 California Counties." News and Perspectives from Pacific Gas and Electric
- 15 Company, San Francisco, California. Accession No. ML13099A045.
- 16 Pollution Prevention Act of 1990. 42 USC 13101, et seq. (1990).
- 17 Resource Conservation and Recovery Act of 1976. 42 USC 6901 et seq. (1976).
- 18 Safe Drinking Water Act. 42 USC 300. (1974).
- 19 Todd, D.K. 1960. *Groundwater Hydrology*. Second Edition, New York, New York.
- 20 USCB (U.S. Census Bureau). 2007. Current Population Reports. Series P60,
- 21 Washington, D.C. Available at http://www.census.gov/main/www/cprs.html.
- Williams, J.D., M.L. Warren, K.S. Cummings, J.L. Harris, and R.J. Neves. 1993. "Conservation
- 23 Status of Freshwater Mussels of the United States and Canada." Fisheries 18:6–22,
- 24 Philadelphia, Pennsylvania.
- Witman, J.D. 1987. "Subtidal Coexistence: Storms, Grazing, Mutualism, and the Zonation of
- 26 Kelps and Mussels." *Ecological Monographs* 55:421–445, Ithaca, New York.

# 4.0 Environmental Impacts of At-Reactor Continued Storage of Spent Fuel

- 3 This chapter evaluates the environmental impacts of continued at-reactor storage of spent
- 4 nuclear fuel (spent fuel) in a spent fuel pool or independent spent fuel storage installation
- 5 (ISFSI). The U.S. Nuclear Regulatory Commission (NRC) evaluated the environmental impacts
- 6 of at-reactor continued storage for three timeframes: short-term storage, long-term storage, and
- 7 indefinite storage. Chapter 2 provides descriptions of the various activities that occur during
- 8 continued storage. The environmental impacts of away-from-reactor ISFSI storage are
- 9 evaluated in Chapter 5.
- 10 In the short-term storage timeframe, the NRC evaluates the impacts of continued storage of
- 11 spent fuel for 60 years beyond the licensed life for operations of a reference reactor. The NRC
- 12 assumes that all spent fuel has been transferred from the spent fuel pool to an ISFSI by the end
- of this 60-year timeframe. The NRC also assumes that a repository becomes available by the
- 14 end of this 60-year timeframe.
- 15 Short-term storage of spent fuel for 60 years beyond licensed life for operations includes the
- 16 following:

1

2

- continued storage of spent fuel in spent fuel pools (at-reactor only) and ISFSIs
- routine maintenance of spent fuel pools and ISFSIs (e.g., maintenance of concrete pads)
- handling and transfer of spent fuel from spent fuel pools to ISFSIs
- 20 The NRC then evaluates the impacts of continued storage for another 100 years after short-
- 21 term storage. This 100-year timeframe is referred to as the long-term storage timeframe. In this
- 22 timeframe, the draft Waste Confidence Generic Environmental Impact Statement (draft GEIS)
- 23 assumes that a repository would become available by the end of the 100-year timeframe
- 24 (160 years total continued storage after the end of the reactor's licensed life for operation).
- 25 Long-term storage activities include the following:
- continued storage of spent fuel in ISFSIs, including routine maintenance
- one-time replacement of ISFSIs and spent fuel canisters and casks
- construction and operation of a dry transfer system (DTS) (including replacement)
- 29 The NRC also evaluates the environmental impacts of a third timeframe that assumes a
- 30 repository does not become available, thus requiring onsite storage in spent fuel pools until the

September 2013 4-1 Draft NUREG–2157

Environmental Impacts of At-Reactor Continued Storage of Spent Fuel

- 1 end of the short-term storage timeframe and storage in ISFSIs indefinitely. The activities during
- 2 the indefinite storage timeframe are the same as those that would occur for long-term storage;
- 3 however, without a repository these activities occur repeatedly. Figure 1-1 provides a graphical
- 4 representation of the three timeframes.
- 5 Section 1.8.3 provides a list of the assumptions made in this draft GEIS regarding continued
- 6 storage. Impacts from decommissioning the spent fuel pool, ISFSI, and DTS are not evaluated
- 7 in this chapter but are considered in the cumulative impacts analysis in Chapter 6, as is spent
- 8 fuel transportation to a repository. Construction of a new spent fuel pool cooling system, to
- 9 support decommissioning, is also addressed in the cumulative impacts analysis. The
- 10 environmental impacts of operating a new cooling system during continued storage are bound
- by the impacts of an operating reactor and are therefore not discussed further in this chapter.
- 12 The NRC assumes that the initial at-reactor ISFSIs would be constructed under a general or
- 13 site-specific license during the term of reactor operations (including license renewal); therefore,
- 14 the construction impacts of these initial at-reactor ISFSIs are not specifically analyzed in this
- 15 draft GEIS, but are taken into account in establishing the baseline affected environment
- described in Chapter 3. These ISFSIs would, however, be subject to periodic relicensing
- 17 reviews and accompanying environmental reviews under the National Environmental Policy
- Act of 1969 (NEPA). Further, the NRC assumes that the ISFSIs are completely replaced every
- 19 100 years. This replacement activity would require separate site-specific authorization from the
- 20 NRC before the start of any replacement activities. NRC authorization to relicense or replace
- an ISFSI and NRC authorization to construct, operate, and replace a DTS are separate
- 22 licensing actions that would require an NRC review. They are considered Federal actions under
- 23 NEPA and would be undertakings under the National Historic Preservation Act (NHPA).
- 24 As discussed in Chapter 2, there are two existing away-from-reactor ISFSIs—the GEH Morris
- 25 and Three Mile Island Unit 2 (TMI-2) ISFSIs. However, as explained below, the environmental
- 26 impacts described in this chapter for at-reactor ISFSIs are representative of the impacts at both
- 27 of these away-from-reactor ISFSIs.

28

29

30 31

32

33

34

35

36

37

38

• The GEH Morris ISFSI is at the site of a spent fuel reprocessing facility (a production facility) that was constructed by General Electric, but never operated. Because it was to be a production facility licensed under siting and safety requirements similar to those for reactors (e.g., Title 10 of the Code of Federal Regulations Part 50 [10 CFR Part 50], "Domestic Licensing of Production and Utilization Facilities"), the GEH Morris facility is sited and constructed in a manner substantially similar to a reactor spent fuel pool. In fact, it is currently licensed to store 352 pressurized water reactor (PWR) fuel assemblies and 2,865 boiling water reactor (BWR) fuel assemblies, for a total of about 714 MTU, which is no more than the licensed capacity of many BWR spent fuel pools. Therefore, the environmental impacts described in the following chapters of this draft GEIS for at-reactor

Draft NUREG–2157 4-2 September 2013

spent fuel pools are representative of the impacts at the GEH Morris facility.

1

2

3

4

5

6

7

8

9

10

11

12

13

14

15

Environmental Impacts of At-Reactor Continued Storage of Spent Fuel

• The TMI–2 ISFSI is a modified NUHOMS spent fuel storage system (designated NUHOMS-12T) with 30 horizontal storage modules (DOE 2012). It was licensed by the NRC in March 1999 and contains spent fuel from the damaged TMI-2 reactor (a single reactor core). Although the NUHOMS–12T storage module contents are core debris (not fuel assemblies) and the debris storage canisters could not be treated like fuel cladding, the design of the NUHOMS–12T accounts for these technical differences. Each NUHOMS–12T module provides for the horizontal dry storage of up to 12 TMI–2 stainless-steel canisters inside a dry shielded canister, which is placed inside a concrete horizontal storage module. The NUHOMS–12T modification includes venting of the dry shielded canister through high-efficiency particulate air grade filters during storage. The vent system allows for release of hydrogen gas, generated due to radiolysis, and monitoring and/or purging of the system during operation (DOE 2012). The TMI–2 ISFSI is actually no larger than a typical at-reactor ISFSI and meets the same NRC regulatory standards as at-reactor ISFSIs. Therefore, the environmental impacts described in this chapter for at-reactor ISFSIs are representative of the impacts at the TMI–2 ISFSI.

16 In this chapter, the NRC uses the License Renewal GEIS (NRC 2013) to inform some of the 17 impact determinations regarding continued storage. In many of these cases, the analysis in this 18 draft GEIS considers how the environmental impacts of continued storage compare to the 19 impacts considered in the License Renewal GEIS. In the License Renewal GEIS, the NRC 20 evaluated the potential impacts in each resource area by reviewing previous environmental 21 analyses for past license renewal reviews, scientific literature, and other available information. 22 Where appropriate, this draft GEIS also considers analyses and impact determinations made in 23 previous ISFSI licensing and renewal environmental assessments (EA) and environmental 24 impact statements (EISs) and in reactor license renewal and new reactor licensing EISs to 25 inform the impact determinations in this analysis.

26 Sections 4.1 through 4.17 evaluate the potential impacts on various resource areas, such as land use, air quality, water quality, transportation, and public health. Sections 4.18 and 4.19 27 28 discuss accidents and terrorism. Section 4.20 provides a summary of the environmental 29 impacts and Section 4.21 contains the references. Within each resource area, the NRC has 30 provided an analysis of the potential impacts for the short-term storage timeframe, the long-term storage timeframe, and indefinite storage and provided an impact determination—SMALL, 31 MODERATE, or LARGE—for each timeframe. The definitions of SMALL, MODERATE, and 32 LARGE are provided in Section 1.8.5. For some resource areas, the impact determination 33 language is specific to the authorizing regulation (e.g., "not likely to adversely impact" for 34 35 endangered species).

Environmental Impacts of At-Reactor Continued Storage of Spent Fuel

### 4.1 Land Use

1

- 2 This section describes land-use impacts caused by the continued storage of spent fuel in spent
- 3 fuel pools and at-reactor ISFSIs.

### 4 4.1.1 Short-Term Storage

- 5 Spent fuel pool operations during the short-term storage timeframe would not require the use of
- 6 any land beyond that which was cleared and graded during nuclear power plant construction.
- 7 Continued operation of the spent fuel pool during short-term storage is not anticipated to require
- 8 new or additional monitoring or maintenance activities that would affect current land use. In
- 9 addition, inspection, testing, and surveillance activities that are conducted throughout the life of
- spent fuel pools necessary to ensure compliance with Federal, State, and local requirements
- 11 regarding the environment and public safety are not expected to affect land-use conditions
- 12 (NRC 2013a).
- 13 As described in Section 3.1, most nuclear power plant sites have constructed at-reactor ISFSIs
- 14 for onsite dry cask storage of spent fuel. Dry cask storage at operating nuclear power plant
- 15 sites provides supplemental storage for portions of the spent fuel pool inventory. As further
- described in Section 3.1, only a small fraction of the land committed for a nuclear power plant is
- 17 required to construct and operate an at-reactor ISFSI (see Table 3-1).
- 18 Operation of an ISFSI involves removing the spent fuel from spent fuel pools, packaging the
- 19 spent fuel in dry casks, and placing the dry casks on concrete storage pads. ISFSI operations
- 20 would not require the use of any land beyond that which was cleared and graded during facility
- 21 construction. The ISFSI would be surrounded by security fencing to restrict and control access
- 22 in accordance with requirements for the protection of stored spent fuel in 10 CFR 73.51. Only a
- 23 small portion of the land committed for a nuclear power plant is required for an at-reactor ISFSI
- 24 (see Table 3-1). Therefore, access restrictions associated with operation of an ISFSI during the
- 25 short-term storage timeframe would affect only a small amount of land within the larger nuclear
- 26 plant site.
- 27 ISFSIs are designed as passive systems that require no power or regular maintenance other
- 28 than routine visual inspections and checks of the cask ventilation system (e.g., for blockages of
- 29 ducts). Continued operation of an at-reactor ISFSI is not anticipated to require new or additional
- 30 maintenance activities that would affect current land use. The NRC has prepared several EAs
- 31 for site-specific licenses for construction and operation of at-reactor ISFSIs (NRC 2012a, 2005a,
- 32 2003, and 1992).
- 33 Based on the assessment above, 60 years of continued at-reactor storage in a spent fuel pool
- or at-reactor ISFSI would not require disturbance of any new land at a nuclear power plant or
- 35 result in operational or maintenance activities that would change the current land use.

Environmental Impacts of At-Reactor Continued Storage of Spent Fuel

- 1 Therefore, the NRC concludes that the potential environmental impact on land use would be
- 2 SMALL during the short-term storage timeframe.

### 3 4.1.2 Long-Term Storage

- 4 The potential environmental impacts on land use from long-term storage in an ISFSI would be
- 5 similar to those described for short-term storage. Only a small fraction of the land committed for
- 6 a nuclear power plant is required for an ISFSI (see Table 3-1). Operation and maintenance of
- 7 an ISFSI would not require the use of any land beyond that which was already cleared and
- 8 graded during facility construction. Access restrictions associated with operation of an ISFSI
- 9 during the long-term storage timeframe would affect only a small amount of land within the
- 10 larger nuclear plant site.
- 11 During long-term storage, in addition to routine maintenance and monitoring, the NRC assumes
- that a DTS is constructed and operated to facilitate the transfer, handling, and repackaging of
- 13 spent fuel after the end of the short-term timeframe. As described in Section 2.1.4, the
- reference DTS considered in this draft GEIS consists of two major structures: (1) a two-level
- 15 concrete and steel structure that provides confinement and shielding during fuel transfer,
- handling, and repackaging operations, and (2) an attached, single-level steel building for receipt
- 17 and handling of the spent fuel shipping casks. These two major structures would be
- 18 constructed on a reinforced-concrete basemat that would occupy about 0.04 ha (0.1 ac).
- 19 Maintenance and monitoring activities associated with a DTS would include routine inspections
- and testing of the spent fuel and cask transfer and handling equipment (e.g., lift platforms and
- 21 associated mechanical equipment) and process and effluent radiation monitoring, which do not
- 22 require the use of any land beyond that which would be cleared and graded during DTS
- 23 construction.
- 24 As described in Section 3.1, the physical area required for operating a commercial nuclear
- power plant site ranges from 34 ha (84 ac) to 5,700 ha (14,000 ac) (NRC 2013a). Therefore,
- 26 only a small fraction of the land committed for a nuclear power plant would be required to
- 27 construct and operate a DTS. Once the DTS is constructed, access to the facility site would be
- 28 restricted, in accordance with 10 CFR Part 73, to activities that support facility operations. The
- 29 restricted access area for the reference DTS described in Section 2.1.4 is about 0.7 ha (2 ac).
- 30 The NRC assumes that the at-reactor ISFSI and DTS would be replaced during the long-term
- 31 storage timeframe. The number of storage casks that would be replaced and the size of the
- 32 replacement concrete storage pad would depend on the remaining inventory of spent fuel to be
- 33 transported to a permanent repository after the 100-year timeframe. The replacement facilities
- for the at-reactor ISFSI and DTS would likely be constructed on land near the existing facilities.
- 35 Long-term storage of spent fuel at an at-reactor ISFSI would not result in operational or
- 36 maintenance activities that would change land-use conditions. Construction and operation of a

Environmental Impacts of At-Reactor Continued Storage of Spent Fuel

- 1 DTS and replacement of the ISFSI and DTS would affect a small fraction of the land already
- 2 committed for a nuclear power plant. Therefore, the NRC concludes that the environmental
- 3 impacts on land use during the long-term storage timeframe would be SMALL.

### 4.1.3 Indefinite Storage

4

- 5 This section describes the potential environmental impacts on land use if a repository is not
- 6 available to accept spent fuel. For this analysis, the NRC assumes that spent fuel would
- 7 continue to be stored in at-reactor ISFSIs indefinitely. The potential environmental impacts on
- 8 land use from indefinite storage would be similar to those described for long-term storage.
- 9 Aging management is assumed to include replacement of the ISFSI and DTS every 100 years
- and necessitate repackaging of spent fuel at a DTS. Replacement of the ISFSI and DTS would
- occur on land near existing facilities. The older ISFSI and DTS would be demolished, and the
- 12 land reclaimed by the licensee.
- 13 Access to the ISFSI and DTS would be restricted to activities that support facilities operations in
- 14 accordance with 10 CFR Part 73. Restricted access under the indefinite storage timeframe
- would result in land that would not be available for other productive land uses for an indefinite
- amount of time. However, as noted previously, only a small portion of the land already
- 17 committed for a nuclear power plant is required for an at-reactor ISFSI and DTS. Therefore, the
- 18 amount of land that would not be available for other land uses under the indefinite storage
- 19 timeframe would be small.
- 20 Indefinite storage of spent fuel in at-reactor ISFSI facilities would not result in operational or
- 21 maintenance activities that would change land-use conditions. Construction of a DTS and
- 22 replacement of the ISFSI and DTS every 100 years would affect a small fraction of the nuclear
- 23 plant site. After replacement, the older ISFSI and DTS would be demolished and the land would
- be reclaimed. Therefore, the NRC concludes that the environmental impacts on land use from
- 25 indefinite storage would be SMALL.

### 4.2 Socioeconomics

- 27 This section describes the socioeconomic factors that could be directly or indirectly affected by
- 28 continued storage of spent fuel in spent fuel pools and at-reactor ISFSIs. Changes in
- 29 employment and tax payments caused by continued storage can have a direct and indirect
- 30 effect on public services and housing demand, as well as traffic volumes in the communities in
- 31 the region around each nuclear power plant site. As discussed in Chapter 3, the socioeconomic
- 32 region of influence is where spent fuel storage workers and their families reside, spend their
- income, and use their benefits, thus directly and indirectly affecting the economic conditions of
- 34 the region.

26

Draft NUREG–2157 4-6 September 2013

Environmental Impacts of At-Reactor Continued Storage of Spent Fuel

### 4.2.1 Short-Term Storage

1

- 2 During the short-term storage timeframe, some systems used during reactor operations would
- 3 remain in operation to ensure spent fuel pool cooling prior to the transfer of spent fuel from the
- 4 pools to an at-reactor ISFSI. A small number of workers—likely between 20 and 85—would
- 5 continue to maintain, monitor, and transfer spent fuel from spent fuel pools to at-reactor ISFSIs
- 6 after the cessation of reactor operations. A small number of workers (30–35) would also
- 7 continue to maintain and monitor the at-reactor ISFSI. Because the existing storage workforce
- 8 would continue to monitor and maintain storage facilities after reactor operations cease, there
- 9 would be no need for any additional spent fuel pool and at-reactor operations workers.<sup>1</sup>
- 10 Therefore, during the short-term timeframe, there would be no increase in population or demand
- 11 for housing and public services because of continued storage. Activities associated with short-
- 12 term storage are also not likely to affect local transportation conditions in the vicinity of the
- 13 continued storage site. Transportation activities would continue into the period of continued
- 14 storage at a reduced magnitude consistent with diminishing onsite activities and operations.
- 15 The amount of tax payments during the short-term storage timeframe would depend on a
- number of factors, including State tax law and established tax payment agreements with local
- 17 tax authorities. Property tax and other payments, including the portion for at-reactor spent fuel
- 18 storage, would continue, although the amount of tax payments would likely be reduced after
- 19 reactor operations cease. Nevertheless, the amount of tax payments related to continued
- storage is not expected to change during the short-term timeframe.
- 21 The socioeconomic effects of reactor operations have become well established as regional
- 22 socioeconomic conditions have adjusted to the presence of the nuclear power plant. During the
- 23 period of reactor operations local communities have adjusted to fluctuations in workforce
- 24 caused by regularly scheduled refueling and maintenance outages (NRC 2013a). By
- comparison, the contributory effect on socioeconomic conditions from continued short-term
- 26 spent fuel storage would be SMALL, because of (1) the small number of workers required to
- 27 maintain and monitor spent fuel storage in pools or an at-reactor ISFSI,(2) the continuation of
- 28 tax payments, and (3) no increased demand for housing and public services. To the extent that
- 29 State and local taxes paid by the licensee might drop during the short-term storage timeframe,
- 30 the reduction would be attributable to the cessation of reactor operations and the reduced value
- 31 of the facility rather than to continued storage. Therefore, the socioeconomic impacts of
- 32 continued onsite storage during the short-term timeframe would be SMALL.

.

<sup>&</sup>lt;sup>1</sup> Typically shutdown units that are co-located with operating units either have a small dedicated staff or have workers from the operating units assigned and dedicated to the shutdown unit (e.g., spent fuel pool maintenance and monitoring activities).

Environmental Impacts of At-Reactor Continued Storage of Spent Fuel

### 4.2.2 Long-Term Storage

1

- 2 As discussed in Section 2.1.4, in contrast to short-term storage, long-term storage of spent fuel
- 3 would require the construction and operation of a DTS and replacement of the DTS and ISFSI.
- 4 The construction of a DTS and replacement at-reactor ISFSI would require a much smaller
- 5 workforce than required for nuclear power plant construction or extended maintenance and
- 6 refueling outages. As discussed in Section 3.2 of this draft GEIS, the construction workforce for
- 7 an at-reactor ISFSI ranged from approximately 20 to 60 workers over approximately 1 year.
- 8 The DTS is a two-level concrete and steel structure with an attached single-level, weather-
- 9 resistant, pre-engineered steel building on 0.04 ha (0.1 ac). With regard to the workforce
- 10 required for the construction of the DTS, the NRC reviewed a proposal to construct and operate
- 11 a 3.2-ha (8-ac) spent fuel transfer facility at the Idaho National Laboratory (NRC 2004b). The
- 12 proposal estimated 250 construction workers would be employed for 2 years. Given that the
- 13 INL facility is an estimated 80 times larger than the Transnuclear Inc.-Electric Power Research
- 14 Institute (TN-EPRI) DTS design, the NRC estimates that no more than 60 to 80 short-term
- 15 construction workers would be needed for between 1 to 2 years to build the DTS and at-reactor
- 16 ISFSI pad. The construction workforce would likely comprise local workers. Given the
- 17 availability of housing in the vicinity of all existing nuclear power plant sites and relatively few
- 18 construction workers required for the project, the NRC concludes that nonlocal workers would
- be able to rely on temporary housing and not increase the demand for permanent housing.
- 20 Similar to short-term storage, a small number of workers (30–35) would continue to maintain
- 21 and monitor the storage of spent fuel in the at-reactor ISFSI. The ISFSI workforce requirements
- 22 would remain unchanged from the period of nuclear reactor operations. Because there would
- 23 be no need for any additional at-reactor ISFSI operations workers during the long-term
- timeframe, there would be no increase in population or demand for housing or public services.
- 25 In addition, activities associated with long-term storage are also not likely to affect local
- transportation conditions in the vicinity of the continued storage site.
- 27 Similar to the short-term timeframe, the amount of overall tax payments during long-term
- 28 storage would depend on a number of factors, including State tax law and established tax
- 29 payment agreements with local tax authorities. Property tax and other payments, including the
- 30 portion for continued at-reactor storage, would continue during the long-term storage timeframe.
- 31 Similar to short-term storage, the amount of tax payments would be reduced after reactor
- 32 operations cease. The replacement of the at-reactor ISFSI and construction, operation, and
- 33 subsequent replacement of the DTS could be viewed as property improvements by local tax
- 34 assessors causing the property tax payment to be increased. Overall, construction activities are
- 35 expected to have a minor effect on the local economy. Nevertheless, the amount of tax
- 36 payments related to continued storage is not expected to change during the long-term
- 37 timeframe.

Environmental Impacts of At-Reactor Continued Storage of Spent Fuel

- 1 As previously noted for short-term storage, regional socioeconomic conditions have become
- 2 well established during the period of reactor operations for all nuclear power plants (NRC 2013).
- 3 By comparison, the contributory effect from long-term storage would be SMALL for all
- 4 socioeconomic categories because (1) relatively few workers will be required to maintain and
- 5 monitor spent fuel storage, construct and operate a DTS, and replace the at-reactor ISFSI and
- 6 DTS; (2) construction activities will be of short duration; (3) continued tax payments will remain
- 7 relatively constant at post-reactor operations level; and (4) there will be no increased demand
- 8 for housing and public services. Therefore, the NRC concludes that the socioeconomic impacts
- 9 of continued storage during the long-term timeframe would be SMALL.

### 10 4.2.3 Indefinite Storage

- 11 This section describes the socioeconomic impacts if a repository is not available to accept spent
- 12 fuel from an existing nuclear power plant site. With no repository available, the aging
- management program would continuously monitor and maintain an at-reactor ISFSI. Impacts
- from indefinite storage would be similar to those described for the long-term storage timeframe.
- 15 The NRC assumes the ISFSI pads and DTS would be replaced every 100 years and that this
- would require a small continuous workforce. Property tax revenue would remain relatively
- 17 constant while spent fuel remains stored onsite. Therefore, the socioeconomic impacts from
- indefinite onsite storage of spent fuel in at-reactor ISFSIs would be SMALL.

### 19 4.3 Environmental Justice

- 20 This section describes the impacts on minority and low-income populations living in the vicinity
- of nuclear power plant sites resulting from the continued onsite storage of spent fuel in spent
- 22 fuel pools and at-reactor ISFSIs.
- 23 The NRC strives to identify and consider environmental justice issues in agency licensing and
- 24 regulatory actions primarily by fulfilling its NEPA responsibilities for such actions. Under
- 25 Executive Order 12898 (59 FR 7629), Federal agencies are responsible for identifying and
- 26 addressing potential disproportionately high and adverse human health and environmental
- 27 impacts on minority and low-income populations. Environmental justice refers to a Federal
- 28 policy that ensures that minority, low-income, and tribal communities that have historically been
- 29 excluded from environmental decision-making are given equal opportunities to participate in
- 30 decision-making processes.
- 31 In 2004, the Commission issued a Policy Statement on the Treatment of Environmental
- 32 Justice Matters in NRC Regulatory and Licensing Actions (69 FR 52040), which states, "The
- 33 Commission is committed to the general goals set forth in Executive Order 12898, and strives
- to meet those goals as part of its National Environmental Policy Act (NEPA) review process."
- 35 In addition, the Commission stated in its decision on the Private Fuel Storage (PFS) facility

Environmental Impacts of At-Reactor Continued Storage of Spent Fuel

- 1 application that environmental justice, as applied at the NRC, "means that the agency will make
- 2 an effort under NEPA to become aware of the demographic and economic circumstances of
- 3 local communities where nuclear facilities are to be sited, and take care to mitigate or avoid
- 4 special impacts attributable to the special character of the community" (NRC 2002a, 2004b).
- 5 Potential impacts on minority and low-income populations as the nuclear power plant transitions
- 6 from reactor operations to decommissioning and continued storage would mostly consist of
- 7 radiological (human health) and socioeconomic (environmental) effects. During continued
- 8 storage, the incremental radiation dose from spent fuel stored in spent fuel pools and at-reactor
- 9 ISFSIs is expected to remain unchanged from the period of reactor operations and within
- regulatory limits (see Section 4.17). Radiological and environmental monitoring programs,
- similar to those implemented during nuclear power plant operations, would ensure that the
- 12 radiation dose from continued spent fuel storage would remain within regulatory limits. In
- addition, socioeconomic conditions affected by the continued storage of spent fuel as they relate
- 14 to minority and low-income populations living near nuclear power plant sites would remain
- 15 unchanged.
- 16 As discussed in Section 3.3, the special pathway receptors analysis is an important part of the
- 17 environmental justice analysis because consumption patterns may reflect the traditional or
- 18 cultural practices of minority and low-income populations in the area of the continued storage
- 19 site, such as migrant workers or Native Americans. All NRC licensees have to assess the
- 20 impact of facility operations on the environment through their radiological environmental
- 21 monitoring programs (REMPs). These programs assess the effects of site operations on the
- 22 environment that could affect special pathway receptors. However, once reactor operations
- cease, the REMP would be modified to consider only the potential sources of radiation and
- radioactivity that may be released from a spent fuel pool or at-reactor ISFSIs. Air monitoring,
- 25 thermoluminescent dosimeters, and groundwater monitoring would likely be used to detect
- 26 releases from the spent fuel pools and at-reactor ISFSI, but collection of other environmental
- 27 sampling data would depend on site-specific conditions (e.g., proximity to surface waterbody).
- 28 In most cases, NRC environmental justice analyses are limited to evaluating the human health
- 29 effects of the proposed licensing action and the potential for minority and low-income
- 30 populations to be affected. Environmental justice-related issues as well as demographic
- 31 conditions (i.e., the presence of potentially affected minority and low-income populations) differ
- 32 from site to site, and environmental justice issues and concerns usually cannot be resolved
- 33 generically with regard to NRC licensing actions. In its site-specific reviews, the NRC
- 34 addresses environmental justice issues and concerns during each environmental review for
- 35 licensing actions by identifying potentially affected minority and low-income populations. The
- 36 NRC identifies minority and low-income populations by examining any potential human health
- 37 or environmental effects on these populations to determine if these effects may be
- 38 disproportionately high and adverse. Resource areas that might create human health and other

Environmental Impacts of At-Reactor Continued Storage of Spent Fuel

- 1 environmental impacts include, but are not limited to air quality, land use, and water and
- 2 ecological resources. Consequently, environmental justice, as well as other socioeconomic
- 3 issues, are normally considered in site-specific environmental reviews (69 FR 52040).
- 4 In the present case, however, the NRC has determined that it can provide an assessment of the
- 5 environmental justice impacts during continued storage compared to environmental justice
- 6 impacts of storage during reactor operations. As previously stated in Chapters 2 and 3, this
- 7 draft GEIS and the Waste Confidence rule are not licensing actions and do not authorize the
- 8 continued storage of spent fuel. The environmental analysis in this draft GEIS fulfills a small
- 9 part of the NRC's NEPA obligation with respect to the licensing or relicensing of a nuclear
- 10 reactor or spent fuel storage facility. Further, the site-specific NEPA analysis that is required
- prior to an NRC licensing action will include a discussion of the impacts on minority and low-
- income populations, and will appropriately focus on the NRC decision directly related to specific
- 13 licensing actions. As with all other resource areas, this site-specific analysis will allow the NRC
- 14 to make an impact determination with respect to environmental justice for each NRC licensing
- 15 action. A generic determination of the human health and environmental effects impacts during
- 16 continued storage is possible because the NRC understands how the environmental impacts
- 17 change when a nuclear power plant site transitions from reactor operations to continued
- 18 storage. Based on this knowledge, the NRC can provide an assessment of the potential human
- 19 health and environmental effects during continued storage. As discussed in the following
- sections, the NRC has determined that the human health and environmental effects from
- 21 continued storage would be small compared to the impacts that are normally experienced
- 22 during reactor operations.

23

### 4.3.1 Short-Term Storage

- 24 As previously explained in Section 4.2.1 (socioeconomics—short term), the socioeconomic
- 25 effects of reactor operations have become well established because regional socioeconomic
- conditions will have adjusted to the presence of the nuclear power plant (NRC 2013a). After the
- 27 cessation of reactor operations, a small number of workers (15–85) would continue to maintain
- and monitor spent fuel pools. These workers would also transfer spent fuel from spent fuel
- 29 pools to at-reactor ISFSIs. Once all of the spent fuel is transferred from the spent fuel pools to
- 30 dry cask storage, spent fuel pool storage operations worker positions would be eliminated. For
- 31 at-reactor ISFSIs, a small number of workers (30–35) would be needed to maintain and monitor
- 32 the at-reactor ISFSI. Consequently, employment opportunities for socioeconomic impacts due
- 33 to continued storage would remain unaffected be unchanged in comparison to the period of
- reactor operations for minority and low-income populations.
- 35 Generally, the continued maintenance and radiological monitoring associated with spent fuel
- 36 storage, either in spent fuel pools or at-reactor ISFSIs, during the short-term timeframe ensures
- 37 that any human health and environmental effects would remain within regulatory limits for the
- 38 general population. Based on a review of recent REMP reports, human health impacts would

September 2013 4-11 Draft NUREG–2157

Environmental Impacts of At-Reactor Continued Storage of Spent Fuel

- 1 not be expected in special pathway receptor populations living near a nuclear power plant site
- 2 as a result of subsistence consumption of water, local food, fish, and wildlife during the
- 3 short-term timeframe. A modified REMP would remain in effect after the nuclear power plant
- 4 ceases operations through the short-term timeframe. Monitoring would ensure that radiological
- 5 doses would remain within regulatory limits and minority and low-income populations would
- 6 experience no new human health and environmental effects during the short timeframe beyond
- 7 what had already been experienced during reactor operations.
- 8 As previously discussed for the other resource areas in Chapter 4, the overall contributory
- 9 human health and environmental effects from continued short-term spent fuel storage would be
- 10 limited in scope and SMALL for all populations. Upon detection, licensees would take corrective
- 11 action to contain the leak and treat the affected groundwater. Therefore, minority and low-
- income populations are not expected to experience disproportionately high and adverse human
- health and environmental effects from the continued short-term storage of spent fuel. In
- 14 addition, as indicated in the NRC policy statement, the potential for environmental justice
- 15 impacts would also be considered during the environmental reviews for specific licensing
- actions associated with each particular storage facility (69 FR 52040).

### 17 **4.3.2** Long-Term Storage

- 18 In addition to monitoring and maintenance, long-term storage includes the construction and
- 19 operation of a DTS and replacement of the at-reactor ISFSI and DTS. Construction and
- 20 operation of a DTS would constitute a federal action under NEPA and site-specific analysis
- would include an analysis of the potential effects on minority and low-income populations.
- 22 NRC environmental justice analyses are generally limited to evaluating the human health and
- 23 environmental effects of the proposed licensing action and the potential for minority and low-
- 24 income populations to be disproportionately affected. As stated in the NRC policy statement,
- environmental justice assessments would be performed as necessary in the underlying
- 26 licensing action for each particular facility (69 FR 52040). DTS license reviews would not rely
- 27 on the analysis in this draft GEIS, because the site-specific NEPA analysis would consider the
- 28 site-specific impacts on minority and low-income populations.
- 29 Potential impacts on minority and low income populations from the construction, operation, and
- 30 replacement of the DTS and at-reactor ISFSI would mostly consist of environmental and
- 31 socioeconomic effects during construction (e.g., noise, dust, traffic, employment, and housing
- 32 impacts). Noise and dust impacts during construction would be short term and primarily limited
- 33 to onsite activities. Minority and low income populations residing along site access roads could
- 34 be directly affected by increased commuter vehicle and truck traffic. However, because of the
- 35 temporary nature of construction and the relatively low numbers of workers (60–80 short-term
- 36 construction workers), these effects are likely to be minimal and limited in duration. Increased
- 37 demand for rental housing during construction could cause rental costs to rise temporarily,
- 38 disproportionately affecting low-income populations living near the site who rely on inexpensive

Environmental Impacts of At-Reactor Continued Storage of Spent Fuel

- 1 housing. However, given the short duration of construction (1–2 years), the relatively small
- 2 number of workers needed, and the proximity of some nuclear power plant sites to metropolitan
- 3 areas, it is expected that many of the workers would commute to the construction site, thereby
- 4 reducing the need for rental housing. Based on this information and the analysis of human
- 5 health and environmental impacts presented in this chapter, the construction of the DTS and
- 6 replacement of the ISFSI would not have disproportionately high and adverse human health and
- 7 environmental effects on minority and low-income populations. Similar to the short-term
- 8 storage, a small number of workers (30–35) would be needed to maintain and monitor the
- 9 at-reactor ISFSI after cask transfers to the replacement facility. Consequently, employment
- 10 opportunities, although reduced for from reactor operations, would remain unaffected for
- 11 minority and low-income populations. Based on this information, there would be no
- 12 disproportionately high and adverse human health and environmental effects on minority and
- 13 low-income populations from the construction and operation of the DTS and replacement of the
- 14 DTS and at-reactor ISFSI.
- 15 For long-term spent fuel storage, REMPs, similar to those implemented during nuclear power
- 16 plant operations and short-term storage, would ensure that the radiation dose from DTS
- 17 operations and continued spent fuel storage would remain within regulatory limits. Similar to
- short-term storage, a modified REMP would be in place to ensure that radiological doses remain
- 19 within regulatory limits and minority and low-income populations would experience no new
- 20 human health and environmental effects during the long-term timeframe beyond those
- 21 experienced during reactor operations.
- 22 The continued maintenance and monitoring of spent fuel in at-reactor ISFSIs would have
- 23 minimal human health and environmental effects on minority and low-income populations near
- these storage facilities. As previously discussed for the other resource areas in Chapter 4, the
- 25 overall contributory human health and environmental effects from continued long-term spent fuel
- storage would be limited in scope and SMALL for all populations, except for historic and cultural
- 27 resources where impacts could be SMALL, MODERATE, or LARGE. The magnitude of adverse
- 28 effect on historic properties and the impact on historic and cultural resources largely depends on
- 29 what resources are present, the extent of proposed land disturbance, if the area has been
- 30 previously surveyed to identify historic and cultural resources, and if the licensee has
- 31 management plans and procedures that are protective of historic and cultural resources. The
- 32 site-specific environmental review and compliance with the NHPA process could identify historic
- 33 properties, adverse effects, and potentially address adverse effects on historic properties and
- 34 impacts on other historic and cultural resources. Thus, the potential impacts on historic and
- 35 cultural resources could be SMALL, MODERATE, or LARGE depending on site-specific factors.
- 36 However, measures such as implementation of historic and cultural resource plans and
- 37 procedures, agreements, and license conditions can be used to avoid, minimize, or mitigate
- 38 adverse effects on historic properties and impacts on historic and cultural resources. Minority
- 39 and low-income populations are not expected to experience disproportionately high and adverse

Environmental Impacts of At-Reactor Continued Storage of Spent Fuel

- 1 human health and environmental effects from the continued long-term storage of spent fuel. In
- 2 addition, as indicated in the NRC policy statement, the potential for environmental justice
- 3 impacts would be considered during the environmental reviews for specific licensing actions
- 4 associated with each particular storage facility (69 FR 52040).

### 5 4.3.3 Indefinite Storage

- 6 This section describes the environmental impacts on minority and low-income populations if a
- 7 repository is not available to accept spent fuel. With no repository available, the aging
- 8 management program would continuously monitor and maintain an at-reactor ISFSI. Impacts
- 9 from indefinite onsite storage would be similar to those described in Section 4.3.2.
- 10 The indefinite maintenance and monitoring of spent fuel in at-reactor ISFSIs would have
- 11 minimal human health and environmental effects on minority and low-income populations near
- 12 these storage facilities. As previously discussed for the other resource areas in Chapter 4, the
- overall contributory human health and environmental effects from the indefinite storage of spent
- 14 fuel storage would be limited in scope and SMALL for all populations, except for historic and
- 15 cultural resources where impacts could be SMALL, MODERATE, or LARGE. If replacement
- 16 activities occur in previously disturbed areas (i.e., in areas that have previously experienced
- 17 construction impacts) then impacts on historic and cultural resources would be SMALL.
- 18 Therefore, historic properties would not be adversely affected. If construction activities occur in
- 19 previously undisturbed areas or avoidance is not possible, then there could be adverse effects
- 20 on historic properties, and impacts on historic and cultural resources could be SMALL,
- 21 MODERATE, or LARGE depending on site-specific factors. Minority and low-income
- 22 populations are not expected to experience disproportionately high and adverse human health
- 23 and environmental effects from the indefinite storage of spent fuel. In addition, as indicated in
- 24 the NRC policy statement, the potential for environmental justice impacts would be considered
- during the environmental reviews for specific licensing actions associated with each particular
- 26 storage facility (69 FR 52040).

### 4.4 Air Quality

27

- 28 This section describes impacts on air quality caused by continued storage in spent fuel pools
- 29 and at-reactor ISFSIs. Because there would be no increase in emissions during continued
- 30 storage, the requirements for a conformity determination under 40 CFR Part 93 do not apply to
- 31 the operation of a spent fuel pool or an at-reactor ISFSI. The requirements for a conformity
- 32 determination with respect to the replacement of an ISFSI and the construction, operation, and
- replacement of a DTS are considered in the long-term storage section (Section 4.4.1).

Environmental Impacts of At-Reactor Continued Storage of Spent Fuel

### 4.4.1 Short-Term Storage

1

- 2 Once reactor operations cease and continued storage begins, most pollutant-generating
- 3 activities at the nuclear power plant site would either cease or continue at lower levels.
- 4 Therefore, as described following, the environmental impacts on air quality during continued
- 5 storage would be less than the impacts during reactor operations.
- 6 The License Renewal GEIS concluded that impacts for continued power-generation operations
- 7 in attainment, nonattainment, and maintenance areas are SMALL for all plants, at least in part
- 8 because licensees would be required to operate within State permit requirements (NRC 2013).
- 9 Specifically, the License Renewal GEIS analyzes a number of specific activities related to
- 10 continued power-generation operations that result in emissions of air pollutants. These include
- testing of emergency diesel generators, use of fossil-fuel boilers (for evaporator heating, plant
- space heating, and feed water purification), testing of fossil-fuel-fired fire pumps, cooling-tower
- drift, and transmission-line emissions. When the nuclear power plant ceases operations and the
- 14 site enters the short-term storage timeframe, many of these activities will also cease. For
- example, testing requirements may be reduced or eliminated for emergency diesel generators
- once the reactor is permanently shutdown. Also, cooling towers would no longer be rejecting up
- 17 to two-thirds of the thermal power of a reactor, which would dramatically reduce cooling-tower
- drift. Because emissions of air pollutants resulting from continued storage of spent fuel in either
- 19 spent fuel pools or at-reactor ISFSIs would be substantially smaller than air emissions during
- 20 power generation, air quality impacts from continued storage would also be minor.
- 21 Routine maintenance and monitoring activities at the at-reactor ISFSI would occur during short-
- 22 term storage. Because dry cask storage systems do not have active systems (e.g., diesel
- 23 generators), these activities do not involve significant releases of air pollutants.
- 24 Thermal releases from the at-reactor ISFSI will cause some local atmospheric heating.
- Downwind from an ISFSI, ambient temperatures can increase by 2.1°C (3.8°F) at 1 km (0.6 mi)
- 26 to 0.1°C (0.2°F) at 10 km (6.2 mi) from the site (NRC 1984). Temperature changes this small
- 27 could not be differentiated from temperature changes that naturally occur, such as from
- 28 passage of the sun throughout the day and passing clouds. Over time, the spent fuel in the
- 29 casks will cool and less heat will be released resulting in less local atmospheric heating. The
- 30 heat released by storing dry casks on the surface should be distinguished from the greenhouse
- 31 gas emissions discussed in Section 4.5 of this draft GEIS. Heat released from a dry cask is a
- 32 local phenomenon, whereas greenhouse gases released into the atmosphere potentially
- 33 contribute to impacts beyond the local environment.
- 34 Because emissions of air pollutants resulting from short-term continued storage of spent fuel
- 35 would be substantially smaller than air emissions during power generation, which was
- 36 determined to have SMALL impacts in the License Renewal GEIS, the NRC concludes the

Environmental Impacts of At-Reactor Continued Storage of Spent Fuel

3

- 1 impacts associated with continued spent fuel storage would be SMALL for all location
- 2 classifications (i.e., attainment, nonattainment, and maintenance). Further, the impact from heat

Draft NUREG-2157 4-16 September 2013

Environmental Impacts of At-Reactor Continued Storage of Spent Fuel

- 1 released to the atmosphere from ISFSIs would be SMALL because the small variations in
- 2 downwind temperatures caused by heat released from the ISFSI would not be different from
- 3 natural temperature fluctuations.

### 4.4.2 Long-Term Storage

- 5 As noted in Section 1.8, all the spent fuel would be moved out of the spent fuel pool and into
- 6 at-reactor dry cask storage by the beginning of this timeframe. Routine maintenance and
- 7 monitoring activities at the at-reactor ISFSI would continue during long-term storage. Because
- 8 dry cask storage systems to-do not have active systems (e.g., diesel generators), these
- 9 activities do not involve significant releases of air pollutants. As described in Section 1.8.3, the
- 10 NRC assumes that the ISFSI needs to be replaced and the fuel repackaged during this
- 11 timeframe. The licensee must construct a DTS to facilitate the transfer of the spent fuel to new
- 12 casks. The draft GEIS also assumes that the DTS is replaced once during the long-term
- 13 storage timeframe.

4

- 14 The construction and replacement of a DTS would involve onsite fabrication involving heavy
- 15 equipment (earthmoving, concrete batch plant, cranes, etc.), which would cause emissions of
- air pollutants. Given the relatively smaller size of the DTS compared to an at-reactor ISFSI, the
- 17 time, materials, and equipment required to build the DTS would be no more than those used to
- 18 construct an ISFSI. The NRC previously determined that the environmental impact on air
- 19 quality from construction of the Diablo Canyon ISFSI, which would hold up to 140 dry storage
- 20 casks from two reactors on a 2-ha (5-ac) site and would be larger than the reference DTS,
- 21 would be minimal (NRC 2003). Therefore, the air emissions and impacts on air quality for
- 22 construction and replacement of the DTS would also be minimal. The DTS relies on electrical
- 23 power for operations. As a result, there are no routine emissions of air pollutants from the DTS
- 24 during operations, such as might occur from a boiler or diesel generator. A diesel generator
- 25 could be used as a source of backup electrical power. Testing and use of a backup diesel
- 26 generator would be infrequent and would cause emissions no greater than those caused by
- 27 emergency diesel generators at operating nuclear power plants, which are minor.
- 28 Activities associated with ISFSI replacement and DTS operations, including cask repair, bare
- 29 fuel handling as part of repackaging operations, and cask replacement, are expected to be of
- 30 relatively short duration and limited extent in any year during long-term continued storage.
- 31 These activities are likely to involve only a portion of the ISFSI, and in any year would likely
- 32 involve only a fraction of the air emissions that were associated with initial construction of the
- 33 at-reactor ISFSI. As a result, there may be temporary increases in levels of suspended
- 34 particulate matter from construction and replacement activities. In addition, exhaust from
- 35 vehicles would add to levels of hydrocarbons, carbon monoxide, and nitrogen oxides. However,
- 36 these emissions of air pollutants are not expected to noticeably affect important attributes of air
- 37 quality in the region.

Environmental Impacts of At-Reactor Continued Storage of Spent Fuel

- 1 Previous NRC NEPA analyses for site-specific licensing actions support this conclusion for
- 2 attainment, maintenance, and nonattainment areas. For example, the NRC analyzed the
- 3 impacts of constructing and operating an ISFSI at Humboldt Bay (NRC 2005a), which is located
- 4 in an attainment area, and determined that the air quality impacts were SMALL. The NRC also
- 5 analyzed the impacts of constructing and operating additional reactor units at existing nuclear
- 6 power plant sites such as Calvert Cliffs Unit 3 (NRC 2011a) and Fermi Unit 3 (NRC 2013b),
- 7 which are located in nonattainment areas. In both examples, the NRC determined that the air
- 8 impacts were SMALL, at least in part because licensees would be required to operate within
- 9 State permit requirements. The level of activities and associated air emissions from long-term
- 10 storage would not be greater than those for the construction and operation of another reactor
- 11 unit at an existing power plant site.
- 12 Emissions of air pollutants during ISFSI replacement and construction, operation, and
- 13 replacement of a DTS would be well below de minimis levels in 40 CFR Part 93 and the
- requirements for a conformity determination would not apply. For example, the *de minimis*
- 15 annual emission rate for all nuclear power plants in nonattainment and maintenance areas is
- 16 100 T/yr for all criteria pollutants, except volatile organic compounds for plants within an ozone
- 17 transport region, for which the *de minimis* level is 50 T/yr (NRC 2013a). The NRC estimated the
- 18 peak annual emissions for preconstruction and construction of the entire Fermi Unit 3 nuclear
- 19 power plant to be 123.2 T/yr nitrogen oxide and 53.4 T/yr volatile organic compounds (NRC
- 20 2013b), which is only slightly above de minimis levels. Because the DTS and ISFSI are only a
- 21 small fraction of the size of an entire nuclear power plant, the emissions of air pollutants during
- 22 ISFSI replacement and DTS construction and replacement would be well below de minimis
- 23 levels.
- 24 Thermal releases from storing dry casks on the surface would cause some local atmospheric
- 25 heating. As described previously for short-term storage, this effect is not expected to be
- 26 noticeable and would decrease during the long-term storage timeframe as decay heat in the
- 27 ISFSI decreases over time.
- 28 Emissions of air pollutants during long-term continued storage of spent fuel would be minimal,
- and the NRC concludes the impacts would be SMALL for all location classifications (i.e.,
- 30 attainment, nonattainment, and maintenance). The impact from heat released to the
- 31 atmosphere from ISFSIs would be SMALL because the small variations in downwind
- 32 temperatures would not be noticeable and would decrease throughout this period as decay heat
- 33 diminishes.

34

### 4.4.3 Indefinite Storage

- 35 This section describes the environmental impacts on air quality if a repository never becomes
- 36 available to accept spent fuel. Indefinite storage would consist of the same activities and result
- 37 in the same impacts as those for long-term storage (Section 4.4.2), except that they would

Draft NUREG-2157 4-18 September 2013

Environmental Impacts of At-Reactor Continued Storage of Spent Fuel

- 1 continue indefinitely into the future. Thermal releases from storing dry casks on the surface
- 2 would cause some local atmospheric heating, which would continue to decrease as decay heat
- 3 from spent fuel diminishes. Therefore, the NRC concludes that the environmental impacts on
- 4 air quality from indefinite storage due to air emissions and thermal releases would each be
- 5 SMALL.

### 6 4.5 Climate Change

- 7 In this section, the NRC evaluates the effect of continued storage on climate change. The
- 8 NRC's evaluation of the effects of climate change on the intensity and frequency of natural
- 9 phenomena hazards that may cause spent fuel storage accidents is provided in Section 4.18.

### 10 4.5.1 Short-Term Storage

- 11 This section describes greenhouse gas emissions related to short-term continued storage of
- spent fuel. The activities at a nuclear power plant during short-term continued storage involve
- the emission of greenhouse gases, primarily carbon dioxide (CO<sub>2</sub>). The quantities of
- 14 greenhouse gas emissions are often described in terms of a CO<sub>2</sub> footprint expressed as metric
- tons of CO<sub>2</sub> equivalent. The NRC's previous estimates of a reference reactor's CO<sub>2</sub> footprint
- during the decommissioning period includes activities in addition to those related to continued
- 17 storage of spent fuel. However, these estimates provide a reasonable upper bound on the
- 18 CO<sub>2</sub> footprint for short-term continued storage because the activities that occur as a direct result
- 19 of continued storage would generate less CO<sub>2</sub> than decommissioning activities.
- 20 The NRC estimated the CO<sub>2</sub> footprint for a reference 1,000-MW(e) reactor for a 50-year
- 21 decommissioning period, assuming the licensee chooses the SAFSTOR decommissioning
- 22 option (NRC 2011h). The greenhouse gas emissions resulting from the SAFSTOR
- 23 decommissioning option would include all emissions of greenhouse gases that would be
- 24 associated with the immediate decommissioning (or DECON) option, and also include the
- greenhouse gases that would be emitted by vehicles used by the caretaker workforce for the
- 26 intervening 40-year period of SAFSTOR.<sup>2</sup> Therefore, greenhouse gas emissions associated
- 27 with the SAFSTOR option bound those associated with the DECON option. The NRC assumed
- that SAFSTOR lasts for 40 years, and is followed by 10 years of major decommissioning
- 29 activities. The predominant sources of greenhouse gas emissions during major
- 30 decommissioning activities are fossil-fuel powered demolition equipment and worker
- 31 transportation vehicles for the estimated 300 decommissioning workers. Continued storage

<sup>&</sup>lt;sup>2</sup> In the third option, the ENTOMB option, radioactive systems, structures, and components are encased in a structurally long-lived substance, such as concrete. The entombed structure is appropriately maintained, and continued surveillance is carried out until the radioactivity decays to a level that permits termination of the license. No licensee has ever chosen the ENTOMB option, and it is not considered further in this GEIS.

### Environmental Impacts of At-Reactor Continued Storage of Spent Fuel

- 1 activities at the spent fuel pool and at-reactor ISFSI do not involve significant sources of fossil-
- 2 fuel consuming activities, other than the use of vehicles by the commuting workforce, and the
- 3 occasional use of onsite vehicles for inspection and maintenance of spent fuel storage facilities.
- 4 Therefore, greenhouse gas emissions from decommissioning activities would be more than the
- 5 greenhouse gas emissions associated with the smaller workforce responsible for continued
- 6 storage. The CO<sub>2</sub> footprint of decommissioning is on the order of 48,000 MT of CO<sub>2</sub> equivalent,
- 7 or an annual emission rate of about 1,000 MT, averaged over the period of operation, compared
- 8 to a total U.S. annual CO<sub>2</sub> emissions rate of 6,702,000,000 MT of CO<sub>2</sub> equivalent (EPA 2012).
- 9 Based on its assessment of the relatively small short-term continued storage greenhouse gas
- 10 footprint compared to the U.S. annual CO<sub>2</sub> emissions, the NRC concludes that the atmospheric
- 11 impacts of greenhouse gases from short-term continued storage would not be noticeable and
- 12 would therefore be SMALL.

### 4.5.2 Long-Term Storage

- 14 This section describes the greenhouse gas production of continued storage during long-term
- 15 continued storage. Over the long-term storage timeframe, sources of greenhouse gas
- 16 emissions include vehicles used by the commuting workforce and workers conducting routine
- maintenance activities for the at-reactor ISFSI<sub>7</sub> and construction and demolition equipment
- required to initially construct, and eventually replace, a DTS and to replace the at-reactor ISFSI.
- 19 Given that activities at the site have been reduced to continued storage of spent fuel at the
- 20 at-reactor ISFSI, the CO<sub>2</sub> footprint for the commuting workforce would be no greater than that
- 21 associated with the SAFSTOR workforce described previously. Using the greenhouse gas
- 22 emission rate of 13,000 MT of CO<sub>2</sub> equivalent over 40 years associated with the SAFSTOR
- 23 option, this is approximately 32,500 MT of CO<sub>2</sub> equivalent over the 100-year long-term storage
- 24 timeframe (NRC 2011h).
- 25 The NRC's estimated CO<sub>2</sub> footprint for a reference 1,000-MW(e) reactor provides a useful upper
- 26 bound for the CO<sub>2</sub> footprint that would be associated with construction and replacement of the
- 27 ISFSI and DTS, which are much smaller facilities. The CO<sub>2</sub> footprint for construction equipment
- used to build a 1,000-MW(e) reactor is about 35,000 MT of CO<sub>2</sub> equivalent. The CO<sub>2</sub> footprint
- 29 for decommissioning equipment used on a 1,000-MW(e) reactor is about 18,000 MT of
- 30 CO<sub>2</sub> equivalent (NRC 2011h).
- 31 Combining the total CO<sub>2</sub> footprints for the commuting workforce, construction and replacement
- 32 activities, and averaging over the 100-year long-term storage timeframe, the annual
- 33 CO<sub>2</sub> footprint is estimated to be no more than 855 MT of CO<sub>2</sub> equivalent, compared to a total
- 34 U.S. annual CO<sub>2</sub> emissions rate of 6,702,000,000 MT of CO<sub>2</sub> equivalent (EPA 2012). Based on
- 35 its assessment of the relatively small long-term continued storage greenhouse gas footprint

36

13

Environmental Impacts of At-Reactor Continued Storage of Spent Fuel

- 1 compared to the U.S. annual CO<sub>2</sub> emissions, the NRC concludes that the atmospheric impacts
- 2 of greenhouse gases from long-term continued storage would not be noticeable and would
- 3 therefore be SMALL.

### 4 4.5.3 Indefinite Storage

- 5 This section describes the greenhouse gas production of continued storage if a repository never
- 6 becomes available to accept spent fuel. The main difference when compared to the impacts
- 7 during long-term storage is that without a repository these activities would occur on an ongoing
- 8 basis over a longer period of time so the total amount of emissions would be greater. However,
- 9 the annual emission levels for the various phases would remain the same.
- 10 The NRC concludes that the relative contribution from indefinite onsite storage of spent fuel to
- 11 greenhouse gas emission levels would be SMALL based on the same considerations as those
- 12 cited previously in the long-term storage section.

### 4.6 Geology and Soils

- 14 This section describes the potential environmental impacts on geology and soils caused by the
- 15 continued onsite storage of spent fuel.

### 16 4.6.1 Short-Term Storage

- 17 Continued spent fuel pool operation is not anticipated to increase impacts on the local geology
- 18 and soils. However, spent fuel pool leaks could result in radiological contamination of offsite
- 19 soils. The degree of contamination of offsite soils would depend on the rate of release from the
- 20 spent fuel pool, direction of groundwater flow, the distance to offsite locations, and the velocity
- 21 or transport rates of radionuclides through soils and radioactive decay rates. Tritium in
- 22 groundwater is likely to be observed as part of a licensee's radiological environmental
- 23 monitoring program, and corrective action would be taken consistent with Federal and State
- 24 requirements. In addition, most radionuclides move at a much slower rate and are much more
- 25 likely to be absorbed by the concrete structures of the spent fuel building and by the soil
- surrounding the leak location. As a result, the NRC expects that most soil contamination from
- 27 spent fuel pool leaks would remain onsite and, therefore, offsite soil contamination is unlikely to
- 28 occur. Therefore, the NRC concludes that the environmental impact of spent fuel pool leaks to
- 29 offsite soils (i.e., outside the power plant's exclusion area) would be SMALL. Appendix E
- 30 contains additional information regarding the analysis of the impacts of spent fuel pool leaks on
- 31 soils.
- 32 Continued ISFSI operation is not expected to affect the underlying geology because ISFSIs
- 33 have no moving parts to affect the subsurface (see e.g., NRC 2012a). Although soils may be
- 34 affected by spills and leaks of radiological and hazardous materials, ISFSIs are designed to

Environmental Impacts of At-Reactor Continued Storage of Spent Fuel

- 1 prevent leakage and licensee employees conduct routine inspections to verify that the ISFSIs
- 2 are performing as expected. Leaks could result in spills of oil and hazardous material from
- 3 operating equipment and stormwater runoff carrying grease. However, these activities are
- 4 monitored and, in the case of stormwater runoff, regulated under National Pollutant Discharge
- 5 Elimination System (NPDES) permit requirements (NRC 2002b).
- 6 Because no new land would be disturbed for the continued operation and maintenance of the
- 7 existing pool and ISFSI and the impacts from spent fuel leaks to offsite soils would be SMALL,
- 8 the NRC concludes that the continued storage of spent fuel during short-term storage on
- 9 geology and soils would be SMALL.

### 10 4.6.2 Long-Term Storage

- 11 During the long-term storage timeframe, routine maintenance and monitoring of the ISFSI would
- 12 continue. Similar to short-term storage, the operation of any ISFSI is not anticipated to have
- any additional impacts on soils beyond those associated with construction.
- 14 The construction of a DTS is anticipated to have minimal impacts on soils due to the small size
- of the DTS, which is about 0.7 ha (2 ac). The types of impacts on soils from construction of a
- 16 DTS would be similar to those anticipated for any power plant facility construction and would
- 17 include soil compaction, soil erosion, and potential surface leaks of oils, greases, and other
- 18 construction materials. Due to the relatively small size of the DTS, the impacts would be limited
- 19 to the immediate area. Any laydown areas associated with construction would be reclaimed
- 20 once the construction phase was complete. The draft GEIS also assumes that the ISFSI and
- 21 DTS would require replacement and could occur on land immediately adjacent to existing
- facilities. There would be no permanent increase in the overall area of land disturbed because
- the old facilities would be demolished and the land could be reclaimed.
- 24 The construction and operation of the DTS, along with the replacement of the DTS and ISFSI
- 25 facilities, would have minimal impacts on soils on the small fraction of the land committed for the
- 26 facilities. There are no anticipated impacts on the geology of the area as the result of these
- 27 activities. Therefore, the NRC concludes that the environmental impact on geology and soils
- 28 would be SMALL during long-term storage.

### 4.6.3 Indefinite Storage

29

- 30 In this section, impacts are evaluated assuming a repository does not become available. As
- 31 previously noted, the ISFSI would require continued maintenance and monitoring. In addition,
- 32 the ISFSI, storage casks, and DTS are assumed to be replaced every 100 years using a staged
- approach. As described above, no additional land would be required for these activities. At the
- end of the next 100-year cycle it is anticipated that the replacement of the ISFSI and DTS would
- occur on previously disturbed land, thereby minimizing impacts on soils. Given the temporary

Draft NUREG–2157 4-22 September 2013

Environmental Impacts of At-Reactor Continued Storage of Spent Fuel

- 1 nature of the impacts on geology and soils, and the occurrence of the impacts within previously
- 2 disturbed areas, the NRC concludes that the environmental impacts on geology and soils from
- 3 the indefinite onsite storage of spent fuel would be SMALL.

### 4 4.7 Surface-Water Quality and Use

- 5 This section describes potential environmental impacts on the quality and consumptive use of
- 6 surface water caused by continued storage of spent fuel in spent fuel pools and ISFSIs.

### 7 4.7.1 Short-Term Storage

- 8 During the short-term timeframe, most environmental impacts on surface-water resources
- 9 will cease due to the end of reactor operations. For example, consumptive water loss per
- 1,000 MW(e) for different cooling systems used at operating power plants ranges from
- 11 8,100 gpm for plants that use once-through cooling system to 14,000 gpm at plants with
- mechanical draft cooling towers (NRC 2013a). After permanent cessation of operations,
- 13 the amount of heat rejected by these cooling systems would drop from over 10,000 BTU/hr to
- 14 approximately the initial 40-BTU/hr decay heat load associated with cooling a spent fuel pool
- shortly after fuel is discharged from a reactor (EPRI 2002). Other potential impacts on surface-
- 16 water resources would result from use of water to shield workers from radiation in the reactor
- 17 area, continued stormwater management, and minor chemical spills. With more than
- 18 99 percent reduction in the amount of heat to be discharged, and a corresponding reduction in
- 19 cooling-water demand, potential impacts from these activities would be significantly less severe
- than those associated with normal plant operation. The same activities described above also
- 21 may affect surface-water quality. Surface waters are most likely to be affected by stormwater
- 22 runoff, erosion, and by discharge of hazardous substances. However, these activities are
- 23 monitored and regulated under NPDES permit requirements (NRC 2002b).

### 24 4.7.1.1 Spent Fuel Pools

- 25 As described above, because cooling-water demand would be significantly reduced after reactor
- 26 operations have ceased, the NRC has determined that impacts on surface-water consumptive
- 27 use from the continued storage of spent fuel in spent fuel pools will not be detectable or be so
- 28 minor that they would not be destabilizing.
- 29 Surface-water quality may be affected by groundwater contamination. The NRC has completed
- 30 a review of its overall regulatory approach to groundwater protection (NRC 2011b). The NRC
- 31 started this review in response to recent incidents of radioactive contamination of groundwater
- 32 and soils at nuclear power plants. Contaminated groundwater at some sites may discharge to
- 33 nearby surface waters, resulting in indirect effects on surface-water quality. The concentrations
- of radionuclides in offsite surface waters would depend on the rate of release from the spent
- 35 fuel pool, direction and rate of groundwater flow, the distance to nearby offsite surface waters

#### Environmental Impacts of At-Reactor Continued Storage of Spent Fuel

- 1 toward which groundwater flows, the velocity or transport rates of radionuclides through the
- 2 subsurface and radioactive decay rates. However, because surface waters in the vicinity of
- 3 nuclear power plants are usually large to meet reactor cooling requirements, a large volume of
- 4 surface water is usually available to dilute groundwater contaminants that flow into the surface
- 5 waterbody. This dilution ensures that contaminants that may have been present above
- 6 applicable groundwater-quality standards are diluted well below limits considered safe.
- 7 The NRC estimated an annual discharge rate for leakage from the spent fuel pool of 380 L/d
- 8 (100 gpd) with contaminants at certain concentrations assumed to be present at the start of
- 9 short-term storage. These concentrations were compared to annual effluent ranges for BWRs
- and PWRs. Even in the unlikely event that spent fuel pool leakage flowed continuously
- 11 (24 hours per day, 365 days per year) undetected and unimpeded to local surface waters, the
- 12 quantities of radioactive material discharged to nearby surface waters would be comparable to
- values associated with permitted, treated effluent discharges from operating nuclear power
- plants (see Table E-4). Based on the above considerations, the NRC concludes that the impact
- of spent fuel pool leaks on surface water would be SMALL. More information about the NRC's
- analysis of the environmental surface-water-quality impacts of continued storage of spent fuel
- on nearby surface waters from groundwater contamination can be found in Appendix E of this
- 18 draft GEIS.

32

#### 19 **4.7.1.2 ISFSIs**

- As passive, air-cooled storage systems, ISFSIs do not consume water, and they generate
- 21 minimal liquid effluents that may be discharged to surface waterbodies during normal operation.
- 22 For example, in its consideration of water-use impacts for the renewal of the Calvert Cliffs
- 23 ISFSI, the NRC determined that both direct and indirect impacts would be SMALL (NRC 2012a).
- 24 This includes consideration of cask-loading operations and stormwater runoff carrying grease.
- oil, and spills from operating equipment that support the ISFSI.

#### 26 **4.7.1.3 Conclusion**

- 27 Because short-term storage of spent fuel would use less surface water and have fewer activities
- 28 that could affect surface-water quality than an operating reactor, which was previously
- 29 determined to have a SMALL impact, and because leaks from spent fuel pools would have a
- 30 SMALL impact on surface-water quality, the NRC concludes that impacts on surface-water
- 31 quality and consumptive use during the short-term storage timeframe would each be SMALL.

### 4.7.2 Long-Term Storage

- 33 During long-term storage, there is no demand for surface water for routine maintenance and
- monitoring of an at-reactor ISFSI. In addition, as during short-term continued storage described
- 35 above, water-quality impacts from ISFSI operations would be minimal. However, during

Environmental Impacts of At-Reactor Continued Storage of Spent Fuel

- 1 long-term continued storage, there could be temporary consumptive use of surface water for
- 2 demolishing and replacing the ISFSI and constructing and eventually replacing a DTS.
- 3 During ISFSI demolition, a small amount of water could be sprayed from water trucks to
- 4 minimize dust clouds. Additional water may be required to make concrete to replace facilities.
- 5 For example, it would require about 100,000 gal of water to make the concrete to replace an
- 6 entire 46 x 46 m (150 x150 ft) ISFSI pad that is 1 m (3 ft) thick. A comparable amount could be
- 7 required to replace dry cask storage system components, such as storage casks. If the activity
- 8 were to take several months to complete, the average daily consumptive water use would be a
- 9 few thousand gallons, which is less than the consumptive water loss estimated for an operating
- 10 reactor for 1 minute (NRC 2013a). Therefore, the consumptive water-use impacts for
- demolishing and replacing the ISFSI would be minimal.
- 12 The NRC assumes that a DTS would need to be constructed and replaced during the long-term
- 13 storage timeframe. The construction and operation of a DTS involves very little, temporary
- 14 consumptive use of water. Some water would be required for construction of its concrete
- basemat and shell. Given the relatively small size of the DTS compared to an ISFSI, less water
- 16 would be required to build the DTS than would be used to construct the ISFSI. During
- operations, water would be brought to the facility by tanker truck or temporary connection to
- 18 public water supply for general purpose cleaning and canister decontamination. Additional
- water might be consumed by activities such as drinking, conducting personal hygiene, and
- 20 disposing of sewage.
- 21 The NRC concludes that the potential consumptive use and surface-water quality impacts from
- 22 continued ISFSI operations would be minimal. Consumptive use of surface water for ISFSI
- 23 replacement and DTS construction, operation, and replacement would involve amounts of water
- that are a small fraction of water use during reactor operations. Therefore, the NRC concludes
- 25 that the potential impacts on surface-water use and quality for the long-term storage timeframe
- would be SMALL.

27

### 4.7.3 Indefinite Storage

- 28 If no repository becomes available, storage of spent fuel would continue indefinitely. As a
- 29 result, the potential impacts on surface-water resources would be similar to those described for
- 30 long-term storage (Section 4.7.2) because the same activities would occur. Every 100 years,
- 31 surface water would be required for demolishing and replacing the ISFSI and DTS. This
- 32 additional consumptive use would be temporary. Therefore, the NRC concludes that the
- 33 potential impacts on surface-water use and quality for the indefinite storage of spent fuel would
- 34 each be SMALL.

Environmental Impacts of At-Reactor Continued Storage of Spent Fuel

### 1 4.8 Groundwater Quality and Use

- 2 This section describes the potential environmental impacts on groundwater water quality and
- 3 consumptive use caused by continued storage of spent fuel in spent fuel pools and at-reactor
- 4 ISFSIs.

### 5 4.8.1 Short-Term Storage

- 6 During short-term storage, most groundwater consumptive use and quality impacts that had
- 7 been caused by reactor operations would cease. Groundwater dewatering may occur during
- 8 short-term storage because groundwater may be pumped for potable water, sanitary uses, and
- 9 maintenance of spent fuel pools. However, surface-water resources may be used for these
- 10 activities.
- 11 The NRC determined in the License Renewal GEIS that consumptive use of groundwater during
- 12 reactor operation would be SMALL because groundwater supplies are commonly not used or
- 13 are used as a backup water source. During normal reactor operations, at most reactors, the
- withdrawal rate from production aguifers is kept below 378 L/min (100 gpm) to avoid
- 15 groundwater-use conflicts (NRC 2013a). When reactor operations cease, the use of
- 16 groundwater is greatly reduced, especially at sites where reactor operations use groundwater as
- 17 a backup water source (e.g., H.B. Robinson Steam electric plant [NRC 2005b]). The potential
- 18 use of groundwater is greatly reduced when reactor operation ceases, because cooling-water
- 19 system demands are substantially lower after the facility is shut down and spent fuel is removed
- 20 from the reactor vessel (NRC 2002b).

### 21 4.8.1.1 Spent Fuel Pools

- 22 Because consumptive water-use impacts on groundwater resources during short-term storage
- 23 of spent fuel in spent fuel pools would be significantly less than during normal reactor operation,
- the resultant impacts on groundwater at offsite wells would be nondetectable or so minor that
- 25 they would not destabilize groundwater resources. As a result, the NRC has made a generic
- 26 conclusion that the consumptive water-use impacts on groundwater resources during short-term
- storage of spent fuel in spent fuel pools would be minor or minimal.
- 28 Continued short-term storage of spent fuel in spent fuel pools could result in radiological
- 29 impacts on groundwater quality. As discussed in Appendix E, in the very unlikely event that a
- 30 leak from a spent fuel pool goes undetected and the resulting groundwater plume reaches the
- 31 offsite environment, it is possible that the leak could be of sufficient magnitude and duration to
- 32 contaminate a groundwater source above a regulatory limit (i.e., a maximum contaminant level
- 33 [MCL] for one or more radionuclides). As a result, the NRC acknowledges that the radiological
- 34 impacts on groundwater quality resulting from a spent fuel pool leak during short-term timeframe
- 35 could potentially be SMALL to MODERATE.

Environmental Impacts of At-Reactor Continued Storage of Spent Fuel

1 But The impacts of a spent fuel pool leak on offsite groundwater depend on many factors, 2 including the volume and rate of water released from the spent fuel pool, the radionuclide 3 content and concentration and water chemistry of the spent fuel pool water, the direction of 4 groundwater flow, the distance to an offsite groundwater receptor, the velocity or transport rates 5 of radionuclides through the subsurface, and radioactive decay rates. Further, Aas discussed in 6 Appendix E, however, spent fuel pool design (e.g., stainless-steel liners and leakage-collection 7 systems) and operational controls (e.g., monitoring and surveillance of spent fuel pool water 8 levels) make it unlikely that a leak will remain undetected long enough to exceed any regulatory 9 requirement (e.g., the NRC dose limit or EPA-mandated Maximum Contaminant Level) in the 10 offsite environment. Although a small number of spent fuel pool leaks have caused radioactive 11 liquid releases to the environment, based on the available data, none of these releases have 12 affected the health of the public (NRC 2006a). In addition, onsite groundwater monitoring 13 required to comply with 10 CFR 20.1501 provides added protection with respect to identifying a 14 spent fuel pool leak and, if necessary, isolating and remediating contaminated groundwater 15 onsite. A recent revision to the NRC's regulations that explicitly requires monitoring of 16 subsurface areas will further ensure leaks are detected. Besides these measures, the 17 hydrologic characteristics associated with typical nuclear power plant settings (see Section 18 E.2.1.3)—such as their location near large waterbodies (due to cooling requirements), shallow 19 water table flow direction toward these waterbodies, flat hydraulic gradients in the shallow water 20 tables, large distance to local groundwater users, and the likelihood that local groundwater 21 usage is in deeper confined aguifers—will act to impede the offsite migration of future spent fuel 22 pool leakage. Finally, current and future spent fuel pool sites are required to have routine 23 environmental monitoring programs in place that should take samples at offsite groundwater 24 sources (e.g., potable or irrigation) in areas where the hydraulic gradient or recharge properties 25 are suitable for contamination (NRC 1991c,d). Further, any detection of onsite contamination 26 would likely result in additional monitoring, including additional sampling of any nearby private 27 wells, as part of an expanded environmental monitoring program. With these measures and 28 characteristics in place, it is unlikely that offsite migration of spent fuel pool leaks will occur or go 29 undetected. Based on these factors, the NRC concludes that the radiological impacts on 30 groundwater quality resulting from a spent fuel pool leak during the short-term timeframe would be SMALL. 31

32 The NRC is aware that unintentional releases of nonradiological hazardous substances have 33 infrequently occurred after reactors shut down. Except for a few substances (e.g., diesel fuel), these hazardous spills are often localized, quickly detected, and relatively easy to remediate 34 35 (NRC 2002b). During the short-term storage timeframe, the licensee will decommission the site, 36 which will result in the ultimate cleanup of the portions of the reactor facility that are not needed 37 for continued short-term storage in a spent fuel pool. In addition, permit requirements (e.g., 38 NPDES permit) and the requirements for compliance with the Resource Conservation and 39 Recovery Act (RCRA) and the Safe Drinking Water Act would minimize potential risks for

September 2013 4-27 Draft NUREG-2157

Environmental Impacts of At-Reactor Continued Storage of Spent Fuel

- 1 nonradiological contamination entering groundwater during short-term spent fuel storage in
- 2 spent fuel pools.
- 3 Therefore, the NRC concludes that during short-term storage, the nonradiological impacts on
- 4 groundwater quality would be minimal.

### 5 **4.8.1.2 ISFSIs**

- 6 ISFSIs, which are passive systems, consume minimal water and generate minimal
- 7 nonradiological liquid effluents during normal operation (see e.g., NRC 2012a). The only
- 8 potential impact on groundwater quality from operating an ISFSI consists of the infiltration of
- 9 stormwater runoff carrying grease and oil, and spills from operating equipment that supports the
- 10 ISFSI. Because ISFSI storage requires minimal water and produces minimal, localized, and
- easy-to-remediate liquid effluents on or near the ground surface, ISFSI storage impacts on
- 12 groundwater quality and use would not be detectable or would be so minor that they would not
- 13 be destabilizing to groundwater resources. As a result, the NRC concludes that the potential
- 14 consumptive water-use and quality impacts on groundwater during ISFSI storage of nuclear
- 15 fuels would be minimal.

#### 16 **4.8.1.3 Conclusion**

- 17 Based on the discussion above, the NRC concludes that consumptive water-use impacts on
- 18 groundwater resources during short-term storage of spent fuel in spent fuel pools and at-reactor
- 19 ISFSIs would be SMALL. For groundwater quality, the NRC concludes that radiological and
- 20 nonradiological impacts during the short-term storage of spent fuel in pools and ISFSIs would
- 21 be SMALL.

### 22 **4.8.2** Long-Term Storage

- 23 The consumptive water use associated with routine maintenance and monitoring of the ISFSI
- 24 discussed for short-term storage would continue during long-term storage. In addition, the NRC
- assumes that a DTS would need to be constructed and operated during long-term storage. The
- 26 construction and operation of a DTS involves very little consumptive use of groundwater.
- 27 Concrete used for construction of the basemat and shell would likely arrive ready mixed, and
- would not require additional water. For example, the NRC previously identified that little or no
- 29 water would be consumed by the construction of the Calvert Cliffs and Prairie Island ISFSIs
- 30 (NRC 1991a and 1992). Because the size of the DTS would be small compared to an ISFSI,
- 31 less water would be required to construct the DTS than would be used to construct the ISFSI.
- 32 During DTS operations, water would be brought to the facility by tanker truck or temporary
- 33 connection to public water supply for general purpose cleaning and canister decontamination.
- 34 Additional water might be consumed by activities such as drinking, conducting personal
- 35 hygiene, and disposing of sewage.

Environmental Impacts of At-Reactor Continued Storage of Spent Fuel

- 1 The impacts on groundwater quality from the operation of the ISFSI during long-term storage
- 2 would be similar to the impacts discussed previously for short-term storage (Section 4.1.1).
- 3 While operation of the DTS does consume water, no groundwater quality affecting discharges
- 4 are expected. Therefore, the consumptive groundwater use and quality impacts from
- 5 construction of the DTS and operation of the ISFSI, including the DTS would be minimal during
- 6 long-term storage.
- 7 With regard to ISFSI and DTS replacement activities, the consumptive use and groundwater-
- 8 quality impacts would be similar to those associated with initial construction of the ISFSI. For
- 9 example, NRC staff determined that construction of the Calvert Cliffs and Prairie Island ISFSIs
- 10 (NRC 1991a, 1992) would have negligible to no impacts on water resources. Similarly, the
- 11 groundwater-quality and consumptive-use impacts associated with ISFSI and DTS replacement
- 12 activities during long-term storage would be minor.
- 13 Because the potential impacts on groundwater water quality and consumptive water uses during
- 14 long-term storage would be similar to the impacts during short-term dry storage, the NRC
- 15 concludes that the impacts on groundwater quality and consumptive use associated with the
- long-term storage of spent fuel in an at-reactor ISFSI would be SMALL.

## 17 4.8.3 Indefinite Storage

- 18 If no repository becomes available, storage of spent fuel in an ISFSI would continue indefinitely.
- 19 As a result, the potential impacts on groundwater resources would be similar to those described
- 20 for long-term storage (Section 4.8.2) because the same activities would be happening at the
- 21 storage site. Every 100 years, groundwater may be required for demolishing and replacing the
- 22 ISFSI and DTS. This additional consumptive use would be temporary. Therefore, the NRC
- 23 concludes that the potential impacts on groundwater use and quality if a repository is not
- 24 available would each be SMALL.

25

## 4.9 Terrestrial Resources

- 26 This section describes potential environmental impacts on terrestrial resources caused by the
- 27 continued storage of spent fuel in spent fuel pools and at-reactor ISFSIs.
- 28 As explained in Section 3.8, a wide variety of terrestrial habitats are present at nuclear power
- 29 plant sites, which include spent fuel pools and at-reactor ISFSIs. The generic environmental
- 30 impact analyses in this section considers both existing generic analyses and site-specific
- analyses that the NRC completed for licensing and relicensing of nuclear power plants and
- 32 ISFSIs. The significance of potential impacts on plants and animals and their habitats depends
- on the importance or role of the plant or animal within the ecological community that is affected.

Environmental Impacts of At-Reactor Continued Storage of Spent Fuel

## 1 4.9.1 Short-Term Storage

- 2 During the short-term storage timeframe, many activities that occurred during the operation of
- 3 the reactor that could affect terrestrial resources would cease. However, terrestrial resources
- 4 will likely continue to be affected during this timeframe by the continued operation of the spent
- 5 fuel pool cooling system, and by the operation and maintenance of systems and structures at
- 6 the nuclear power plant site and the at-reactor ISFSI.

### 7 4.9.1.1 Spent Fuel Pools

- 8 The following discussion describes the impacts of spent fuel pool operations during short-term
- 9 storage, using the impact analyses from the License Renewal GEIS to inform the NRC's
- analysis of these impacts during short-term storage. Operation of a spent fuel pool and its
- 11 associated cooling system during short-term storage would require the withdrawal of water and
- discharge of effluents into a nearby waterbody. The NRC evaluated the effects of the continued
- operation of nuclear power plants, which included the operation of associated spent fuel pools,
- on terrestrial resources in the License Renewal GEIS (NRC 2013a). The NRC then looked at
- 15 the systems that would be needed to cool the spent fuel pool during short-term storage, and
- 16 compared the impacts associated with water use during operations and water use after the end
- 17 of operations.

## 18 Water-Use Conflicts with Terrestrial Resources at Plants with Cooling Ponds or Cooling

### 19 Towers Using Makeup Water from a River

- 20 Water from nearby lakes, rivers, and oceans is needed for both closed and once-through
- 21 cooling systems. Water-use conflicts with terrestrial resources could occur if water from a single
- 22 waterbody is required to simultaneously cool a spent fuel pool and support other water users
- 23 such as agricultural, municipal, or industrial users. A conflict could arise if the surface-water
- 24 resource is diminished because of decreased water availability due to low flow or drought
- conditions; increased demand for agricultural, municipal, or industrial usage; or a combination of
- 26 factors (NRC 2013a).
- 27 The License Renewal GEIS evaluated the potential impacts on terrestrial biota and concluded
- 28 that the impacts from water-use conflicts with terrestrial resources could, in certain situations,
- result in noticeable impacts on terrestrial resources (NRC 2013a). For example, Wolf Creek
- 30 Generating Station in Kansas, which operates a cooling pond to cool plant systems, withdraws
- 31 makeup water for the pond from the Neosho River located downstream of the John Redmond
- 32 reservoir. The riparian communities downstream of the reservoir may be temporarily affected
- 33 by the plant's water use during periods when the reservoir level is low and makeup water is
- 34 obtained from the Neosho River (NRC 2013a). Water-use conflicts during reactor operations,
- 35 such as those described previously, could result in SMALL to MODERATE impacts due to the
- uncertainty associated with water availability to a plant for future water use (see, e.g.,
- 37 NRC 2008a).

#### Environmental Impacts of At-Reactor Continued Storage of Spent Fuel

- 1 However, the water-withdrawal requirements for a spent fuel pool are considerably lower than
- 2 those for a power reactor (see Table 4-1). In addition, a State agency or the EPA would require
- 3 the licensee to obtain and comply with an NPDES permit, which would limit the amount of water
- 4 the facility could withdraw. As part of the NPDES review, the State agency or EPA would
- 5 assess the local water availability to help prevent water-use conflicts. In addition, the State
- 6 agency or EPA would review and, if necessary, update the NPDES permit, if necessary, every 5
- 7 years. Therefore, the NRC concludes that water-use conflicts during short-term storage would
- 8 have minimal impacts on terrestrial resources.

Table 4-1. Reference Plant Withdrawal Rates and Heat Loads

	Reactor		
	Once-Through Cooling	Closed-Cycle Cooling	Spent Fuel Pool
Withdrawal Rate (gpm) <sup>(a)</sup>	800,000 <sup>(b)</sup>	12,000 <sup>(c)</sup>	2,800 <sup>(d)</sup>
Heat Load (10 <sup>6</sup> BTU/hr)	10,000 <sup>(b)</sup>	10,000 <sup>(b)</sup>	35 <sup>(b,e)</sup>

- (a) The exact amount of water withdrawn depends on a variety of conditions, including water temperature, cooling system, size of the nuclear plant, and operational conditions.
- (b) Approximate values based on a typical 1,000-MW(e) nuclear power plant.
- (c) EPRI 2002.

9

- (d) Value calculated based on a ratio of once-through cooling flow and heat load for a reactor, compared to design heat load for a spent fuel pool. Actual flow would vary based on site-specific characteristics, such as age and amount of spent fuel in the pool, surface-water temperature, etc. Value represents the maximum rate of water withdrawal expected during the timeframe analyzed in this draft GEIS, and would decrease as time after shutdown increases.
- (e) Design heat load for a spent fuel pool.

#### 10 Other Potential Impacts from the Spent Fuel Pool Cooling System

- 11 The License Renewal GEIS determined that all other potential impacts on terrestrial ecology
- 12 from the operation of the cooling system would be SMALL at all nuclear power plant sites.
- 13 These additional impacts include the following:
- exposure of terrestrial organisms to radionuclides
- cooling-system impacts on terrestrial resources (plants with once-through cooling systems
   or cooling ponds)
- cooling-tower impacts on vegetation
- 18 The License Renewal GEIS determined that these impacts on terrestrial ecology would be
- 19 SMALL at all power plants based on review of literature, operational monitoring reports,
- 20 consultations with utilities and regulatory agencies, and license renewal supplemental EISs
- 21 (SEISs) published to date. The License Renewal GEIS indicated that exceptions have been
- 22 observed at some nuclear plants; however, licensees have addressed the impacts by changing
- 23 plant operations to prevent impacts. During short-term storage, because reactor operations

September 2013 4-31 Draft NUREG–2157

## Environmental Impacts of At-Reactor Continued Storage of Spent Fuel

- 1 have ceased, these impacts will be less than during operations. Specifically, the frequency and
- 2 quantity of radionuclides released will decrease after reactor shutdown, resulting in less impact
- 3 on terrestrial organisms than considered in the License Renewal GEIS. Also, because the
- 4 cooling system requirements for the spent fuel pool (e.g., intake and discharge water volume
- 5 and heat load rejected) are much less than for an operating reactor, the impacts of the operation
- 6 of the cooling system will be much less than those considered in the License Renewal GEIS.
- 7 Therefore, the NRC has determined that the impacts of the spent fuel pool cooling system on
- 8 terrestrial ecology will be minimal during short-term storage.

## 9 Impacts from the Operation and Maintenance of Systems and Structures at the Nuclear

### 10 Power Plant Site

- 11 The License Renewal GEIS evaluated other potential impacts on terrestrial resources from
- 12 sources other than the operation of the spent fuel pool cooling system. These additional
- impacts include the following:
- electromagnetic fields on flora and fauna
- bird collisions with plant structures and transmission lines
- transmission-line right-of-way management impacts on terrestrial resources
- 17 NRC determined in the License Renewal GEIS that these impacts on terrestrial ecology would
- 18 be SMALL. During the short-term timeframe, electrical power will still be required to operate the
- 19 spent fuel pool cooling system and to provide power to the system associated with the operation
- of ISFSIs (e.g., lighting). Licensees may choose to power these systems by maintaining the
- 21 existing transmission-line infrastructure or replacing this infrastructure with a smaller capacity
- 22 distribution system. This new distribution system would have smaller impacts than the existing
- 23 transmission lines because of the smaller profile, reduced electromagnetic field, and reduced
- 24 vegetative maintenance required around the distribution lines. In addition, fewer structures will
- 25 be required to be maintained during the short-term timeframe, which would reduce the likelihood
- of bird collisions with nuclear power plant structures. As a result, the NRC has determined that
- the impacts from the operation and maintenance of systems and structures at the nuclear power
- 28 plant site on terrestrial ecology will be minimal during short-term storage.

#### 4.9.1.2 ISFSIs

29

- 30 Normal operation of an ISFSI does not require water for cooling and the facility would produce
- 31 minimal gaseous or liquid effluents. Therefore, no water withdrawal and minimal discharges
- 32 would be associated with the operation of ISFSIs. Some radiological exposure and
- 33 maintenance activities would occur during operation. Maintenance may include some ground-
- 34 disturbing or rights-of-way management activities. However, impacts on terrestrial resources
- from short-term storage, including routine maintenance activities, would be temporary.

Draft NUREG-2157 4-32 September 2013

Environmental Impacts of At-Reactor Continued Storage of Spent Fuel

- 1 After they are constructed, at-reactor ISFSIs have similar impacts on terrestrial resources,
- 2 regardless of their location, due to the passive nature and small size of an at-reactor ISFSI, and
- 3 because minimal liquid or gaseous effluents are generated during normal operations. This is
- 4 supported by a number of site-specific EAs performed in support of licensing actions that have
- 5 looked at the environmental impacts on terrestrial resources during ISFSI operations. For
- 6 example, a number of these reviews found that the ISFSIs would not contribute any significant
- 7 impacts on terrestrial resources during normal operations (see, e.g., NRC 2012a, 2005a, 2003).
- 8 Normal operation of an ISFSI would not generate any significant noise, would not significantly
- 9 affect the area available for terrestrial wildlife, and would not adversely affect terrestrial
- environments or their associated plant and animal species (see, e.g., NRC 2012a, 2005a,
- 11 2003). In addition, while the air temperature in the immediate vicinity of the casks will be higher
- than ambient temperature, the affected area is limited by the distance from the casks to
- receptors and is not expected to affect terrestrial resources (see, e.g., NRC 2009a). To the
- 14 extent that animals and birds are affected by ISFSI operations, they would likely either
- 15 accustom themselves to regular operations or would relocate themselves away from the facility
- 16 (see, e.g., NRC 2012a). Further, licensees are required to adhere to the protection of eagles
- 17 and migratory birds under the Federal Bald and Golden Eagle Protection Act and Migratory Bird
- 18 Treaty Act. In addition, coordination with State natural resource agencies may further ensure
- 19 that power plant operators take appropriate steps to avoid or mitigate impacts on State species
- of special concern that may not be protected under other Federal statutes.

## 21 **4.9.1.3 Conclusion**

- 22 Impacts associated with the operation of spent fuel pools and at-reactor ISFSIs would be
- 23 bounded by the impacts analyzed in the License Renewal GEIS and example ISFSI EAs
- 24 previously discussed. For operation of the spent fuel pool cooling system, impacts would be
- bounded by those discussed in the License Renewal GEIS, primarily due to the reduced cooling
- 26 system requirements for the spent fuel pool (e.g., intake and discharge water volume and heat
- 27 load rejected). For ISFSI operations, impacts would be similar to those described in example
- 28 ISFSI EAs because of the passive nature and small size of ISFSIs, and because minimal liquid
- 29 or gaseous effluents are generated during normal operations. Therefore, the NRC concludes
- 30 that impacts on terrestrial resources from the operation of spent fuel pools and ISFSIs during
- 31 the short-term storage timeframe would be SMALL.

### 4.9.2 Long-Term Storage

32

- 33 During the long-term timeframe, routine maintenance and monitoring of the ISFSIs continues.
- and the NRC assumes that a DTS is constructed, the fuel is moved from existing dry storage
- casks to new dry storage casks, and a new ISFSI is constructed.
- 36 Impacts from the ongoing maintenance and monitoring of ISFSIs on terrestrial resources during
- 37 long-term storage would be similar to the impacts on terrestrial resources from short-term

September 2013 4-33 Draft NUREG–2157

### Environmental Impacts of At-Reactor Continued Storage of Spent Fuel

- 1 storage, described in Section 4.9.1. These impacts would be minimal due to the small size of
- 2 the ISFSIs, because water is not used for cooling, and because minimal liquid or gaseous
- 3 effluents are generated during normal operations.
- 4 ISFSIs are designed as passive systems that require no new or additional long-term
- 5 maintenance; however, an at-reactor ISFSI is assumed, for this draft GEIS, to require
- 6 replacement within the long-term storage timeframe, which would require repackaging of
- 7 spent fuel at a DTS. Replacement of the ISFSI would occur within the plant's operational
- 8 area adjacent to existing facilities. The older ISFSI would be demolished and the land
- 9 reclaimed and maintained for the next 100 years.
- 10 Impacts on terrestrial resources from ISFSI replacement activities would be similar to those
- 11 impacts evaluated for the decommissioning of an existing at-reactor ISFSI and the construction
- 12 of a new at-reactor ISFSI.
- 13 During the removal of an existing at-reactor ISFSI, increases in noise levels and changes in
- 14 localized air quality as a result of fugitive dust and equipment exhaust emissions would likely
- 15 result in animals and birds temporarily avoiding the activity area. Expected ground-disturbing,
- 16 re-grading, and reseeding activities associated with removal of the ISFSI are not expected to
- 17 substantially affect local vegetation. Unless the reclaimed area will be used for another
- purpose, wildlife would likely re-inhabit the area as vegetation begins to reestablish itself (see,
- 19 e.g., NRC 2012a).
- 20 The impacts of the replacement and management of an ISFSI would be minimal because the
- 21 construction footprint of an ISFSI is relatively small, the ISFSI could be sited in a previously
- disturbed area, and the licensees would likely be required to implement best management
- 23 practices as part of their NPDES permits to address issues such as stormwater runoff. This is
- 24 supported by a number of site-specific EAs performed in support of licensing actions that have
- 25 looked at the environmental impacts of the construction of an ISFSI on terrestrial resources.
- 26 For example, the NRC concluded in the EA for the Calvert Cliffs ISFSI renewal that the impact
- 27 on ecological resources from decommissioning would be SMALL and would not be significant in
- 28 part because the 2-ha (6-ac) ISFSI area was previously disturbed by ISFSI construction (NRC
- 29 2012a). Also, the NRC did not identify any significant impacts on aquatic resources from
- 30 construction of the Humboldt Bay ISFSI in part due to the fact that ground-disturbing activities
- 31 would be limited to 0.4 ha (1 ac) and the ISFSI would not be located near any aquatic features
- 32 (NRC 2005a). Similarly, the construction footprint for the Diablo Canyon ISFSI was limited to
- 2 ha (4.9 ac) and was sited in a previously disturbed area (NRC 2003). In addition, the NRC
- 34 indicated that controls would be in place to minimize any site runoff, spillage, and leaks
- 35 (NRC 2003, 2005a). Stormwater control measures, which would be required to comply with
- 36 NPDES permitting, would also minimize the impacts of site runoff, spillage, and leaks on nearby
- 37 wetlands.

Environmental Impacts of At-Reactor Continued Storage of Spent Fuel

- 1 Like an ISFSI, a DTS would be located within the operational area adjacent to existing facilities
- 2 and, like ISFSI replacement and maintenance activities, a DTS would require construction and
- 3 maintenance activities. Impacts on terrestrial resources from repackaging and operation of the
- 4 DTS would be limited. Like ISFSIs, a DTS could likely be sited on previously disturbed ground
- 5 or away from sensitive terrestrial features because of the relatively small construction footprint
- 6 for a DTS (about 0.7 ha [2 ac]) compared to the entire power plant site and because there is a
- 7 sufficient amount of previously disturbed area on most nuclear power plant sites. The NRC
- 8 assumes that construction of a DTS would be temporary (1 to 2 years) and would require a
- 9 small fraction of the land (about 0.7 ha [2 ac]) committed for a nuclear power plant. The
- 10 construction laydown area would be reclaimed and revegetated after construction is completed.
- 11 There may be temporary increases in traffic, soil erosion, noise, fugitive dust, and habitat
- 12 reduction from construction and refurbishment activities that could affect terrestrial resources.
- 13 The plant operator could implement best management practices to minimize land disturbances.
- 14 vegetation removal, erosion, noise, and dust. DTSs and ISFSIs do not require water for cooling.
- 15 Minimal liquid or gaseous effluents are generated during normal operation. Thus construction,
- 16 repackaging, and replacement activities would have minimal impacts on terrestrial resources for
- 17 reasons previously explained. In addition, based on review of example EAs, the NRC expects
- that normal operations of DTSs and ISFSIs would not generate any significant noise, would not
- 19 significantly affect the area available for terrestrial wildlife, and would not adversely affect
- 20 terrestrial environments or their associated plant and animal species. Therefore, the NRC
- 21 concludes that impacts on terrestrial resources during the long-term storage timeframe would be
- 22 SMALL.

23

### 4.9.3 Indefinite Storage

- 24 Activities and impacts from the operation of ISFSIs to terrestrial resources would be similar to
- 25 those described in Section 4.9.2, although replacement of the DTS and complete repackaging
- 26 would occur every 100 years. The NRC concluded in Section 4.9.2 that impacts on terrestrial
- 27 resources during long-term storage would be SMALL because continued operations,
- 28 repackaging, DTS construction, and DTS and ISFSI replacement would not adversely affect
- 29 terrestrial environments or their associated plant and animal species. In addition, replacement
- 30 of the ISFSI and DTS would likely occur on land near existing facilities and could be sited on
- 31 previously disturbed ground away from terrestrial species and habitats. By alternating the ISFSI
- 32 between two adjacent onsite locations, the NRC expects the upper limit of land disturbances to
- be bounded by doubling the land area developed for existing ISFSIs presented in Table 3-1.
- 34 The older ISFSIs and DTSs would be demolished and the land likely reclaimed. Therefore, the
- 35 NRC concludes that the impacts on terrestrial resources from indefinite storage of spent fuel at
- 36 at-reactor ISFSIs would be SMALL.

September 2013 4-35 Draft NUREG–2157

Environmental Impacts of At-Reactor Continued Storage of Spent Fuel

## 4.10 Aquatic Ecology

- 2 This section describes potential aquatic ecology impacts caused by the continued storage of
- 3 spent fuel in spent fuel pools and at-reactor ISFSIs. Impacts on aquatic resources include
- 4 impingement and entrainment; thermal impacts; effects of cooling-water discharge on dissolved
- 5 oxygen, gas supersaturation, and eutrophication (the over-enrichment of water by nutrients such
- 6 as nitrogen phosphorus); effects of nonradiological contaminants on aquatic organisms;
- 7 exposure of aquatic organisms to radionuclides; water-use conflicts with aquatic organisms; and
- 8 losses from predation, parasitism, and disease among organisms exposed to sublethal
- 9 stresses.

1

## 10 4.10.1 Short-Term Storage

- 11 During the short-term storage timeframe, many activities that occurred during the operation of
- 12 the reactor that could affect aquatic resources would cease. However, aquatic resources will
- 13 likely continue to be affected during this timeframe by the continued operation of the spent fuel
- 14 pool cooling system and the at-reactor ISFSI.

### 15 **4.10.1.1 Spent Fuel Pools**

- 16 The following discussion describes the impacts of spent fuel pools during short-term storage,
- 17 using the impact determinations from the License Renewal GEIS to inform the NRC's analysis
- 18 of these impacts during short-term storage.
- 19 Operation of a spent fuel pool and its associated cooling system during the short-term storage
- 20 timeframe would require the withdrawal of water and discharge of effluents into a nearby
- 21 waterbody. To make this comparison, the NRC evaluated the effects of the continued operation
- 22 of nuclear power plants, which included the operation of associated spent fuel pools, on aquatic
- 23 ecology in the License Renewal GEIS (NRC 2013a). The NRC then looked at the systems that
- 24 would be needed to cool the spent fuel pool during short-term storage, and compared the
- 25 impacts associated with water use during operations and water use after the end of operations.

### Impingement and Entrainment of Aquatic Organisms

- 27 Aquatic organisms can be impinged or entrained when cooling-water intakes for spent fuel pools
- withdraw water that provides habitat to fish, shellfish, plankton, or other aquatic resources.
- 29 Impingement, which mostly involves fish and shellfish, occurs when organisms are held against
- 30 the intake screen or netting placed within intake canals. Exhaustion, starvation, asphyxiation,
- 31 descaling, and physical stresses may kill or injure impinged organisms. The License Renewal
- 32 GEIS describes some of the fish species commonly impinged at operating power plants as well
- as other vertebrate species that may also be impinged on the traveling screens or on intake

34

26

Draft NUREG–2157 4-36 September 2013

*Impingement* 

(40 CFR 125.83).

**Entrainment** 

Environmental Impacts of At-Reactor Continued Storage of Spent Fuel

- 1 netting placed within intake canals
- 2 (NRC 2013a). These species would
- 3 likely continue to be impinged as a
- 4 result of operation of the spent fuel
- 5 pool cooling system during the short-
- 6 term storage timeframe.
- 7 Entrainment occurs when organisms
- 8 pass through the intake screens and
- 9 travel through the spent fuel pool
- 10 condenser cooling system. Heat,
- 11 physical stress, or chemicals used to
- 12 clean the cooling system may kill or
- •
- Entrainment is incorporation of all life stages of fish and shellfish with intake water flow entering and passing through a cooling-water-intake structure and into a cooling-water system (40 CFR 125.83).

Impingement is the entrapment of all life stages of fish and

shellfish on the outer part of an intake structure or against a

screening device during periods of water withdrawal

- injure the entrained organisms. Due to these physical stresses, the NRC assumes 100 percent
- mortality for all entrained organisms. Typically entrained aquatic organisms include
- 15 ichthyoplankton (fish eggs and larvae), larval stages of shellfish and other macroinvertebrates,
- zooplankton, and phytoplankton. Juveniles and adults of some species may also be entrained if
- they are small enough to pass through the intake screen openings, which are commonly 1 cm
- 18 (0.4 in) at the widest point. The License Renewal GEIS describes some of the fish species
- 19 commonly entrained at operating power plants (NRC 2013a). These species would likely
- 20 continue to be entrained as a result of operation of the spent fuel pool cooling system during the
- 21 short-term storage timeframe.
- 22 The severity of impacts associated with impingement and entrainment is dependent upon
- 23 several factors including the amount of water withdrawn relative to the size of the cooling-water
- source, location and configuration of intake structures, type of waterbody from which water is
- 25 withdrawn, conditions within that waterbody, proximity of withdrawal structures to sensitive
- 26 biological habitats (e.g., spawning and nursery habitats), sensitivity of populations of impinged
- 27 and entrained organisms to potential losses of individuals, and mitigation measures in place to
- 28 reduce impingement and entrainment (NRC 2013a). Among these factors, the volume of water
- 29 withdrawn relative to the size of the water source can be a good predictor of the number of
- 30 organisms that would be impinged or entrained within a given aquatic system (EPA 2002).
- 31 Impingement monitoring at the Palisades Nuclear Plant in Michigan demonstrates this
- 32 difference: In 1972, when the plant used once-through cooling with a water-withdrawal rate of
- 33 400,000 gpm, 654,000 fish were impinged yearly. In 1976, cooling towers were added to the
- 34 plant, and it began operating as a closed-cycle plant. The intake withdrawal rate was reduced
- 35 to 78,000 gpm, and impingement dropped to 7,200 fish per year (Consumers Energy Company
- and Nuclear Management Company 2001). These results showed that an approximate
- 37 80 percent decrease in water withdrawal resulted in an approximate 98 percent decrease in
- 38 impingement at Palisades Nuclear Plant.

Environmental Impacts of At-Reactor Continued Storage of Spent Fuel

1 The License Renewal GEIS concluded that the impacts from impingement and entrainment 2 would be SMALL, MODERATE, or LARGE at operating plants with once-through cooling, 3 cooling ponds, or hybrid cooling (NRC 2013a). The magnitude of the impact would depend on 4 plant-specific characteristics of the cooling system (including location, intake velocities, 5 screening technologies, and withdrawal rates) and characteristics of the aquatic resource 6 (including population distribution, status, management objectives, and life history). However, for 7 operating plants with closed-cycle cooling, the License Renewal GEIS generically concluded 8 that impingement and entrainment is SMALL (NRC 2013a). The main reason the License 9 Renewal GEIS could generically conclude that the impacts would be SMALL at all closed-cycle 10 cooling plants is because power plants with closed-cycle cooling require much less water than 11 those with once-through cooling. For example, EPRI estimated that the average flow rate for a 12 reference 1,000-MW(e) nuclear plant with closed-cycle would be 12,000 gpm, which is 13 approximately 1 to 3 percent of the flow rate for a reference 1,000-MW(e) plant with once-14 through cooling 416,700 to 1,000,000 gpm (EPRI 2002). Reactors are typically cooled either by 15 transferring excess heat directly to a water source (referred to as open-cycle cooling) or to the 16 atmosphere through a cooling tower (referred to as closed-cycle cooling). For nuclear power 17 plants with closed-cycle cooling systems installed, cooling water for the service-water system 18 (which cools the spent fuel pool) is usually withdrawn from a surface waterbody, circulated 19 through the service-water system, and sent to the cooling tower as a source of makeup water 20 for the main cooling system. While it is typically used as a source of makeup water, the 21 discharge from the service-water system can also be returned to the surface waterbody. 22 functioning, in essence, like an open-cycle cooling system. Because the heat load associated 23 with the spent fuel pool during continued storage is significantly smaller than a reactor at full 24 power and because of the costs associated with operating the cooling towers, the NRC 25 assumes that, for nuclear power plants with closed-cycle cooling systems, those systems will be 26 operated in a manner similar to an open-cycle cooling system to cool the spent fuel pool during 27 the short-term timeframe. As discussed below, the NRC expects that the flow rate associated 28 with the water needed to cool the spent fuel pool after operations will be significantly less than 29 the overall water needed during operation of the reactors, regardless of the cooling technology 30 used to cool the reactors. When compared to a once-through cooling system, the water needed 31 to cool the spent fuel pool is orders of magnitude less than the water needed during reactor 32 operations.

To operate spent fuel pools during short-term storage, the service-water system would likely continue to operate to cool the spent fuel pools. Cooling systems associated with spent fuel pools require substantially less water volume and carry a lower heat load than operating nuclear power plants, as indicated in Table 4-1. For example, based on the current operation of spent fuel pools, the NRC estimates that approximately 2,800 gpm would be withdrawn at each spent fuel pool. Operating reactors with closed-cycle cooling systems, on the other hand, withdraw approximately 12,000 gpm and operating plants with once-through cooling require 416,700 to 1,000,000 gpm (EPRI 2002). In addition, the amount of water withdrawn to cool spent fuel

33

34

35

36

37

38

39

40

Draft NUREG-2157 4-38 September 2013

Environmental Impacts of At-Reactor Continued Storage of Spent Fuel

- 1 pools is likely to decrease over the short-term storage timeframe because the spent fuel pool
- 2 would require less cooling as the spent fuel cools. Based on the reduced operational
- 3 requirements for spent fuel pool cooling systems (e.g., reduced water-withdrawal and discharge
- 4 rates), the impingement and entrainment impacts from an operating nuclear plant bounds the
- 5 potential impacts from operating spent fuel pools during short-term storage.
- 6 Because operating the spent fuel pool cooling system during the short-term timeframe will use
- 7 less water than operating the cooling system for an operating plant with a closed-cycle cooling
- 8 system, which was considered in the License Renewal GEIS, the NRC concludes that
- 9 impingement and entrainment impacts from operating spent fuel pools during continued storage
- 10 would have minor impacts on aquatic resources.

#### Heat Shock

11

- 12 Water-based cooling systems for spent fuel pools generally discharge heated effluent into
- 13 nearby waterbodies. Heat shock can occur if the water temperature meets or exceeds the
- thermal tolerance of a species for some duration (NRC 2007a). In most situations, fish are
- 15 capable of moving out of an area that exceeds their thermal tolerance limits, although many
- 16 aquatic resource species lack such mobility. Heat shock is typically observable only for fish
- 17 species, particularly those that float when dead. The License Renewal GEIS provides additional
- details on observed fish kills and other potential environmental impacts from heat shock.
- 19 The severity of impacts for heat shock depends on the characteristics of the cooling system
- 20 (including location and type of discharge structure, discharge velocity and volume, and
- 21 three-dimensional characteristics of the thermal plume) and characteristics of the affected
- 22 aquatic resources (including the species present and their physiology, habitat, population
- distribution, status, management objectives, and life history). Site-specific design features, such
- 24 as locating the discharge structures in areas where warmer water would be rapidly diluted, may
- 25 mitigate adverse thermal effects (Beitinger et al. 2000). Hall et al. (1978) determined that the
- 26 potential for thermal discharge impacts is greatest in shallow, enclosed, and poorly mixed
- 27 waterbodies.
- 28 The License Renewal GEIS concluded that for operating plants with a once-through cooling
- 29 system or cooling ponds, the level of impact for thermal discharge on aquatic biota (primarily
- 30 due to heat shock) was SMALL at many plants and MODERATE or LARGE at some plants. For
- 31 example, some nuclear plants have reported occasional fish kills from heat shock (see, e.g.,
- 32 NRC 2006b, 2007a; Exelon 2001, 2005). For operating plants with closed-cycle cooling, the
- NRC conducted a review of the literature and license renewal SEISs published to date and
- 34 determined that reduced populations of aquatic biota attributable to occurrences of heat shock
- 35 have not been reported for any existing nuclear power plants with cooling towers operated in
- 36 closed-cycle mode. Based on this review and because of the smaller thermal plumes at plants
- 37 with closed-cycle cooling compared to plants with once-through cooling systems, the License

Environmental Impacts of At-Reactor Continued Storage of Spent Fuel

- 1 Renewal GEIS concluded that impacts from heat shock would be SMALL at all plants with
- 2 closed-cycle cooling. The thermal plume is generally smaller at plants with closed-cycle cooling
- 3 because less water is being discharged (NRC 2013a).
- 4 As described above, cooling systems associated with spent fuel pools operating during the
- 5 short-term storage timeframe would require substantially less water volume and carry a lower
- 6 heat load compared to operating nuclear power plants with closed-cycle cooling systems (see
- 7 Table 4-1). In addition, the heat load in the spent fuel pool would decrease over time as the fuel
- 8 continues to decay. Because the amount of water discharged from a spent fuel pool, regardless
- 9 of the type of cooling system, would still be significantly less than the amount of water
- discharged from an operating plant with closed-cycle cooling, the extent of the thermal plume
- would likely be smaller. In addition, the licensee would be required to obtain an NPDES permit
- 12 for thermal discharges, and the permit would limit the amount and temperature of thermal
- 13 effluent to be discharged. The NPDES permit would also require the licensee to monitor and
- 14 ensure the effluent is within the set thermal limit. Based on this information, the thermal impacts
- 15 from an operating nuclear plant with closed-cycle cooling (which was determined to be SMALL
- in the License Renewal GEIS) likely bounds the potential thermal impacts from operating spent
- fuel pools beyond the licensed term of the nuclear plant.
- 18 The NRC has determined that thermal impacts from operating spent fuel pools beyond the
- 19 licensed term of the plant would have a minor impact on aquatic resources because operating
- 20 the spent fuel pool cooling system during the short-term storage timeframe will use less water
- 21 than operating a closed-cycle cooling system for an operating reactor and a spent fuel pool
- 22 considered in the License Renewal GEIS.
- 23 Water-Use Conflicts with Aquatic Resources at Plants with Cooling Ponds or Cooling
- 24 Towers Using Makeup Water from a River
- 25 Water-use conflicts with aquatic resources could occur if water from a single waterbody is
- 26 required to simultaneously cool a spent fuel pool to support aquatic resources, and support
- other water users such as agricultural, municipal, or industrial users. A conflict could arise if the
- 28 surface-water resource is diminished either because of decreased water availability due to
- 29 droughts; increased demand for agricultural, municipal, or industrial usage; or a combination of
- 30 factors. The License Renewal GEIS determined that water-use conflicts during plant operation
- 31 are a concern for streams or rivers because of the duration of license renewal and potentially
- 32 increasing demands on surface water. However, the water-withdrawal requirements for a spent
- 33 fuel pool during short-term storage are considerably lower than for an operating plant (see
- 34 Table 4-1). In addition, the spent fuel pool operator would be required to obtain and comply with
- an NPDES permit, which would limit the amount of water that could be withdrawn. As part of
- the NPDES review, the State agency or EPA would assess the local water availability to help
- 37 prevent water-use conflicts. In addition, the NPDES permit would be reviewed, and updated if
- 38 necessary, every 5 years. Because operating the spent fuel pool cooling system during

Draft NUREG-2157 4-40 September 2013

Environmental Impacts of At-Reactor Continued Storage of Spent Fuel

- 1 short-term storage will use significantly less water than operating the cooling system for an
- 2 operating plant considered in the License Renewal GEIS, the NRC has determined that water-
- 3 use conflicts from operating spent fuel pools during short-term storage would have minimal
- 4 impacts on aquatic resources.

### 5 Other Potential Impacts from the Cooling System

- 6 The License Renewal GEIS determined that all other potential impacts on aquatic ecology from
- 7 the operation of the cooling system would be SMALL at all nuclear power plants. These
- 8 additional impacts include the following:
- cold shock, which can occur when organisms acclimated to the elevated temperatures of a
   thermal plume are abruptly exposed to temperature decreases when the artificial source of
   heating stops
- the creation of thermal plume migration barriers, which would occur if the mixing zone of the
   thermal plume covers an extensive cross-sectional area of a river and exceeds the fish
   avoidance temperature (NRC 2013a)
- changes in the distribution of aquatic organisms
- accelerated development of aquatic insect maturation due to warmer temperatures
- stimulation of the growth of aquatic nuisance species
- effects of cooling-water discharge on dissolved oxygen, gas supersaturation, and
   eutrophication
- effects of nonradiological contaminants on aquatic organisms
- exposure of aquatic organisms to radionuclides
- losses from predation, parasitism, and disease among organisms exposed to sublethal stresses
- In the License Renewal GEIS, the NRC determined that these impacts would be SMALL at all nuclear power plants. The NRC based its conclusion on the following:
- Any fill kills or other events related to the impacts described previously were relatively rare and did not result in population level impacts.
- The heat from the thermal plume usually dissipated rapidly.
- Heated plumes are often small relative to the size of the receiving waterbody. The License
   Renewal GEIS provides additional details regarding these potential impacts and the studies reviewed to support the SMALL conclusion.

September 2013 4-41 Draft NUREG–2157

### Environmental Impacts of At-Reactor Continued Storage of Spent Fuel

- 1 As described above, the water-withdrawal rate, discharge rates, and extent of the thermal plume
- 2 would be greater for an operating plant than a spent fuel pool during short-term storage (see
- 3 Table 4-1). Based on this information, the other potential impacts from an operating a nuclear
- 4 plant with closed-cycle cooling (which was determined to be SMALL in the License Renewal
- 5 GEIS) likely bound the potential impacts from operating spent fuel pools during short-term
- 6 storage. Because operating the spent fuel pool cooling system during short-term storage will
- 7 use less water than operating the cooling system for an operating plant considered in the
- 8 License Renewal GEIS, the NRC has determined that other potential impacts from operating
- 9 spent fuel pools during the short-term storage timeframe would have minimal impacts on
- 10 aquatic resources.

#### 11 **4.10.1.2 ISFSIs**

- 12 The NRC reviewed example ISFSI EAs to inform its analysis of the environmental impacts of
- 13 ISFSIs on aquatic resources during short-term storage.
- 14 During normal operations, ISFSIs do not require water for cooling and the facility would produce
- 15 minimal gaseous or liquid effluents. Therefore, no water withdrawal or discharges would be
- 16 associated with the operation of ISFSIs. Some maintenance activities could occur during ISFSI
- 17 operation, which may include ground-disturbing activities. However, impacts on any aquatic
- 18 features would be minimal. Stormwater control measures, which would be required to comply
- 19 with NPDES permitting, would also minimize the flow of disturbed soils or other contaminants
- 20 into aquatic features. In addition, the plant operator would likely implement best management
- 21 practices to minimize erosion and sedimentation and control any runoff, spills, or leaks (NRC
- 22 2005a, 2003). For example, the EAs for the Calvert Cliffs, Humboldt Bay, and Diablo Canyon
- 23 ISFSIs did not identify any significant impacts on aquatic resources during normal operations of
- 24 an onsite dry cask storage facility (NRC 2003, 2005a, 2012a). Consequently, given that ISFSIs
- do not require water for cooling and the facility would produce minimal gaseous or liquid
- 26 effluents, impacts on aquatic resources from the operation of ISFSIs during short-term storage
- would not have noticeable impacts on aquatic resources.

### 28 **4.10.1.3 Conclusion**

- 29 Given that the impacts associated with the operation of spent fuel pools would likely be bounded
- 30 by the impacts analyzed in the License Renewal GEIS due to the lower withdrawal rates, lower
- 31 discharge rate, smaller thermal plume, and lower heat content for a spent fuel pool compared to
- 32 an operating reactor with closed-cycle cooling, the NRC concludes that impacts on aquatic
- 33 resources from the operation of spent fuel pools during short-term storage would be minimal. In
- 34 addition, the impacts from operation of at-reactor ISFSIs would be minimal because ISFSIs do
- 35 not require water for cooling, produce minimal gaseous or liquid effluents, and ground-disturbing
- 36 activities for ISFSI maintenance would have minimal impacts on aquatic ecology. Therefore the
- 37 NRC concludes that the potential environmental impacts on aquatic resources would be SMALL
- 38 during the short-term storage timeframe.

Draft NUREG-2157 4-42 September 2013

Environmental Impacts of At-Reactor Continued Storage of Spent Fuel

## 1 4.10.2 Long-Term Storage

- 2 Routine maintenance and monitoring of the ISFSIs would continue during long-term storage.
- 3 Likewise, the impacts from routine maintenance and monitoring of ISFSIs during the short-term
- 4 storage timeframe would continue during the long-term storage timeframe and would remain the
- 5 same.

25

- 6 Due to the relatively small construction footprint of a DTS, a DTS could likely be sited and
- 7 constructed on land near existing facilities, on previously disturbed ground, and away from
- 8 sensitive aquatic features. In addition, the replacement DTS and ISFSI facilities could likely be
- 9 sited on previously disturbed ground away from sensitive aquatic features. For example, the
- 10 NRC did not identify any significant impacts on aquatic resources from construction of the
- 11 Humboldt Bay ISFSI in part due to the fact that ground-disturbing activities would be limited to
- 12 0.4 ha) and the ISFSI was not located near any aquatic features (NRC 2005a). Similarly, the
- 13 construction footprint for the Diablo Canyon ISFSI was limited to 2 ha and was sited in a
- previously disturbed area that did not contain any sensitive aquatic features (NRC 2003). In
- addition, the NRC (2003, 2005a) indicated that controls would be in place to minimize the flow
- of any site runoff, spillage, and leaks into sensitive aquatic features. For example, stormwater
- 17 control measures, which would be required to comply with NPDES permitting, would minimize
- the flow of disturbed soils or other contaminates into aquatic features. The plant operator could
- 19 also implement best management practices to minimize erosion and sedimentation.
- 20 ISFSIs and DTSs do not require water for cooling and produce minimal gaseous or liquid
- 21 effluents. In addition, replacement ISFSIs and DTSs could likely be sited on previously
- 22 disturbed ground away from sensitive aquatic features. The older ISFSIs and DTSs would be
- 23 demolished and the land reclaimed. Therefore, the NRC concludes that impacts on aquatic
- 24 resources during long-term storage would be SMALL.

### 4.10.3 Indefinite Storage

- 26 During indefinite storage, the activities that occur during long-term storage would continue and
- 27 the ISFSIs and DTSs would be replaced every 100 years. Therefore the impacts that occurred
- 28 during long-term storage would continue. The NRC concluded in Section 4.10.2 that impacts on
- 29 aquatic resources would be SMALL because ISFSIs do not require water for cooling and would
- 30 have minimal impacts on aquatic resources. In addition, replacement of the ISFSIs and DTSs
- 31 would occur near existing facilities and could likely be sited on previously disturbed ground
- 32 away from sensitive aquatic features. The older ISFSIs and DTSs would be demolished and the
- 33 land reclaimed. Therefore, the NRC concludes that the impacts on aquatic resources from
- 34 indefinite storage of spent fuel in at-reactor ISFSIs would be SMALL.

Environmental Impacts of At-Reactor Continued Storage of Spent Fuel

## 4.11 Special Status Species and Habitat

- 2 This section describes potential environmental impacts on special status species and their
- 3 habitats caused by the continued storage of spent fuel in spent fuel pools and at-reactor ISFSIs.
- 4 Special status species and habitats may include those identified in Section 4.9 for terrestrial
- 5 resources and Section 4.10 for aquatic resources.

## 6 4.11.1 Short-Term Storage

- 7 Impacts on Federally listed species, critical habitat, and essential fish habitat during short-term
- 8 storage may occur from spent fuel pool or ISFSI operations.

## 9 **4.11.1.1 Spent Fuel Pools**

- 10 Given that Federally listed species, critical habitat, and essential fish habitat may be affected by
- operation of cooling systems for nuclear power plants, special status species and habitats could
- 12 also be affected by the operation of cooling systems for spent fuel pools during the short-term
- 13 storage timeframe. Possible impacts on Federally listed species, critical habitat, and essential
- 14 fish habitat would be similar to those described in Sections 4.9.1 and 4.10.1 for terrestrial and
- 15 aquatic resources.
- 16 Prior to entering the short-term storage timeframe, if listed species or critical habitat may occur
- 17 near the nuclear power plant site and the operation of the cooling system (which includes the
- 18 spent fuel pool cooling system) may affect those species, the NRC would evaluate those
- 19 impacts by preparing a Biological Assessment. The U.S. Fish and Wildlife Service (FWS) or
- 20 National Marine Fisheries Service (NMFS) would provide its evaluation of the impacts in a
- 21 Biological Opinion. The Biological Opinion may also require monitoring programs or mitigation
- 22 measures to minimize impacts on listed species and their habitats. If the evaluation indicates
- 23 that listed species would result in a "take," or would "harass, harm, pursue, hunt, shoot, wound,
- 24 kill, trap, capture, or collect, or attempt to engage in any such conduct," the biological opinion
- 24 kill, trap, capture, or collect, or attempt to engage in any such conduct, the biological opinion
- could include an incidental take statement. The incidental take statement would specify the
- allowable number of "takes" that could occur during a specified period. If the number of takes
- exceeds the incidental take statement, the NRC would be required to reinitiate consultation with the FWS or NMFS. For example, the Oyster Creek nuclear plant exceeded its incidental take
- the TWO of TWIN 6. To example, the Cyster Greek Hudical plant exceeded its incidental take
- 29 limit established by the NMFS for Kemp's ridley sea turtles. The NRC, therefore, was required
- 30 to reinitiate Endangered Species Act (ESA) Section 7 consultation with NMFS, which included
- 31 the reevaluation of the impacts on the Kemp's ridley sea turtles and potential mitigation
- 32 measures (NRC 2013a). Thus, the ESA Section 7 consultation process would help identify any
- impacts on listed species, potentially require monitoring and mitigation to minimize impacts on
- 34 listed species, and ensure that any takes that occur as a result of cooling-system operations are
- 35 within the bounds of the incidental take statement. Additional details and guidance regarding

Environmental Impacts of At-Reactor Continued Storage of Spent Fuel

- 1 the ESA Section 7 consultation process are provided 50 CFR Part 402 and in the *Endangered*
- 2 Species Consultation Handbook (FWS/NMFS 1998).
- 3 Identified species and critical habitats would continue to be protected under the ESA during the
- 4 short-term storage timeframe. For example, for nuclear power plants with a Biological Opinion,
- 5 the NRC would either need to continue to require the licensee to abide by the conditions
- 6 described in the Biological Opinion or reinitiate consultation with the FWS and NMFS if there is
- 7 a significant change in the plant parameters listed in the Biological Opinion, which would include
- 8 parameters associated with the spent fuel pool cooling system, that could affect listed species
- 9 or critical habitats in a manner or to an extent no previously considered. The most likely change
- in a plant parameter during short-term storage would be a decrease in water-withdrawal and
- 11 discharge rates due to the lower water demands to operate a spent fuel pool than to operate a
- 12 nuclear power reactor. Impacts on special status species and habitats would likely decrease
- due to less impingement, entrainment, and thermal impacts associated with lower withdrawal
- 14 and discharge rates.
- 15 Listed species that are not included in a Biological Opinion would continue to be protected
- under the ESA. If operation of the spent fuel pool cooling system resulted in a "take" of a listed
- 17 species not covered under a Biological Opinion, the NRC would be required to initiate ESA
- 18 consultation with the FWS or NMFS. The official lists of ESA-listed species are regulary
- 19 updated by the FWS and NMFS. Species may be added to the list or delisted. If new species
- 20 were listed under the ESA, the NRC would evaluate any potential impacts on those species at
- 21 all NRC-licensed facilities at the time of listing. Therefore, if a new species was listed after the
- 22 licensed life of the associated nuclear reactor, the NRC would coordinate with the FWS and
- 23 NMFS to determine if the newly listed species could occur near a spent fuel pool. Further, NRC
- 24 would initiate ESA Section 7 consultation if operation of a spent fuel pool could adversely affect
- 25 the newly listed species.
- The NRC is required under the Magnuson-Stevens Fishery Conservation and Management Act.
- as amended, to consult with NMFS if operation of the cooling system could adversely impact
- 28 essential fish habitat. As part of this consultation, NRC would assess the occurrence of and
- 29 adverse impacts to essential fish habitat in an Essential Fish Habitat Assessment. The
- 30 implementing regulations for the Magnuson-Stevens Fishery Conservation and Management
- 31 Act (50 CFR 600) describe additional details regarding the steps involved in Essential Fish
- 32 Habitat consultation.
- In addition, coordination with other Federal and State natural resource agencies would further
- 34 ensure that licensees take appropriate steps to avoid or mitigate impacts on special status
- 35 species, habitats of conservation concern, and other protected species and habitats, such as
- 36 those protected under the Marine Mammal Protection Act, the Migratory Bird Treaty Act, and the
- 37 Bald and Golden Eagle Protection Act. These consultations would likely result in avoidance or
- 38 mitigation measures that would minimize impacts on protected species and habitats.

Environmental Impacts of At-Reactor Continued Storage of Spent Fuel

### 4.11.1.2 ISFSIs

1

- 2 Impacts from the operation of ISFSIs on special status species and habitats would be similar to
- 3 those described above for terrestrial and aquatic resources, which would be minimal due to the
- 4 small size of the ISFSIs and because no water is required for cooling. For example, the NRC's
- 5 EAs for the Humboldt Bay and Diablo Canyon ISFSIs did not identify any impacts on special
- 6 status species during normal operations of at-reactor ISFSIs (NRC 2003, 2005a).
- 7 As described in Section 4.11.1.1, the NRC is required to consult with NMFS for actions that may
- 8 affect essential fish habitat or marine mammals. The NRC assumes that these consultations
- 9 would result in avoidance or mitigation measures that would minimize impacts on protected
- aquatic species and habitats. However, it is unlikely that ISFSIs would affect essential fish
- 11 habitat or marine mammals because they are built on land and do not require water for cooling.
- 12 In the unlikely event that an ISFSI could affect essential fish habitat, the NRC would consult with
- NMFS. In addition, coordination with State natural resource agencies would further ensure that
- 14 plant operators take appropriate steps to avoid or mitigate impacts on State-listed species,
- habitats of conservation concern, and other protected species and habitats.

### 16 **4.11.1.3 Conclusion**

- 17 As described above, the ESA has several requirements that would help ensure protection of
- 18 listed species and critical habitat during short-term storage. For spent fuel pools, the impacts
- would be determined as part of ESA Section 7 consultation. In complying with the ESA, the
- 20 NRC would evaluate the impacts from spent fuel pool construction, operations, and
- 21 decommissioning in a site-specific review before the spent fuel pool is initially constructed, if the
- 22 cooling-system parameters change, or if a "take" occurs for a species not included in an
- incidental take statement, as described in Section 4.11.1.1. The NRC would characterize the
- effects of spent fuel pools to listed species in terms of its ESA findings of (1) no effect, (2) not
- 25 likely to adversely affect, (3) likely to adversely affect, or (4) is likely to jeopardize the listed
- 26 species or adversely modify the designated critical habitat of Federally listed species
- 27 populations or their critical habitats. Similarly, in complying with the Magnuson-Stevens Act
- 28 Fishery Conservation and Management Act, the NRC would report the effects of spent fuel
- 29 pools in terms of the Act's required findings of (1) no adverse impact, (2) minimal adverse
- 30 impact, or (3) substantial adverse impact on the essential habitat of Federally managed fish
- 31 populations. Impacts to non-listed special status species, such as State-listed species, would
- 32 be less than that experienced during the licensed life for operation of the reactor due to the
- 33 smaller size of the spent fuel pool and lower water demands.
- For ISFSIs, given the minimal size and ability to site ISFSIs away from sensitive ecological
- 35 resources, the NRC concludes that ISFSIs are not likely to adversely affect listed species,
- 36 critical habitat, State-listed species, marine mammals, migratory birds, and bald and golden
- 37 eagles, and would have no adverse impact on essential fish habitat. In the unlikely situation

Draft NUREG-2157 4-46 September 2013

Environmental Impacts of At-Reactor Continued Storage of Spent Fuel

- 1 that the continued operation of an ISFSI could affect listed species, critical habitat, or essential
- 2 fish habitat, the NRC would be required to initiate ESA Section 7 consultation with the NMFS or
- 3 FWS (for listed species or critical habitat) and initiate EFH consultation with NMFS (for essential
- 4 fish habitat).

5

### 4.11.2 Long-Term Storage

- 6 In addition to routine maintenance and monitoring of ISFSIs, impacts from the construction of a
- 7 DTS and replacement of the DTS and ISFSIs on special status species and habitats would be
- 8 similar to those described in Sections 4.9.2 and 4.10.2, which would be minimal due to the small
- 9 size of the ISFSIs and DTSs and because no water is required for cooling. The same
- 10 consultations and any associated mitigation requirements described in Section 4.11.1, would
- apply to construction of a DTS and replacement of the DTS and ISFSI during long-term storage.
- 12 The NRC assumes that the ISFSIs and DTSs could be sited to avoid listed species and critical
- 13 habitat due to the small size of the construction footprint and sufficient amount of previously
- 14 disturbed areas on most nuclear power plant sites (NRC 2003, 2005a). For example, the EAs
- 15 for the Humboldt Bay and Diablo Canyon ISFSIs did not identify any significant impacts on
- 16 special status species from construction and normal operations of the at-reactor ISFSIs (NRC
- 17 2003, 2005a). In addition, coordination with Federal and State natural resource agencies would
- 18 further ensure that plant operators take appropriate steps to avoid or mitigate impacts on State-
- 19 listed species, habitats of conservation concern, and other protected species and habitats.
- 20 Therefore, the NRC concludes that construction of a DTS and the replacement of the DTS and
- 21 ISFSI that would occur during the long-term storage timeframe are not likely to adversely affect
- 22 listed species, critical habitat, State-listed species, marine mammals, migratory birds, and bald
- and golden eagles, and would have no adverse impact on essential fish habitat. In the unlikely
- 24 situation that the ISFSI could affect listed species or critical habitat, the NRC would be required
- 25 to initiate ESA Section 7 consultation with the NMFS or FWS (for listed species or critical
- habitat), and initiate EFH consultation with NMFS (for essential fish habitat).

## 27 **4.11.3 Indefinite Storage**

- 28 The impacts of indefinite storage on special status species and habitats would be minimal and
- 29 similar to those described in Sections 4.9.3 and 4.10.3. The same consultations and any
- 30 associated mitigation requirements described in Section 4.11.1 would apply to the construction
- of the DTS and replacement of the DTS and ISFSI facilities during indefinite storage. For the
- 32 reasons described in Section 4.11.2, the NRC concludes that the replacement of the DTS and
- 33 ISFSI that would occur during the indefinite storage timeframe are not likely to adversely affect
- 34 listed species, critical habitat, State-listed species, marine mammals, migratory birds, and bald
- 35 and golden eagles, and would have no adverse impact on essential fish habitat. In the unlikely
- 36 situation that the ISFSI could affect listed species or critical habitat, the NRC would be required
- 37 to initiate Section 7 ESA consultation with the NMFS or FWS (for listed species or critical
- 38 habitat), and initiate EFH consultation with NMFS (for essential fish habitat).

September 2013 4-47 Draft NUREG–2157

Environmental Impacts of At-Reactor Continued Storage of Spent Fuel

## 4.12 Historic and Cultural Resources

- 2 This section describes potential impacts on historic and cultural resources caused by the
- 3 continued storage of spent fuel in spent fuel pools and at-reactor ISFSIs.
- 4 The NRC is considering impacts on historic and cultural resources in this draft GEIS through
- 5 implementation of its NEPA requirements in 10 CFR Part 51. This rulemaking is not a licensing
- 6 action; it does not authorize the initial or continued operation of any nuclear power plant, and it
- 7 does not authorize storage of spent fuel. Because the Waste Confidence GEIS does not
- 8 identify specific sites for NRC licensing actions, a NHPA Section 106 review has not been
- 9 performed. However, the NRC complies with NHPA Section 106 and the implementing
- 10 provisions in 36 CFR Part 800 in site-specific licensing actions. As discussed in Section 3.11,
- identification of historic properties, adverse effects, and potential resolution of adverse effects
- would be conducted through consultation and application of the National Register of Historic
- 13 Places criteria in 36 CFR 60.4. This information would also be evaluated to determine the
- 14 significance of potential impacts on historic and cultural resources in the NRC's environmental
- 15 review documents.

1

- 16 As discussed in Section 3.11, most nuclear power plant sites are located in areas along
- 17 waterways that people tended to settle near or travel along, so there is a potential for historic
- and cultural resources to be present. Waterways provided freshwater, the most abundant food
- 19 sources, transportation, and trade routes. As a result, prehistoric era archaeological sites and
- 20 historic-era sites tend to be found along these waterways (NRC 2013a). As part of the recent
- 21 License Renewal GEIS update, the NRC reviewed historic and cultural resource reviews that
- 22 were performed for 40 license renewals. For sites that had conducted field investigations, on
- 23 average, the number of historic and cultural resources present were 35 per site (NRC 2013a).
- 24 Many applicants conducted surveys to identify historic and cultural resources for their site-
- 25 specific reactor license renewal and new reactor license applications, and they have developed
- and implemented historic and cultural resource management plans and procedures that protect
- 27 known historic and cultural resources and address inadvertent discoveries. However, some
- 28 licensees do not have management plans or procedures.
- 29 As discussed in Section 1.8, the NRC assumes that at-reactor ISFSIs are constructed onsite
- 30 under a general or site-specific license during the term of reactor operations (including license
- 31 renewal). A general license authorizes a power reactor licensee to build an at-reactor ISFSI
- 32 and store spent fuel onsite in dry storage casks that have received a certificate of compliance.
- 33 Under the general license, the authority to use a storage cask is tied to the cask's certificate of
- 34 compliance term, which is issued to the cask vendor through an NRC rulemaking process (NRC
- 35 1996). The NRC rulemaking for certification of the cask design involves both safety and
- 36 environmental reviews. The EA supporting the certification of the cask design rulemaking
- 37 generally assesses the environmental impacts associated with the use of this cask design at

Environmental Impacts of At-Reactor Continued Storage of Spent Fuel

- 1 any power reactor site. However, the general license provisions do not require a site-specific
- 2 environmental analysis before constructing the ISFSI; therefore, there is no Section 106 review.
- 3 For site-specific licensing actions that are not under the general license described previously,
- 4 (new reactor licensing, reactor license renewal, away-from-reactor ISFSIs, and specifically
- 5 licensed at-reactor ISFSIs), the NRC complies with Section 106 requirements to consider the
- 6 effects of its undertaking on historic properties. If adverse effects on historic properties are
- 7 identified, appropriate mitigation can be developed through consultation with the State Historic
- 8 Preservation Officer, tribal representatives, and other interested parties. This information is also
- 9 used to determine the potential impact on historic and cultural resources for the proposed
- 10 specific licensing action. Issuance of a site-specific license could be granted at the conclusion
- of the NRC's safety review, environmental review, and compliance with NHPA Section 106
- 12 requirements.

13

## 4.12.1 Short-Term Storage

- 14 During the short-term storage timeframe, the spent fuel pool would remain in operation until the
- transfer of the spent fuel from the pool to an at-reactor ISFSI. As discussed in Section 3.11,
- 16 ground-disturbing activities occurred during initial nuclear power plant construction, and much of
- 17 the land within and immediately surrounding the power block was extensively disturbed. This
- activity would have eliminated any potential for historic and cultural resources to be present in
- 19 these portions of the power plant site. Continued operations and maintenance activities
- 20 associated with spent fuel pools would not affect historic and cultural resources, because spent
- 21 fuel pools are located in the fuel building within the power block and most resources would have
- been removed during initial plant construction.
- 23 As discussed in Section 3.11, less-developed or disturbed portions of a power plant site.
- 24 including the areas that were used to support construction of the at-reactor ISFSI, could contain
- 25 historic and cultural resources. For purposes of evaluating the impacts of continued storage in
- this draft GEIS, the NRC assumes that at-reactor ISFSIs are constructed during the period of
- 27 reactor operations. Impacts associated with construction of an at-reactor ISFSI have already
- 28 occurred and are not considered in the short-term storage timeframe. Routine maintenance and
- 29 continued operations of an at-reactor ISFSI are not expected to affect historic and cultural
- 30 resources because no ground-disturbing activities are anticipated. If ground-disturbing activities
- 31 occur as a result of continued operations or maintenance, impacts could be mitigated if the
- 32 licensee has previously identified historic and cultural resources and has management plans
- and protective procedures in place.
- 34 Because no ground-disturbing activities are anticipated during the short-term storage timeframe,
- 35 the impacts associated with continued operations and maintenance of the at-reactor ISFSI and
- 36 DTS would be SMALL. Therefore, there would be no impacts on historic and cultural resources.

Environmental Impacts of At-Reactor Continued Storage of Spent Fuel

## 1 4.12.2 Long-Term Storage

- 2 In addition to routine maintenance and monitoring, the NRC assumes that an at-reactor ISFSI
- 3 would be replaced, which will require the construction and operation of a DTS. Further, the
- 4 NRC assumes that the DTS is replaced once during the long-term storage timeframe. As
- 5 discussed in Section 1.8.3 of this draft GEIS, the NRC assumes that by the end of the short-
- 6 term storage timeframe a licensee with a general at-reactor ISFSI license will either terminate its
- 7 10 CFR Part 50 or 52 license and receive a site-specific license under 10 CFR Part 72 or
- 8 receive Commission approval under 10 CFR 50.82(a)(3) or 52.110(c) to continue
- 9 decommissioning under its 10 CFR Part 50 or 52 license.
- 10 NRC authorization to construct and operate a DTS and replace an at-reactor ISFSI and DTS
- 11 would constitute Federal actions under NEPA and would be undertakings under the NHPA. In
- 12 accordance with 36 CFR Part 800, a Section 106 review would be conducted for each
- 13 undertaking to determine whether historic properties are present in the area of potential effect,
- 14 and if so, whether these actions would result in any adverse effects on these properties.
- 15 License applicants are required to provide historic and cultural resource information in their
- 16 Environmental Reports. To prepare these assessments, applicants conduct cultural resource
- 17 surveys of any areas of proposed development to identify and record historic and cultural
- 18 resources. Impacts on historic and cultural resources would vary depending on what resources
- 19 are present. Resolution of adverse effects, if any, should be concluded prior to the closure of
- 20 the Section 106 process.
- 21 Impacts from continued operations and routine maintenance of the at-reactor ISFSI and DTS
- 22 during long-term storage would be similar to those described in the short-term storage
- 23 timeframe. The impacts would be SMALL because there would be no ground-disturbing
- 24 activities as a result of the continued operations and routine maintenance.
- 25 The replacement of the at-reactor ISFSI and initial and replacement DTS would require a site-
- 26 specific environmental review and compliance with NHPA requirements before making a
- 27 decision on the licensing action. The NRC assumes that the replacement of the at-reactor
- 28 ISFSI and initial and replacement DTS will be constructed on land near the existing facilities. As
- 29 discussed in Section 3.11, ground-disturbing activities occurred during initial nuclear power
- 30 plant construction, and much of the land within and immediately surrounding the power block
- 31 was extensively disturbed. This activity would have eliminated any potential for historic and
- 32 cultural resources to be present in these portions of the power plant site. However, less-
- developed or disturbed portions of a power plant site, including areas that were used to support
- 34 construction of the at-reactor ISFSI, could contain historic and cultural resources. Given the
- 35 minimal size of the replacement ISFSI and initial and replacement DTS, and the large land
- 36 areas at nuclear power plant sites, licensees should be able to locate these facilities away from
- 37 historic and cultural resources. Potential adverse effects on historic properties or impacts on
- 38 historic and cultural resources could also be minimized through development of agreements,

Environmental Impacts of At-Reactor Continued Storage of Spent Fuel

- 1 license conditions, and implementation of the licensee's historic and cultural resource
- 2 management plans and procedures to protect known historic and cultural resources and
- 3 address inadvertent discoveries during construction of the replacement at-reactor ISFSI and
- 4 initial and replacement DTS.
- 5 However, it may not be possible to avoid adverse effects on historic properties or impacts on
- 6 historic and cultural resources. The magnitude of adverse effect on historic properties and
- 7 impact on historic and cultural resources largely depends on what resources are present, the
- 8 extent of proposed land disturbance, whether the area has been previously surveyed to identify
- 9 historic and cultural resources, and whether the licensee has management plans and
- 10 procedures that are protective of historic and cultural resources. The site-specific
- 11 environmental review and compliance with the NHPA process could identify historic properties,
- 12 adverse effects and potentially resolve adverse effects on historic properties and impacts on
- 13 other historic and cultural resources. Therefore, the potential impacts on historic and cultural
- 14 resources could be SMALL, MODERATE, or LARGE depending on site-specific factors.

## 15 **4.12.3 Indefinite Storage**

- 16 This section describes the potential environmental impacts on historic and cultural resources if a
- 17 repository is not available to accept spent fuel. For this analysis, the NRC assumes that spent
- 18 fuel would continue to be stored onsite indefinitely. During this timeframe, maintenance and
- monitoring would continue and the at-reactor ISFSI and DTS would be replaced every
- 20 100 years. If replacement activities occur in previously disturbed areas (i.e., in areas that have
- 21 previously experienced construction impacts) then impacts on historic and cultural resources
- 22 would be SMALL. Therefore, historic properties would not be adversely affected. If
- 23 construction activities occur in previously undisturbed areas or avoidance is not possible, then
- there could be adverse effects on historic properties, and impacts on historic and cultural
- resources could be SMALL, MODERATE, or LARGE depending on site-specific factors.

## 26 **4.13 Noise**

- 27 This section describes potential noise impacts caused by the continued storage of spent fuel in
- 28 spent fuel pools and at-reactor ISFSIs.

### 29 **4.13.1 Short-Term Storage**

- 30 During short-term storage, spent fuel pool systems would remain in operation to ensure
- adequate cooling prior to the transfer of spent fuel from the pools to an at-reactor ISFSI. Most
- 32 noise would be generated when spent fuel is transferred from the spent fuel pool to the ISFSI.
- 33 Once reactor operations cease, there would be less noise generated because some of the
- 34 noise-generating equipment and activities would either cease or operate at lower levels.
- 35 Therefore, short-term storage noise levels would be less than reactor operation noise levels.

## Environmental Impacts of At-Reactor Continued Storage of Spent Fuel

- 1 The License Renewal GEIS (NRC 2013a) analyzed the environmental impacts associated with
- 2 continued reactor operations during the license term of a nuclear power plant. Facility noise
- 3 levels at operating reactor sites may sometimes exceed 55 dB(A) over a 24-hour period, which
- 4 is the threshold EPA identified to protect residential areas against excess noise during outdoor
- 5 activities (NRC 2013a; EPA 1974). As discussed in Section 3.12, primary factors that influence
- 6 impact magnitude are the noise level of the source and the proximity of the source to the
- 7 receptor. Proximity matters because noise levels decrease as distance from the source
- 8 increases. For point sources like stationary equipment, noise is reduced by about 6 dB(A) for
- 9 each doubling of distance from the source, and for a line source, like a road, noise is reduced by
- 10 3 dB(A) per doubling of the distance (Washington State Department of Transportation 2013).
- 11 As stated in the License Renewal GEIS (NRC 2013a), in most cases, the sources of noise are
- 12 far enough away from sensitive receptors that the noise is attenuated to nearly ambient levels
- 13 and is scarcely noticeable. However, in some cases noise from reactor operations can be
- detected relatively close to the site boundary and create a minor nuisance.
- 15 As described earlier in this section, noise levels would be lower once reactor operations cease.
- Noise sources associated with spent fuel pool storage include water cooling-system equipment,
- spent fuel handling equipment, and in some cases vehicles to transport spent fuel from pools to
- 18 dry cask storage pads. Some of the noise from equipment associated with spent fuel pool
- 19 storage is attenuated because the activities occur inside a building, which functions as a noise
- 20 barrier. Spent fuel handling and transfer would be infrequent, so the noise generated from
- 21 these activities would also occur infrequently. Typically, pool storage sites produce no noise
- impacts on the local environment (NRC 2004b).
- 23 As described in Section 3.12, spent fuel casks resting on concrete pads are essentially passive,
- 24 without any sources generating noise. Noise from routine maintenance and monitoring as well
- as from ancillary activities such as operation of the administration buildings would be minimal.
- 26 Even in rare cases where an independently operating spent fuel pool causes noise impacts that
- 27 exceed the EPA-recommended threshold for outdoor noise, licensees are usually able to make
- 28 engineering changes to address the problem. For example, at the Maine Yankee nuclear power
- 29 plant the licensee set up the pool storage operations to operate independently from the reactor,
- 30 which was being decommissioned. The fans used as part of the spent pool cooling-system
- 31 generated noise levels up to 107 dB, which attenuated to 50 dB less than 1.6 km (1 mi) away
- 32 (NRC 2002b). This noise level exceeded the 55 dB(A) threshold recommended by the EPA for
- 33 protection against outdoor activity interference and annoyance. Nearby residents complained to
- 34 the plant staff about the noise level, and the licensee made engineering changes to the fans that
- were causing the noise and the issue was resolved.
- 36 In conclusion, the operation noise levels, duration, and distance between the noise sources and
- 37 receptors generally do not produce noise impacts noticeable to the surrounding community. In
- certain cases, such as Maine Yankee spent fuel pool island, potential noise impacts on

Environmental Impacts of At-Reactor Continued Storage of Spent Fuel

- 1 receptors closest to the site property line can experience unmitigated noise levels that exceed
- 2 EPA-recommended noise levels. However, noticeable noise levels are generally not expected
- 3 and would be limited to the nearest receptors. Therefore, the NRC concludes that the overall
- 4 impact from noise during short-term storage would be SMALL.

## 5 4.13.2 Long-Term Storage

- 6 In addition to routine maintenance and monitoring, the NRC assumes that long-term storage
- 7 would include the construction, operation, and replacement of a DTS<sub>7</sub> and the replacement of
- 8 the ISFSI. Construction of a DTS would generate higher noise levels than DTS operations. The
- 9 NRC assumes that DTS construction would take 1–2 years. Construction equipment would be
- 10 used to grade and level the site, excavate the facility foundation, handle building materials, and
- build the facility. Construction equipment generates noise levels over 90 dB(A) (at a reference
- distance of 15 m [50 ft] from the source) (NRC 2002b). At distances greater than about 1.6 km
- 13 (1 mi), expected maximum noise levels from construction equipment would be reduced to about
- 14 55 dB(A), which is the EPA-recommended level for protection in residential areas against
- outdoor activity interference and annoyance (NRC 2002b).
- 16 During operation of the DTS, some activities would be conducted inside the building, which
- 17 functions as a noise barrier. Spent fuel transfer between the storage pad and the DTS would be
- infrequent. The NRC expects noise levels from this transfer of spent fuel to be no more than the
- 19 noise level generated transferring spent fuel from the pool to the dry pad, as described in
- 20 Section 4.13.1. In addition, some of the reactor and spent fuel pool storage noise sources
- 21 present during short-term storage (such as the cooling towers and associated equipment) would
- 22 not be present during long-term storage.
- 23 The NRC assumes that the at-reactor ISFSI (i.e., concrete storage casks and pads) and the
- 24 DTS would be replaced within the 100-year timeframe. Similar to the DTS construction, ISFSI
- 25 and DTS replacement uses construction equipment, which can generate noise levels over
- 26 90 dB(A). The noise levels exceed the EPA-recommended level for protection against outdoor
- 27 activity interference and annoyance (NRC 2002b). However, distance from the source will
- 28 eventually reduce the noise level to below the EPA-recommended level for protection against
- 29 outdoor activity interference and annoyance.
- 30 Construction and replacement of the DTS, although temporary and representing a small portion
- 31 of the overall long-term storage timeframe, would generate noise levels that exceed EPA-
- 32 recommended noise levels. Operational noise levels would not produce noise impacts
- 33 noticeable to the surrounding community. For some activities (e.g., replacement of the DTS
- and ISFSI facilities), potential noise impacts on receptors closest to the site property line can
- 35 experience unmitigated noise levels that exceed EPA-recommended noise levels. However,
- 36 these activities are temporary and noticeable noise levels would be limited to the nearest
- 37 receptors. Therefore, the NRC concludes that the overall impact from noise during long-term
- 38 storage would be SMALL.

Environmental Impacts of At-Reactor Continued Storage of Spent Fuel

## 1 4.13.3 Indefinite Storage

- 2 This section describes the noise impacts in the event a repository is not available to accept
- 3 spent fuel and the spent fuel must be stored indefinitely in ISFSIs. Impacts from indefinite
- 4 storage would be similar to those described for the long-term storage timeframe. NRC does not
- 5 anticipate that indefinite storage in an ISFSI would generate any new or additional noise in
- 6 comparison with the noise impacts described for the long-term storage timeframe. Therefore,
- 7 the NRC concludes that the overall impact from noise during indefinite storage would be
- 8 SMALL.

9

## 4.14 Aesthetics

- 10 This section describes potential impacts on aesthetic resources caused by continued storage of
- 11 spent fuel in spent fuel pools and at-reactor ISFSIs.

## 12 4.14.1 Short-Term Storage

- No changes to nuclear power plant structures will be required for continued operation of the
- 14 spent fuel pool during continued storage, including routine maintenance and monitoring.
- 15 In the License Renewal GEIS, the NRC determined that the aesthetic impacts associated with
- 16 continued operation of a nuclear power plant, which included the continued operation of the
- 17 spent fuel pool, were SMALL because the existing visual profiles of nuclear power plants were
- 18 not expected to change during the license renewal term (NRC 2013a). Therefore, the NRC
- 19 concludes that the potential impacts from the short-term continued operation of the spent fuel
- 20 pool would be of minor significance to aesthetic resources.
- 21 For at-reactor ISFSIs, NRC evaluations of existing ISFSIs have found the aesthetic impacts to
- be SMALL. For example, the NRC found that continued operation of the Calvert Cliffs ISFSI
- 23 would have a SMALL impact on aesthetic resources in part because there would be no new
- construction at the facility (NRC 2012a). Similarly for Humboldt Bay, the NRC determined that
- 25 the aesthetic impact would be minimal (NRC 2005a), because the Humboldt Bay ISFSI is an
- in-ground vault with a low visual profile. Given that the NRC assumes that all ISFSIs are
- 27 constructed during the nuclear power reactor's licensed life for operation, the visual profile of
- 28 at-reactor ISFSIs during short-term storage is expected to be the same after the permanent
- 29 cessation of reactor operations. The NRC therefore believes that potential impacts from short-
- 30 term continued storage in at-reactor ISFSIs would be of minor significance to aesthetic
- 31 resources.
- 32 This assessment of visual impacts depends in part on the degree of public interest and concern
- 33 about potential changes to the existing scenic quality. However, because no changes to the
- 34 visual profile are likely to occur as a result of the continued operation and maintenance of the

Draft NUREG-2157 4-54 September 2013

Environmental Impacts of At-Reactor Continued Storage of Spent Fuel

- 1 existing spent fuel pool and ISFSI, the NRC concludes that the impacts from short-term storage
- 2 of spent fuel on aesthetics would be SMALL.

## 3 4.14.2 Long-Term Storage

- 4 As discussed in the previous section, routine maintenance is not expected to have an impact on
- 5 aesthetic resources. The NRC assumes that a DTS would need to be constructed during the
- 6 long-term storage timeframe. Construction and operation of a DTS would have limited impacts
- 7 on aesthetic resources. A DTS (approximately 26 ft x 18 ft and about 47 ft tall) is likely to have
- 8 a larger visual profile than other ISFSI structures; however, it would not be expected to provide
- 9 a significant visual contrast to the surrounding landscape. There would be temporarily adverse
- impacts on aesthetic resources during construction of the DTS, resulting from the presence and
- 11 operation of the construction equipment used to build the facility. However, because a DTS is a
- relatively small facility (e.g., compared to a nuclear power plant) and many of the internal
- 13 components of the facility would be prefabricated, the construction of a DTS would take less
- 14 time and equipment to build, and it would have a minimal impact on aesthetic resources.
- 15 Replacement of the ISFSIs and DTSs within the 100-year timeframe would occur on land
- immediately adjacent to existing facilities. The NRC assumes that the overall land disturbed,
- and hence the visual profile of the facility, would not increase because the old ISFSIs and DTSs
- would be demolished and the land reclaimed. Impacts on aesthetic resources would likely
- 19 temporarily increase during the period of construction of the new facilities and demolition of the
- 20 old, when the most visible features are likely to be equipment associated with cask handling.
- 21 Aesthetic impacts from such equipment and its operation would be minimal.
- 22 Because continued operation of the ISFSI, construction and operation of the DTS, and
- 23 replacement of the ISFSIs and DTSs would not significantly alter the landscape of an at-reactor
- 24 ISFSI, the NRC concludes that the potential environmental impacts on aesthetic resources
- 25 during long-term storage would be SMALL.

### 26 **4.14.3 Indefinite Storage**

- 27 If a repository is not available, current practices of using at-reactor ISFSIs are expected to
- 28 continue indefinitely. At the end of each 100-year cycle, the previously reclaimed land would be
- 29 used to construct the replacement ISFSIs and DTSs. The potential activities and their impacts
- would be the same as those described in Section 4.14.2 for long-term storage, but would
- 31 continue to occur repeatedly. Therefore, the NRC concludes that the indefinite onsite storage of
- 32 spent fuel would result in SMALL impacts on aesthetic resources.

September 2013 4-55 Draft NUREG–2157

Environmental Impacts of At-Reactor Continued Storage of Spent Fuel

## **4.15 Waste Management**

- 2 This section describes potential environmental impacts from low-level radioactive waste (LLW),
- 3 mixed waste, and nonradioactive waste management and disposal caused by the continued
- 4 storage of spent fuel in spent fuel pools and at-reactor ISFSIs.
- 5 Section 3.14 identified the types of waste generated by continued storage of spent fuel,
- 6 including LLW, mixed waste, hazardous waste, and nonradioactive, nonhazardous waste.
- 7 Because the NRC expects hazardous and nonradioactive, nonhazardous waste to be generated
- 8 in small amounts, these waste types are discussed together in this section as nonradioactive
- 9 waste.
- 10 After reactor operations cease, most waste-generating activities would also cease, except for
- 11 those associated with continued storage. Because there would be fewer waste-generating
- 12 activities during continued storage, the amount of waste generated would be less than that
- 13 estimated for reactor license renewal, and consequently the impacts in the License Renewal
- 14 GEIS would bound the impacts for waste during continued storage.
- 15 Impacts from the transportation of waste are discussed in Section 4.16. The public and
- 16 occupational health impacts associated with at-reactor radioactive waste-management activities
- 17 at nuclear plants are addressed in Section 4.17.

## 18 4.15.1 Short-Term Storage

- 19 The impacts associated with the management and disposal of LLW, mixed waste, and
- 20 nonradioactive waste during short-term continued storage are discussed in the following
- 21 sections.

### 22 4.15.1.1 Low-Level Radioactive Waste

- 23 The continued operation of a spent fuel pool would continue to generate minimal amounts of
- 24 LLW such as wet wastes from processing and recycling contaminated liquids. In the License
- 25 Renewal GEIS, the environmental impacts associated with the management and disposal of
- 26 LLW during normal reactor operation were determined to be SMALL (NRC 2013a). The NRC
- 27 concluded impacts from LLW would be SMALL because of the regulatory controls in place, low
- 28 public dose being achieved, and reasonable assurance that sufficient LLW disposal capacity will
- be made available when needed for facilities to be decommissioned.
- 30 The amount of LLW generated from the operation and maintenance of an at-reactor ISFSI
- 31 during short-term storage is expected to be minimal. For example, in the Calvert Cliffs ISFSI
- 32 renewal EA (NRC 2012a), the NRC determined that the impacts from waste management would

Draft NUREG–2157 4-56 September 2013

Environmental Impacts of At-Reactor Continued Storage of Spent Fuel

- 1 be SMALL, mainly because of the small quantities of LLW being generated and the fact that
- 2 those wastes would be handled and disposed of according to regulatory requirements.
- 3 Comprehensive regulatory controls, facilities, and procedures are in place at operating reactors
- 4 to ensure that the LLW is properly handled and stored and that doses and exposure to the
- 5 public and the environment are negligible at all plants (NRC 2013a). These same regulatory
- 6 controls are expected to remain in effect during short-term continued storage of spent fuel.
- 7 Because short-term continued storage of spent fuel would generate much less LLW than an
- 8 operating reactor and licensees would continue to implement Federal and State regulations and
- 9 requirements for proper management and disposal of LLW, the NRC concludes that the
- 10 environmental impact from the management and disposal of LLW would be SMALL for all
- 11 waste-management facilities.

### 12 **4.15.1.2** Mixed Waste

- 13 The amount of mixed waste generated from the operation and maintenance of the spent fuel
- pool and the ISFSI is expected to be minimal compared to that of an operating reactor. After
- reactor operations cease, most waste-generating activities, as described in Section 3.14, would
- also cease, except for those associated with continued storage.
- 17 In the License Renewal GEIS, the NRC determined that the radiological and nonradiological
- 18 environmental impacts from the storage and disposal of mixed waste would be SMALL for all
- 19 operating reactor sites (NRC 2013a) because of the small quantities generated and
- 20 comprehensive regulatory controls in place to ensure that this waste is properly managed and
- 21 that doses to the public and environment are negligible. In addition, as an example, the EIS for
- 22 the Fermi Unit 3 combined license states that 0.416 m<sup>3</sup>/yr (0.544 yd<sup>3</sup>/yr)of mixed waste would
- 23 be generated during operation. Because the amount of mixed waste generated during short-
- term continued storage would be comparable to the relatively small amount estimated for
- 25 reactor license renewal, the impacts in the License Renewal GEIS would bound the impacts for
- 26 mixed waste during continued storage.
- 27 Comprehensive regulatory controls, facilities, and procedures are expected to remain in place
- during short-term continued storage of spent fuel, which will ensure that mixed waste is properly
- 29 managed so that exposure to the public and environmental are negligible at all storage sites.
- 30 Because short-term storage of spent fuel would generate much less mixed waste than an
- 31 operating reactor and licensees would continue to implement Federal and State regulations
- 32 regarding proper management and disposal of mixed waste, the NRC concludes that the
- and environmental impact from the management and disposal of mixed waste would be SMALL.

Environmental Impacts of At-Reactor Continued Storage of Spent Fuel

#### 4.15.1.3 Nonradioactive Waste

1

- 2 The amount of nonradioactive waste generated from the operation and maintenance of an
- 3 at-reactor ISFSI is expected to be minimal compared to that of an operating reactor. After
- 4 reactor operations cease, most waste-generating activities would also cease, except for those
- 5 associated with short-term storage.
- 6 The impacts associated with the storage and disposal of nonradioactive wastes at operating
- 7 nuclear power plants were determined to be SMALL in the License Renewal GEIS
- 8 (NRC 2013a), because although the quantities of waste generated are highly variable, they are
- 9 generally less than amounts generated at other industrial facilities. After reactor operations
- 10 ceased, most waste-generating activities would also cease, except for those associated with
- 11 continued storage. Because the amount of waste generated during short-term storage would be
- 12 less than that estimated for reactor license renewal, the impacts in the License Renewal GEIS
- would bound the impacts for nonradioactive waste during short-term continued storage.
- 14 For example, in EISs for the licensing of new reactors (e.g., Fermi 3 and Lee), the impacts
- 15 associated with the storage and disposal of nonradioactive waste, including hazardous waste,
- were determined to be SMALL, primarily because the wastes would be handled and disposed of
- 17 according to County and State regulations (NRC 2013b, NRC 2011c).
- 18 The handling and disposal of hazardous wastes are regulated by the EPA or the responsible
- 19 State agencies in accordance with the requirements of RCRA. Nonhazardous wastes are
- 20 managed onsite and are generally disposed of in landfills permitted locally under RCRA
- 21 Subtitle D regulations. Similar to LLW and mixed waste, nonradioactive waste would continue
- to be managed according to local, State, and Federal regulatory requirements.
- 23 Because short-term storage of spent fuel would generate less nonradioactive waste than an
- 24 operating reactor, which was previously determined to have a SMALL impact, and licensees
- 25 would continue to implement Federal and State regulations regarding proper management and
- 26 disposal of nonradioactive waste, the NRC concludes that the environmental impact from the
- 27 management and disposal of nonradioactive waste would be SMALL.

### 4.15.2 Long-Term Storage

- 29 Ongoing routine maintenance would continue to generate minimal amounts of waste. The NRC
- 30 assumes that, during this long-term storage timeframe, a DTS would need to be constructed
- and operated. In addition, the DTS and ISFSI facilities (including casks and concrete pads)
- would need to be replaced.

28

Environmental Impacts of At-Reactor Continued Storage of Spent Fuel

#### 4.15.2.1 Low-Level Radioactive Waste

1

- 2 Routine maintenance and monitoring of the ISFSI would continue to occur, which would
- 3 generate minimal amounts of LLW. The NRC anticipates no LLW would be generated by onsite
- 4 construction activities associated with the DTS.
- 5 During long-term storage, storage canisters will reach the end of their design life and require
- 6 replacement. The replacement process will involve the transfer of spent fuel assemblies to new
- 7 canisters and decontamination and disposal of the old canisters. The repackaging process is
- 8 expected to generate types of dry wastes similar to those described for normal operations (e.g.,
- 9 clothing and tools) and radioactively contaminated storage canisters that would be handled and
- 10 disposed of as LLW. Because storage canisters come into direct contact with spent fuel, it is
- 11 possible that the metal components could become contaminated or activated and require
- 12 disposal as LLW (EPRI 2010). In the Calvert Cliffs ISFSI renewal EA (NRC 2012a), the NRC
- estimated that less than 0.06 m³ (2 ft³) per canister of LLW would be generated during cask
- 14 loading and decontamination. The LLW would be processed by compaction.
- 15 All spent fuel repackaging would be performed in the DTS. The repackaging process consists
- 16 of removal of the spent fuel assemblies from the old canister and their placement into a new
- 17 canister. For example, in the Calvert Cliffs ISFSI renewal EA (NRC 2012a), the NRC estimated
- that less than 0.06 m<sup>3</sup> (2 ft<sup>3</sup>) per canister of LLW would be generated during cask loading and
- 19 decontamination, based on a horizontal storage module design such as that described in
- 20 Section 2.1.2.2. This LLW would consist of garments, tapes, and cloths, and would be
- 21 processed by compaction. In addition, the old canister would require disposal. Because
- 22 storage canisters come into direct contact with spent fuel for an extended period of time, it is
- 23 assumed that the dry storage canister and any internal components have become activated or
- 24 radioactively contaminated and require disposal as LLW (EPRI 2010). For example the
- 25 NUHOMS 32P–S100 dry storage canister licensed for use at the Calvert Cliffs ISFSI has a
- compacted nominal volume of 1.3 m<sup>3</sup> (46 ft<sup>3</sup>) (Transnuclear 2004) that must be managed and
- 27 disposed of as LLW. Repackaging and replacement of the 120 canisters at the Calvert Cliffs
- 28 ISFSI would generate approximately 163 m<sup>3</sup> (5,800 ft<sup>3</sup>)of compacted LLW.
- 29 In addition to repackaging the spent fuel during long-term storage, the ISFSI and DTS would
- 30 need to be replaced. For purposes of this analysis, because the activities associated with the
- 31 replacement and demolition of the ISFSI are similar to decommissioning activities, the impacts
- 32 from the replacement of casks and concrete pads are based on the decommissioning impacts
- 33 considered in the Calvert Cliffs ISFSI renewal EA, which are used as an example. A small
- 34 portion of the horizontal storage module could be expected to be contaminated, and it would
- 35 require disposal at a LLW facility. Affected soils would potentially have to be disposed of as
- 36 LLW. In the Calvert Cliffs ISFSI EA, the NRC determined that the impacts from waste
- 37 management during decommissioning would be SMALL (NRC 2012a). These impacts would be
- 38 similar for vertical storage designs, as described in Section 2.1.2.2. NRC previously determined

### Environmental Impacts of At-Reactor Continued Storage of Spent Fuel

- 1 that waste generated during reactor decommissioning would have a SMALL impact (NRC
- 2 2013a) and waste generated during ISFSI license renewal would also have a SMALL impact
- 3 (NRC 2012a). Because waste generated during the long-term storage timeframe would be less
- 4 than that generated during decommissioning, NRC expects that LLW generated during
- 5 replacement of an ISFSI and DTS would be minimal.
- 6 Because LLW would continue to be managed according to Federal regulations and the disposal
- 7 capacity for LLW is expected to be available when needed (see Section 1.8.3.), the NRC
- 8 determines the impacts from LLW management and disposal would be SMALL during long-term
- 9 storage.

#### 10 **4.15.2.2 Mixed Waste**

- 11 Routine maintenance and monitoring of the ISFSI would continue during long-term storage, and
- would generate minimal amounts of mixed waste. The repackaging of spent fuel, construction
- 13 and operation of a DTS, and the replacement of the ISFSIs and DTSs are not expected to
- 14 generate mixed waste. However, if mixed waste is generated, it would be a small fraction of
- that generated by an operating nuclear power plant and it would be managed according to
- 16 regulatory requirements.
- 17 Due to the type of activities occurring during long-term storage that are expected to generate
- 18 minimal to no mixed waste and because the quantity of mixed waste generated from the
- 19 operation and replacement of the ISFSIs and DTSs is expected to be a small fraction of that
- 20 generated during the licensed life of the reactor, the radiological and nonradiological
- 21 environmental impacts associated with the management and disposal of mixed waste are
- 22 expected to be SMALL during long-term storage.

## 23 4.15.2.3 Nonradioactive Waste

- 24 Routine maintenance and monitoring of the ISFSI would continue to generate minimal amounts
- 25 of nonradioactive waste. The construction and operation of a DTS would be expected to
- 26 generate nonradioactive waste like construction debris, packaging material, and worker trash.
- 27 Repackaging of the canisters could generate some amount of nonradioactive waste if the waste
- were never contaminated. Replacing the DTS and ISFSI facilities (including casks and storage
- 29 pads), would generate nonradioactive waste. The noncontaminated portions of the storage
- 30 modules, concrete pads, and DTS building would be demolished and disposed of as
- 31 construction debris in a landfill.
- 32 Similar to LLW estimates, the amount of nonradioactive waste generated from cask and facility
- 33 replacement is based on decommissioning estimates. However, specific quantities of
- 34 nonradioactive waste are difficult to estimate because the amount of waste will depend on
- 35 whether the materials were contaminated during storage.

Environmental Impacts of At-Reactor Continued Storage of Spent Fuel

- 1 Based on the NUHOMS cask design described in Section 2.1.2.2, a single storage module
- 2 volume is 82.4 m³ (2910 ft³) of concrete and steel. The amount of material would be similar for
- 3 vertical storage cask designs, as described in Section 2.1.2.2. Some portion of this volume
- 4 would likely be disposed of as LLW due to contamination, but the majority of the waste would be
- 5 disposed of as nonradioactive waste. A 1-m (3.3-ft) thick ISFSI pad capable of supporting
- 6 108 NUHOMS horizontal storage modules, based on the example facility described in
- 7 Section 2.1.2.2, would contain about 9,270 m<sup>3</sup> (327,370 ft<sup>3</sup>) of concrete that would need to be
- 8 demolished and disposed of as demolition debris. The amount of concrete would be similar for
- 9 vertical storage cask designs, as described in Section 2.1.2.2.
- 10 Routine maintenance, fuel repackaging, and construction and operation of the DTS and
- 11 replacement of the DTS and ISFSI are expected to generate nonradioactive waste that would
- be handled in accordance with regulatory requirements and disposed of at an appropriately
- 13 permitted disposal facility. Although a large amount of nonradioactive waste would be
- 14 generated by the removal of the storage modules and storage pads (approximately 18,200 m<sup>3</sup>
- 15 [642,700 ft<sup>3</sup>]), it would still be less than the amount of waste generated during decommissioning
- 16 (which NRC already determined would have a SMALL impact), and it would not likely have a
- 17 noticeable impact on local or regional landfill capacity and operations. Therefore, the NRC
- determines that the environmental impact from the management and disposal of nonradioactive
- 19 waste would also be SMALL during long-term storage.

## 20 4.15.3 Indefinite Storage

- 21 This section evaluates the potential environmental impacts from the management and disposal
- 22 of LLW, mixed waste, and nonradioactive waste from the indefinite at-reactor storage of spent
- 23 fuel. The waste-generating activities during this timeframe include the same activities discussed
- in for long-term storage but with the activities occurring every 100 years.

#### 25 4.15.3.1 Low-Level Radioactive Waste

- The activities associated with the management and disposal of LLW from indefinite at-reactor
- 27 storage of spent fuel would be similar to those described for long-term storage. As stated in
- Section 1.8.3, it is expected that sufficient LLW disposal capacity will be made available when
- 29 needed. Similar to long-term storage, the NRC concludes the management and disposal of
- 30 LLW could result in SMALL environmental impacts during indefinite storage of spent fuel.

### 31 4.15.3.2 Mixed Waste

- 32 The activities associated with managing and disposing of mixed waste from the indefinite
- 33 at-reactor storage of spent fuel after the licensed life for operations will be similar to those
- 34 discussed for long-term storage. Because of the relatively small quantity of mixed waste
- 35 generated from indefinite storage and licensee adherence to proper management and disposal

Environmental Impacts of At-Reactor Continued Storage of Spent Fuel

- 1 regulations, the NRC concludes that the indefinite management of mixed wastes resulting from
- 2 at-reactor storage of spent fuel would result in SMALL impacts.

### 3 4.15.3.3 Nonradioactive Waste

- 4 Although the activities associated with managing and disposing of nonradioactive waste from
- 5 indefinite at-reactor storage will be similar to those discussed for long-term storage, the amount
- 6 of nonradioactive waste being generated is difficult to accurately estimate over an indefinite
- 7 timeframe. Therefore, the NRC concludes the management and disposal of nonradioactive
- 8 waste could result in SMALL to MODERATE impacts on nonradioactive waste landfill capacity.

## 9 4.16 Transportation

- 10 This section describes potential transportation impacts caused by the continued at-reactor
- 11 storage of spent fuel in spent fuel pools and ISFSIs.
- 12 The potential impacts from transportation activities include fugitive dust emissions, increased
- traffic on local roads, worker and public exposure to radiation, and accident risks. The potential
- impacts from transportation of spent fuel to a repository or to an away-from-reactor storage
- 15 facility are not evaluated in this section. Activities and impacts associated with transportation of
- spent fuel to a repository would occur after continued storage and are addressed as cumulative
- impacts in Chapter 6. The transportation activities to move spent fuel to an away-from-reactor
- 18 ISFSI during continued storage are addressed in Chapter 5. Air emissions are evaluated in
- 19 Section 4.4. This transportation analysis provides a generic analyses that is further supported
- 20 by a survey of recent site-specific analyses that were completed by the NRC for new reactors.
- 21 This transportation analysis considers the impacts of transportation activities during continued
- storage on the affected environment beyond the site boundary. The environmental impacts
- 23 evaluated include the nonradiological impacts on regional traffic and accidents from worker
- 24 commuting, supply shipments, and waste shipments and the public and worker radiological
- 25 safety impacts from shipments of LLW generated by continued storage activities.

### 4.16.1 Short-Term Storage

26

- 27 Impacts on traffic from workers commuting to and from the power plant site during the short-
- 28 term storage timeframe depend on the size of the workforce, the capacity of the local road
- 29 network, traffic patterns, and the availability of alternate commuting routes to and from the
- 30 facility. While workforce levels are expected to vary among continued storage facilities
- 31 (including ISFSIs and spent fuel pools), the limited nature of storage operations relative to
- 32 power plant operations and the low reported and estimated storage workforce size indicate that
- 33 the workforce needed to support short-term storage would be much smaller than the power
- 34 plant workforce. For example, an operational full-time workforce of fewer than 20 workers has
- 35 been documented for wet storage (safe storage mode) at the GEH Morris ISFSI (NRC 2004b)

Draft NUREG–2157 4-62 September 2013

Environmental Impacts of At-Reactor Continued Storage of Spent Fuel

- and a 200-person workforce has been estimated for dry cask ISFSI fuel transfer and loading
- 2 operations at the Fort St. Vrain facility (NRC 1991b). For comparison, the operational workforce
- 3 at nuclear power plants ranges from 800 to 2,400 permanent personnel (NRC 2002b) with an
- 4 additional 1,000 or more temporary workers needed to support refueling operations (NRC
- 5 2011d). The environmental impact on traffic from renewal of operations of nuclear reactors was
- 6 evaluated generically in the License Renewal GEIS (NRC 2013a), which concluded the impacts
- 7 on traffic from commuting workers would be SMALL. Because at-reactor ISFSI and spent fuel
- 8 pool operations represent a small proportion of the operations at any reactor site, the NRC
- 9 concludes the traffic impacts of continuing the storage activities during the short-term timeframe
- 10 would continue to be a fraction of the small traffic impacts realized during the period of reactor
- 11 operations.
- 12 The operation of the at-reactor ISFSI and spent fuel pool would generate a small amount of
- 13 LLW (e.g., used personal protection equipment and wastes related to pool-to-cask transfer
- 14 activities) relative to power plant operations that would result in infrequent waste shipments to a
- 15 licensed disposal facility. The Atomic Energy Commission (AEC 1972) estimated the annual
- amount of LLW generated from a typical 1,100-MW(e) operating light water reactor was 108 m<sup>3</sup>
- 17 (3,800 ft<sup>3</sup>), resulting in as many as 70 shipments of waste per year, assuming 0.05 m<sup>3</sup> (1.8 ft<sup>3</sup>)
- 18 per drum and 30 drums per truck. More recent estimates of annual LLW generated by power
- 19 plants with higher power ratings are comparable (NRC 2011e) or as much as four times higher
- 20 (NRC 2011f) than the previously reported 108 m³ (3,800 ft³) value but would represent, on
- 21 average, less than one shipment per day. The small and infrequent number of shipments,
- 22 and compliance with NRC and U.S. Department of Transportation (DOT) packaging and
- 23 transportation regulations would limit potential worker and public radiological and
- 24 nonradiological impacts from these waste shipments. The radiological impacts on the public
- and workers of LLW shipments from a reactor have been previously evaluated by the NRC.
- 26 A generic impact determination in Table S-4 in 10 CFR 51.52 and supporting analysis (AEC
- 27 1972) conclude that the environmental impacts of the transportation of fuel and waste to and
- 28 from a light water reactor under normal operations of transport and from accidents during
- 29 transport would be SMALL. Subsequent analysis of LLW transportation impacts in Final
- 30 Environmental Statement on Transportation of Radioactive Material by Air and Other Modes
- 31 (NRC 1977) concluded transportation impacts are small. Additional site-specific analyses of
- 32 transportation impacts for power plants that did not meet the conditions of 10 CFR 51.52 also
- concluded the transportation radiological impacts would be SMALL (NRC 2006b, c; 2008b;
- 34 2011a,d–f; 2013a). Because LLW waste-generating activities for storage would be a fraction of
- 35 total power plant LLW-generating activities, the short-term storage LLW waste shipments would
- 36 also result in a small fraction of the low level of impacts realized for waste shipment during the
- 37 period of reactor operations.
- 38 Based on the preceding analysis that describes the low volume of traffic and shipping activities
- associated with the continued storage of spent fuel in at-reactor ISFSIs and spent fuel pools, the

Environmental Impacts of At-Reactor Continued Storage of Spent Fuel

- 1 NRC concludes the impacts on traffic and public and worker radiological and nonradiological
- 2 safety from transportation activities would be SMALL during the short-term storage timeframe.

## 3 4.16.2 Long-Term Storage

- 4 As discussed in Section 1.8, the NRC assumes that the spent fuel would need to be repackaged
- 5 during this timeframe, and that the ISFSI would be replaced. To facilitate the repackaging of the
- 6 spent fuel, the NRC assumes that a DTS would be constructed.
- 7 The construction of a DTS would require a small temporary workforce relative to the power plant
- 8 workforce. Because a DTS has not been constructed at any power plant site and construction
- 9 information is limited, the NRC considered a previously reviewed proposal to construct a spent
- 10 fuel transfer facility at the Idaho National Laboratory (NRC 2004a) that estimated a construction
- workforce of 250 workers for 2 years. Because the proposed Idaho transfer facility is larger
- 12 (3.2 ha [8.0 ac] (NRC 2004a) than the assumed DTS (0.04 ha [0.1 ac], Section 2.2.2.1), the
- 13 Idaho facility bounds the impacts of constructing a DTS. For comparison, the operational
- workforce at nuclear power plants ranges from 800 to 2,400 permanent personnel (NRC 2002b)
- with an additional 1,000 or more temporary workers needed to support refueling operations
- 16 (NRC 2011d). Based on this information, the NRC concludes that worker commuting traffic
- 17 impacts associated with construction of a DTS during the long-term storage timeframe would be
- a small fraction of the power plant operations traffic impacts (described in Section 4.16.1 as
- 19 small) and therefore the DTS construction traffic would also be small. Operation of the DTS
- 20 would involve fewer workers than the construction workforce and therefore the commuting traffic
- 21 impacts during the DTS operations period would also be minor. The remainder of activities
- 22 during the long-term storage timeframe would be similar to activities and impacts, as evaluated
- 23 in Section 4.16.1 (i.e., workers commuting and a small number of LLW shipments), and
- therefore transportation impacts would continue to be small.
- 25 The operation of the DTS would involve shipment of materials and generate a small amount of
- 26 LLW (e.g., used canisters, decontamination swabs, air filters, and used personal protection
- 27 equipment) (DOE 1996) that would result in infrequent waste shipments to a licensed disposal
- 28 facility. Supply and waste shipments would be infrequent because transfer activities would
- 29 occur over a long period of time. The small and infrequent number of LLW shipments and
- 30 compliance with NRC and DOT packaging and transportation regulations would limit potential
- 31 worker and public radiological and nonradiological impacts from waste shipments.
- 32 Continued repackaging activities and the replacement of the ISFSIs and DTSs would generate
- 33 additional LLW and nonradiological waste that would need to be shipped offsite for disposal.
- 34 Section 4.15.2.1 provides an example estimate of 163 m<sup>3</sup> (5,800 ft<sup>3</sup>) of compacted LLW from the
- 35 repackaging of all 120 canisters at a proposed ISFSI. Because repackaging would occur as
- 36 needed during the long-term storage timeframe, the LLW shipments would occur infrequently.
- 37 Repackaging and replacement would generate about 18,200 m³ (642,000 ft³) of nonhazardous

Draft NUREG–2157 4-64 September 2013

Environmental Impacts of At-Reactor Continued Storage of Spent Fuel

- 1 waste (Section 4.15.3). Assuming the nonhazardous waste from replacement is shipped in roll-
- 2 off containers with a capacity of 15 m<sup>3</sup> (20 yd<sup>3</sup>), the total number of truck shipments estimated is
- 3 1189. If replacement were phased over a 5-year period, and shipping occurred 5 days per
- 4 week, less than one shipment per day would be needed. The activities would not significantly
- 5 increase the magnitude of traffic generated by continued storage occurring each year.
- 6 The remainder of activities during the long-term storage timeframe would be similar to the
- 7 activities and impacts evaluated in Section 4.16.1 (i.e., workers commuting and a small number
- 8 of LLW shipments).
- 9 Due to the small workforce requirements for continued storage and aging management activities
- 10 (relative to the power plant workforce) and the low frequency of supply shipments and
- 11 shipments of LLW from DTS and ISFSI operations and replacement activities, the NRC
- 12 concludes that impacts on traffic and public and worker radiological and nonradiological safety
- during the long-term storage timeframe would each be SMALL.

#### 14 **4.16.3** Indefinite Storage

- 15 Assuming no repository becomes available, spent fuel would be stored indefinitely in at-reactor
- 16 ISFSIs. Annual transportation activities and associated environmental impacts would be similar
- 17 to those analyzed for long-term storage operations and DTS construction and operations in
- 18 Section 4.16.2, including continued aging management, repackaging, and replacement
- 19 activities. In addition, because the impact analysis pertains to continued storage, the maximum
- 20 inventory of spent fuel in storage at any reactor site would be the same as that evaluated in
- 21 Section 4.16.1.

27

- 22 Because the NRC concluded in Section 4.16.2 that transportation impacts for continued storage
- 23 and aging management activities would be SMALL, and no significant changes to the annual
- 24 magnitude of traffic or waste shipments were identified in the preceding analysis of
- 25 transportation activities assuming indefinite at-reactor storage, the NRC concludes that the
- transportation impacts during the indefinite storage timeframe would continue to be SMALL.

### 4.17 Public and Occupational Health

- 28 This section describes potential impacts on public and occupational health caused by the
- 29 continued storage of spent fuel in spent fuel pools and at-reactor ISFSIs.
- 30 For the purposes of assessing radiological impacts, impacts are considered to be SMALL if
- 31 releases and doses do not exceed dose standards in the NRC's regulations. This definition of
- 32 SMALL applies to occupational doses as well as to doses to individual members of the public.
- Transportation-related public and occupational health impacts are addressed in Section 4.16.

Environmental Impacts of At-Reactor Continued Storage of Spent Fuel

### 4.17.1 Short-Term Storage

1

- 2 Continued storage of spent fuel in spent fuel pools and ISFSIs is expected to continue in the
- 3 same manner as during the licensed life for operation of a reactor. The License Renewal GEIS
- 4 (NRC 2013a) describes a number of specific activities related to continued normal plant
- 5 operations that result in impacts on public and occupational health. These include normal plant
- 6 operation for power generation, the storage of spent fuel in fuel pools and ISFSIs, normal
- 7 refueling, and other outages that include steam generator replacements. Overall, data and
- 8 analyses presented in the License Renewal GEIS (NRC 2013a) provide ample evidence that
- 9 public and occupational doses at all commercial power plants are far below the dose limits in
- 10 CFR Part 20 and that the continuing efforts to maintain doses at as low as reasonably
- 11 achievable levels have been successful. Therefore, because continued storage represents a
- 12 fraction of the activities occurring during reactor operations, NRC expects that the public and
- occupational doses would continue to remain below the regulatory dose limits.
- 14 Spent fuel pool leaks can result in environmental impacts. As discussed in Appendix E, in the
- event that a leak from a spent fuel pool goes undetected and the resulting groundwater plume
- reaches the offsite environment, it is possible that the leak could be of sufficient magnitude and
- 17 duration to contaminate a groundwater source above a regulatory limit (i.e., a maximum
- 18 contaminant level [MCL] for one or more radionuclides). As a result, the NRC acknowledges
- 19 that the radiological impacts on groundwater quality resulting from a spent fuel pool leak during
- 20 short-term timeframe could potentially be SMALL to MODERATE. As discussed in Appendix E,
- 21 factors such as spent fuel pool design (stainless-steel liners and leakage-collection systems)
- and operational controls (monitoring and surveillance of spent fuel pool water levels), onsite and
- offsite ground water monitoring, make it unlikely that a leak of sufficient quantity and duration
- could occur without detection. Additionally, should a spent fuel pool leak occur, the hydrologic
- 25 characteristics typical at spent fuel pool locations make it improbable that water leaked from the
- spent fuel pool would migrate offsite. Therefore, based on the low probability of a leak affecting
- 27 offsite groundwater sources, NRC concludes that impacts on public health resulting from a
- spent fuel pool leak during short-term timeframe would be SMALL.
- 29 The data presented in NUREG-0713, "Occupational Radiation Exposure at Commercial Nuclear
- 30 Power Reactors and Other Facilities 2010" (NRC 2012b), as well as a number of ISFSI license
- 31 renewal EAs (e.g., the Surry ISFSI [NRC 2005c] and Calvert Cliffs ISFSI [NRC 2012a]), provide
- 32 ample evidence that the public and occupational radiological health impacts from the continued
- 33 storage of spent fuel are a small fraction of the doses and impacts presented in the License
- 34 Renewal GEIS (NRC 2013a) that include reactor operations. For example, NUREG-0713
- 35 (NRC 2012b) provides occupational exposure reporting from facilities that no longer have
- operating reactors, such as the Big Rock Point and Trojan ISFSIs. Both of these facilities had
- 37 no measurable occupational exposure in the 2010 reporting period. The GEH Morris facility is a
- 38 spent-fuel-pool-only ISFSI and has never had an operating reactor onsite. Its 2010 annual

Draft NUREG–2157 4-66 September 2013

Environmental Impacts of At-Reactor Continued Storage of Spent Fuel

- 1 report indicates an average measured total effective dose equivalent of 0.34 mSv (34 mrem) in
- 2 relation to the 10 CFR Part 20 occupational dose limit of 50 mSv (5,000 mrem).
- 3 The analyses presented in the License Renewal GEIS (NRC 2013a) and a number of ISFSI
- 4 license renewal EAs (e.g., the Surry ISFSI [NRC 2005c] and Calvert Cliffs ISFSI [NRC 2012a])
- 5 provide evidence that annual public and occupational doses would be maintained below the
- 6 annual dose limits established by 10 CFR Part 72 for the public and 10 CFR Part 20 for
- 7 occupational personnel. In addition, a licensed storage facility would be required to maintain an
- 8 as low as reasonably achievable program, which would likely result in doses lower than those
- 9 described in the License Renewal GEIS (NRC 2013a).
- 10 Nonradiological risks to occupational health and safety would include exposure to industrial
- 11 hazards and hazardous materials. Industrial hazards are those typical of other industrial facility
- 12 construction and operating hazards and include exposure to chemicals and accidents ranging
- 13 from minor cuts to industrial machinery accidents. Preventative maintenance activities are
- 14 conducted in accordance with Occupational Safety and Health Administration requirements and
- 15 are infrequent and minor. Therefore, nonradiological occupational health impacts are
- 16 considered to be minimal.
- 17 The NRC concludes that the impacts on public and occupational health due to continued
- storage of spent fuel would be SMALL during the short-term storage timeframe.

#### 19 **4.17.2 Long-Term Storage**

- 20 In addition to the impacts considered above for short-term continued storage in an ISFSI, the
- 21 NRC assumes that a DTS is constructed during the long-term storage timeframe. Risks to
- 22 occupational health and safety during construction of the DTS would include exposure to
- 23 industrial hazards, hazardous materials, and radioactive materials. Industrial hazards are those
- 24 typical of other industrial facility construction and operating hazards, and include exposure to
- 25 chemicals and accidents ranging from minor cuts to industrial machinery accidents. Because
- 26 construction activities are conducted in accordance with Occupational Safety and Health
- 27 Administration requirements, nonradiological occupational health impacts are considered to be
- 28 minor.
- 29 Once constructed, operation of the DTS would be very similar to the operations conducted at
- 30 current reactor plant sites with licensed ISFSIs where spent fuel is loaded into dry storage cask
- 31 systems and placed on an ISFSI pad. Analyses of ISFSI operations have been conducted in
- 32 numerous EAs such as the Calvert Cliffs (NRC 2012a) and Oconee Nuclear Station (NRC
- 33 2009b) ISFSI renewals. These analyses and REMP reports provide ample evidence that public
- 34 and occupational doses are being maintained well below the dose limits established by 10 CFR
- 35 Part 72 for the public and 10 CFR Part 20 for occupational personnel. In addition, all NRC-

Environmental Impacts of At-Reactor Continued Storage of Spent Fuel

- 1 licensed facilities are also required to operate using an
- 2 as low as reasonably achievable program to ensure
- 3 radiation doses are maintained as low as is reasonably
- 4 achievable.

8

32

- 5 Based on the reasons provided above, the NRC
- 6 concludes that the impacts on public and occupational
- 7 health during long-term storage would be SMALL.

#### 4.17.3 Indefinite Storage

- 9 The public and occupational health impacts of
- 10 continuing to store spent fuel without a repository would
- 11 be similar to those described for long-term storage. The
- 12 activities and associated human health impacts would
- 13 remain the same. The main difference is that these
- 14 activities would occur repeatedly.
- 15 The no repository scenario was analyzed in detail in the
- 16 Yucca Mountain final EIS (FEIS) (DOE 2002) as the
- 17 no-action alternative. The Yucca Mountain FEIS
- analyses looked at the short- and long-term impacts of continued storage of spent fuel and high-
- 19 level radioactive waste at 72 commercial and 5 U.S. Department of Energy (DOE) sites for
- 20 10,000 years. The Yucca Mountain FEIS, in the analysis of the no-action alternative, assumes
- 21 all commercial spent nuclear fuel would eventually be stored in dry configurations in ISFSIs at
- 22 the existing locations. Detailed analyses were provided to demonstrate the expectation that
- 23 maintenance, repairs, repackaging, operation, and construction at the storage facilities would be
- 24 conducted in accordance with the requirements of the Occupational Safety and Health
- Administration and 10 CFR Parts 20 and 72, as discussed in the sections above. In addition,
- 26 administrative controls and design features would minimize worker nonradioactive and
- 27 radioactive exposures. The Yucca Mountain FEIS analyses and the discussion provided in
- 28 Section 4.17.2 support the conclusion that public and occupational radiological health impacts
- could be maintained within the public and occupational dose limits of 10 CFR Parts 72 and 20.
- 30 Therefore, the NRC concludes that the impacts on public and occupational health due to the
- 31 indefinite storage of spent fuel in at-reactor ISFSIs would be SMALL.

### 4.18 Environmental Impacts of Postulated Accidents

- 33 This section describes the environmental impacts of postulated accidents involving the
- 34 continued storage of spent fuel.

Design Basis Events, Design Basis Accidents, and Severe Accidents

Design basis events are conditions of normal operation, design basis accidents, external events, and natural phenomena, for which the plant must be designed to ensure the capability to prevent or mitigate the consequences of accidents that could results in potential offsite exposures (NRC 2007b).

**Design basis accidents** are postulated accidents that are used to set design criteria and limits for the design and sizing of safety-related systems and components (NRC 2007b).

**Severe accidents**, or beyond-design-basis accidents, are accidents that may challenge safety systems at a level much higher than expected.

- 1 During continued storage, numerous features combine to reduce the risk associated with
- 2 accidents involving spent fuel storage in spent fuel pools and ISFSIs. Safety features in the
- 3 design, construction, and operation of nuclear power plants and ISFSIs, which are the first line
- 4 of defense, are intended to prevent the release of radioactive materials. Additional measures
- 5 are designed to mitigate the consequences of failures in the first line of defense. These include
- 6 the NRC's reactor site criteria in 10 CFR Part 100, "Reactor Site Criteria," that require the site to
- 7 have certain characteristics that reduce the risk to the public and the potential impacts of an
- 8 accident, and emergency preparedness plans and protective action measures for the site and
- 9 environs. All these safety features, measures, and plans make up the defense-in-depth
- 10 philosophy used by the NRC to protect the health and safety of the public and the environment
- 11 (NRC 2011c).
- 12 Consistent with the defense-in-depth philosophy, this section describes design basis events for
- which the strategy is to prevent or mitigate the consequences of accidents that could result in
- potential offsite doses. For some design basis events, such as tornadoes, this section
- 15 describes how the storage facility is designed and built to withstand the event without loss of
- 16 systems, structures, and components necessary to ensure public health and safety. In these
- 17 cases, the environmental impacts are small because no release of radioactive material would
- 18 occur. Other design basis events, such as spent fuel handling accidents, are design basis
- 19 accidents that licensees must assume could occur. In these cases, licensees must show how
- 20 engineered safety features in the facility mitigate a postulated release of radioactive material.
- 21 The environmental impacts of design basis accidents are small because all licensees must
- 22 maintain engineered safety features that ensure that the NRC dose limits for these accidents
- are met. The basis for impact determinations for design basis events (i.e., whether the accident
- 24 is prevented or mitigated) is described for each type of design basis event presented in this
- 25 section.
- 26 Regulations governing accidents that must be addressed by nuclear power facilities, both
- operating and shutdown, are found in 10 CFR Parts 50, 52, and 100. The environmental
- 28 impacts of design basis events, including those associated with the spent fuel pool, are
- 29 evaluated during the initial licensing process. The ability of the plant to withstand these
- 30 accidents is demonstrated to be acceptable before issuance of the operating license. The
- 31 results of these evaluations are found in license documentation, such as the NRC's safety
- 32 evaluation report, the final environmental impact statement, and in the licensee's Final Safety
- 33 Analysis Report (FSAR) or equivalent. The licensee is required to maintain the acceptable
- design and performance criteria throughout the life of the plant, including continued storage
- 35 (NRC 2002b).
- 36 The consequences of a severe (or beyond-design-basis) accident, if one occurs, would be
- 37 significant and destabilizing. The impact determinations for these accidents, however, are
- 38 made with consideration of the low probability of these events. The environmental impact

Environmental Impacts of At-Reactor Continued Storage of Spent Fuel

- 1 determination with respect to severe accidents, therefore, is based on the risk, which the NRC
- 2 defines as the product of the probability and the consequences of an accident. This means that
- 3 a high-consequence low-probability event, like a severe accident, could still result in a small
- 4 impact determination, if the risk is sufficiently low.
- 5 This section of the draft GEIS follows a different format than the rest of the document. Because
- 6 the accident risks for spent fuel pool storage only apply during the short-term timeframe and the
- 7 accident risks for dry cask storage are substantially the same across the three timeframes, the
- 8 draft GEIS presents the various accident types only once. The three storage timeframes (short-
- 9 term, long-term, and indefinite, as described in Chapter 1) apply as follows:
- During short-term storage, both design basis and severe accidents are postulated for spent
   fuel stored in the onsite spent fuel pool and at-reactor ISFSI.
- For long-term and indefinite storage, the NRC assumes that the spent fuel is moved from the spent fuel pool to an at-reactor ISFSI. Therefore, only accidents involving an at-reactor ISFSI are possible during the long-term and indefinite storage timeframes.

#### 15 **4.18.1 Design Basis Events**

- During the continued storage of spent fuel, licensees maintain systems, structures, and
- 17 components that ensure public health and safety. The hazards that are considered in the
- design and operation of storage facilities include failure of facility systems, structures, and
- 19 components; man-made hazards, such as nearby military, industrial, and transportation
- facilities; and natural phenomena, such as earthquakes and floods.

#### 21 4.18.1.1 Design Basis Events in Spent Fuel Pools

- A number of postulated design basis events are considered in the design of spent fuel pools.
- 23 Design features of spent fuel pools ensure prevention of inadvertent criticality and also ensure
- that the pool is designed to withstand hazards that could result in a significant loss of water.
- 25 This section provides brief summaries of accidents involving spent fuel storage operations
- 26 during the short-term storage timeframe.

#### 27 Criticality Accidents

- 28 The presence of fissile nuclides in spent fuel means that controls must be in place to prevent
- inadvertent nuclear chain reaction, or criticality, while spent fuel is in storage. NRC regulations
- 30 in 10 CFR 50.68, "Criticality Accident Requirements," and General Design Criterion 62,
- 31 "Prevention of Criticality in Fuel Storage and Handling," of Appendix A, "General Design Criteria
- 32 for Nuclear Power Plants," to 10 CFR Part 50 require that subcriticality in spent fuel pools be
- 33 maintained. To comply with these requirements, licensees design and implement controls
- 34 based on spent fuel pool nuclear criticality safety analyses. These controls include the use of

#### Environmental Impacts of At-Reactor Continued Storage of Spent Fuel

- 1 neutron-absorbing material in spent fuel pool storage racks. The neutron-absorbing material's
- 2 physical properties, including its dimensions and boron-10 areal density, help maintain
- 3 subcriticality. The nuclear criticality safety analyses are usually documented in the licensee's
- 4 FSAR and are the basis for demonstrating compliance with plant technical specifications, NRC
- 5 regulations, and demonstrating adequate subcriticality for both normal operating conditions and
- 6 design basis accidents.
- 7 Many licensees use integrated defense-in-depth design features to reduce the chance of a
- 8 criticality accident if the neutron-absorbing material degrades. For example, some PWRs have
- 9 received approval to take credit for the soluble boron in the spent fuel pool.
- 10 Licensees are required to demonstrate that some margin to criticality is maintained for a variety
- of abnormal conditions, including fuel-handling accidents involving a dropped fuel assembly.
- 12 The environmental impacts are small, therefore, because criticality accidents in spent fuel pools
- 13 are prevented.

#### 14 Nearby Military, Industrial, and Transportation Facilities

- 15 Nuclear power plant licensees are required to assess hazards from nearby military, industrial,
- and transportation facilities to ensure that potential hazards in the site vicinity have been
- 17 considered in the plant's design bases. If hazards are identified, such as overpressure from
- 18 explosions from nearby industrial facilities, licensees are required to show that the probability is
- 19 sufficiently low (an order of magnitude of 10<sup>-7</sup>/yr or less) or that radiological dose criteria in
- 20 10 CFR 50.34(a)(1) are met. Since either the probability or the consequences must be
- 21 acceptably small, the environmental risk of spent fuel pool releases caused by hazards from
- 22 nearby military, industrial, and transportation facilities is small.

#### 23 Postulated Fuel Assembly or Cask Drop

- 24 In accordance with NRC regulations in 10 CFR 50.34 and 52.79, a licensee must show that a
- 25 plant site and mitigating engineered safety features are acceptable with respect to the
- 26 consequences of postulated spent fuel cask drop accidents. Improper operation of the handling
- 27 equipment (e.g., cranes), poor rigging practices, and equipment failures can lead to a drop of a
- 28 cask or a fuel assembly into a spent fuel pool. Generally, the handling equipment is designed
- 29 and constructed in accordance with the ASME NOG-1 Standard (ASME 2010) to be certified as
- 30 single-failure-proof (any single failure will not drop the load).
- 31 A heavy load (e.g., cask) drop into the pool or onto the pool wall can affect the structural
- 32 integrity of the fuel pool. An unlikely drop of a fuel assembly may cause mechanical damage to
- 33 the fuel. Because a relatively small amount of mechanical damage to the fuel could cause
- 34 significant radiation doses to facility personnel and releases to the environment, the spent fuel
- 35 pool facility has radiation monitors and also provides confinement of radioactive material

#### Environmental Impacts of At-Reactor Continued Storage of Spent Fuel

- 1 released from damaged fuel. The spent fuel pool facility is a controlled leakage building with a
- 2 safety-grade filtration system in its ventilation system. This filtration system provides the
- 3 necessary confinement to limit offsite dose consequences (NRC 2001).
- 4 The licensee provides the necessary plant description and analyses in its FSAR to demonstrate
- 5 the safety of the spent fuel pool during the initial license application of the reactor to the NRC.
- 6 The licensee also revises the plant description and accident analyses in the FSAR, as needed.
- 7 As part of its continuing regulatory oversight of the plant, the NRC reviews the plant description
- 8 and accident analyses during the initial licensing proceedings, as well as any subsequent
- 9 revision to the FSAR.
- 10 In general, the NRC's accident dose review criterion for fuel-handling accidents at most plants,
- 11 including cask drops, is 6.25 rem total effective dose equivalent (NRC 2000). This dose
- 12 criterion must be met regardless of the probability of the event.
- 13 Since the postulated fuel assembly or cask drop is among the design basis accidents analyzed
- by licensees, and licensees must show that radiation dose limits in 10 CFR 50.34(a)(1) will be
- met, the environmental consequences associated with this type of design basis accident during
- 16 continued storage would be small.

#### Natural Phenomena Hazards

17

- Appendix A, "General Design Criteria for Nuclear Power Plants," to 10 CFR Part 50 requires
- that structures, systems, and components that are important to safety be designed to withstand
- the effects of natural phenomena, such as earthquakes, tornadoes, hurricanes, floods, tsunamis
- 21 and seiches, without loss of capability to perform their safety functions. General Design
- 22 Criterion 2 (of Appendix A, "General Design Criteria for Nuclear Power Plants," to 10 CFR
- 23 Part 50) also requires that the design bases for these structures, systems, and components
- 24 reflect (1) appropriate consideration of the most severe of the natural phenomena that have
- been historically reported for the site and surrounding area, with sufficient margin for the limited
- accuracy, quantity, and period of time in which the historical data have been accumulated;
- 27 (2) appropriate combinations of the effects of normal and accident conditions with the effects of
- the natural phenomena; and (3) the importance of the safety functions to be performed.
- 29 General Design Criterion 4, "Environmental and Dynamic Effects Design Bases," also applies to
- 30 spent fuel pool design as it relates to information on tornadoes that could generate missiles.
- 31 NRC siting regulations in 10 CFR Part 100, "Reactor Site Criteria," also require applicants to
- 32 consider, among other things, physical characteristics of sites that are necessary for safety
- analysis or that may have an impact upon plant design (such as maximum probable wind speed
- 34 and precipitation). Licensees and applicants are required to identify and characterize the
- 35 physical characteristics of the site, so that they may be taken into consideration when

Draft NUREG-2157 4-72 September 2013

Environmental Impacts of At-Reactor Continued Storage of Spent Fuel

- 1 determining the acceptability of the site. Appendix A of 10 CFR Part 100, "Seismic and
- 2 Geologic Siting Criteria for Nuclear Power Plants," describes the nature of investigations
- 3 required to obtain the geologic and seismic data necessary to determine site suitability and to
- 4 provide reasonable assurance that a nuclear power plant can be constructed and operated at a
- 5 proposed site without undue risk to the health and safety of the public. Appendix A describes
- 6 the procedures for determining the quantitative vibratory ground motion design basis at a site
- 7 due to earthquakes and describes information needed to determine whether and to what extent
- 8 a nuclear power plant needs to be designed to withstand the effects of surface faulting.
- 9 Each applicant for a construction permit for a power plant is required to investigate the site for
- all seismic and geological factors that may affect the design and operation of the plant to
- provide reasonable assurance that the plant can be constructed and operated without undue
- 12 risk to health and safety of the public. These siting criteria also provide reasonable assurance
- that the spent fuel pool can be operated safely during the short-term storage timeframe.

#### 14 Earthquakes

- 15 The NRC requires licensees to design, operate, and maintain safety-significant structures,
- 16 systems, and components, including spent fuel pools, to withstand the effects of earthquakes
- and to maintain the capability to perform their intended safety functions. The agency ensures
- these requirements are satisfied through the licensing, reactor oversight, and enforcement
- 19 processes (NRC 2011g). In 2005, the NRC began to assess the safety implications of
- 20 increased nuclear power plant earthquake hazards identified for the central and eastern
- 21 United States. The NRC identified the issue as Generic Issue 199 (GI-199) and completed a
- 22 limited scope screening analysis in December 2007, which culminated in the issuance of a
- 23 safety/risk assessment in August 2010 (NRC 2010). In the 2010 assessment, the NRC chose
- 24 seismic core damage frequency as the appropriate risk metric to changes in the seismic hazard.
- 25 For each power plant, the NRC estimated the change in seismic core damage frequency as a
- 26 result of the updated seismic hazard. This analysis confirmed that operating nuclear power
- 27 plants remain safe with no need for immediate action. The NRC took regulatory action after the
- 28 March 2011 earthquake and tsunami in Japan. In March 2012, the NRC issued a request for
- 29 information to all U.S. nuclear power plants asking licensees to (1) conduct walkdowns of their
- 30 plants, including the spent fuel pools, to identify and address plant-specific vulnerabilities
- 31 (through their corrective action programs) and verify the adequacies of monitoring and
- 32 maintenance procedures; and (2) re-evaluate the seismic hazards at the plants against present-
- 33 day NRC requirements and guidance. These assessments may make use of new consensus
- 34 seismic hazard estimates for the power plants in the central and eastern United States
- developed by the DOE, EPRI, and NRC (NRC 2012c). The NRC has issued guidance to
- 36 complete these walkdowns and reevaluations and will take additional regulatory action, as
- 37 necessary, in response to the findings.

Environmental Impacts of At-Reactor Continued Storage of Spent Fuel

1 Flo	ods
-------	-----

- 2 As with earthquakes and other natural phenomena, the NRC requires licensees to design,
- 3 operate, and maintain safety-significant structures, systems, and components, including the
- 4 spent fuel pool, to withstand the effects of floods and to maintain the capability to perform their
- 5 intended safety functions. The analysis to meet this requirement involves estimating a design
- 6 basis flood, which is defined as a flood caused by one or an appropriate combination of several
- 7 hydrometeorological, geoseimic, or structural-failure phenomena, which results in the most
- 8 severe hazards to safety-significant structures, systems, and components (NRC 1977; Prasad
- 9 et al. 2011). Based in part on the plant physical siting location and characteristics, the design
- 10 basis flood can include flooding on the site caused by local intense precipitation or local
- 11 probable maximum precipitation, stream flooding, storm surges, seiches, tsunamis, seismically
- induced dam failures or breaches, flooding caused by landslides, the effects of ice formation in
- waterbodies, or some combination of these phenomena (NRC 2013a).
- 14 All safety-significant structures, systems, and components are required to be protected against
- 15 the design basis flood by siting them above the highest flood water-surface elevation or
- 16 providing adequate flooding protection. The NRC requires that this protection be achieved by
- using a dry site concept, external barriers, or incorporated barriers (NRC 1976). The dry site
- 18 concept involves constructing the nuclear power plant above the design basis flood water-
- 19 surface elevation using either the natural terrain or engineered fill. External barriers are
- 20 engineered solutions that can include levees, seawalls or floodwalls, bulkheads, revetments, or
- 21 breakwaters. Incorporated barriers are also engineered solutions that involve specially
- 22 designed walls or penetration closures.
- 23 Given these physical siting and engineered factors, the environmental risk of spent fuel pool
- releases caused by design basis floods is small.
- 25 The NRC also took regulatory action after the March 2011 earthquake and tsunami at the
- 26 Fukushima Dai-ichi nuclear power plant. In March 2012, the NRC (NRC 2012d) issued a
- 27 request for information to all U.S. nuclear power plants asking licensees to (1) conduct plant
- 28 walkdowns (visual inspections) to identify and address plant-specific vulnerabilities (through
- 29 their corrective action programs) and verify the adequacies of monitoring and maintenance
- 30 procedures; and (2) reevaluate the flooding hazards at the plants against present-day NRC
- 31 requirements and guidance to ensure that the plant is designed, operated, and maintained in
- 32 such a manner that safety-significant structures, systems, and components, including the spent
- fuel pool, are able to withstand the effects of floods. The NRC has issued guidance to complete
- 34 these walkdowns and reevaluations and will take additional regulatory action, as necessary, in
- response to the findings. The information collected in response to the request for information
- 36 will also be applicable to resolution of GI–204, "Flooding of Nuclear Power Plant Sites Following
- 37 Upstream Dam Failures" (NRC 2013c).

Draft NUREG–2157 4-74 September 2013

Environmental Impacts of At-Reactor Continued Storage of Spent Fuel

#### 1 High Winds (Tornadoes and Hurricanes)

- 2 The NRC requires licensees to consider both sustained straight winds, such as those caused
- 3 by hurricanes, and brief high rotational and translational winds that are caused by tornadoes
- 4 in the design of safety-related structures. Because tornado wind speeds are generally higher
- 5 than hurricane wind speeds, tornado winds tend to be the limiting consideration in design.
- 6 The NRC's definition of a design basis tornado, originally published in 1974 in Regulatory
- 7 Guide 1.76, describes design basis tornado characterístics in each of three regions of the
- 8 United States (NRC 1974). The design basis tornado characteristics east of the eastern
- 9 foothills of the Rocky Mountains included a maximum wind speed of 580 km/hr (360 mph). The
- 10 Pacific coastal region and Rocky Mountain region had design basis tornado characteristics that
- include a maximum wind speed of 480 km/hr (300 mph) and 390 km/hr (240 mph), respectively.
- 12 Operating nuclear power plants in these regions that meet this guidance are designed to
- 13 withstand these wind speeds. By comparison, few hurricanes have achieved wind speeds of
- 14 310 km/hr (190 mph) (Bender et al. 2010).
- 15 In 2007, the NRC updated its design basis tornado definition such that a maximum wind speed
- of 370 km/hr (230 mph) is appropriate for tornadoes for the central portion of the United States;
- 17 a maximum wind speed of 320 km/hr (200 mph) is appropriate for a large region of the United
- 18 States along the east coast, the northern border, and western Great Plains; and a maximum
- wind speed of 260 km/hr (160 mph) is appropriate for the western United States (NRC 2007c).
- 20 Because design basis tornado windspeeds were decreased as a result of the analysis
- 21 performed to update Regulatory Guide 1.76, it was no longer clear that the revised tornado
- 22 design-basis windspeeds would bound design basis hurricane windspeeds in all areas of the
- 23 United States. As a result, in 2011 the NRC published new guidance for design basis hurricane
- 24 and hurricane missiles for nuclear power plants (NRC 2011h). This guidance describes
- windspeeds and other hurricane characteristics acceptable to the staff for defining a design
- 26 basis hurricane for new nuclear power plants. For example, under this new guidance, which
- would apply to new reactors, design basis 3-second gust windspeeds along the eastern Florida
- 28 coast range from 370 km/hr (230 mph) to 470 km/hr (290 mph).
- 29 Given the required design bases for nuclear power plants, including spent fuel pool structures,
- 30 severe winds are necessary to cause damage to a PWR or a BWR spent fuel pool. Generally,
- 31 the safety-related structures of spent fuel pool facility (e.g., pool wall) are designed to withstand
- 32 the design basis wind and missiles; however, the facility superstructure and other systems may
- 33 not be classified as safety-related and may sustain some damage from wind and wind-
- 34 generated missiles. In 2001, the NRC estimated the annual frequency of catastrophic pool
- 35 failure from an impact of a tornado-generated missile given a strike of a tornado having at least
- 36 F4 intensity to be less than 10<sup>-9</sup> (NRC 2001). The extremely low probability of tornado-induced
- 37 accidents ensures that the environmental risk of spent fuel pool releases caused by design
- 38 basis high winds is small.

Environmental Impacts of At-Reactor Continued Storage of Spent Fuel

#### Climate Change

1

- 2 As described above, NRC regulations in 10 CFR Parts 50, 52, and 100 require that spent fuel
- 3 pools be designed to withstand the effects of natural phenomena. Climate change can
- 4 influence the frequency and intensity of some natural phenomena. This section of the draft
- 5 GEIS addresses the environmental impacts from climate change on the continued storage of
- 6 spent fuel in spent fuel pools. The NRC acknowledges that climate change may have impacts
- 7 across a wide variety of resource areas including air, water, ecological, and human health. The
- 8 U.S. Global Change Research Program describes these potential impacts in the report Global
- 9 Climate Change Impacts in the United States (GCRP 2009). However, in this draft GEIS, the
- 10 discussion of impacts from climate change on the environment will focus on those affecting the
- 11 continued storage of spent fuel. The contribution of continued storage to greenhouse gas
- 12 emissions and climate change are addressed in Sections 4.5 and 5.5.
- 13 The consideration of climate change impacts for pool storage only needs to address the short-
- 14 term timeframe. Climate change can lead to an increased intensity and frequency of severe
- 15 weather events, such as flooding and hurricanes. As described previously in this section, the
- 16 NRC requires licensees to design, operate, and maintain safety-significant structures, systems,
- 17 and components to withstand the effects of floods and other natural phenomena, and to
- 18 maintain the capability to perform their intended safety functions. The agency ensures these
- 19 requirements are satisfied through the licensing, oversight, and enforcement processes. The
- 20 NRC's oversight authority over the licensed facilities will ensure that minimal impacts of natural
- 21 hazards would be associated with climate change during short-term continued storage in spent
- 22 fuel pools. Potential effects associated with climate change on the safety of spent fuel storage
- 23 are flooding from storm surges and high winds caused by extreme weather events like
- 24 hurricanes. Rise in sea level is controlled by complex processes, and it is estimated to rise less
- 25 than 1 m by 2100 (75 FR 81037). Based on this projected change, none of the U.S. nuclear
- 26 power plants (operational or decommissioned) will be under water or threatened by water levels
- 27 by 2050 (75 FR 81037). In addition to sea-level rise, spent fuel facilities may be affected by
- 28 increased storm surges, erosion, shoreline retreat, and inland flooding. Coastal area impacts
- 29 may be exacerbated by land subsidence. NRC-licensed spent fuel storage facilities are
- 30 designed to be robust. They are evaluated to ensure that the performance of their safety
- 31 systems, structures, and components is maintained during flooding events, and they are
- 32 monitored when in use. The lowest grade above the sea level of concern for an NRC-licensed
- 33 facility is currently about 4.3 m (14 ft) (75 FR 81037). In the event of climate change-induced
- 34 sea-level rise, the NRC (see, e.g., 10 CFR Part 50, Appendix B, Section XVI, "Corrective
- 35 Action") requires licensees to implement corrective actions to identify and correct or mitigate
- conditions adverse to safety. 36
- 37 Climate change can also lead to an increase in the frequency of droughts. Increasing
- 38 temperatures have made droughts more severe and widespread. Trends in droughts vary
- 39 regionally. The frequency of droughts in the Southeast and West has increased. However

Draft NUREG-2157 4-76 September 2013

Environmental Impacts of At-Reactor Continued Storage of Spent Fuel

- 1 areas in the Midwest and Great Plains have experienced a reduction in drought frequency
- 2 (GCRP 2009). Droughts can cause increased competition for limited water resources. Although
- 3 some aspects of spent fuel storage require water, the amount of water needed is minimal and
- 4 water use for spent fuel storage is not expected to cause water-use conflicts, even under the
- 5 changed conditions that could be caused by climate change (see Sections 4.7, 4.8, 5.7, and
- 6 5.8).

7

16

#### Summary

- 8 In summary, the postulated design basis accidents considered in this draft GEIS for spent fuel
- 9 pools include hazards from natural phenomena, such as earthquakes, flood, tornadoes, and
- hurricanes; hazards from activities in the nearby facilities; and fuel handling-related accidents.
- 11 In addition, the potential effects of climate change are also considered. Based on the above
- 12 analysis, the environmental risk of these postulated accidents involving continued storage of
- spent fuel in pools are SMALL, because all important to safety structures, systems, and
- 14 components involved with the fuel storage are designed to withstand these design basis
- accidents without compromising the safety functions.

#### 4.18.1.2 Design Basis Events in Dry Cask Storage Systems

- 17 Design basis events are considered in the design of dry cask storage systems in accordance
- with NRC regulations in 10 CFR Part 72, "Licensing Requirements for the Independent Storage
- 19 of Spent Nuclear Fuel, High-Level Radioactive Waste, and Reactor-Related Greater Than
- 20 Class C Waste." These requirements are applicable for use of dry cask storage systems for
- 21 continued storage of spent fuel at all times, including during reactor operations, and all three
- 22 continued storage timeframes (i.e., short-term, long-term, and indefinite storage).
- 23 In the safety analysis reports for specifically licensed dry cask storage facilities, each facility
- 24 licensee examines four categories of design events as defined in American National Standards
- 25 Institute (ANSI) standard ANSI/ANS-57.9 (1992), which include normal, off-normal, and
- 26 accidental events. Design Events I represent those associated with normal operations of an
- 27 ISFSI. These events are expected to occur regularly or frequently. Examples of normal events
- 28 include receipt, inspection, unloading, maintenance, and loading of a transportation cask;
- 29 transfer of loaded storage casks to the storage pads; and handling of radioactive waste
- 30 generated as part of the operation. The impacts from these events are similar to those of
- 31 normal operations at the ISFSI.
- 32 Design Events II represent those associated with off-normal operations that can be expected to
- 33 occur with moderate frequency, approximately once per year. These events could result in
- 34 members of the general public being exposed to additional levels of radiation beyond those
- 35 associated with normal operations. Examples of these events include loss of external electrical
- 36 power for a limited duration, off-normal ambient temperatures, a cask drop from less than the

- 1 design allowable lift height, and off-normal transporter operation. Credible off-normal events or
- 2 Design Events II rarely result in any occupational or offsite radiological consequences. During
- 3 normal operations and off-normal conditions, the requirements of 10 CFR Part 20 must be met.
- 4 In addition, the annual dose equivalent to any individual located beyond the controlled area
- 5 must not exceed 0.25 mSv (25 mrem) to the whole body, 0.75 mSv (75 mrem) to the thyroid,
- 6 and 0.25 mSv (25 mrem) to any other organ.
- 7 Design Events III represent infrequent events that could be reasonably expected to occur over
- 8 the lifetime of the dry cask storage facility, while Design Events IV represent extremely unlikely
- 9 events or design basis accidents that are postulated to occur because they establish the
- 10 conservative design basis for systems, structures, and components important to safety. Design
- 11 Events III and IV include more severe events, such as earthquakes, tornadoes and missiles
- 12 generated by natural phenomena, floods, fire (including wildfires) and explosions, lightning,
- 13 accidents at nearby sites (facilities), aircraft crashes, canister leakage under hypothetical
- 14 accident conditions, storage cask drop or tip-over, and loss of shielding. The dose from any
- 15 credible design basis accident to any individual located at or beyond the nearest boundary of
- the controlled area may not exceed that specified in 10 CFR 72.106; specifically, the more
- 17 limiting total effective dose equivalent of 0.05 Sv (5 rem) or the sum of deep dose equivalent to
- and the committed dose equivalent to any individual organ or tissue (other than eye lens) of
- 19 0.05 Sv (50 rem); a lens dose equivalent of 0.15 Sv (15 rem); and a shallow dose equivalent to
- skin or any extremity of 0.5 Sv (50 rem).
- 21 The NRC assumes a DTS, or a facility with equivalent capabilities, will be needed to enable
- retrieval of spent fuel for inspection or repackaging as the duration and quantity of fuel in dry
- storage increases. A DTS would provide repackaging capability at all dry storage sites without
- the need to return to a pool and contingency by enabling repackaging at ISFSI-only sites. A
- 25 DTS would allow onsite transfer of bare fuel assemblies from a source cask to a receiving cask
- 26 (Christensen et al. 2000). The source cask can be a storage cask or a transfer cask.
- 27 Confinement and shielding during fuel-transfer operations are provided by the concrete and
- 28 steel structure. The facility has several subsystems including a one used to transfer the fuel
- 29 assemblies.
- 30 Two accidents considered in the Topical Safety Analysis Report for the reference DTS are
- 31 representative of the types of accidents that could result in environmental impacts. These
- 32 accidents involve a stuck fuel assembly and a loss-of-confinement event.
- 33 A fuel assembly in a reference DTS can become stuck while being retrieved from a cask or
- while being inserted into a cask for repackaging. Both of these scenarios can increase the dose
- at the site boundary because of increased time of operation, and they represent the bounding
- 36 accidents. The design of the fuel-handling machine would have several safety features to make
- 37 these scenarios unlikely.

Environmental Impacts of At-Reactor Continued Storage of Spent Fuel

- 1 Licensees of a reference DTS would be required to incorporate special recovery procedures in
- 2 the facilities operational plan to free the stuck assembly, including use of special equipment
- 3 through the penetrations in the wall with full viewing capabilities provided by closed-circuit
- 4 television cameras. A fuel assembly may be stuck part-way out because a foreign object is
- 5 between the assembly and the fuel cell or because of protrusions inside the cask. The situation
- 6 could be detected because loads recorded by the fuel-assembly load cell would be abnormal
- 7 and appropriate actions could be taken. There would not be any time limit to complete the
- 8 recovery operations because the assembly would be shielded. A special "recovery" cask may
- 9 be needed if the assembly is significantly distorted. The dose from these bounding scenarios
- was estimated to be 0.47 mSv (47 mrem) at a distance of 100 m (330 ft) from the DTS,
- 11 assuming it would take 2 weeks to free the stuck fuel assembly.
- 12 In a loss-of-confinement event, TN-EPRI considered a scenario in which high-efficiency
- particulate air filters are inoperable while the receiving cask is open and filled with 21 fuel
- 14 assemblies. The accident impact analysis is based on assuming that volatile radionuclides are
- released from damaged fuel, including up to 10 percent of the noble gases (except that up to
- 16 30 percent of the krypton-85 is released), tritium, and iodine-129. The total dose at 100 m
- 17 (330 ft) is calculated to be 7.2 mSv (721 mrem).
- 18 Because the accident consequences would not exceed the NRC accident dose standard
- 19 contained in 10 CFR 72.106, the environmental impact of the potential accidents would be
- 20 SMALL.

#### 21 Climate Change

- 22 Potential impacts on storing spent fuel in dry casks from variations in natural hazards resulting
- from climate change are the same as those for spent fuel pool storage, which include increased
- 24 risk of potential flooding, submergence of structures by rising ocean levels, and competition for
- 25 limited water supply caused by droughts. As described in Section 2.2, dry cask storage occurs
- during the short-term, long-term, and indefinite storage timeframes. Therefore, the analysis for
- 27 dry cask storage would extend beyond the 60-year short-term timeframe considered in the
- 28 spent fuel pool analysis. Projected future conditions include uncertainty.
- 29 The amount and rate of future climate change depends on current and future human-caused
- 30 emissions (GCRP 2009). Quantitative expressions, such as the amount of sea-level rise
- 31 identified in Section 4.18.1.1, may only extend to the end of the century, which reaches into the
- 32 long-term storage timeframe. To whatever extent climate change alters the magnitude and
- frequency of natural phenomena during and beyond the short-term storage timeframe, the
- NRC's oversight authority over the licensed facilities is the mechanism that addresses the
- impact of natural hazards. Under current NRC regulations applicable to dry cask storage
- 36 facilities, the NRC requires that the vendor or licensee include design parameters on the ability
- 37 of the storage casks and spent fuel storage facilities to withstand severe weather conditions

#### Environmental Impacts of At-Reactor Continued Storage of Spent Fuel

- 1 such as hurricanes, tornadoes, and floods. NRC-licensed spent fuel storage facilities are
- 2 designed to be robust. They are evaluated to ensure that performance of their safety systems,
- 3 structures, and components is maintained in response to natural phenomena hazards. In the
- 4 event of impacts induced by climate change, such as sea-level rise, the NRC regulations (e.g.,
- 5 10 CFR 72.172, "Corrective action") require licensees to implement corrective actions to identify
- 6 and correct or mitigate conditions adverse to safety.

#### Summary

- 8 In summary, the dry storage cask systems and any DTSs are designed to withstand the design
- 9 basis accidents without losing the safety functions. In addition, the DTSs will have special
- 10 recovery procedures in the operation plan to recover from these design basis accidents if they
- 11 occur.

7

#### 12 **4.18.1.3 Conclusion**

- All NRC-licensed dry cask storage systems are designed to withstand all postulated design
- 14 basis accidents (Design Events III and IV) with no loss of the safety functions. Licensees of
- 15 DTSs are required to design the facilities so that all safety-related structures, systems, and
- 16 components can withstand the design basis accidents without compromising safety functions.
- 17 In addition, the potential effects of climate changes are considered. Based on the assessment,
- 18 the environmental impact of the design basis accidents is SMALL because safety-related
- 19 structures, systems, and components are designed to function during and after these accidents.

#### 20 **4.18.2 Severe Accidents**

- 21 This section describes severe accidents, or beyond-design-basis accidents, which are accidents
- that may challenge safety systems at a level much higher than expected, and it assesses the
- 23 environmental impact of severe accidents during continued storage. The probability and
- 24 consequences of severe accidents are usually considered by the NRC in probabilistic risk
- 25 assessments. The results of past studies for spent fuel pools and dry cask storage systems are
- 26 summarized in the following sections.

#### 27 4.18.2.1 Severe Accidents in Spent Fuel Pools

- 28 The NRC examined the risk of severe accidents in spent fuel storage pools in WASH–1400
- 29 (NRC 1975). WASH–1400 states that spent fuel pool accidents can arise from either loss of
- 30 pool cooling, drainage of the pool, or drop of heavy objects into the pool. Subsequently, NRC
- 31 developed NUREG-1353 (NRC 1989), which examined several severe accidents that can affect
- 32 a spent fuel storage pool, namely loss of cooling or makeup water, inadvertent draining of the
- 33 pool, and structural failure of the pool due to missiles, aircraft crashes, heavy load (shipping
- cask) drop, and beyond-design-basis earthquakes. NUREG-1738 (NRC 2001) examined spent
- 35 fuel pool accidents at decommissioning nuclear power plants. In addition to scenarios leading

Draft NUREG-2157 4-80 September 2013

Environmental Impacts of At-Reactor Continued Storage of Spent Fuel

- 1 to fuel uncovery in a pool (fuel being uncovered, e.g., because of loss of cooling, loss of offsite
- 2 power, heavy load drops, and fire), NUREG-1738 also examined the risk from design basis
- 3 seismic events, aircraft crashes, and tornadoes to a spent fuel pool. Assessments made in
- 4 these studies are briefly discussed in the following sections.

#### Internal Events

5

- 6 In previous studies, the NRC considered a number of different types of equipment failure, or
- 7 internal events, that could lead to a severe accident in a spent fuel pool. For example, all spent
- 8 fuel pools have a spent fuel pool cooling and cleanup system. This safety function of this
- 9 system is intended to ensure that spent fuel remains cool and covered with water during all
- 10 storage conditions. In addition to General Design Criterion 2, which was summarized above,
- 11 pools are required to meet General Design Criterion 61 or equivalent principal design criteria;<sup>3</sup>
- 12 General Design Criterion 61 states, among other things, that systems for fuel storage and
- handling shall be designed with residual heat removal capability to provide reliability and
- 14 testability that reflects the importance to safety of decay heat, other residual heat removal, and
- prevention of significant reduction in fuel storage coolant inventory under accident conditions.
- 16 In general, this means that spent fuel pool cooling and cleanup systems are designed to satisfy
- 17 either of two bases: (1) the cooling portion of the system is designed to seismic Category I
- 18 (Regulatory Guide 1.29) (NRC 2007d), Quality Group C (Regulatory Guide 1.26) guidelines
- 19 (NRC 2007e); or (2) the following systems are designed to seismic Category I, Quality Group C
- 20 guidelines and are protected against tornadoes: the fuel pool makeup water system and its
- 21 source; and the fuel pool building and its ventilation and filtration system. Licensees prevent a
- 22 significant reduction in spent fuel pool coolant inventory by providing adequate makeup water
- capability and designing the spent fuel pool cooling and cleanup system so that the coolant can
- 24 neither be drained nor siphoned below a specified level.
- 25 In a 2001 study (NRC 2001), the NRC concluded that the frequency of fuel uncovery resulting
- from loss of offsite power ranges from 1.1  $\times$  10<sup>-7</sup>/yr for power losses caused by severe weather
- to  $2.9 \times 10^{-8}$ /yr for plant-related and grid-related events. Lack of external power would cause
- 28 cooling systems to fail, resulting in elevated pool water temperatures and accelerated
- 29 evaporation of the pool water. In the event of even a long-term loss of normal pool makeup
- water capability at U.S. power plants, measures that were installed in response to the
- 31 September 11, 2001 terrorist attacks, plus additional measures that are required as a result of
- 32 the post-Fukushima March 12, 2012, mitigating strategies order, would ensure additional
- 33 defense-in-depth protection for cooling of the spent fuel. Therefore, the environmental risk of
- 34 spent fuel pool releases caused by loss of offsite power is considered to be small.

re

<sup>&</sup>lt;sup>3</sup> U.S. facilities for which construction permits were issued before 1971 have plant-specific principal design criteria, because the Atomic Energy Commission (NRC predecessor) had yet to develop generic requirements for facility design criteria at that time.

#### Environmental Impacts of At-Reactor Continued Storage of Spent Fuel

- 1 A discussion of a postulated spent fuel pool fire resulting from loss of pool water, a limiting
- 2 severe accident in a spent fuel pool, is provided in Appendix F. Appendix F describes the
- 3 NRC's finding that the License Renewal GEIS conclusion that the probability-weighted
- 4 consequences of atmospheric releases, fallout onto open bodies of water, releases to
- 5 groundwater, and societal and economic impacts of spent fuel pool fires are SMALL are
- 6 applicable for a spent fuel pool fire during the period of continued storage.

#### External Events

7

- 8 In previous studies, the NRC considered how different types of external events, such as
- 9 tornadoes, aircraft crashes, and seismic events, could lead to a severe accident in a spent fuel
- 10 pool. Each of these external events was evaluated to determine the frequency of fuel uncovery
- associated with the event. In its 2001 study (NRC 2001), the NRC determined that seismic
- 12 events had higher fuel uncovery frequencies than aircraft crashes and tornadoes. For this
- reason, the seismic event is summarized in this draft GEIS as a representative external event
- 14 causing a severe accident.
- 15 As discussed in Appendix F, numerous NRC studies have concluded that Sepent fuel pool
- structures are seismically robust and can withstand loads substantially beyond those for which
- they are designed (NRC 2001). During an earthquake, the walls and floor of the pool would
- 18 carry the seismically induced hydrodynamic pressure from the pool water. Structural (floor,
- 19 liner, or walls) failure could occur in a beyond-design-basis earthquake, if the magnitude of the
- 20 event is significantly larger than that used in the design. If this occurred, water would rapidly
- 21 drain out of the pool. Only a small amount of water would remain and the spent fuel would be
- 22 uncovered and exposed to the air. A beyond-design-basis earthquake would also likely result in
- the loss of electrical power, which, in addition to any damage to pool superstructure, would
- 24 cause a rise in fuel temperature due to loss of cooling. As discussed in Appendix F of this draft
- 25 GEIS, if the spent fuel heats to a temperature on the order of 1,000°C (1,832°F), zirconium
- cladding on the spent fuel could ignite ("spent fuel pool zirconium fire"). Further, the spent fuel
- 27 rod could burst due to high temperature, which could cause the collapse of the spent fuel itself.
- 28 Radioactive aerosols and vapors released from the damaged spent fuel could be carried into
- 29 the surrounding environment. Based on the discussion in Appendix F, the frequency of fuel
- being uncovered is very small and is between  $5.8 \times 10^{-7}$  and  $2.4 \times 10^{-6}$ /yr depending upon the
- 31 seismic hazard assessment.

#### 32 Climate Change

- 33 In its 2001 study, the NRC determined that the overall frequency of catastrophic failure caused
- 34 by a tornado is extremely low (i.e., the calculated frequency of such as event is less than
- 35 10<sup>-9</sup>/yr). The Global Change Research Program (GCRP 2009) determined that there has been
- 36 no clear trend in the frequency or strength of tornadoes since the 1950s for the United States as
- 37 a whole. Further, although climate models project future increases in the frequency of

Draft NUREG–2157 4-82 September 2013

Environmental Impacts of At-Reactor Continued Storage of Spent Fuel

- 1 environmental conditions favorable to severe thunderstorms, the inability to adequately model
- 2 the small-scale conditions involved in thunderstorm development remains a limiting factor in
- 3 projecting the future character of severe thunderstorms (GCRP 2009). Therefore, the NRC
- 4 concludes that the risk posed by tornadoes will be comparable to the risk determined in the
- 5 2001 study through the short-term storage timeframe.
- 6 In its 2001 study, the NRC determined that the frequency of significant damage to spent fuel
- 7 pool support systems from straight-line winds, such as those from hurricanes, is very low. The
- 8 NRC also estimated that the fuel uncovery frequency for loss of offsite power caused by severe
- 9 weather events was  $1.1 \times 10^{-7}$ /yr (NRC 2001). The Global Change Research Program
- determined that the United States and surrounding coastal waters may experience more intense
- 11 hurricanes, but not necessarily an increase in the number of these storms that make landfall
- 12 (GCRP 2009). An increase in the intensity of storms that make landfall as a result of climate
- change may increase the likelihood of both structural failures in buildings housing spent fuel
- 14 pools and loss-of-offsite-power events. While the magnitude of the change in damage likelihood
- 15 cannot be quantitatively predicted at this time, an increase in storm intensity is not expected to
- 16 change the NRC's determination that the overall risk of external events on continued storage in
- 17 spent fuel pools is small.

#### 18 **Summary**

- 19 The NRC has examined the risk of severe accidents in spent fuel pools in several studies over
- 20 the years. Based on these assessments, which include consideration of internal and external
- 21 event initiators, the NRC concludes that the risk of severe accidents in spent fuel pools is small.

#### 22 4.18.2.2 Severe Accidents in Dry Cask Storage Systems

- 23 In March 2007, the NRC published a pilot probabilistic risk assessment of a dry cask storage
- 24 system at a nuclear power plant (NRC 2007f). The study covers various phases of the dry cask
- 25 storage process from loading fuel from the spent fuel pool, preparing the cask for storage and
- transferring it outside the reactor building, moving the cask from the reactor building to the
- 27 storage pad, and storing the cask for 20 years on the storage pad. The study develops and
- 28 assesses a comprehensive list of initiating events, including dropping the cask during handling
- and external events during onsite storage (such as earthquakes, floods, high winds, lightning
- 30 strikes, accidental aircraft crashes, and pipeline explosions). Potential cask failures from
- 31 mechanical and thermal loads are modeled. As shown in Table 18 of NUREG-1864, the largest
- 32 conditional consequences to an individual person of postulated accidents are expected to range
- 33 from 280 mrem, at a distance of less than 1 mi, up to 185 rem. One accident that results in
- 34 these consequences is a postulated 5.8-m (19-ft) drop of a multipurpose canister while being
- 35 lowered from the transfer cask to the storage cask. This drop can happen due to a design basis
- 36 earthquake during canister handling operation and has the most severe consequence of
- potential drops. However, the probability of a release causing this dose consequence, which

#### Environmental Impacts of At-Reactor Continued Storage of Spent Fuel

- 1 includes consideration of the initiating event frequency and conditional probability of release,
- 2 given the event occurs, is about  $3 \times 10^{-5}$ /yr. Therefore, although the consequence would
- 3 exceed NRC public dose standards contained in 10 CFR Part 20 (e.g., 100-mrem/yr dose limits
- 4 for members of the public), the likelihood of the event is very low. Therefore, the environmental
- 5 risk of an accident is SMALL.

#### 6 Climate Change

- 7 In its 2007 pilot probabilistic risk assessment, described above, the NRC evaluated high winds
- 8 as an initiating event for accidents. The dry cask storage system that was evaluated
- 9 was the Holtec HI-STORM 100 system. This vertical cask system is in common use (see
- 10 Appendix G). The 2007 study concluded that winds in excess of 644 km/hr (400 mph) would be
- 11 required to cause storage cask tip-over, and winds in excess of 1,448 km/hr (900 mph) would
- be required to propel a heavy object into a storage cask with enough force to cause significant
- 13 damage. There is no recorded evidence of tornado wind speeds in excess of 483 km/hr
- 14 (300 mph) (NRC 2007f). Very few hurricanes have achieved wind speeds of 310 km/hr
- 15 (190 mph) (Bender et al. 2010). Further, although climate models project future increases in the
- 16 frequency of environmental conditions favorable to severe thunderstorms, the inability to
- 17 adequately model the small-scale conditions involved in thunderstorm development remains a
- 18 limiting factor in projecting the future character of severe thunderstorms (GCRP 2009).
- 19 Therefore, the NRC concludes that the risk posed by high winds remains very low.
- 20 In the 2007 pilot probabilistic risk assessment, floods were considered, but deemed not able to
- affect the plant that was the subject of the study. In general, the effects of floods on dry cask
- 22 storage systems can include cask sliding, tip-over, and blockage of ventilation ports by water
- and silting of air passages. Other effects include water scouring below ISFSI foundations, burial
- 24 under debris, and severe temperature gradients resulting from rapid cooling from immersion in
- water. However, based on the relatively slow rate of changes in flood risk over time, the NRC is
- 26 confident that any regulatory action that may be necessary will be taken in a timely manner to
- ensure the safety of dry cask storage systems.

#### 28 **Summary**

- 29 The NRC has examined the risk of severe accidents in dry cask storage systems. Based on
- 30 this assessment, which includes consideration of internal and external event initiators, the NRC
- 31 concludes that the risk of severe accidents in dry cask storage systems is small.

#### 32 **4.18.2.3 Conclusion**

- 33 The NRC has examined the risk of severe accidents in spent fuel pools and dry cask storage
- 34 systems in several studies over the years. Based on these assessments, the NRC concludes
- that the risk of severe accidents in spent fuel pools and dry cask storage systems is SMALL.

Draft NUREG-2157 4-84 September 2013

Environmental Impacts of At-Reactor Continued Storage of Spent Fuel

### 4.19 Potential Acts of Sabotage or Terrorism

2 3 4 5 6 7	This section describes the environmental impacts of potential acts of sabotage or terrorism involving the continued storage of spent fuel. The NRC regulates the security of radioactive material as part of its domestic safeguards program. <sup>4</sup> This program provides for regulatory requirements; licensing and NRC oversight of facility access control; fitness for duty; material control and accounting; and physical protection of spent fuel storage in onsite spent fuel pools, at-reactor and away-from-reactor ISFSIs, and monitored retrievable storage installations.
8 9 10 11 12 13	This draft GEIS considers the potential risks of accidents and acts of sabotage or terrorism at spent fuel storage facilities. In 1984 and 1990, the NRC provided some discussion of the reasons why it believed that the possibility of a major accident or sabotage with offsite radiological impacts at a spent fuel storage facility is extremely remote. In the 2010 final update to the Waste Confidence Decision, the Commission gave considerable attention to the issue of terrorism and spent fuel management (75 FR 81037). The Commission concluded that
14 15 16 17 18	[t]oday spent fuel is better protected than ever. The results of security assessments, existing security regulations, and the additional protective and mitigative measures imposed since September 11, 2001, provide high assurance that the spent fuel in both spent fuel pools and in dry storage casks will be adequately protected (75 FR 81037).
19 20 21 22 23 24 25 26 27 28	There is dispute among the United States Courts of Appeals as to whether NEPA analyses require consideration of terrorist attacks. In <i>San Luis Obispo Mothers for Peace v. NRC</i> , the Court of Appeals for the Ninth Circuit held that the NRC needed to consider the environmental impacts of terrorism in its NEPA reviews. Whereas, in 2009, the Third Circuit Court of Appeals upheld the NRC's position that terrorist attacks are too far removed from the natural or expected consequences of agency action to require environmental analysis. Nonetheless, because some continuing storage will occur within the Ninth Circuit, this draft GEIS discusses the environmental impacts of a successful terrorist attack to comply with <i>San Luis Obispo Mothers for Peace v. NRC</i> . The Ninth Circuit left to agency discretion the precise manner in which the NRC undertakes a NEPA-terrorism review (NRC 2008c).
29 30 31	The environmental impact for a successful terrorist attack, if one occurs, could be significant and destabilizing. The impact determinations for these attacks, however, are made with consideration of the low probability of successful attack. The environmental impact

<sup>4</sup> The regulations in 10 CFR that are most applicable to the domestic safeguards program for spent nuclear fuel storage beyond the licensed life for operation are contained in Parts 11, 25, 26, 70, 72, 73, and 74.

determination with respect to successful terrorist attacks, therefore, is based on risk, which the NRC defines as the product of the probability, even if only a qualitative assessment of

32

33

Environmental Impacts of At-Reactor Continued Storage of Spent Fuel

- 1 probability is available, and the consequences of a successful attack. This means that a high-
- 2 consequence, low-probability event could result in a small impact determination if the risk is
- 3 sufficiently low.

11

12

13

14

- 4 Impacts from terrorist acts for spent fuel pool storage only apply during the short-term
- 5 timeframe, and the impacts for dry cask storage are substantially the same across the three
- 6 timeframes. Therefore, this section of the GEIS follows a different format from other sections by
- 7 presenting the various accident types only once. The three storage timeframes (short-term,
- 8 long-term, and indefinite, as described in Chapter 1) apply as follows:
- During short-term storage, the probability and consequences of attacks on both the onsite
   spent fuel pool and at-reactor ISFSI are considered.
  - Beyond short-term storage, spent fuel is assumed to have been moved from the spent fuel pool to an at-reactor ISFSI. Therefore, during long-term and indefinite storage timeframes, only the probability and consequences of attacks on the at-reactor ISFSI are applicable.

#### 4.19.1 Attacks on Spent Fuel Pools

- 15 The NRC has determined that the probability of a successful terrorist attack on a spent fuel
- pool, although numerically indeterminable, is very low (73 FR 46204). To support this
- 17 conclusion, the NRC reviewed the characteristics of spent fuel pools discussed in Chapter 2,
- 18 and assessed how those features would deter terrorist attacks. Spent fuel pool structural
- 19 features, complemented by the deployment of effective and visible physical security protection
- 20 measures, described further below, are deterrents to terrorist attack. In addition, the emergency
- 21 procedures and Severe Accident Mitigation Alternatives guidelines developed for reactor
- 22 accidents provide a means for mitigating the potential consequences of terrorist attacks
- 23 (73 FR 46204).
- 24 Further, after the terrorist attacks of September 11, 2001, the NRC issued a series of Security
- 25 Orders to require licensees to implement additional interim security measures. Through these
- 26 Orders, the NRC supplemented the Design Basis Threat rule for radiological sabotage<sup>5</sup> and
- 27 mandated specific licensee enhancement of security force training, access authorization, and
- 28 defensive strategies, plus additional mitigative measures. In addition, through generic
- 29 communications, the NRC specified expectations for enhanced notifications to the NRC for
- 30 certain security events or suspicious activities.

Draft NUREG-2157

<sup>&</sup>lt;sup>5</sup> The definition for design basis threat for radiological sabotage is contained in 10 CFR 73.1(a)(1), which describes a determined violent external assault, attack by stealth, or deceptive actions, including diversionary actions, by an adversary force capable of operating in each of several modes and with attributes, assistance, and equipment as defined in the regulation. Under NRC's Design Basis Threat rule, licensees must be able to defend against these threats with high assurance.

- 1 In response to the Security Orders, facility licensees revised their physical security plans,
- 2 access authorization programs, training and qualification plans, and safeguards contingency
- 3 plans. These revisions enhanced physical security with increased patrols, augmented security
- 4 forces and capabilities, added additional security posts, added additional physical barriers, and
- 5 required vehicle checks at greater standoff distances. Procedural enhancements resulted in
- 6 greater coordination with law enforcement authorities, augmented security and emergency
- 7 response training, equipment, and communication, and more restrictive site access controls for
- 8 personnel, including expanded, expedited, and more thorough employee background
- 9 investigations (NRC 2008c).
- 10 In 2007, the NRC amended its regulations in 10 CFR Part 73 governing licensee capability to
- defend against design basis threats of radiological sabotage to capture experience and insights
- 12 gained by the NRC in implementing those requirements and to redefine the level of security
- 13 requirements necessary to ensure adequate protection of the public health and safety and
- 14 common defense and security (72 FR 12705). In 2008, the NRC amended its regulations in
- 15 10 CFR Parts 50, 52, 72, and 73 to codify the appropriate requirements from the Security
- 16 Orders and update those requirements with new insights gained from implementation of the
- 17 Security Orders, review of site security plans, implementation of the enhanced baseline
- 18 inspection program, and NRC evaluation of force-on-force exercises. This rulemaking also
- 19 updated the NRC's security regulatory framework for the licensing of new nuclear power plants
- 20 (74 FR 13926).
- 21 As discussed in more detail in the NRC's response to a draft U.S. Government Accountability
- 22 Office report on material control and accounting of spent fuel, with regard to theft and diversion
- of spent fuel, the NRC believes that the likelihood that an adversary could steal spent fuel from
- a spent fuel pool is extremely low, given the security and radiation protection measures in place.
- 25 the ease of detectability, and the physically disabling radiation from the spent fuel. Further, the
- 26 NRC also does not consider the threat of a knowledgeable, active insider stealing a spent fuel
- 27 rod, or portion thereof, to be credible (NRC 2005d).
- 28 The NRC has determined that these measures and national anti-terrorist measures to prevent,
- 29 for example, aircraft hijackings, coupled with the robust nature of spent fuel pools, make the
- 30 probability of a successful terrorist attack, although numerically indeterminable, very low
- 31 (73 FR 46204).
- 32 Although a successful act of sabotage or terrorism by an armed attack is low in probability, the
- 33 consequences such an act could be severe. A discussion of a postulated spent fuel pool fire
- resulting from loss of pool water, which could result from a successful attack, is provided in
- 35 Appendix F. The conditional consequences described in Appendix F include downwind
- 36 collective radiation doses above one million person-rem, up to 192 early fatalities, and economic
- 37 damages exceeding \$70 billion. However, given the very low probability of successful attack
- 38 with these consequences, the NRC determined that the risk of successful attack is small.

Environmental Impacts of At-Reactor Continued Storage of Spent Fuel

#### 4.19.2 Attacks on ISFSIs

1

- 2 Before September 11, 2001, the NRC required ISFSI licensees to comply with the security
- 3 requirements specified in 10 CFR Part 72, "Licensing Requirements for the Independent
- 4 Storage of Spent Nuclear Fuel, High-Level Radioactive Waste, and Reactor-Related Greater
- 5 than Class C Waste," and 10 CFR Part 73, "Physical Protection of Plants and Materials." After
- 6 the attacks of September 11, 2001, the NRC continued to achieve this requisite assurance for
- 7 all facilities licensed to store spent fuel through a combination of the existing security regulations
- 8 and the issuance of Security Orders to individual ISFSI licensees. These orders ensured that a
- 9 consistent, comprehensive protective strategy was in place for all ISFSIs.
- 10 As discussed in Chapter 2, two types of ISFSI licenses (general and specific) are available for
- 11 the storage of spent fuel. Physical security requirements for these licensees appear in various
- sections of 10 CFR Part 73, depending on the type of licensee. The regulations in
- 13 10 CFR 72.212(b)(9), "Conditions of General License Issued under §72.210," require general
- 14 ISFSI licensees to establish a physical protection program that protects the spent fuel against
- 15 the design basis threat for radiological sabotage in accordance with applicable security
- 16 requirements imposed on nuclear power reactor licensees under 10 CFR 73.55, "Requirements
- 17 for Physical Protection of Licensed Activities in Nuclear Power Reactors Against Radiological
- 18 Sabotage." For general-license ISFSIs, neither 10 CFR 72.212(b)(9) nor 10 CFR 73.55 imposes
- 19 a dose limit for security events (i.e., acts of radiological sabotage). For specifically-licensed
- 20 ISFSIs, NRC regulations at 10 CFR 73.51, "Requirements for the Physical Protection of Stored
- 21 Spent Nuclear Fuel and High-Level Radioactive Waste," require licensees to establish and
- 22 maintain a physical protection system that provides high assurance that licensed activities do
- 23 not constitute an unreasonable risk to public health and safety. The physical protection system
- 24 must protect against the loss of control of the ISFSI that could be sufficient to cause a radiation
- exposure exceeding the dose described in 10 CFR 72.106 (NRC 2007i).
- 26 In general, the potential for theft or diversion of light water reactor spent fuel from the ISFSI with
- 27 the intent of using the contained special nuclear material for nuclear explosives is not
- 28 considered credible because of (1) the inherent protection afforded by the massive reinforced-
- 29 concrete storage module and the steel storage canister; (2) the unattractive form of the
- 30 contained special nuclear material, which is not readily separable from the radioactive fission
- 31 products; and (3) the immediate hazard posed by the high radiation levels of the spent fuel to
- 32 persons not provided radiation protection (NRC 1991a, 1992).
- The immediate hazard posed by the high radiation levels of the spent fuel will, however,
- 34 diminish over time, depending on burnup and the level of radiation deemed to provide adequate
- 35 self-protection. Self-protection refers to the incapacitation inflicted upon a recipient from
- 36 inherent radiation emissions in a timeframe that prevents the recipient from completing an
- 37 intended task (Coates et al. 2005). This means that spent fuel could become more susceptible
- 38 to possible theft or diversion over long periods of time. This susceptibility depends on the

Draft NUREG-2157 4-88 September 2013

Environmental Impacts of At-Reactor Continued Storage of Spent Fuel

1 burnup; higher burnup spent fuel provides adequate self-protection for longer time periods. The 2 Blue Ribbon Commission on America's Nuclear Future: Report to the Secretary of Energy 3 (2012) concluded: 4 As the duration of storage is extended, the amount of penetrating radiation 5 emitted by spent fuel will diminish. In the process, the fuel loses a degree of 6 "self-protection" against theft or diversion: in other words, unshielded exposure to 7 the fuel becomes less immediately debilitating and hence creates less of a 8 deterrent to handling by unauthorized persons. This means that over long time 9 periods (perhaps a century or more, depending on burnup and the level of 10 radiation that is deemed to provide adequate self-protection), the fuel could 11 become more susceptible to possible theft or diversion (although other 12 safeguards would remain in place). This in turn could change the security 13 requirements for older spent fuel. Extending storage to timeframes of more than 14 a century could thus require increasingly demanding and expensive security 15 protections at storage sites. 16 Furthermore, for nonlight water reactor spent fuel, the period of self-protection may be lower 17 than that of light water reactor spent fuel, depending on the burnup of the spent fuel and the 18 isotopic composition of the special nuclear material (i.e., the attractiveness of the material). 19 Thus, additional security requirements may be necessary in the future, if spent fuel remains in storage for a substantial period of time. Therefore, it is reasonable to assume that, if necessary, 20 21 the NRC will issue orders or enhance its regulatory requirements for ISFSI security, as 22 appropriate, to ensure adequate protection of public health and safety and the common defense 23 and security. 24 The NRC has determined that the measures described above, coupled with the robust nature of 25 dry cask storage systems, make the probability of a successful terrorist attack, although 26 numerically indeterminable, very low. 27 After the NRC issued the license for the Diablo Canyon ISFSI in March 2004, the Ninth Circuit 28 reviewed the licensing action and, as discussed, required the NRC to consider terrorist acts in 29 its environmental review associated with this licensing action. In response to the Ninth Circuit 30 decision, the NRC supplemented its EA and finding of no significant impact for the Diablo 31 Canyon ISFSI to address the likelihood and the potential consequences of a terrorist attack 32 directed at the ISFSI (NRC 2007i): 33 The NRC staff reviewed the analyses performed for generic ISFSI security 34 assessments, and compared their assumptions to the relevant features of the Diablo Canyon ISFSI. Based on this comparison, the staff determined that the 35

September 2013 4-89 Draft NUREG-2157

assumptions used in these generic security assessments regarding storage cask

36

Environmental Impacts of At-Reactor Continued Storage of Spent Fuel

design, source term (amount of radioactive material released), and atmospheric dispersion, were representative, and in some cases, conservative, relative to the actual conditions at the Diablo Canyon ISFSI. In fact, because of the specific characteristics of the spent fuel authorized for storage at the Diablo Canyon ISFSI (lower burnup fuel), and the greater degree of dispersion of airborne radioactive material likely to occur at the site, any dose to affected residents nearest to the Diablo Canyon site will tend to be much lower than the doses calculated for the generic assessments. Based on these considerations, the dose to the nearest affected resident, from even the most severe plausible threat scenarios – the ground assault and aircraft impact scenarios – would likely be below 5 rem. In many scenarios, the hypothetical dose to an individual in the affected population could be substantially less than 5 rem, or none at all. In some situations, emergency planning actions could provide an additional measure of protection to mitigate the consequences, in the unlikely event that a successful attack were carried out at the Diablo Canyon ISFSI.

- The specific dose results from the 2007 Diablo Canyon ISFSI EA Supplement were derived from the generic analysis performed as part of ISFSI security assessments (NRC 2003). The
- 18 site-specific assumption in the EA Supplement was the distance to the nearest resident from the
- 19 Diablo Canyon ISFSI, which is about 2.4 km (1.5 mi). By comparison, this is more than the
- 20 average distance to nearby residences for other specifically-licensed ISFSIs, which is about
- 21 1.6 km (1 mi). Doses at closer residences could be larger, but are likely to remain well below
- 22 levels that could cause immediate health effects. The NRC took both the estimated dose and
- 23 the likelihood into consideration in making a finding of no significant impact. Thus, the NRC
- determines that the environmental risk is SMALL. In addition, the environmental risk of impacts
- on property and land resulting from downwind settling of airborne radioactive material would be
- 26 SMALL.

34

1

2

3

4

5

6

7

8

9

10

11 12

13

14

15

- 27 In February 2011, after a challenge to the Supplemental Environmental Assessment, the Ninth
- 28 Circuit issued a decision affirming its sufficiency (San Luis Obispo Mothers for Peace v. Nuclear
- 29 Regulatory Commission 2011). Among other things, the Court rejected an assertion that the
- 30 NRC had screened out from further review attacks that would not cause "early fatalities,"
- 31 thereby excluding scenarios that would cause land degradation or nonfatal illness. The Court
- 32 also concluded that the NRC had considered the relevant factors and reasonably concluded that
- an EIS was not necessary.

#### 4.19.3 Conclusion

- 35 The NRC finds that even though the environmental consequences of a successful attack on a
- 36 spent fuel pool during continued storage are large, the very low probability of a successful
- 37 attack ensures that the environmental risk is SMALL. Similarly, for operational ISFSIs during
- 38 continued storage, the NRC finds that the environmental risk is SMALL. Therefore, the

Draft NUREG-2157 4-90 September 2013

Environmental Impacts of At-Reactor Continued Storage of Spent Fuel

- 1 continued storage of spent fuel will not constitute an unreasonable risk to the public health and
- 2 safety from acts of radiological sabotage theft or diversion of special nuclear material.

### **3 4.20 Summary**

- 4 The impact determinations for at-reactor storage for each resource area for each timeframe are
- 5 summarized in Table 4-2. For most of the resource areas, the impact determinations for all
- 6 three timeframes are SMALL. Continued storage is not expected to adversely affect special
- 7 species and habitats. For accidents (design basis and severe) and terrorism considerations, the
- 8 environmental risks of continued storage are SMALL.
- 9 However, for a few resource areas, impact determinations are greater than SMALL and varied
- 10 for the three timeframes. For the long-term storage and indefinite storage timeframes, during
- which ground disturbing activities may occur, impacts on historic and cultural resources range
- 12 from SMALL to LARGE, primarily because generally licensed facilities do not require site-
- 13 specific licensing reviews. The impacts from management and disposal of nonradioactive waste
- 14 would be SMALL for both the short-term and long-term timeframes but SMALL to MODERATE
- 15 for indefinite storage, because of the indefinite generation of these wastes potentially affecting
- 16 local and national disposal capacity.

17

Table 4-2. Summary of Environmental Impacts of Continued At-Reactor Storage

Resource Area	Short-Term Storage	Long-Term Storage	Indefinite Storage
Land Use	SMALL	SMALL	SMALL
Socioeconomics	SMALL	SMALL	SMALL
Environmental Justice	No disproportionately high and adverse impacts	No disproportionately high and adverse impacts	No disproportionately high and adverse impacts
Air Quality	SMALL	SMALL	SMALL
Air Emissions	SMALL	SMALL	SMALL
Thermal Releases	SMALL	SMALL	SMALL
Climate Change	SMALL	SMALL	SMALL
Geology and Soils	SMALL	SMALL	SMALL
Surface Water			
Quality	SMALL	SMALL	SMALL
Consumptive Use	SMALL	SMALL	SMALL
Groundwater			
Quality	SMALL	SMALL	SMALL
Consumptive Use	SMALL	SMALL	SMALL
Terrestrial Resources	SMALL	SMALL	SMALL

September 2013 4-91 Draft NUREG-2157

Environmental Impacts of At-Reactor Continued Storage of Spent Fuel

1 **Table 4-2**. Summary of Environmental Impacts of Continued At-Reactor Storage (cont'd)

Resource Area	Short-Term Storage	Long-Term Storage	Indefinite Storage
Aquatic Ecology	SMALL	SMALL	SMALL
Special Status Species and Habitats	Impacts from the spent fuel pool would be determined as part of ESA Section 7 consultation; ISFSI operations are not likely to adversely affect	Not likely to adversely affect	Not likely to adversely affect
Historic and Cultural Resources	SMALL	SMALL, MODERATE, or LARGE	SMALL, MODERATE, or LARGE
Noise	SMALL	SMALL	SMALL
Aesthetics	SMALL	SMALL	SMALL
Waste Management			
LLW	SMALL	SMALL	SMALL
Mixed Waste	SMALL	SMALL	SMALL
Nonradioactive Waste	SMALL	SMALL	SMALL to MODERATE
Transportation	SMALL	SMALL	SMALL
Traffic	SMALL	SMALL	SMALL
Health Impacts	SMALL	SMALL	SMALL
Public and Occupational Health	SMALL	SMALL	SMALL
Accidents	SMALL	SMALL	SMALL
Sabotage or Terrorism	SMALL	SMALL	SMALL

### 2 4.21 References

- 3 10 CFR Part 11. Code of Federal Regulations, Title 10, Energy, Part 11, "Criteria and
- 4 Procedures for Determining Eligibility for Access to or Control Over Special Nuclear Material."
- 5 Washington, D.C.
- 6 10 CFR Part 20. Code of Federal Regulations, Title 10, Energy, Part 20, "Standards for
- 7 Protection Against Radiation." Washington, D.C.

- 1 10 CFR Part 25. Code of Federal Regulations, Title 10, Energy, Part 25, "Access
- 2 Authorization." Washington, D.C.
- 3 10 CFR Part 26. Code of Federal Regulations, Title 10, Energy, Part 26, "Fitness for Duty
- 4 Programs." Washington, D.C.
- 5 10 CFR Part 50. Code of Federal Regulations, Title 10, Energy, Part 50, "Domestic Licensing of
- 6 Production and Utilization Facilities." Washington, D.C.
- 7 10 CFR Part 51. Code of Federal Regulations, Title 10, Energy, Part 51, "Environmental
- 8 Protection Regulations for Domestic Licensing and Related Regulatory Functions."
- 9 Washington, D.C.
- 10 CFR Part 52. Code of Federal Regulations, Title 10, Energy, Part 52, "Licenses,
- 11 Certifications, and Approvals for Nuclear Power Plants." Washington, D.C.
- 12 10 CFR Part 70. Code of Federal Regulations, Title 10, Energy, Part 70, "Domestic Licensing of
- 13 Special Nuclear Material." Washington, D.C.
- 14 10 CFR Part 72. Code of Federal Regulations, Title 10, Energy, "Licensing Requirements for
- 15 the Independent Storage of Spent Nuclear Fuel, High-Level Radioactive Waste, and Reactor-
- 16 Related Greater Than Class C Waste." Washington, D.C.
- 17 10 CFR Part 73. Code of Federal Regulations, Title 10, Energy, Part 73, "Physical Protection of
- 18 Plants and Materials." Washington, D.C.
- 19 10 CFR Part 74. Code of Federal Regulations, Title 10, Energy, Part 74, "Material Control and
- 20 Accounting of Special Nuclear Material." Washington, D.C.
- 21 10 CFR Part 100. Code of Federal Regulations, Title 10, Energy, Part 100, "Reactor Site
- 22 Criteria." Washington, D.C.
- 23 36 CFR 60. Code of Federal Regulations, Title 36, Parks, Forests, and Public Property,
- 24 Part 60, "National Registry of Historic Places." Washington, D.C.
- 25 36 CFR Part 800. Code of Federal Regulations, Title 36, Parks, Forests, and Public Property,
- 26 Part 800, "Protection of Historic Properties." Washington, D.C.
- 40 CFR Part 93. Code of Federal Regulations, Title 40, Protection of the Environment, Part 93,
- 28 "Determining Conformity of Federal Actions to State or Federal Implementations Plans."
- 29 Washington, D.C.

- 1 40 CFR Part 125. Code of Federal Regulations, Title 40, Protection of the Environment,
- 2 Part 125, "Criteria and Standards for the National Pollutant Discharge Elimination System."
- 3 Washington, D.C.
- 4 50 CFR Part 402. Code of Federal Regulations, Title 50, Wildlife and Fisheries, Part 402,
- 5 "Interagency Cooperation—Endangered Species Act of 1973, as Amended." Washington, D.C.
- 6 59 FR 7629. February 16, 1994. "Summary of Executive Order 12898 Federal Actions to
- 7 Address Environmental Justice in Minority Populations and Low-Income Populations. "Federal
- 8 Register, Environmental Protection Agency, Washington, D.C.
- 9 69 FR 52040. August 24, 2004. "Policy Statement on the Treatment of Environmental Justice
- 10 Matters in NRC Regulatory and Licensing Actions." Federal Register, U.S. Nuclear Regulatory
- 11 Commission, Washington, D.C.
- 12 72 FR 12705. March 19, 2007. "Design Basis Threat." Federal Register, U.S. Nuclear
- 13 Regulatory Commission, Washington, D.C.
- 14 73 FR 46204. August 8, 2008. "The Attorney General of Commonwealth of Massachusetts, the
- 15 Attorney General of California; Denial of Petitions for Rulemaking." Federal Register.
- 16 U.S. Nuclear Regulatory Commission, Washington, D.C.
- 17 74 FR 13926. March 27, 2009. "Power Reactor Security Requirements, Final Rule." Federal
- 18 Register. U.S. Nuclear Regulatory Commission, Washington, D.C. Accession No.
- 19 ML080570264.
- 20 75 FR 81037. December 23, 2010. "Waste Confidence Decision Update." Federal Register,
- 21 U.S. Nuclear Regulatory Commission, Washington, D.C.
- 22 AEC (U.S. Atomic Energy Commission). 1972. Environmental Survey of Transportation of
- 23 Radioactive Materials to and From Nuclear Power Plants. WASH-1238, Washington, D.C.
- 24 Available at http://www.osti.gov/energycitations/product.biblio.jsp?osti\_id=4569134.
- 25 American National Standards Institute/American Nuclear Society (ANSI/ANS). 1992. Design
- 26 Criteria for an Independent Spent Fuel Storage Installation (Dry Storage Type).
- 27 ANSI/ANS 57.9–1992, La Grange Park, Illinois. Available at
- 28 http://www.new.ans.org/store/i\_240185. Accession No. ML030560583.
- 29 ASME International. 2010. Rules for Construction of Overhead and Gantry Cranes (Top
- 30 Running Bridge, Multiple Girder). ASME NOG-1, New York, New York.
- 31 Bald and Golden Eagle Protection Act of 1940, as amended. 16 USC 668–668d, et seq.

- 1 Beitinger, T.L., W.A. Bennett, and R.W. McCauley. 2000. "Temperature Tolerances of North
- 2 American Freshwater Fishes Exposed to Dynamic Changes in Temperature." *Environmental*
- 3 Biology of Fishes 58:237–275, New York, New York.
- 4 Bender, M.A., T.R. Knutson, R.E. Tuleya, J.J. Sirutis, G.A. Vecchi, S.T. Garner, and I.M. Held.
- 5 2010. "Modeled Impact of Anthropogenic Warming on the Frequency of Intense Atlantic
- 6 Hurricanes." *Science* 327(5964):454–458, Washington, D.C.
- 7 Blue Ribbon Commission. 2012. Transportation and Storage Subcommittee Report to the Full
- 8 Commission: Updated Report. Washington, D.C. Available at
- 9 http://cybercemetery.unt.edu/archive/brc/20120620215746/http://brc.gov/sites/default/files/docu
- 10 ments/final\_updated\_ts\_report\_012612.pdf.
- 11 Christensen, M.R., D.C. Koelsch, L. Stewart, and M.A. McKinnon. 2000. Spent Nuclear Fuel
- 12 Dry Transfer System Cold Demonstration Project. INEEL/EXT-99-01335, Idaho National
- 13 Engineering and Environmental Laboratory, Idaho Falls, Idaho. Available at
- 14 <a href="http://www.inl.gov/technicalpublications/Documents/3318121.pdf">http://www.inl.gov/technicalpublications/Documents/3318121.pdf</a>.
- 15 Coates, C.W., B.L. Broadhead, A.M. Krichinsky, R.W. Leggett, M.B. Emmett, and J.B. Hines.
- 16 2005. Radiation Effects on Personnel Performance Capability and a Summary of Dose Levels
- 17 for Spent Research Reactor Fuels, ORNL/TM-2005/261, Oak Ridge, Tennessee.
- 18 Consumers Energy Company and Nuclear Management Company, LLC. 2001. Palisades
- 19 Nuclear Plant Biological Assessment of the 1999 Cooling Water Flow Increase at the Palisades
- 20 Plant, near South Haven, Michigan. Consumers Energy Company, Jackson, Michigan, and
- 21 Nuclear Management Company, LLC, Covert, Michigan.
- 22 DOE (U.S. Department of Energy). 1996. Dry Transfer System Topical Safety Analysis Report.
- Volume 2, Washington D.C. Accession No. ML060730037.
- 24 DOE (U.S. Department of Energy). 2002. Final Environmental Impact Statement for a Geologic
- 25 Repository for the Disposal of Spent Nuclear Fuel and High-Level Radioactive Waste at Yucca
- 26 Mountain, Nye County, Nevada. DOE/EIS-0250, Office of Civilian Radioactive Waste
- 27 Management, North Las Vegas, Nevada.
- 28 DOE (U.S. Department of Energy). 2012. Managing Aging Effects on Dry Cask Storage
- 29 Systems for Extended Long-Term Storage and Transportation of Used Fuel.
- 30 FCRD-USED-2012-000119, ANL-12/29, Washington, D.C. Available at
- 31 http://www.ipd.anl.gov/anlpubs/2012/07/73873.pdf.
- 32 Endangered Species Act of 1973. 16 USC 1531–1544.

- 1 Electric Power Research Institute (EPRI). 2002. "Water and Sustainability." Volume 3 of
- 2 U.S. Water Consumption for Power Production—The Next Half Century. Palo Alto, California.
- 3 Available at http://www.circleofblue.org/waternews/wp-content/uploads/2010/08/EPRI-Volume-
- 4 3.pdf.
- 5 Electric Power Research Institute (EPRI). 2010. *Industry Spent Fuel Storage Handbook*.
- 6 Palo Alto, California. Available at
- 7 <a href="http://www.epri.com/abstracts/Pages/ProductAbstract.aspx?ProductId=000000000001021048">http://www.epri.com/abstracts/Pages/ProductAbstract.aspx?ProductId=000000000001021048</a>.
- 8 EPA (U.S. Environmental Protection Agency). 1974. Information on Levels of Environmental
- 9 Noise Requisite to Protect Public Health and Welfare With an Adequate Margin of Safety.
- 10 550/9-74-004, Washington, D.C. Accession No. ML12241A393.
- 11 EPA (U.S. Environmental Protection Agency). 1991. Final Guidance on Emergency Authority
- 12 Under Section 1431 of the Safe Drinking Water Act. WSG 68, Washington, D.C. Available at
- 13 <a href="http://www.epa.gov/safewater/wsg/wsg">http://www.epa.gov/safewater/wsg/wsg</a> 68.pdf
- 14 EPA (U.S. Environmental Protection Agency). 2002. Case Study Analysis for the Proposed
- 15 Section 316(b) Phase II Existing Facilities Rule. EPA-821-R-02-002. Office of Science and
- 16 Technology, Washington, D.C. Available at
- 17 <a href="http://water.epa.gov/lawsregs/lawsguidance/cwa/316b/phase2/casestudy">http://water.epa.gov/lawsregs/lawsguidance/cwa/316b/phase2/casestudy</a> index.cfm.
- 18 EPA (U.S. Environmental Protection Agency). 2012. Inventory of U.S. Greenhouse Gas
- 19 Emissions and Sinks: 1990–2010. EPA 430–R12–001, Washington D.C. Available at
- 20 http://www.ntis.gov/search/product.aspx?ABBR=PB2012109114.
- 21 Exelon Generation Company, LLC, LaSalle County Station (Exelon). 2001. Letter from Exelon
- 22 to NRC dated August 17, 2001, regarding "Environmental Non-Routine Event Report for Exelon
- 23 Generation Company, LLC, LaSalle County Station." Marseilles, Illinois. Accession
- 24 No. ML012330070.
- 25 Exelon Generation Company, LLC, LaSalle County Station (Exelon). 2005. Letter from Exelon
- to NRC dated July 28, 2005, regarding "Environmental Non-Routine Event Report for Exelon
- 27 Generating Company, LLC Braidwood Station." Marseilles, Illinois. Accession
- 28 No. ML052160140.
- 29 FWS/NMFS (U.S. Fish and Wildlife Service/National Marine Fisheries Service). 1998.
- 30 Endangered Species Consultation Handbook, Procedures for Conducting Consultation and
- 31 Conference Activities Under Section 7 of the Endangered Species Act. Washington, D.C.
- 32 Accession No. ML12325A215.

- 1 GCRP (U.S. Global Change Research Program). 2009. Global Climate Change Impacts in the
- 2 United States. T.R. Karl, J.M. Melillo, and T.C. Peterson, eds. Cambridge University Press,
- 3 New York, New York. Available at http://downloads.globalchange.gov/usimpacts/pdfs/climate-
- 4 impacts-report.pdf. Accession No. ML100580077.
- 5 Hall, C.A.S., R. Howarth, B. Moore, III, and C.J. Vorosmarty. 1978. "Environmental Impacts of
- 6 Industrial Energy Systems in the Coastal Zone." Annual Review of Energy 3:395–475,
- 7 Palo Alto, California.
- 8 Magnuson-Stevens Fishery Conservation and Management Act of 1976. 16 USC 1801 et seq.
- 9 Migratory Bird Treaty Act of 1918. 16 USC 703–712.
- 10 National Environmental Policy Act of 1969 (NEPA). 42 USC 4321 et seq.
- 11 National Historic Preservation Act of 1966, as amended (NHPA). 16 USC 470 et seq.
- 12 NJ DEV v. NRC (New Jersey Department of Environmental Protection v. Nuclear Regulatory
- 13 Commission). 2009. No. 07–2271, US Court of Appeals, Third Circuit.
- 14 NRC (U.S. Nuclear Regulatory Commission). 1974. Design Basis Tornado for Nuclear Power
- 15 Plants. Regulatory Guide 1.76, Revision 0, Washington, D.C. Accession No. ML003740273.
- 16 NRC (U.S. Nuclear Regulatory Commission). 1975. Reactor Safety Study: An Assessment of
- 17 Accident Risks in U.S. Commercial Nuclear Power Plants. NUREG-75/014 (WASH-1400).
- 18 Washington, D.C. Available at <a href="http://www.nrc.gov/reading-rm/doc-collections/nuregs/staff/sr75">http://www.nrc.gov/reading-rm/doc-collections/nuregs/staff/sr75</a>
- 19 014/.
- 20 NRC (U.S. Nuclear Regulatory Commission). 1976. Flood Protection for Nuclear Plants.
- 21 Regulatory Guide 1.102, Washington, D.C. Accession No. ML003740308.
- 22 NRC (U.S. Nuclear Regulatory Commission). 1977. Final Environmental Statement on
- 23 Transportation of Radioactive Material by Air and Other Modes. NUREG-0170, Volume 1,
- 24 Washington, D.C. Accession No. ML12192A283.
- 25 NRC (U.S. Nuclear Regulatory Commission). 1984. Environmental Assessment for 10 CFR
- 26 Part 72 "Licensing Requirements for the Independent Storage of Spent Fuel and High-Level
- 27 Radioactive Waste." NUREG-1092, Washington, D.C. Accession No. ML091050510.
- 28 NRC (U.S. Nuclear Regulatory Commission). 1989. Regulatory Analysis for the Resolution of
- 29 Generic Issue 82, "Beyond Design Basis Accidents in Spent Fuel Pools." NUREG-1353,
- 30 Washington, D.C. Accession No. ML082330232.

- 1 NRC (U.S. Nuclear Regulatory Commission). 1991a. Environmental Assessment Related to
- 2 Construction and Operation of the Calvert Cliffs Independent Spent Fuel Storage Installation.
- 3 Washington, D.C. Accession No. ML022550053.
- 4 NRC (U.S. Nuclear Regulatory Commission). 1991b. Environmental Assessment Related to
- 5 Construction and Operation of the Fort St. Vrain Independent Spent Fuel Storage Installation.
- 6 Washington, D.C. Accession No. ML062710252.
- 7 NRC (U.S. Nuclear Regulatory Commission). 1991c. Offsite Dose Calculation Manual
- 8 Guidance: Standard Radiological Effluent Controls for Pressurized Water Reactors. Generic
- 9 Letter 89–01, Supplement No. 1, NUREG-1301, Washington, D.C. Accession No.
- 10 ML091050061.
- 11 NRC (U.S. Nuclear Regulatory Commission). 1991d. Offsite Dose Calculation Manual
- 12 Guidance: Standard Radiological Effluent Controls for Boiling Water Reactors. Generic
- 13 Letter 89–01, Supplement No. 1, NUREG-1302, Washington, D.C. Accession
- 14 No. ML031290469.
- 15 NRC (U.S. Nuclear Regulatory Commission). 1992. Environmental Assessment Related to
- 16 Construction and Operation of the Prairie Island Independent Spent Fuel Storage Installation.
- 17 Washington, D.C. Accession No. ML090260415.
- 18 NRC (U.S. Nuclear Regulatory Commission). 1996. Information Handbook on Independent
- 19 Spent Fuel Storage Installations. NUREG-1571, Washington, D.C. Accession.
- 20 No. ML003715365.
- 21 NRC (U.S. Nuclear Regulatory Commission). 2000. Radiological Consequence Analyses
- 22 Using Alternative Source Terms. Standard Review Plan. SRP-15.0.1, Revision 0.
- 23 NUREG-0800, Washington, D.C. Accession No. ML003734190.
- 24 NRC (U.S. Nuclear Regulatory Commission). 2001. Technical Study of Spent Fuel Accident
- 25 Risk at Decommissioning Nuclear Power Plants. NUREG-1738, Washington, D.C. Accession
- 26 No. ML010430066.
- 27 NRC (U.S. Nuclear Regulatory Commission). 2002a. Memorandum and Order [environmental
- 28 justice contention]. CLI-02-20, Washington, D.C. Accession No. ML022740427.
- 29 NRC (U.S. Nuclear Regulatory Commission). 2002b. Generic Environmental Impact Statement
- 30 for Decommissioning of Nuclear Facilities, Supplement 1: Regarding the Decommissioning of
- 31 Nuclear Power Reactors. NUREG-0586, Volumes 1 and 2, Washington, D.C. Accession
- 32 Nos. ML023470327, ML023500228.

- 1 NRC (U.S. Nuclear Regulatory Commission). 2003. Environmental Assessment Related to the
- 2 Construction and Operation of the Diablo Canyon Independent Spent Fuel Storage Installation.
- 3 Washington, D.C. Accession No. ML032970370.
- 4 NRC (U.S. Nuclear Regulatory Commission). 2004a. Environmental Impact Statement for the
- 5 Proposed Idaho Spent Fuel Facility at the Idaho National Engineering and Environmental
- 6 Laboratory in Butte County, Idaho. NUREG-1773. January. Washington, D.C. Available at
- 7 http://www.nrc.gov/reading-rm/doc-collections/nuregs/staff/sr1773/.
- 8 NRC (U.S. Nuclear Regulatory Commission). 2004b. Memorandum and Order [environmental
- 9 justice contention]. CLI-04-09, Washington, D.C. Accession No. ML040840319.
- 10 NRC (U.S. Nuclear Regulatory Commission). 2004c. Environmental Assessment for the
- 11 License Renewal of the General Electric Morris Operation Independent Spent Fuel Storage
- 12 Installation in Morris, Illinois. Washington, D.C. Accession No. ML043360415.
- 13 NRC (U.S. Nuclear Regulatory Commission). 2005a. Environmental Assessment Related to
- 14 the Construction and Operation of the Humboldt Bay Independent Spent Fuel Storage
- 15 Installation. Washington, D.C. Accession No. ML052430106.
- 16 NRC (U.S. Nuclear Regulatory Commission). 2005b. Environmental Assessment Related to
- 17 the Renewal of the H.B. Robinson Steam Electric Plant, Unit No. 2 Independent Spent Fuel
- 18 Storage Installation License, Special Nuclear Material License No. SNM-2502.
- 19 Washington, D.C. Accession No. ML050700137.
- 20 NRC (U.S. Nuclear Regulatory Commission). 2005c. Environmental Assessment Related to
- 21 the Renewal of the License for the Surry Independent Spent Fuel Storage Installation.
- 22 Washington, D.C. Accession No. ML040560238.
- 23 NRC (U.S. Nuclear Regulatory Commission). 2005d. Letter from L. Reyes to J. Wells dated
- 24 March 25, 2005, regarding Draft Report, "NRC Needs to Do More to Ensure that Power Plants
- are Effectively Controlling Spent Nuclear Fuel (GAO-05-339)." Washington, D.C. Accession
- 26 No. ML050690092.
- 27 NRC (U.S. Nuclear Regulatory Commission). 2006a. Liquid Radioactive Release Lessons
- 28 Learned Task Force Final Report. Washington, D.C. Accession No. ML062650312.
- 29 NRC (U.S. Nuclear Regulatory Commission). 2006b. Environmental Impact Statement for an
- 30 Early Site Permit (ESP) at the Exelon ESP Site, Final Report. NUREG-1815, Volume 1,
- 31 Washington, D.C. Accession No. ML061930264.

- 1 NRC (U.S. Nuclear Regulatory Commission). 2006c. Final Environmental Statement for an
- 2 Early Site Permit (ESP) at the North Anna ESP Site. NUREG-1811, Volume 1,
- 3 Washington, D.C. Accession No. ML063480261.
- 4 NRC (U.S. Nuclear Regulatory Commission). 2007a. Generic Environmental Impact Statement
- 5 for License Renewal of Nuclear Plants, Supplement 29, Regarding Pilgrim Nuclear Power
- 6 Station, Final Report. NUREG-1437, Volume 1, Washington, D.C. Accession
- 7 No. ML071990020.
- 8 NRC (U.S. Nuclear Regulatory Commission). 2007b. Standard Review Plan for the Review of
- 9 Safety Analysis Reports for Nuclear Power Plants: LWR Edition. NUREG-0800, Revision 6,
- 10 Washington, D.C.
- 11 NRC (U.S. Nuclear Regulatory Commission). 2007c. Design-Basis Tornado and Tornado
- 12 Missiles for Nuclear Power Plants. Regulatory Guide 1.76, Revision 1, Washington, D.C.
- 13 Accession No. ML070360253.
- 14 NRC (U.S. Nuclear Regulatory Commission). 2007d. Seismic Design Classification.
- 15 Regulatory Guide 1.29, Revision 4, Washington, D.C. Accession No. ML070310052.
- 16 NRC (U.S. Nuclear Regulatory Commission). 2007e. Quality Group Classifications and
- 17 Standards for Water-, Steam-, and Radioactive-Waste-Contaminating Components of Nuclear
- 18 Power Plants. Regulatory Guide 1.26, Revision 4, Washington, D.C. Accession
- 19 No. ML070290283.
- 20 NRC (U.S. Nuclear Regulatory Commission). 2007f. A Pilot Probabilistic Risk Assessment of a
- 21 Dry Cask Storage System at a Nuclear Power Plant. NUREG-1864, Washington, D.C.
- 22 Accession No. ML071340012.
- 23 NRC (U.S. Nuclear Regulatory Commission). 2007g. Memorandum and Order [Oyster Creek].
- 24 Amergen Energy Co., LLC, CLI-07-08, Washington, D.C. Accession No. ML070570511.
- 25 NRC (U.S. Nuclear Regulatory Commission). 2007h. Memorandum and Order [Grand Gulf
- 26 contention]. CLI-07-10, Washington, D.C. Accession No. ML070570536.
- 27 NRC (U.S. Nuclear Regulatory Commission). 2007i. Supplement to the Environmental
- 28 Assessment and Final Finding of No Significant Impact Related to the Construction and
- 29 Operation of the Diablo Canyon Independent Spent Fuel Storage Installation. Washington, D.C.
- 30 Accession No. ML072400511.

#### Environmental Impacts of At-Reactor Continued Storage of Spent Fuel

- 1 NRC (U.S. Nuclear Regulatory Commission). 2008a. Generic Environmental Impact Statement
- 2 for License Renewal of Nuclear Plants, Supplement 32 Regarding Wolf Creek Generating
- 3 Station. NUREG-1437, Washington, D.C. Available at http://www.nrc.gov/reading-rm/doc-
- 4 collections/nuregs/staff/sr1437/supplement32/.
- 5 NRC (U.S. Nuclear Regulatory Commission). 2008b. Final Environmental Statement for an
- 6 Early Site Permit (ESP) at the Vogtle Electric Generating Plant Site. NUREG-1872, Volume 1,
- 7 Washington, D.C. Accession No. ML082240145.
- 8 NRC (U.S. Nuclear Regulatory Commission). 2008c. Memorandum and Order [Diablo Canyon
- 9 ISFSI]. Pacific Gas & Electric Co., CLI-08-01, Washington, D.C. Accession No.
- 10 ML080150364.
- 11 NRC (U.S. Nuclear Regulatory Commission). 2009a. Environmental Assessment for the
- 12 Amendment of U.S. Nuclear Regulatory Commission License No. SNM-2506 for Prairie Island
- 13 Independent Spent Fuel Storage Installation. Washington, D.C. Accession No. ML093080494.
- 14 NRC (U.S. Nuclear Regulatory Commission). 2009b. Environmental Assessment for the
- 15 Renewal of U.S. Nuclear Regulatory Commission License No. SNM-2503 for Oconee Nuclear
- 16 Station Independent Spent Fuel Storage Installation. Washington, D.C. Accession
- 17 No. ML091340557.
- 18 NRC (U.S. Nuclear Regulatory Commission). 2010. Memo from P. Hiland to B.W. Sheron
- 19 dated September 2, 2010, regarding Safety/Risk Assessment Results for Generic Issue 199,
- 20 "Implications of Updated Probabilistic Seismic Hazard Estimates in Central and Eastern
- 21 United States on Existing Plants." Washington, D.C. Package Accession No. ML100270582.
- 22 NRC (U.S. Nuclear Regulatory Commission). 2011a. Environmental Impact Statement for the
- 23 Combined License (COL) for Calvert Cliffs Nuclear Power Plant Unit 3. NUREG-1936,
- Volumes 1 and 2, Washington, D.C. Accession Nos. ML11129A167, ML11129A179.
- 25 NRC (U.S. Nuclear Regulatory Commission). 2011b. Senior Management Review of Overall
- 26 Regulatory Approach to Groundwater Protection. SECY-11-0019, Washington, D.C.
- 27 Accession No. ML110050525.
- 28 NRC (U.S. Nuclear Regulatory Commission). 2011c. Draft Environmental Impact Statement for
- 29 Combined Licenses (COLs) for William States Lee III Nuclear Station Units 1 and 2.
- 30 NUREG-2111, Volumes 1 and 2, Washington, D.C. Accession Nos. ML11343A010,
- 31 ML11343A011.

#### Environmental Impacts of At-Reactor Continued Storage of Spent Fuel

- 1 NRC (U.S. Nuclear Regulatory Commission). 2011d. Final Environmental Statement for the
- 2 Combined Licenses (COLs) for Virgil C. Summer Nuclear Station, Units 2 and 3.
- 3 NUREG-1939, Volumes 1 and 2, Washington, D.C. Accession Nos. ML11098A044,
- 4 ML11098A057.
- 5 NRC (U.S. Nuclear Regulatory Commission). 2011e. Final Environmental Statement for the
- 6 Combined Licenses (COLs) for South Texas Project Electric Generating Station Units 3 and 4.
- 7 NUREG-1937, Washington, D.C. Accession No. ML11049A000.
- 8 NRC (U.S. Nuclear Regulatory Commission). 2011f. Final Environmental Impact Statement for
- 9 Combined Licenses (COLs) for Comanche Peak Nuclear Power Plant, Units 3 and 4.
- 10 NUREG-1943, Volumes 1 and 2. Washington, D.C. Accession Nos. ML11131A001,
- 11 ML11131A002.
- 12 NRC (U.S. Nuclear Regulatory Commission). 2011g. Fact Sheet on Seismic Issues for Nuclear
- 13 Power Plants. Washington, D.C. Accession No. ML081620327.
- 14 NRC (U.S. Nuclear Regulatory Commission). 2011h. Revision 1 Addressing the Construction
- 15 and Preconstruction Activities, Greenhouse Gas Issues, General Conformity Determinations,
- 16 Environmental Justice, the Need for Power, Cumulative Impact Analysis and Cultural/Historical
- 17 Resources Analysis Issues in Environmental Impact Statements. Washington, D.C. Accession
- 18 No. ML110380369.
- 19 NRC (U.S. Nuclear Regulatory Commission). 2012a. Environmental Assessment for the
- 20 Proposed Renewal of U.S. Nuclear Regulatory Commission License No. SNM-2505 for
- 21 Calvert Cliffs Nuclear Power Plant, LLC's Independent Spent Fuel Storage Installation.
- Washington, D.C. Accession No. ML121220084.
- 23 NRC (U.S. Nuclear Regulatory Commission). 2012b. Occupational Radiation Exposure at
- 24 Commercial Nuclear Power Reactors and Other Facilities 2010: Forty-Third Annual Report.
- 25 NUREG-0713, Volume 32, Washington, D.C. Available at <a href="http://www.nrc.gov/reading-rm/doc-25">http://www.nrc.gov/reading-rm/doc-25</a>
- 26 collections/nuregs/staff/sr0713/v32/.
- 27 NRC (U.S. Nuclear Regulatory Commission). 2012c. Central and Eastern United States
- 28 Seismic Source Characteristics for Nuclear Facilities. NUREG-2115, Washington, D.C.
- 29 Package Accession No. ML12048A776.
- 30 NRC (U.S. Nuclear Regulatory Commission). 2012d. Request for Information Pursuant to
- 31 Title 10 of the Code of Federal Regulations 50.54(f) Regarding Recommendations 2.1, 2.3, and
- 32 9.3 of the Near-Term Task Force Review of Insights From the Fukushima Dai-Ichi Accident.
- Washington, D.C. Accession No. ML12053A340.

#### Environmental Impacts of At-Reactor Continued Storage of Spent Fuel

- 1 NRC (U.S. Nuclear Regulatory Commission). 2013a. Generic Environmental Impact Statement
- 2 for License Renewal of Nuclear Plants. NUREG-1437, Revision 1, Washington, D.C. Package
- 3 Accession No. ML13107A023.
- 4 NRC (U.S. Nuclear Regulatory Commission). 2013b. Environmental Impact Statement for the
- 5 Combined License (COL) for Enrico Fermi Unit 3 Final Report. NUREG-2105, Volumes 1 and
- 6 2. Washington, D.C. Accession Nos. ML12307A172, ML12307A176.
- 7 NRC (U.S. Nuclear Regulatory Commission). 2013c. Generic Issue Management Control
- 8 System Report for Fiscal Year 2013 1st Quarter. GI-204 Flooding of Nuclear Power Plant Sites
- 9 Following Upstream Dam Failure, Washington, D.C. Accession No. ML13007A492.
- 10 Prasad, R., L. Hibler, A. Coleman, and D. Ward. 2011. Design-Basis Flood Estimation for Site
- 11 Characterization at Nuclear Power Plants in the United States of America. NUREG/CR-7046.
- 12 U.S. Nuclear Regulatory Commission, Washington, D.C. Accession No. ML11321A195.
- 13 Resource Conservation and Recovery Act (RCRA) of 1976. 42 USC 6901, et seq. (1976)
- 14 Safe Drinking Water Act. 1974. 42 USC 300.
- 15 San Luis Obispo Mothers for Peace v. Nuclear Regulatory Commission (NRC). 2011.
- 16 No. 08-75058, 635 F.3d 1109, U.S. Court of Appeals, Ninth Circuit.
- 17 Transnuclear, Inc. 2004. Final Safety Analysis Report. Volume 3 of 4, Appendix M,
- 18 Standardized NUHOMS® Horizontal Modular Storage System for Irradiated Nuclear Fuel
- 19 Hawthorne, New York. Accession No. ML051040570.
- 20 Washington State Department of Transportation. 2013. Biological Assessment Preparation for
- 21 Transportation Projects Advanced Training Manual Version 2013. Olympia, Washington.
- 22 Available at <a href="http://www.wsdot.wa.gov/Environment/Biology/BA/BAguidance.htm#manual">http://www.wsdot.wa.gov/Environment/Biology/BA/BAguidance.htm#manual</a>.

September 2013 4-103 Draft NUREG-2157

### 5.0 Environmental Impacts of Away-From-Reactor Storage

- 3 This chapter evaluates the environmental impacts of continued away-from-reactor storage of
- 4 spent nuclear fuel (spent fuel) in an independent spent fuel storage installation (ISFSI) beyond
- 5 the licensed life for operation of a reactor during the timeframes considered in this draft "Waste
- 6 Confidence Generic Environmental Impact Statement" (draft GEIS).
- 7 No away-from-reactor ISFSIs of the size considered in this chapter have been constructed in
- 8 the United States; however, the U.S. Nuclear Regulatory Commission (NRC) has issued a
- 9 license to Private Fuel Storage, LLC (PFS) to construct and operate the Private Fuel Storage
- 10 Facility (PFSF) on the Reservation of the Skull Valley Band of Goshute Indians in Tooele
- 11 County, Utah (NRC 2006a).1
- 12 For the purposes of evaluating the environmental impacts of continued storage of spent nuclear
- 13 fuel at an away-from-reactor ISFSI, the NRC evaluates the impacts of a facility of the same size
- 14 as the proposed PFS ISFSI. To perform this evaluation, the NRC makes the following
- 15 assumptions:

16

17

18

19

20

21

22

23

24

25

26

1

2

- The ISFSI would have the same capacity as that analyzed for the PFSF, which was designed to store up to 40,000 MTU of spent fuel. This amount of spent fuel is more than half of the amount generated to date by commercial reactors in the United States, and more than twice as much as the amount in dry storage based on the most recent data (NRC 2013a). The amount of fuel storage (40,000 MTU) evaluated for the away-from-reactor ISFSI would represent all of the spent fuel from multiple reactor sites.
- The ISFSI would be of approximately the same physical size as that analyzed for the PFSF, which would have been built on a fenced 300-ha (820-ac) site; the actual storage facilities would have been built on a 40-ha (99-ac) portion of the site. The onsite facilities (e.g., buildings and storage pads) for the ISFSI would be similar to those for the PFSF. This aligns with the preceding assumption.

<sup>&</sup>lt;sup>1</sup> Although a license was issued, the PFSF was never constructed, and by letter dated December 20, 2012, PFS requested that the NRC terminate the license for its proposed away-from-reactor ISFSI (PFS 2012). Although the facility was not constructed, the NRC determined that there was reasonable assurance that (1) the activities authorized by the PFSF license could be conducted without endangering the health and safety of the public, and (2) these activities would be conducted in compliance with the applicable regulations of 10 CFR Part 72 (NRC 2006a). See also Appendix B, Section B.3.2.2, of this draft GEIS. In addition, the U.S. Department of Energy has indicated that a storage facility of this type is part of its plan to respond to the recommendations of the "Blue Ribbon Commission on America's Nuclear Future" (DOE 2013).

#### Environmental Impacts of Away-From-Reactor Storage

20

21

22

23

24

25

26

27

28

29

30

31 32

33 34

35

36 37

- The ISFSI would require a dry transfer system (DTS) similar to that described in
   Section 2.1.4 of this draft GEIS for the long-term storage and indefinite storage timeframes.
   The DTS is assumed to be built sometime after the ISFSI is built because it would not be needed immediately.
- Construction and operation of the ISFSI would be similar to that analyzed for the PFSF and
   would require workforces similar in size to those described for the PFSF, consistent with the
   first assumption above.
- No specific location is used by the NRC in the evaluation of an away-from-reactor ISFSI.
   However, the location of the ISFSI would be chosen to meet the siting evaluation factors in Title 10 of the *Code of Federal Regulations* Part 72, Subpart E (10 CFR Part 72, Subpart E).

   For example, a site would be deemed unsuitable if adequate protection cannot be provided for design basis external events. The NRC would also consider characteristics such as population density, seismicity, and flooding potential as part of its evaluation of a proposed ISFSI site.
- The location of the ISFSI would likely be chosen to minimize the environmental impacts.
   Consultation, permitting, and other interactions with water-management agencies,
   ecological resource management agencies, State or Tribal Historic Preservation Officers,
   and others would ensure that significant impacts are avoided. The NRC assumes that an
   applicant would consider these factors in selecting a site.
  - The NRC believes that these assumptions are reasonable and provide an acceptable basis for developing a generic evaluation of away-from-reactor storage of spent fuel. The NRC makes no assumptions about when the ISFSI might be built. While the NRC assumes that any proposed away-from-reactor ISFSI would likely be similar to the assumed generic facility described above from the standpoint of the size, operational characteristics, and location of the facility, the NRC would evaluate the site-specific impacts of the construction and operation of any proposed facility as part of that facility's licensing process. In this chapter, the term ISFSI refers to all of the original facilities that would be built (i.e., storage pads, casks, and canister transfer building), and the DTS is addressed separately because the NRC assumes that it would be added after the ISFSI would be placed into operation.
  - In addition to the assumptions discussed above, the analysis of the environmental impacts of an away-from-reactor ISFSI are based, in general, on the description of the affected environment provided and discussed in Sections 3.1 through 3.16 for at-reactor spent fuel storage. However, some aspects of the discussions are not applicable, or are not applicable in the same way, for an away-from-reactor ISFSI. The NRC analysis will be based on the following differences:
    - Portions of the discussion of at-reactor spent fuel storage address facilities that are in semiurban areas. However, the NRC assumes that an away-from-reactor ISFSI will be built in an area of low population density.

Draft NUREG-2157 5-2 September 2013

Environmental Impacts of Away-From-Reactor Storage

- Portions of the discussion of at-reactor spent fuel storage start from an assumption that socioeconomic conditions and infrastructure (e.g., access roads) have been established prior to the short-term storage timeframe due to the presence of an existing nuclear power plant. For an away-from-reactor ISFSI, the NRC assumes conditions typical in remote areas (e.g., limited pre-existing road infrastructure).
  - Portions of the discussion of at-reactor spent fuel storage start from an assumption that
    certain site conditions (e.g., proximity to major waterbodies and associated historic and
    cultural resources) are related to the way nuclear power plants are sited. Those conditions
    likely would not be applicable to an away-from-reactor ISFSI. For an away-from-reactor
    ISFSI, NRC assumes that the site selection would be adjusted to minimize impacts on local
    resources, including historic and cultural resources and special status species and habitats,
    while acknowledging that in some cases avoiding impacts may not be possible.
  - Portions of the discussion of at-reactor spent fuel storage assume pre-existing programs
    associated with operating reactors (e.g., radiological environmental monitoring program and
    monitoring for decommissioning) that would exist in a somewhat different form for an awayfrom-reactor ISFSI. For an away-from-reactor facility, NRC bases its evaluation of the
    impacts of public and occupational doses on the limits and radiological monitoring
    requirements in 10 CFR Part 72 and 10 CFR Part 20 that are applicable to an away-fromreactor ISFSI.
  - Portions of the discussion of at-reactor spent fuel storage focus on issues related to reactor plant systems (e.g., cooling-water systems, liquid and gaseous radioactive waste, and transmission lines), which would not be applicable for an away-from-reactor ISFSI. For an away-from-reactor facility, NRC bases its evaluation of impacts on the systems and supporting facilities that are expected at such an installation.
- With these exceptions, the NRC used the descriptions of the affected environment in
- Sections 3.1 through 3.16 in its evaluation of the environmental impacts of an away-from-reactor
- 27 ISFSI.

1

2

3

4

5

6

7

8

9

10

11 12

13

14

15

16

17

18 19

20

21

22

23

24

- 28 Major features of the away-from-reactor ISFSI include the canister transfer building, the DTS,
- 29 the storage casks, and the storage pads. The canister transfer building is used to receive
- 30 shipping casks and to move spent fuel canisters from the shipping casks to storage casks for
- 31 movement to the pads. The building would also be used to move spent fuel canisters from the
- 32 storage casks into shipping casks for the shipment of the spent fuel to the repository. The
- canister transfer building would be used in the early years and toward the end of the ISFSI's
- 34 operational period, recognizing that the shipment of the fuel from the reactors to the ISFSI might
- occur over a period of 20 or more years. Shipment of the fuel from the ISFSI to the repository
- 36 would occur over a similar timeframe. The DTS is designed to handle spent fuel outside the
- 37 storage canister, i.e., to move the fuel into a new canister if monitoring identifies the need to

#### Environmental Impacts of Away-From-Reactor Storage

- 1 replace the old canister. The DTS is used on an as-needed basis and would likely be built
- 2 sometime after the ISFSI begins operations and would be used over the life of the ISFSI.
- 3 The potential impacts from transportation of spent fuel from an away-from-reactor ISFSI to a
- 4 repository are evaluated in Chapter 6 as part of cumulative impacts. Transportation of spent
- 5 fuel to an away-from-reactor storage facility is evaluated in Section 5.16.
- 6 The NRC does not evaluate the impacts of decommissioning of the away-from-reactor ISFSI
- 7 and DTS in this chapter. The impacts of these activities are considered in the cumulative
- 8 impacts analysis in Chapter 6.
- 9 For the short-term storage timeframe (see Section 1.8.2), the NRC evaluates the impacts of
- 10 continued storage of spent fuel 60 years beyond the licensed life for operations of a reference
- 11 reactor. The NRC assumes that a repository would become available by the end of this 60-year
- 12 timeframe.
- 13 Short-term storage of spent fuel for 60 years beyond licensed life for operations at an away-
- 14 from-reactor ISFSI includes the following:
- construction and continued operation of the ISFSI
- routine maintenance and monitoring of the ISFSI
- cask handling and transfers
- 18 For the long-term storage timeframe, the NRC evaluates the impacts of continued storage for
- 19 another 100 years after short-term storage. The NRC assumes that a repository would become
- 20 available by the end of this 100-year timeframe and that the oldest fuel would be transferred to
- 21 the repository first.
- 22 Long-term storage activities include the following:
- continued operation and routine maintenance and monitoring of the away-from-reactor ISFSI
- construction and operation of a DTS<sup>2</sup>
- one-time replacement of the ISFSI (i.e., replacement of casks and canisters, concrete pads, and canister transfer building) and the DTS (see Section 1.8.2)

<sup>&</sup>lt;sup>2</sup> A licensee would have to request authorization from the NRC to build and operate the DTS, either during initial licensing of the ISFSI, or as a later, separate action. As part of its review of such a request, the NRC would have to consider any associated environmental impacts pursuant to 10 CFR Part 51.

Environmental Impacts of Away-From-Reactor Storage

- 1 For the indefinite storage timeframe, the NRC has also evaluated the environmental
- 2 consequences within each resource area for a scenario assuming a repository does not become
- 3 available, thus requiring indefinite onsite storage. Although the NRC does not believe this
- 4 scenario is reasonably foreseeable (see Section 1.2 of this draft GEIS), impact determinations
- 5 for indefinite storage and fuel handling at an away-from-reactor ISFSI have been made for each
- 6 resource area. The activities associated with indefinite storage are the same as those for the
- 7 long-term storage timeframe, except that they would occur repeatedly due to the lack of a
- 8 repository. As discussed in Chapter 1, the ISFSI (i.e., casks and canisters, concrete pads, and
- 9 canister transfer building) and the DTS would be replaced on a 100-year cycle.
- 10 Sections 5.1 through 5.19 evaluate potential impacts on various resource areas, such as land
- use, air quality, and water quality. Within each resource area, the NRC provides an analysis of
- 12 the potential impacts and an impact determination SMALL, MODERATE, LARGE for each
- 13 timeframe. For some resource areas, the impact determination language is specific to the
- authorizing regulation or statute (e.g., "not likely to adversely affect" for endangered species).
- 15 Section 5.20 provides a summary of the environmental impacts.

### 16 **5.1 Land Use**

- 17 This section describes land-use impacts caused by the continued storage of spent fuel at an
- 18 away-from-reactor ISFSI.

### 19 5.1.1 Short-Term Storage

- 20 The environmental impacts on land use from the construction and operation of an away-from-
- reactor storage facility are based on a facility similar to the PFSF (NRC 2001), built at a location
- 22 selected based on the assumptions presented above. The ISFSI would be designed to store up
- to 40,000 MTU of spent fuel on a fenced 300-ha (820-ac) site. Storage pads for the canisters
- and some support facilities would be located on a 40-ha (99-ac) restricted access area within
- 25 the site.
- 26 Construction activities associated with the ISFSI would be limited to the immediate area of the
- 27 ISFSI site and would primarily consist of clearing, excavation, and grading of the 40-ha [99-ac]
- 28 restricted access area where the storage pads and major buildings would be located. In
- 29 addition, one or more access roads and a rail spur would likely have to be either built or
- improved. Based on its past experience and judgment, the NRC assumes that (1) disturbed
- 31 areas around the ISFSI site and associated corridors would be graded and reseeded after
- 32 construction is completed, (2) permits<sup>3</sup> would require best management practices (BMPs) such
- 33 as construction of flood diversion berms to control erosion and the installation of silt fencing and

<sup>&</sup>lt;sup>3</sup> For example, the licensee of each site would have to obtain a National Pollutant Discharge Elimination System permit that would include requirements to minimize the impacts of stormwater runoff.

#### Environmental Impacts of Away-From-Reactor Storage

- 1 sediments traps to stabilize disturbed soils would be implemented to reduce land-use impacts,
- 2 and (3) the 40-ha (99--ac) restricted access area would be enclosed with chain-link security
- 3 fencing. For the PFSF, the total amount of land disturbed for construction, including the access
- 4 road and rail line, was 408 ha (1,008 ac) and the rail line represented more than three-quarters
- of the land disturbed. Of the land disturbed, 288 ha (713 ac) was to be revegetated after
- 6 construction and 120 ha (295 ac) was expected to remain cleared; the rail line represented
- 7 more than half of that value (NRC 2001). Although these numbers are specific to the PFSF
- 8 analysis, based on the assumptions presented in the introduction to this chapter, they provide a
- 9 reasonable representation of the amount of land disturbance that could be expected at another
- 10 location because the rail line was fairly long at 51 km (32 mi).
- 11 Construction of the proposed ISFSI would change the nature of land use within the site
- boundary and along the access corridors. While this change would be qualitatively substantial
- 13 (e.g., from agricultural to industrial), the land parcel is assumed to be sufficiently remote and
- relatively small (compared, for example, to any surrounding county) so that no quantitatively
- 15 significant impact would occur. By way of comparison, for the Levy Nuclear Plant, the NRC
- 16 concluded that the land-use impacts for the plant (not including transmission lines) "would not
- 17 noticeably alter the existing land uses within the vicinity and region." The Levy project (not
- including transmission lines) would have affected just over 405 ha (1,000 ac) (NRC 2012b).
- 19 Operation of the proposed ISFSI would involve transportation of spent fuel from reactors to the
- 20 ISFSI and receiving, transferring, and storing the spent fuel. Impacts on land use during ISFSI
- 21 operations would create no additional impacts on land use beyond those for the construction of
- 22 the facility. This generic analysis and associated findings are consistent with the findings for the
- 23 PFSF (NRC 2001).

27

- 24 Based on its review, the NRC concludes that the impacts on land use from the construction and
- operation of an away-from-reactor ISFSI would be SMALL. This is because the land parcel for
- the ISFSI is assumed to be remote and relatively small.

#### 5.1.2 Long-Term Storage

- 28 As discussed in the introduction to this chapter, the NRC assumes that a DTS is constructed as
- 29 part of an away-from-reactor ISFSI. The NRC also assumes that the DTS will be built inside the
- 30 confines of the ISFSI's 40-ha (99-ac) restricted area a reasonable assumption considering the
- 31 small area (0.04 ha [0.1 ac]) required for the DTS basemat and 0.7 ha (2 ac) for the DTS
- 32 security zone. The DTS would be used to facilitate transfer of the spent fuel canister from one
- 33 cask to another, retrieve and repackage spent fuel, or replace damaged canisters or packages
- 34 identified during visual inspections. Construction and operation of a DTS at an away-from-
- reactor ISFSI would be based on Section 2.1.4 of this draft GEIS.

Environmental Impacts of Away-From-Reactor Storage

- 1 By comparison, the canister transfer building at the PFSF would have been a fully enclosed
- 2 high-bay building equipped with cask transfer and handling equipment (e.g., overhead and
- 3 gantry cranes) and radiation-shielded transfer cells for transferring the spent fuel canisters from
- 4 shipping casks to the storage casks (NRC 2001). The building would have occupied about
- 5 0.5 ha (1.2 ac) within the 40-ha (99-ac) restricted access area where the storage pads, major
- 6 buildings, and access roads would have been located (NRC 2001). It is possible such a
- 7 building would be equipped or could be retrofitted with the necessary equipment for retrieval
- 8 and repackaging of spent fuel. However, for the purposes of the analysis in this draft GEIS, the
- 9 NRC assumes that a separate DTS will be constructed.
- 10 The NRC assumes that construction of a DTS would take 1 to 2 years based on a construction
- schedule similar to that for the canister transfer building at the PFSF, which was estimated to
- take approximately 18 months (NRC 2001). Construction equipment would be used to grade
- and level the DTS site and excavate the facility foundation. Construction of the DTS structures
- would disturb about 0.04 ha (0.1 ac) of land. In addition, the NRC expects that land adjacent to
- 15 a DTS would be disturbed for a construction laydown area. Based on its past experience and
- judgment, the NRC assumes that after the construction of the DTS is completed (i.e., about 1 to
- 17 2 years), the construction laydown area would be reclaimed and revegetated. The DTS would
- 18 be built within an area for which access is already restricted, and it would represent a small
- 19 increase in the amount of land that is disturbed within that restricted area.
- 20 The NRC assumes that aging management would require the replacement of an away-from-
- 21 reactor ISFSI (i.e., the concrete storage casks and concrete storage pads, and canister transfer
- 22 building) and the DTS during long-term storage. The replacement facilities would likely be
- 23 constructed on land near the existing facilities. The old facilities would most likely be
- demolished and the land reclaimed. Regardless, this land would be inside the 40-ha (99-ac)
- restricted area and it would be unavailable for other uses for as long as the ISFSI exists.
- 26 In conclusion, construction of a DTS would disturb a small portion of the land committed for an
- 27 away-from-reactor ISFSI. Operational impacts would include continuing to restrict access to the
- 28 facility site and use of the site for spent fuel transfer, handling, repackaging, and aging
- 29 management. To minimize land-use impacts from replacing storage casks, storage pads, the
- 30 canister transfer building, and the DTS, replacement facilities would likely be constructed on
- 31 land near the existing facilities. Therefore, the NRC concludes that the impact on land use from
- 32 long-term storage of spent fuel at an away-from-reactor ISFSI would be SMALL.

#### 5.1.3 Indefinite Storage

33

- 34 This section describes the potential environmental impacts on land use if a repository is not
- 35 available to accept spent fuel. For this analysis, the NRC assumes that spent fuel would
- 36 continue to be stored at an away-from-reactor ISFSI indefinitely.

#### Environmental Impacts of Away-From-Reactor Storage

- 1 The environmental impacts on land use from continued operation of dry cask storage of spent
- 2 fuel at an away-from-reactor ISFSI if a repository is not available would be similar to those
- 3 described in Section 5.1.2. All operations and maintenance activities would occur inside the
- 4 40-ha (99-ac) restricted area, which would remain unavailable for other uses for as long as the
- 5 ISFSI exists. These activities would occur repeatedly because the spent fuel would remain at
- 6 the facility indefinitely.
- 7 In conclusion, continued storage of spent fuel in an away-from-reactor ISFSI indefinitely (i.e., if a
- 8 repository is not available) would affect only a small portion of the total land area developed for
- 9 the storage facility and would not change land-use conditions. Therefore, NRC concludes that
- 10 the environmental impacts on land use from indefinite storage of spent fuel at an away-from-
- 11 reactor ISFSI would be SMALL.

### 12 **5.2 Socioeconomics**

- 13 This section describes socioeconomic impacts caused by the continued storage of spent fuel at
- 14 an away-from-reactor ISFSI. Several types of impacts could occur, including impacts on
- population, economy, housing, education, and public services.

#### 16 **5.2.1 Short-Term Storage**

- 17 Construction activities would be temporary and would occur mainly within the boundaries of the
- 18 ISFSI site. As discussed in the introduction to this chapter, the NRC used the characteristics of
- 19 the PFSF (e.g., land area affected and size of workforce) in its analyses. There would be
- 20 incremental changes to offsite services to support construction activities, such as the
- 21 transportation of construction materials. Most of the construction workforce (255 workers at its
- 22 peak) is expected to come from within the region, and those workers who might relocate to the
- region would represent a small percentage of the surrounding area's population base. Because
- of the relatively short duration of the construction project, few, if any, of the workers who migrate
- 25 to work at the site would be accompanied by their families. As a result, the impacts on housing,
- 26 education, and public services are expected to be minor. Aside from the direct impacts
- associated with the project, there would also be indirect impacts from jobs created in the area.
- 28 For example, the purchase of goods by workers onsite and in the local community could create
- additional jobs. However, unlike jobs associated directly with the construction of the ISFSI,
- 30 indirect jobs are more likely to be filled by local residents. Because the number of workers is
- 31 small, the impacts on the local and regional economy and services would be minor.
- 32 During ISFSI operation, employees would continue to maintain, monitor, and inspect the facility.
- 33 The NRC estimates that the number of operations workers would be around 43 based on the
- 34 PFSF environmental impact statement (EIS) (NRC 2001). In contrast to construction, for which
- workers may or may not relocate, workers employed for the operation of the storage facility, if

Environmental Impacts of Away-From-Reactor Storage

- 1 they were not from the local area, would be expected to move into the area with their families.
- 2 Again, because the number of workers is small, the impacts on the population and services
- 3 would be minor.
- 4 Local and State governmental agencies would receive tax payments from the ISFSI licensee.
- 5 The impact of the payments would depend on a number of factors, including the pre-existing
- 6 economic conditions. If the local jurisdiction(s) already have a significant tax base, then the
- 7 addition of taxes from the ISFSI would have a minor beneficial impact. But if the pre-existing
- 8 local tax base was small, then the NRC would conclude that the new tax revenue would have a
- 9 significant beneficial impact. For the PFSF, the NRC concluded that there would be a large
- 10 impact on the Skull Valley Band and on Tooele County from the payments made by PFS (NRC
- 11 2001). Based on the assumption that any away-from-reactor ISFSI would be built in an area
- with low population density, the NRC concludes that local impacts on the economy would be
- 13 significant and beneficial, but that the beneficial impacts beyond the host jurisdiction would be
- 14 minor.
- 15 In the PFSF EIS, the NRC concluded that construction and operation of away-from-reactor
- storage would have SMALL impacts on the local population, housing, education, and public
- 17 services (NRC 2001). Considering the very sparse population around the PFS site (30 persons
- on the Reservation and a total of about 150 persons in all of Skull Valley), the NRC concludes
- 19 that the impacts at any site would be similar to those described for the PFSF. Based on the
- 20 small workforce required for construction and operations of an away-from-reactor facility, and
- 21 any associated indirect impacts on public services, housing, and education, the NRC concludes
- 22 that the impacts of construction and operation of a storage facility on those resources would be
- 23 SMALL. Beneficial impacts on the economy would be LARGE in the local area.

#### 24 **5.2.2** Long-Term Storage

- 25 A DTS constructed as part of an away-from-reactor ISFSI would be used to facilitate the
- 26 replacement of spent fuel canisters as part of aging management practices. The construction of
- 27 the facility would require a workforce smaller than that required for construction of an away-
- 28 from-reactor ISFSI. Similar to the construction of the ISFSI, the workers would come from a
- 29 combination of the already-existing workforce or commute into the area from surrounding
- 30 communities, but workers would be unlikely to move into the area for DTS construction because
- 31 of the short duration of the project. Therefore, the impacts from the construction of the DTS are
- 32 bounded by those associated with the construction of the ISFSI discussed in Section 5.2.1.
- 33 A staged approach to aging management would require the replacement of an away-from-
- 34 reactor ISFSI (e.g., the concrete storage casks, concrete storage pads, and canister transfer
- 35 building) and replacement of the DTS during the long-term storage timeframe. The workforce
- 36 related to the replacement of these structures and components would be similar to or less than
- 37 the workforce required for the original construction of the ISFSI, depending on how the work is

#### Environmental Impacts of Away-From-Reactor Storage

- 1 spread out over time. Therefore, the socioeconomic impacts of these workers would be similar
- 2 to or less than the impacts of the original construction of the ISFSI. In addition, the operational
- 3 and maintenance activities begun during the short-term timeframe would continue, as would the
- 4 tax payments to local jurisdictions.
- 5 As discussed above, the impacts from long-term operation and maintenance of the ISFSI are
- 6 bounded by those described in Section 5.2.1. Therefore, the NRC concludes the
- 7 socioeconomic impacts on public services, housing, and education from the transfer, handling,
- 8 and aging management of an away-from-reactor storage facility would be SMALL. Beneficial
- 9 impacts on the economy would be LARGE in the local area.

### 10 **5.2.3 Indefinite Storage**

- 11 This section evaluates the socioeconomic impacts of away-from-reactor storage assuming a
- 12 repository does not become available. The same operations and maintenance activities
- described in Section 5.2.2 occur repeatedly because the spent fuel remains at the facility
- indefinitely. Therefore, the NRC concludes that the socioeconomic impacts on public services,
- 15 housing, and education from indefinite storage would be SMALL. Beneficial impacts on the
- 16 economy would be LARGE in the local area.

### 17 **5.3 Environmental Justice**

- 18 This section describes impacts on minority and low-income populations caused by the
- 19 continued storage of spent fuel at an away-from-reactor ISFSI.
- 20 See Sections 3.3 and 4.3 for discussion of the approach the NRC uses to evaluate issues
- 21 related to environmental justice. The discussion in both sections is also applicable to the
- 22 consideration of environmental justice for an away-from-reactor ISFSI.
- 23 In most cases, NRC environmental justice analyses are limited to evaluating the human health
- 24 effects of the proposed licensing action and the potential for minority and low-income
- populations to be affected. Issues related to environmental justice and demographic conditions
- 26 (i.e., the presence of potentially affected minority and low-income populations) differ from site to
- site, and environmental justice issues and concerns usually cannot be resolved generically. In
- 28 each site-specific review, the NRC addresses environmental justice issues and concerns during
- 29 the environmental review by identifying potentially affected minority and low-income
- 30 populations. The NRC identifies minority and low-income populations by examining any
- 31 potential human health or environmental effects on these populations to determine if these
- 32 effects may be disproportionately high and adverse. Resource areas that might create human
- health and other environmental impacts include, but are not limited to, air quality, land use,

34

Draft NUREG–2157 5-10 September 2013

Environmental Impacts of Away-From-Reactor Storage

- 1 water, and ecological resources. Consequently, environmental justice, as well as other
- 2 socioeconomic issues, is normally considered in site-specific environmental reviews
- 3 (69 FR 52040).
- 4 In the present case, however, the NRC has determined that it can provide an assessment of the
- 5 environmental justice impacts for the construction and operation of an away-from-reactor ISFSI.
- 6 As previously stated in Chapters 2 and 3, this draft GEIS and the Waste Confidence rule are not
- 7 licensing actions and do not authorize the continued storage of spent fuel. The environmental
- 8 analysis in this draft GEIS fulfills a small part of the NRC's National Environmental Policy Act of
- 9 1969, as amended (NEPA) obligation with respect to the licensing or relicensing of an away-
- 10 from-reactor ISFSI. Further, the site-specific NEPA analysis that is required prior to an NRC
- 11 licensing action will include a discussion of the impacts on minority and low-income populations,
- 12 and will appropriately focus on the NRC decision directly related to specific licensing actions.
- 13 As with all other resource areas, this site-specific analysis will allow the NRC to make an impact
- 14 determination with respect to environmental justice for each NRC licensing action. For the
- purposes of this draft GEIS, a generic assessment of the environmental justice impacts during
- 16 continued storage at an away-from-reactor ISFSI is possible because the NRC understands
- 17 how such a facility will be sited.

#### 18 **5.3.1 Short-Term Storage**

- 19 The construction and short-term operation of an away-from-reactor ISFSI could raise concerns
- 20 related to environmental justice.
- 21 As previously explained in Section 5.2.1, the small workforce is expected to have minimal
- 22 effects on the local economy and services. There may be some beneficial impacts from
- 23 increased job opportunities, and there would be beneficial impacts from the taxes paid to local
- 24 jurisdictions. But the NRC does not expect there to be any disproportionately high and adverse
- 25 impacts on any minority or low-income populations in the area.
- 26 Radiation doses to surrounding populations would be maintained within regulatory limits (e.g.,
- 27 10 CFR Part 20), ensuring minor impacts. In addition, the licensee is required by 10 CFR
- 28 72.44(d)(2) to implement an environmental monitoring program to ensure compliance with
- 29 effluent limitations. Based on a review of recent radiological environmental monitoring program
- 30 (REMP) reports, human health impacts would not be expected in special pathway receptor
- 31 populations living near a nuclear power plant as a result of subsistence consumption of water,
- 32 local food, fish, and wildlife during continued storage of spent fuel. Unlike the operation of
- 33 nuclear reactors, the operation of the ISFSI is not expected to have any routine radiological
- effluents. Therefore, the results for reactors bound the results for the away-from-reactor ISFSI.
- 35 The NRC concludes that there would not be any disproportionately high and adverse
- 36 radiological human health or environmental impacts on any minority or low-income populations
- in the area during short-term storage.

#### Environmental Impacts of Away-From-Reactor Storage

- 1 Regarding visual impacts, the NRC expects the canister transfer building to be the largest
- 2 building on the site. For the PFSF, this building would have been approximately 60 m (200 ft)
- 3 wide, 80 m (260 ft) long, and 27 m (90 ft) high (NRC 2001). Using the 300-ha (820-ac) site area
- 4 for the PFSF as a guide, the site boundary would be approximately 0.8 km (0.5 mi) from the
- 5 facility. At this distance the NRC concludes that visual impacts on nearby residents would be
- 6 minimal. Depending on the location of minority or low-income populations, such populations
- 7 could experience an adverse impact. However, it would be a minor impact, so it would not meet
- 8 the criterion of a disproportionately high and adverse impact.
- 9 Regarding noise, in Section 5.13 the NRC concludes that impacts near the site could be
- 10 MODERATE at times during construction and operations. If minority or low-income populations
- are concentrated near the site boundary or transportation routes, they could experience
- 12 noticeable impacts to a greater degree than populations living farther away. But the NRC does
- 13 not expect that these impacts would be disproportionately high and adverse. However, based
- on the NRC's experience with the Louisiana Energy Services Claiborne Enrichment Center, if
- 15 impacts appeared to be disproportionately high and adverse, it is likely that the facility would be
- 16 relocated or plans modified to mitigate the impacts. The Louisiana Energy Services facility was
- originally proposed for a location in Louisiana. However, the applicant eventually decided to
- withdraw its application (LES 1998; NRC 1998). A key outstanding issue for this project was an
- 19 environmental justice concern identified during the licensing review.
- 20 The adverse impacts on air quality, land use, and socioeconomics are discussed elsewhere in
- 21 this chapter and the NRC concluded that these impacts would be SMALL. However, to reach a
- 22 conclusion regarding environmental justice, the NRC must consider whether minority or low-
- income populations would be subjected to disproportionately high and adverse impacts.
- 24 During the environmental review for a specific ISFSI, the NRC would collect information about
- 25 nearby minority or low-income populations and any special characteristics (e.g., subsistence
- 26 fishing) of those populations. The NRC would use this information to evaluate the potential for
- 27 disproportionately high and adverse impacts on those populations. Such a review was
- 28 performed for the PFSF and the NRC concluded that "no disproportionately high and adverse
- 29 impacts will occur to the Skull Valley Band or to minority and low income populations living near
- 30 the proposed rail routes from the proposed action" (NRC 2001). The NRC notes that this
- 31 conclusion was reached in a case in which the nearest population was a minority and low-
- 32 income population.
- For this generic analysis, it is not possible to define the characteristics of minority or low-income
- 34 populations around the ISFSI and the transportation corridor. However, environmental justice
- would be one of the factors considered in the siting and licensing of any ISFSI. Using past
- 36 licensing experience as an indicator, disproportionately high impacts on minority or low-income
- 37 populations would likely be avoided. Other than the PFS EIS, other examples include the
- 38 licensing for new reactors (projects on a much larger scale in terms of most impact areas),

Environmental Impacts of Away-From-Reactor Storage

- 1 license renewal for operating reactors, and the licensing review for the Louisiana Energy
- 2 Services Claiborne Enrichment Center, as discussed above.
- 3 Based on this experience, the NRC concludes that, while it is possible that an away-from-
- 4 reactor ISFSI could raise environmental justice concerns, the process of siting and licensing
- 5 such a project would be expected to ensure that any such issues are addressed before a facility
- 6 is licensed and that there would be no significant environmental justice impacts. Therefore,
- 7 impacts associated with the construction and operation of an away-from-reactor ISFSI could be
- 8 disproportionate, but are not expected to be disproportionately high and adverse.

#### 5.3.2 Long-Term Storage

9

- 10 The construction of a DTS would occur within the facility boundaries. NRC authorization to
- 11 construct and operate a DTS would constitute a Federal action under the NEPA and would be
- 12 addressed through a site-specific analysis that would include an analysis of the potential effect
- on minority and low-income populations. The environmental review for the DTS would not rely
- on the analysis in this draft GEIS, because the site-specific NEPA analysis would consider the
- 15 site-specific impacts on minority and low-income populations.
- 16 Impacts from construction of the DTS would include the potential for an increase in labor
- 17 demand similar to that described under the initial construction of the away-from-reactor facility,
- 18 although on a somewhat smaller scale (60 to 80 workers, see Sections 4.2.2 and 4.3.2). The
- 19 activities associated with building an away-from-reactor ISFSI are described in the PFSF EIS
- 20 (NRC 2001). Because building the DTS is a much smaller project and would occur within the
- 21 ISFSI protected area, the description from the PFSF EIS activities bound the activities
- 22 necessary to build the DTS. Therefore, the NRC concludes that the impacts from construction
- 23 of the DTS would be bounded by the impacts from the construction of the away-from-reactor
- 24 ISFSI, as discussed in Section 5.3.1.
- 25 Aging management would include continued monitoring, maintenance, and a staged approach
- to replacement of ISFSI facilities and components (e.g., casks, pads, and canister transfer
- 27 building) and the DTS. Activities associated with aging management are described in
- Sections 4.1.2, 4.15.2, and 5.1.2. The activities would occur over the duration of operation and
- 29 be contained within the restricted area of the ISFSI. In addition, the dose at the site boundary
- 30 would decrease over time because of the decay of the radioactive materials in storage.
- 31 Due to the passive nature of operations, and the temporary nature of any construction
- 32 associated with the DTS and replacement of the ISFSI and the DTS, and based on the analysis
- 33 in Section 5.3.1, the NRC concludes the impacts on minority and low-income populations would
- not be disproportionately high and adverse.

Environmental Impacts of Away-From-Reactor Storage

### 1 5.3.3 Indefinite Storage

- 2 The environmental impacts on minority and low-income populations if a repository is not
- 3 available to accept spent fuel and away-from-reactor storage continues indefinitely are the same
- 4 as the impacts for long-term storage, as described in Section 5.3.2. The only difference is that
- 5 the activities required for maintenance and replacement of the ISFSI and the DTS would be
- 6 repeated indefinitely. Therefore, NRC concludes that the impacts on minority and low-income
- 7 populations for indefinite storage would not be disproportionately high and adverse.

### 8 5.4 Air Quality

- 9 This section describes air quality impacts caused by the continued storage of spent fuel at an
- 10 away-from-reactor ISFSI. See Section 3.4.3 for additional information regarding air quality
- 11 standards.

33

34

35

### 12 **5.4.1 Short-Term Storage**

- 13 For the purposes of its analysis of air quality impacts in this draft GEIS, the NRC will use the
- 14 information regarding the emissions from construction and operations activities at the PFSF
- 15 (e.g., construction vehicles, land disturbance, fuel receipt, and routine maintenance and
- monitoring), because they would be representative of the activities and air emission levels of a
- 17 similar away-from-reactor ISFSI, regardless of location. In the PFSF EIS (NRC 2001), the NRC
- 18 examined air quality impacts related to construction and operation of a consolidated ISFSI with
- 19 a capacity of 40,000 MTU, as well as the construction of a rail spur to transport spent fuel to and
- 20 from the ISFSI, located in a National Ambient Air Quality Standards attainment area. Fugitive
- 21 dust would have the greatest influence on air quality during construction. As stated in the PFSF
- 22 EIS, the magnitude of the impact depends in part on the proximity to receptors. For the
- 23 construction analysis for the onsite facilities the PFSF EIS concluded that the impacts were
- 24 SMALL. Atmospheric concentrations of particulate matter with an aerodynamic diameter of
- 25 10 microns or less (PM<sup>-10</sup>) were modeled between 1.13 km (0.7 mi) from the center of the
- 26 proposed facility (i.e., the distance to the nearest publicly owned land) and 3.5 km (2.2 mi) from
- 27 the center of the proposed facility (i.e., the distance to the nearest residence). Emissions from
- 28 vehicles were also considered. A maximum of 10 equipment operators were expected to be
- 29 onsite at any one time, and emissions from construction-related equipment were expected to be
- 30 small. However, due to the large extent of the disturbed area, fugitive dust emitted from
- 31 excavation and earthwork could lead to local increases in particulate matter concentrations. In
- 32 its analysis for the PFSF, the NRC made conservative assumptions including the following:
  - The entire site area of 30 ha (75 ac) would undergo heavy construction at the same time.
    - Construction was assumed to occur continuously during a 9-hour shift (8 a.m. to 5 p.m. each day).

Draft NUREG-2157 5-14 September 2013

Environmental Impacts of Away-From-Reactor Storage

- Background sources of dust from within a 50-km (32-mi) radius of the site were added to the
   construction-related dust.
- No mitigation was assumed as a result of natural obstructions (e.g., mountains) that exist
   between background sources and the PFSF site.
- 5 Even when the construction was assumed to be as intensive as that assumed for the PFSF, the
- 6 modeled concentrations of particulate matter from PFSF construction activities were below the
- 7 regulatory standards associated with the allowable increases in emission levels for individual
- 8 projects (i.e., Prevention of Significant Deterioration Class II limits under the Clean Air Act).
- 9 For the rail-spur construction analysis, the PFSF EIS concluded that the temporary and
- 10 localized effects of fugitive dust could produce MODERATE impacts in the immediate vicinity
- 11 where the rail spur and Interstate 80 were near each other and SMALL impacts elsewhere.
- 12 Atmospheric concentrations of PM<sup>-10</sup> were modeled for a total area of 5 ha (12.4 ac) where the
- rail line ran approximately parallel to Interstate 80 and the rail spur was as close as 50 m
- 14 (164 ft) to the highway. Dust levels were noticeable, and dust control mitigation measures
- 15 (e.g., surface wetting) were included to ensure compliance with National Ambient Air Quality
- 16 Standards.
- 17 For an away-from-reactor ISFSI, the NRC assumes that, if necessary, any site-specific permits
- would include appropriate mitigation to ensure that impacts would not be destabilizing to local
- 19 air quality. An applicant would also have to comply with the requirements of the General
- 20 Conformity Rule (Section 176 of the Clean Air Act) if the area in which the ISFSI is to be built
- 21 has not met the National Ambient Air Quality Standards. Thus, the Clean Air Act permitting
- 22 process provides a regulatory mechanism to ensure that particulate concentrations created by
- 23 ISFSI construction would be held below regulatory standards and mitigated as appropriate to
- 24 protect ambient air quality.
- 25 The construction of an away-from-reactor ISFSI of the size assumed by the NRC in the
- 26 introduction to this chapter of the draft GEIS would generate emissions similar to those
- evaluated in the PFSF EIS, because similar activities would have to be carried out at the
- 28 generic facility. Based on the emission levels associated with continued storage, construction
- 29 impacts would depend on the proximity of the receptor to the emission-generating activities.
- 30 The NRC expects that noticeable impacts resulting from the proximity between emission
- 31 sources and receptors would more likely be associated with rail-spur construction rather than
- 32 ISFSI facility construction, because of the distance between the ISFSI construction activities
- 33 and the site boundary. Therefore, the NRC concludes that for an area that is in attainment for
- 34 the National Ambient Air Quality Standards, the construction impacts could range from not
- 35 noticeable to noticeable but not destabilizing.

#### Environmental Impacts of Away-From-Reactor Storage

- 1 The NRC also considered how construction-related emissions might affect areas designated by
- 2 the U.S. Environmental Protection Agency (EPA) as "maintenance" or "nonattainment" for
- 3 criteria pollutants.<sup>4</sup> Estimated annual emissions of criteria pollutants at the PFSF were much
- 4 lower than de minimis levels described in 40 CFR 93.153, "Applicability." For example, the
- 5 applicant for the PFSF estimated that emissions of nitrogen oxides, a precursor to ozone, would
- 6 have been less than 10 T/yr (PFS 2001). The de minimis level of emissions in even an extreme
- 7 nonattainment area for ozone is 10 T/yr.
- 8 Based on the emission levels discussed above, the NRC concludes that the air quality impacts
- 9 related to construction of a consolidated ISFSI could range from not noticeable to noticeable but
- 10 not destabilizing in any air quality region. Noticeable but not destabilizing impacts, if they occur,
- would be due to fugitive dust emissions in the areas immediately adjacent to the rail-spur
- 12 construction activities.
- 13 As stated in the PFSF EIS (NRC 2001), during operations the PFSF would not have been a
- 14 "major stationary source" of air emissions as defined in 40 CFR 52.21(b). The PFSF analyses
- 15 considered emissions from sources such as space heaters, emergency generators, and a
- 16 concrete batch plant, as well as vehicle emissions, and stated that if the emissions from these
- 17 sources were combined, the total would not be expected to exceed the significance levels for
- 18 Prevention of Significant Deterioration analysis specified in 40 CFR 51.166(b)(23)(i). The PFSF
- 19 EIS concluded that the operations impacts on air quality would be SMALL. The NRC
- 20 determined that the results of this PFSF EIS would be applicable to any away-from-reactor
- 21 ISFSI with a similar 40,000-MTU capacity because the types of emission-generating activities
- 22 and associated emission levels would be similar. Therefore, the NRC concludes that the air
- 23 quality impacts from the operation of the ISFSI would be minor.
- 24 Transportation of spent fuel from reactor sites to the away-from-reactor ISFSI could also
- contribute to air quality impacts. In the PFSF EIS, the NRC stated that the locomotives using
- the rail line would have emitted pollutants in any one area for a very short period before moving
- on. The NRC concluded that the associated air quality impacts would be small (NRC 2001).
- 28 For the analysis of an away-from-reactor ISFSI in this draft GEIS, the NRC concludes that the
- 29 basis for the PFSF conclusion would be applicable to any ISFSI because the same amount of
- 30 fuel would have to be transported over similar distances. Therefore, the air quality impacts
- 31 associated with the transportation of spent fuel to the site would be minor.

.

<sup>&</sup>lt;sup>4</sup> The EPA designates an area as "nonattainment" generally based upon air quality monitoring data or modeling studies that show the area violates, or contributes to violations of, the national standard. After a nonattainment area's air quality improves so that it is no longer violating or contributing to violations of the standard, and the State or Tribe adopts an EPA-approved plan to maintain the standard, the EPA can redesignate the area as attainment. These areas are known as "maintenance" areas. See also Section 3.4.3.

Environmental Impacts of Away-From-Reactor Storage

- 1 Overall, the NRC concludes that the air quality impacts from the construction and short-term
- 2 operation of an away-from-reactor ISFSI would be SMALL to MODERATE. MODERATE
- 3 impacts, if they occur, would be due to fugitive dust emissions in the areas immediately adjacent
- 4 to the rail-spur construction activities.

#### 5 5.4.2 Long-Term Storage

- 6 Activities associated with aging management of spent nuclear fuel in dry casks (e.g., cask
- 7 repair, bare fuel handling as part of repackaging operations, and replacement of the ISFSI and
- 8 the DTS) are expected to be of relatively short duration and limited extent. These activities are
- 9 likely to involve only a portion of the ISFSI, and would likely involve, in any year, only a fraction
- of the air emissions that were associated with initial construction of the ISFSI. Maintenance of
- 11 the rail spur would also occur during long-term storage. As a result, there may be temporary
- 12 increases in levels of fugitive dust from construction and refurbishment activities. But the
- impacts on air quality would be less than those of initial construction because the work would be
- 14 performed in stages over an extended period of time, as needed.
- 15 The NRC assumes that a DTS would have to be constructed during the long-term storage
- 16 timeframe. However, as discussed in Section 5.1, the DTS is a relatively small facility and the
- 17 air quality impacts associated with its construction would be a fraction of the impacts associated
- with the original construction of the ISFSI. In addition, exhaust from vehicles for commuting
- workers and material transportation would add to levels of hydrocarbons, carbon monoxide, and
- 20 nitrogen oxides. However, these emissions would be less than those during the construction
- 21 period and are not expected to noticeably affect air quality in the region.
- Overall, the NRC concludes that the impacts on air quality would be SMALL for all location
- 23 classifications (i.e., attainment, nonattainment, and maintenance).

### 24 **5.4.3** Indefinite Storage

- 25 This section evaluates the air quality impacts of away-from-reactor storage, assuming a
- 26 repository does not become available. The same activities described in Section 5.4.2 would
- 27 occur repeatedly because the spent fuel would remain at the facility indefinitely. Therefore, the
- 28 NRC concludes that the impacts on air quality associated with continuing spent fuel storage for
- an indefinite period would be SMALL for all location classifications (i.e., attainment,
- 30 nonattainment, and maintenance).

Environmental Impacts of Away-From-Reactor Storage

### 1 5.5 Climate Change

- 2 In this section, the NRC evaluates the effect of continued storage at an away-from-reactor ISFSI
- 3 on climate change. The NRC's evaluation of the effects of climate change on the intensity and
- 4 frequency of natural phenomena hazards that may cause spent fuel storage accidents is
- 5 provided in Sections 4.18.

#### 5.5.1 Short-Term Storage

- 7 The issue of climate change was not specifically addressed in the PFSF EIS. Therefore, for the
- 8 purposes of this draft GEIS, the NRC assumes that the greenhouse gas emission levels
- 9 released from the construction and operation of a 1,000-MW(e) reference reactor would bound
- those associated with a 40,000-MTU ISFSI (NRC 2011e). Construction and operation of light
- 11 water reactors involves, among other things, substantial earthwork and soil dewatering,
- 12 concrete batch plant operations, making and emplacing many thousands of metric tons of
- 13 concrete, ironworks, lifting and rigging construction materials and equipment, material
- 14 transportation, equipment maintenance, demolition, and workforce transportation. Because
- these activities are of a far greater scale than that for an away-from-reactor ISFSI, the
- 16 greenhouse gas emission levels from the construction and operation of a 1,000-MW(e)
- 17 reference reactor bound the emissions from the construction and operation of an away-from-
- 18 reactor ISFSI.

6

- 19 In its Carbon Dioxide Footprint Estimates for new reactors (NRC 2011e), the NRC categorized
- 20 emission levels by project phases. The NRC assumed a 7-year construction period, which
- 21 would generate a total of 185,000 MT of carbon dioxide (CO<sub>2</sub>) or about 26,500 MT/yr. The
- 22 analysis assumed an average workforce of 2,500 workers, or roughly 10 times the number of
- 23 workers expected to build the ISFSI. Although the new reactor analysis did not include
- transport of supplies and waste materials, which would also generate greenhouse gases during
- 25 construction, the number of vehicles transporting workers to a new reactor construction site
- 26 vastly exceeds the number of vehicles transporting supplies and materials. Therefore, the
- 27 10:1 ratio between workers at a new reactor construction site compared to an ISFSI
- 28 construction site still provides a very conservative, bounding calculation of 26,500 MT/yr in
- 29 greenhouse gas emissions, even including the emissions from the transport of supplies and
- waste materials for the ISFSI. For the PFSF, Phase 1 of the construction, which encompassed
- 31 the bulk of construction, was scheduled for 18 months. Using a conservative estimate of
- 32 2 years, construction of the ISFSI would lead to greenhouse gas emissions of about 53,000 MT.
- For a reactor during the operations period, the NRC estimated a workforce of 400 and total
- 34 CO<sub>2</sub> emissions (including emissions from support equipment) of 320,000 MT over 40 years.
- 35 This equates to 8,000 MT/yr (NRC 2011e). Similar to the construction estimate, the new reactor
- 36 analysis did not include transport of supplies and waste materials that would also generate

Environmental Impacts of Away-From-Reactor Storage

- 1 greenhouse gases during operations. However, the workforce assumed for the reactor is about
- 2 10 times the workforce that would be needed for the ISFSI and there is more support equipment
- 3 (e.g., emergency diesel generators) at the reactor as well. Therefore, for the purposes of
- 4 estimating the impacts for the ISFSI, the 8,000 MT/yr produced by an operating reference
- 5 reactor is a conservatively high number.
- 6 Transportation of spent fuel from the reactor sites to the away-from-reactor ISFSI would also
- 7 involve emissions of CO<sub>2</sub>.<sup>5</sup> A similar issue was considered in the U.S. Department of Energy
- 8 (DOE) EIS for Yucca Mountain (DOE 2002) and DOE's 2008 Final Supplemental EIS for
- 9 Yucca Mountain (DOE 2008a). These EISs considered the transportation of 70,000 MTU of
- spent fuel from reactor sites over a 50-year operational period, as opposed to the 40,000 MTU
- 11 assumed by the NRC for the away-from-reactor ISFSI over a 20-year operational period. In its
- 12 2008 Final Supplemental EIS, DOE determined that the movement of the fuel would add less
- than 0.0006 percent to overall national CO<sub>2</sub> emissions in 2005. The NRC reviewed the analysis
- 14 performed by DOE and determined that it was generally consistent with NRC and Council on
- 15 Environmental Quality regulations and NRC guidance for completeness and adequacy
- 16 (NRC 2008). Because the annual amount of spent fuel going to an away-from-reactor ISFSI
- 17 (2,000 MTU/yr based on shipping 40,000 MTU in 20 years) is a factor of 1.4 greater than the
- annual amount considered in the Yucca Mountain EIS (1,400 MTU/yr based on shipping
- 19 70,000 MTU in 50 years) and emissions are proportionate to the amount of fuel shipped, the
- 20 emissions from the transportation of spent fuel from reactors to the away-from-reactor ISFSI
- 21 would be less than double the low proportion (less than 0.0006 percent) of national
- 22 CO<sub>2</sub> emissions calculated in the Yucca Mountain Final Supplemental EIS. Because this
- 23 transportation adds only slightly to existing traffic, and because emissions would be dispersed
- 24 over a wide area between the reactor sites and the ISFSI, the NRC concludes that the
- 25 greenhouse gas emissions impacts from the transportation of that spent fuel would be minor.
- 26 The total emissions associated with constructing (2 years at 26,500 MT/yr) and operating the
- 27 facility over the short-term timeframe of 60 years (60 years at 8,000 MT/yr) would be
- 28 533,000 MT; the average emissions rate would be about 8,600 MT/yr. The annual emission
- 29 values for the various phases represent a small percentage of the 6,821,800,000 MT generated
- annually in the United States (EPA 2012). To put the annual emissions in context, 8,600 MT is
- 31 equivalent to the annual emissions from 1,720 passenger vehicles (NRC 2011a, Table 7-2).
- 32 During the construction period, when emissions are higher than the average, the 26,500 MT
- would be equivalent to the annual emissions from 5,300 passenger vehicles.
- 34 The NRC concludes that the relative contribution of an away-from-reactor ISFSI to greenhouse
- 35 gas emission levels would be SMALL.

September 2013

<sup>&</sup>lt;sup>5</sup> As indicated in the introduction to this chapter, the potential impacts from transportation of spent fuel from an away-from-reactor ISFSI to a repository are not evaluated in this section.

Environmental Impacts of Away-From-Reactor Storage

### 1 5.5.2 Long-Term Storage

- 2 Activities associated with aging management of spent nuclear fuel in dry casks (e.g., cask
- 3 repair, construction of the DTS, bare fuel handling as part of repackaging operations, and ISFSI
- 4 and DTS replacement) are expected to be of relatively short duration and limited extent. These
- 5 activities are likely to involve only a portion of the ISFSI, and would likely involve, in any year,
- 6 only a fraction of the greenhouse gas emissions associated with initial construction of the
- 7 storage facilities (see Sections 5.1.2 and 5.4.2). Therefore, the NRC concludes that the relative
- 8 contribution of spent nuclear fuel transfer, handling, and aging management activities beyond
- 9 the licensed life for operation of a reactor to greenhouse gas emission levels would be SMALL,
- 10 for the same reasons stated in Section 5.5.1.

### 11 5.5.3 Indefinite Storage

- 12 This section describes the environmental impacts on climate change if spent fuel must be stored
- indefinitely. Ongoing transfer, handling, and aging management activities would continue
- 14 indefinitely, the ISFSI and DTS would be replaced, and the spent fuel would be repackaged
- every 100 years. The main difference when compared to the impacts described in
- 16 Sections 5.5.1 and 5.5.2 is that without a repository these activities would occur on an ongoing
- 17 basis over a longer period of time. However, the annual emission levels for the various phases
- 18 would remain the same.
- 19 The NRC concludes that the relative contribution of an away-from-reactor ISFSI to annual
- 20 greenhouse gas emission levels would be SMALL, the same as the emissions discussed in
- 21 Section 5.5.2.

### 22 5.6 Geology and Soils

- 23 This section describes geology and soils impacts caused by the continued storage of spent fuel
- 24 at an away-from-reactor ISFSI.

#### 25 **5.6.1 Short-Term Storage**

- 26 Construction impacts associated with away-from-reactor storage include earth clearing and
- 27 foundation laying for the ISFSI, both of which may contribute to soil erosion. As discussed in
- 28 the introduction to this chapter, these activities would be similar to those described in the PFSF
- 29 EIS, regardless of the location of the ISFSI. As described in the PFSF EIS, the environmental
- 30 impacts on soils would have included the loss of soils as a result of physical alterations to the
- 31 existing soil profile. These alterations would have led to a reduced availability to support plant
- 32 and animal life and could have led to changes in erosion patterns and characteristics that affect
- 33 how water infiltrates into the soil (NRC 2001). However, in the PFSF EIS, the NRC concluded
- that these losses are a small percentage of the similar available soils in the valley. The NRC

#### Environmental Impacts of Away-From-Reactor Storage

- 1 also noted that soils used in project construction are recoverable upon facility decommissioning,
- 2 and that no excess soils would be generated that require shipment or disposal offsite. Similarly,
- 3 economic geologic resources (such as minerals, oil, and gas, if any) that would be unavailable
- 4 for exploitation during facility construction and operation are widely available elsewhere in the
- 5 region.

13

- 6 As discussed in Section 5.1, the amount of land committed to the away-from-reactor ISFSI is
- 7 relatively small compared, for example, to the land available in a typical county. The methods
- 8 necessary to control soil erosion are well understood and local permits typically require the
- 9 implementation of erosion controls. Because of the relatively small size of the facility,
- 10 restrictions on access to geologic resources under the ISFSI site would also be minimal. For
- these reasons, the NRC concludes that the impacts on soils and geologic resources from the
- building and short-term operation of an away-from-reactor ISFSI would be SMALL.

### 5.6.2 Long-Term Storage

- 14 The NRC expects that the construction of a DTS (see Chapter 2 for further details) will have
- minimal impacts on geology and soils due to the small size of the facility (about 0.7 ha [2 ac] for
- the DTS security zone). The types of impacts on soils would be similar to those anticipated for
- 17 any power plant facility construction. Due to the relatively small size of the DTS, the impacts
- would be limited to the immediate area. Also, any laydown areas associated with construction
- 19 would be reclaimed once the construction phase was complete.
- 20 It is assumed that ISFSI pads and supporting facilities (e.g., canister transfer building) would
- 21 require replacement during the long-term storage timeframe and would occur on land
- 22 immediately adjacent to existing facilities. It is not anticipated that the overall land disturbed
- 23 would increase because the old facility location would be demolished and the land would likely
- 24 be reclaimed. Even if the land is not reclaimed, it has no further impact on soils and geologic
- 25 resources because all of the activities would occur inside the 40-ha (99-ac) restricted area. The
- 26 operations phase of any ISFSI is not anticipated to have any additional impacts on soils above
- 27 those associated with construction.
- 28 In general, while the geological characteristics of the site and vicinity are essential to the safe
- 29 design and operation of the ISFSI, and continued storage of spent fuel does not have a
- 30 significant environmental impact on geological resources (such as, damage to unstable slopes,
- 31 adjacent utilities, or nearby structures).
- 32 The construction, operation, and replacement of a DTS would have minimal impacts on soils on
- 33 the small fraction of the land committed for the facility. There are no anticipated impacts on the
- 34 geology of an area as the result of either the construction or operation of a DTS. Therefore, the
- NRC concludes that the environmental impact on geology and soils due to transfer, handling,
- and aging management of fuel during the long-term storage timeframe would be SMALL.

Environmental Impacts of Away-From-Reactor Storage

### 1 5.6.3 Indefinite Storage

- 2 In this section, the impacts on geology and soils are evaluated for away-from-reactor storage
- 3 assuming a repository does not become available. The same operations and maintenance
- 4 activities described in Section 5.6.2 would occur repeatedly because the spent fuel would
- 5 remain at the facility indefinitely.
- 6 An away-from-reactor storage facility would have no additional impact if a repository is not
- 7 available; therefore, the NRC concludes that the impacts on geology and soils from indefinite
- 8 storage would be SMALL.

### 9 5.7 Surface-Water Quality and Use

- 10 This section describes surface-water quality and use impacts caused by the continued storage
- of spent fuel at an away-from-reactor ISFSI.

#### 12 **5.7.1 Short-Term Storage**

- 13 Construction of an away-from-reactor ISFSI would require modification of the surface drainage
- 14 to accommodate increased locally generated stormwater resulting from land cleared of
- vegetation and the increased area of impervious cover resulting from paved roads, buildings,
- 16 and thick concrete pads on which spent fuel casks would be placed (NRC 2001). The types of
- 17 activities carried out at the ISFSI that could affect surface water would be similar to those
- 18 activities described for the PFSF based on the assumptions presented in the introduction to this
- 19 chapter.
- 20 For the PFSF site, the NRC noted that BMPs would have been used to address stormwater
- 21 flows, soil erosion, and siltation throughout the construction period. The NRC determined that,
- 22 during construction, implementation of BMPs would have resulted in impacts on surface-water
- 23 quality that would have been SMALL. The NRC also determined that, in the unlikely event that
- 24 severe flooding occurred during the construction period (when the ground-disturbing activities
- would have made the soil more mobile), impacts on the surface-water hydrological system
- 26 would have been SMALL to MODERATE.
- 27 The methods necessary to control impacts on surface-water quality during the construction of
- the ISFSI are well understood and local permits typically require the implementation of these
- 29 controls. Stormwater control measures, which would be required to comply with National
- 30 Pollutant Discharge Elimination System (NPDES) permitting, would minimize the flow of
- 31 disturbed soils or other contaminants into surface waterbodies. The licensee could also
- 32 implement BMPs to minimize erosion and sedimentation. The NRC concludes that under
- 33 normal circumstances, the impacts on surface-water quality would be minor. Depending on the
- 34 characteristics of the specific location, unforeseen storm events could cause periods during

Environmental Impacts of Away-From-Reactor Storage

- 1 which surface water could be noticeably affected by runoff, erosion, and sediment loads.
- 2 However, these events would be of short duration, after which water quality would return to
- 3 normal.
- 4 During construction, the PFSF would have used from about 102 m<sup>3</sup>/d (19 gpm) to more than
- 5 520 m<sup>3</sup>/d (96 gpm) of water (NRC 2001). The water requirements for an away-from-reactor
- 6 ISFSI would be similar because of its similar size. These water requirements could be met by a
- 7 combination of groundwater, surface water, or water delivered to the site (by truck or from a
- 8 local municipal water system). The amount of water required is relatively small. For example, a
- 9 large power plant with cooling towers might consume approximately 54,500 m<sup>3</sup>/d (10,000 gpm).
- 10 During the operational period, the away-from-reactor ISFSI would be in a passive state and
- 11 water use would be much lower than during the construction period. The PFSF would have
- used about 6.8 m<sup>3</sup>/d during operations (1.3 gpm). Activities would be limited to cask
- emplacement and site maintenance with very little water use. Transportation of the spent fuel to
- 14 the ISFSI would not have any impacts on surface-water use or quality. For these reasons, the
- potential impacts on the surface-water flow system, water availability, and water quality during
- 16 ISFSI operation are generally expected to be minor.
- 17 For construction and operation of the away-from-reactor ISFSI, the NRC concludes that the
- 18 overall impacts on surface-water use and quality would be SMALL. Although there is a
- 19 possibility of noticeable impacts during unusual storm events during construction, such impacts
- would be short-lived before the surface waterbody would return to normal conditions.
- 21 Therefore, even taking into consideration the impact of such unusual storm events, the overall
- impact would be SMALL.

#### 23 5.7.2 Long-Term Storage

- 24 The construction and operation of a DTS (see Chapter 2 for further details) is anticipated to
- 25 have minimal impacts on surface-water resources due to the small size of the facility (about
- 26 0.7 ha [2 ac] for the DTS security zone) compared to the ISFSI restricted area (40 ha [99 ac]).
- 27 The construction and operation of a DTS involves very little consumptive use of water, and this
- use would be intermittent. Given the relatively smaller size of the DTS compared to a
- 29 40,000-MTU away-from-reactor ISFSI, much less water would be required to build the DTS than
- 30 would be used to construct the ISFSI. Therefore, the consumptive water use for construction
- and operation of the DTS would be minor.
- With regard to storage facility replacement activities, the consumptive water use would be no
- 33 greater than that identified for initial construction of the facilities, which would have only a minor
- 34 impact on water availability.

#### Environmental Impacts of Away-From-Reactor Storage

- 1 The NRC assumes that ISFSI and DTS would require replacement during the long-term storage
- 2 timeframe and that replacement structures would likely be constructed on land immediately
- 3 adjacent to existing facilities. It is not anticipated that the overall land disturbed would increase
- 4 because the old facility location would be demolished and the land would likely be reclaimed.
- 5 This alternating location pattern minimizes the total land disturbed, which would limit the flow of
- 6 disturbed soils or other contaminants into surface waterbodies. Based on the preceding
- 7 analysis, expected impacts on surface-water resources would be similar to those in Section
- 8 5.7.1, SMALL.

9

#### 5.7.3 Indefinite Storage

- 10 If no repository becomes available, away-from-reactor dry cask storage of spent fuel would
- 11 continue indefinitely. As a result, the potential impacts on surface-water resources would be
- similar to those described in Section 5.7.2, because the same operational activities would be
- happening at the storage site. Every 100 years, surface water would be needed for demolishing
- 14 and replacing concrete pads and other possibly degraded facilities. This additional consumptive
- 15 use would be temporary. Therefore, the NRC concludes that the potential impacts on surface-
- water use and quality if a repository is not available would be SMALL.

### 17 5.8 Groundwater Quality and Use

- 18 This section describes groundwater-quality and -use impacts caused by the continued storage
- 19 of spent fuel at an away-from-reactor ISFSI.

#### 20 **5.8.1 Short-Term Storage**

- 21 Construction of an away-from-reactor ISFSI would require only shallow excavations for the
- 22 concrete pad foundation and all structures for ISFSI facilities would be at or near the ground
- 23 surface.
- 24 The water-use requirements for the away-from-reactor ISFSI would be similar to those for the
- 25 PFSF because of its similar size. This water could be obtained from groundwater sources. For
- the PFSF site, the NRC noted that water use during construction would have varied from about
- 27 102 m<sup>3</sup>/d (19 gpm) to more than 520 m<sup>3</sup>/d (96 gpm) (NRC 2001). For an away-from-reactor
- 28 ISFSI, these water requirements could be met by a combination of groundwater, surface water,
- or water delivered to the site (by truck or from a local municipal water system). The amount of
- water required is relatively small. For example, a large power plant with cooling towers might
- 31 consume approximately 54,500 m<sup>3</sup>/d (10,000 gpm). In the PFSF EIS (NRC 2001), the NRC
- 32 determined that environmental impacts from consumptive use of groundwater during
- 33 construction of the proposed facility would have been SMALL. Because of the relatively small

34

Environmental Impacts of Away-From-Reactor Storage

- 1 amount of consumptive water use and the ability to obtain water from multiple sources, the NRC
- 2 concludes that the impacts of consumptive use of groundwater for an away-from-reactor ISFSI
- 3 would be minor.
- 4 Potential impacts on groundwater quality would be expected to originate through seepage from
- 5 ground-surface features, such as contaminants in runoff from the concrete pad surfaces and
- 6 overlying surface waterbodies. The potential impacts on groundwater quality from an away-
- 7 from-reactor ISFSI would depend on local conditions. The methods to control impacts on
- 8 groundwater quality are well understood and local permits typically require the implementation
- 9 of these controls. Under these permits, licensees would be required to implement BMPs to
- 10 mitigate any potential impacts on groundwater from fuels and other ground-surface
- 11 contaminants. For this reason, the NRC concludes that the impacts on groundwater quality
- 12 would be minor. By way of comparison, the impacts on groundwater quality from the PFSF
- 13 construction were determined by the NRC to be SMALL, given the depth to groundwater (about
- 14 38 m [125 ft]) and mitigation afforded by the PFS BMP plan. Groundwater-quality impacts
- during PFSF operation were also deemed to be SMALL. This finding included consideration of
- 16 operation of a surface-water detention basin, two planned septic systems with leach fields, and
- 17 storage of onsite vehicle fuel.
- 18 Transportation of the spent fuel to the ISFSI would not have any impacts on groundwater use or
- 19 quality.
- 20 Based on the considerations discussed above, the NRC concludes that the impacts on
- 21 groundwater use and quality from construction and short-term operation of the away-from-
- 22 reactor ISFSI would be SMALL.

#### 23 **5.8.2 Long-Term Storage**

- 24 To accomplish spent fuel repackaging into new canisters, the NRC assumes that a DTS would
- 25 be required, as described in Chapter 2. The environmental impacts on groundwater of
- 26 constructing a DTS at an away-from-reactor facility would be smaller than those considered for
- 27 construction of the away-from-reactor ISFSI (Section 5.8.1) because of the small area of land
- 28 affected. Likewise, the impacts of replacing the ISFSI and the DTS over time would be no more
- than the impacts of the initial construction of the facility, because it-they involves similar
- 30 activities and would likely occur over a longer period of time. As a result, the NRC concludes
- 31 that the impacts on groundwater use and quality of long-term storage of spent fuel would be
- 32 SMALL.

33

#### 5.8.3 Indefinite Storage

- 34 If a repository does not become available, then activities described in Section 5.8.2 would
- 35 continue indefinitely, including replacement of ISFSI and DTS every 100 years. The potential

Environmental Impacts of Away-From-Reactor Storage

- 1 environmental impacts on groundwater would be similar to those discussed in Section 5.8.2.
- 2 Therefore, the NRC concludes that the potential environmental impacts on groundwater use and
- 3 quality due to indefinite storage of spent fuel at an away-from-reactor ISFSI would be SMALL.

### 4 5.9 Terrestrial Resources

- 5 This section describes terrestrial resource impacts caused by the continued storage of spent
- 6 fuel at an away-from-reactor ISFSI.

#### 7 5.9.1 Short-Term Storage

- 8 Construction activities of an away-from-reactor dry cask storage facility that would affect
- 9 terrestrial ecology involve land clearing, grading, and building facilities, including access roads
- and a rail spur. During construction of an away-from-reactor dry cask storage facility, vegetation
- would be most affected by the direct removal of trees, plants, shrubs, and grasses and by
- 12 replacing some of the cleared land with structures and ancillary facilities, including access
- 13 roads. These removal activities could result, to varying degrees, in reduction of available
- wildlife habitat and food; modification of existing vegetative communities; and potential
- 15 establishment or spread of invasive plant species. Parts of the disturbed areas would be
- 16 replanted with some mixture of native and non-native plant species. Terrestrial wildlife would be
- most affected by habitat loss or alteration, displacement of wildlife, and incremental habitat
- 18 fragmentation, all of which can lead to direct and indirect mortalities. However, in general, most
- 19 wildlife would disperse from the project area when construction activities begin nearby, and may
- 20 recolonize in adjacent, undisturbed areas. In addition, wildlife could be disturbed by noise from
- 21 construction equipment and vehicle traffic. Collisions with vehicles could be responsible for
- 22 direct mortality of both large and small animals.
- 23 The NRC evaluated site-specific construction impacts on terrestrial ecological resources from
- 24 an away-from-reactor dry storage facility as part of the PFSF EIS (NRC 2001). Based on the
- assumptions presented in the introduction to this chapter, land-disturbing activities for an away-
- from-reactor ISFSI would be of a similar magnitude. For the PFSF, the NRC evaluated the
- clearing of 94 ha (232 ac) for the main facility and access road, of which 37 ha (92 ac) were to
- be revegetated after construction, and 57 ha (140 ac) were to remain cleared for the life of the
- 29 project. The PFSF also required the addition of a 51-km (32-mi) rail line that involved the
- 30 clearing of 314 ha (776 ac), of which 251 ha (621 ac) were to be revegetated after construction,
- and 63 ha (155 ac) were to remain cleared for the life of the project (NRC 2001). The proposed
- 32 PFSF, located in an arid, shrub-saltbush vegetation community, was expected to store as many
- as 4,000 canisters in individual storage casks to store a maximum of 40,000 MTU of spent fuel.
- 34 The PFSF had drainages in the area that were ephemeral. However, no wetlands were on or
- 35 near the proposed PFSF, and there would have been no direct impacts on wetlands from
- 36 construction (NRC 2001). It is likely that an away-from-reactor storage facility would also be

Environmental Impacts of Away-From-Reactor Storage

- 1 located in an area away from sensitive perennial and wetland habitats to satisfy laws such as
- 2 the Endangered Species Act (ESA) and the Clean Water Act (for wetlands). However, in some
- 3 locations sensitive terrestrial features may be unavoidably affected.
- 4 The NRC concluded that the direct impact on vegetation from clearing vegetation and disrupting
- 5 the ground surface from the proposed PFSF would have been SMALL because no unique
- 6 habitats occur in the proposed project area (NRC 2001). The NRC further concluded that
- 7 vegetation removal impacts that reduce habitat, alter prey-predator relationships, and force
- 8 animals to leave the area would have been SMALL. The NRC also concluded that indirect
- 9 impacts from the proposed PFSF, including surface-water runoff from impermeable surfaces,
- 10 restricting large animal movement, construction noise, introduction on non-native plant species,
- 11 groundwater withdrawal effects on vegetation, and ground and vegetation disturbances from
- 12 trucks and associated fugitive dust, would also have been SMALL (NRC 2001).
- 13 For an away-from-reactor ISFSI at a different location, the impacts on terrestrial resources could
- be different from those at the PFSF. However, certain factors tend to limit the impacts, including
- 15 the following:

16

- The land area permanently disturbed is relatively small.
- Any impacts on wetlands must be addressed under the Clean Water Act and, if wetlands are
- present, the applicant must demonstrate that the proposed action is the least
- 19 environmentally damaging practicable alternative.
- 20 Even considering these factors, it is possible that the construction of the project could have
- 21 some noticeable, but not destabilizing, impacts on terrestrial resources, depending on what
- 22 resources are affected, as demonstrated by other environmental reviews the NRC has
- 23 performed (e.g., reviews for new reactors). Given the passive nature of ISFSI operations,
- 24 impacts on terrestrial resources from such operations (e.g., reduced available habitat, reduced
- 25 mobility of terrestrial animals, and increased noise, light, and traffic) would be much less than
- the impacts of construction and would be minimal. Transportation of the spent fuel to the ISFSI
- 27 would have little or no impacts on terrestrial resources. Therefore, the NRC concludes that,
- depending on the characteristics of the particular site, the impacts on terrestrial resources could
- 29 range from SMALL to MODERATE, based primarily on the potential impacts of construction
- 30 activities.

31

#### 5.9.2 Long-Term Storage

- 32 As described previously in Section 5.1.2, the NRC assumes that a DTS would be constructed as
- part of an away-from-reactor ISFSI. This facility would be used to facilitate repackaging of spent
- 34 fuel or replacement of damaged canisters or packages identified during visual inspections or
- 35 aging management activities. Construction of a DTS is anticipated to last about 2 years (see

#### Environmental Impacts of Away-From-Reactor Storage

- 1 Section 5.1.2), and only a small portion of the land committed for an away-from-reactor ISFSI is
- 2 required to construct and operate a DTS.
- 3 The NRC assumes that because only a small portion of the land committed for an away-from-
- 4 reactor ISFSI is required to construct and operate a DTS, the impacts from construction and
- 5 operation of a DTS on terrestrial resources would be significantly less than those from
- 6 construction and operation of an away-from-reactor ISFSI. The DTS could be sited on
- 7 previously disturbed ground, probably away from sensitive terrestrial features, due to the
- 8 relatively small land area affected for a DTS security zone (about 2 ac).
- 9 Operational impacts would include reduced available habitat and mobility of terrestrial animals
- 10 and increased noise, light, and traffic. Maintenance activities would include inspections and
- 11 testing of the spent fuel and cask transfer and handling equipment and process and effluent
- 12 radiation monitoring, which do not increase erosion, fugitive dust, traffic, noise, light, or release
- of contaminants, or require any change to land use. As the ISFSI and the DTS are replaced
- during the long-term storage timeframe, it is anticipated that there would be no new or additional
- 15 activities from those described above. The potential impacts would be less than the impacts the
- 16 NRC evaluated in Section 5.9.1, because replacement activities would occur within the plant's
- 17 operational area adjacent to existing facilities. For these reasons, the NRC concludes that the
- 18 impact on terrestrial resources due to transfer, handling, and aging management of spent fuel at
- 19 an away-from-reactor ISFSI during the long-term storage timeframe would be SMALL.

#### 20 **5.9.3 Indefinite Storage**

- 21 Impacts on terrestrial resources from continued operation of an away-from-reactor ISFSI if a
- 22 repository is not available would be similar to those described in Section 5.9.2. The same
- 23 operations and maintenance activities described in Section 5.9.2 would occur repeatedly
- because the spent fuel would remain at the facility indefinitely.
- 25 Based on the NRC's evaluation of the impacts from operations of an away-from-reactor ISFSI in
- Section 5.9.2, the NRC concludes that the environmental impacts on terrestrial resources from
- 27 dry cask storage of spent fuel at an away-from-reactor ISFSI indefinitely would be SMALL.

### 28 5.10 Aquatic Ecology

- 29 This section describes aquatic ecology impacts caused by the continued storage of spent fuel at
- 30 an away-from-reactor ISFSI.

#### 31 **5.10.1 Short-Term Storage**

- 32 Construction and operation of an away-from-reactor ISFSI would require limited water supplies
- 33 (see Sections 5.7 and 5.8). Liquid effluents, if any, would be limited to stormwater and treated

Draft NUREG-2157 5-28 September 2013

#### Environmental Impacts of Away-From-Reactor Storage

- 1 wastewater. The dry cask storage facility could likely be sited away from sensitive aquatic
- 2 features to comply with the ESA and other environmental laws. Ground-disturbing activities
- 3 could increase runoff and surface erosion into aquatic habitats. In most cases, aquatic
- 4 disturbances would result in relatively short-term impacts and the aquatic environs would
- 5 recover naturally. In addition, stormwater control measures, which would be required to comply
- 6 with NPDES permitting, would minimize the flow of disturbed soils or other contaminates into
- 7 aquatic features. The plant operator could also implement BMPs to minimize erosion and
- 8 sedimentation.
- 9 For the PFSF, given the minimal impacts on aquatic biota and minimal aquatic features near the
- 10 site, the NRC concluded that construction and operational activities at the PFSF would have
- 11 had negligible direct and indirect impacts on aquatic biota (NRC 2001). This conclusion
- resulted from the facility's limited water use and the passive nature of facility operations. For an
- 13 away-from-reactor ISFSI at a different location, the impacts on aquatic resources could be
- 14 different from those at the PFSF. However, certain factors would tend to limit the impacts,
- 15 including the following:
- The land area permanently disturbed is relatively small.
  - Water use for the construction and operation of the site is limited.
- Any impacts from discharges to waterbodies must be addressed under the Clean Water Act
   and an associated NPDES permit must be obtained for such discharges, including
- 20 stormwater runoff.
- 21 Considering all of these factors, the NRC concludes that the impacts on aquatic resources
- would be SMALL.

17

#### 23 **5.10.2** Long-Term Storage

- 24 Building a DTS and activities related to the transfer and handling of spent fuel and aging
- 25 management at away-from-reactor ISFSIs could result in ground-disturbing activities that would
- 26 have similar impacts to those analyzed in Section 5.10.1. For example, ground-disturbing
- 27 activities could increase runoff and surface erosion into aquatic habitats. The ISFSI and the
- 28 DTS would be replaced during the long-term storage timeframe. The NRC anticipates that
- 29 aquatic impacts from these activities would be within the bounds of those described in
- 30 Section 5.10.1. The potential impacts may be less than the impacts the NRC evaluated in
- 31 Section 5.10.1, because replacement activities would occur within the facility's operational area
- 32 adjacent to existing facilities over an extended period of time. In most cases, aquatic
- 33 disturbances, if any, would result in relatively short-term impacts and the aquatic environs would
- 34 recover naturally. Required mitigation related to NPDES or other permits would also reduce
- 35 impacts. Therefore, the NRC concludes that impacts on aquatic resources from long-term
- 36 storage at away-from-reactor ISFSIs would be SMALL.

Environmental Impacts of Away-From-Reactor Storage

### 1 5.10.3 Indefinite Storage

- 2 Impacts on aquatic resources from maintenance and operation of an away-from-reactor ISFSI if
- 3 no repository becomes available would be similar to those described in Section 5.10.2. The
- 4 same operations and maintenance activities described in Section 5.10.2 would occur repeatedly
- 5 because the spent fuel would remain at the facility indefinitely. As described in Section 5.10.2,
- 6 these activities could result in minimal, short-term impacts on aquatic resources. Therefore, the
- 7 NRC concludes that impacts on aquatic resources for indefinite storage of spent fuel at an
- 8 away-from-reactor ISFSI would be SMALL.

### 9 5.11 Special Status Species and Habitats

- 10 This section describes special status species and habitat impacts caused by the continued
- 11 storage of spent fuel at an away-from-reactor ISFSI.

### 12 5.11.1 Short-Term Storage

- 13 Impacts from the construction and operation of dry cask storage facilities on special status
- 14 species and habitats would be similar to those described above for terrestrial and aquatic
- 15 resources, which would range from minimal to noticeable; any noticeable impacts would result
- 16 from the construction of the ISFSI. The NRC assumes that the dry cask storage facility could be
- 17 sited to avoid adversely affecting special status species and habitat, because of the facility's
- 18 relatively small construction footprint and limited use of water. However, if an away-from-
- 19 reactor ISFSI was located in area that could affect Federally listed species or critical habitat,
- 20 consultation under Section 7 of the ESA would ensure that any adverse impacts are mitigated or
- 21 avoided.
- 22 Prior to initial licensing of the facility, the NRC would coordinate with the U.S. Fish and Wildlife
- 23 Service (FWS), the National Marine Fisheries Service (NMFS), or both, to determine the
- 24 presence of any Federally listed species or critical habitat at or near the site. If Federally listed
- 25 species or critical habitat occur near the site and could be affected by the facility, the NRC
- would be required to initiate ESA Section 7 consultation. As part of the ESA Section 7
- 27 consultation process, NRC would evaluate the potential impacts from construction and
- 28 operation of the facility in a Biological Assessment. If necessary, the FWS, NMFS, or both
- 29 would provide evaluations of the impacts in a Biological Opinion. The Biological Opinion could
- 30 require monitoring programs or mitigation measures to minimize impacts on listed species and
- 31 their habitats. If the evaluation indicates that facility activities would result in a "take," or
- 32 "harass, harm, pursue, hunt, shoot, wound, kill, trap, capture, or collect, or attempt to engage in
- 33 any such conduct" of a listed species, the biological opinion could include an incidental take
- 34 statement. The incidental take statement would specify the allowable number of "takes" that
- 35 could occur during a specified period. If the number of takes exceeds the incidental take
- 36 statement, the NRC would be required to reinitiate consultation with the FWS or NMFS.

Environmental Impacts of Away-From-Reactor Storage

- 1 Thus, the ESA consultation process would identify potential impacts on listed species and
- 2 potentially require monitoring and mitigation to minimize impacts on listed species, thus
- 3 ensuring that any takes during ISFSI operations do not exceed incidental take statement
- 4 allowances. In addition, the official lists of special status species and habitats are regularly
- 5 updated by the FWS and NMFS. Species may be added to the list or delisted. If new species
- 6 were listed under the ESA, the NRC would evaluate any potential impacts on those species at
- 7 the away-from-reactor ISFSI at the time of listing. Therefore, if a new species were listed after
- 8 the ISFSI receives its license, the NRC would initiate ESA Section 7 consultation with the FWS
- 9 and NMFS if the newly listed species may be affected by the ISFSI. Additional details and
- 10 guidance regarding the consultation process are provided at 50 CFR Part 402 and in the
- 11 "Endangered Species Consultation Handbook" (FWS/NMFS 1998).
- 12 In addition, coordination with other Federal and State natural resource agencies would further
- ensure that licensees take appropriate steps to avoid or mitigate impacts on special status
- species, habitats of conservation concern, and other protected species and habitats, such as
- 15 those protected under the Marine Mammal Protection Act, the Migratory Bird Treaty Act, and the
- 16 Bald and Golden Eagle Protection Act. These consultations would likely result in avoidance or
- 17 mitigation measures that would minimize impacts on protected species and habitats.
- 18 For construction of the ISFSI, the impacts on listed species would be determined as part of ESA
- 19 Section 7 consultation. In complying with the ESA, the NRC would evaluate the impacts of
- 20 ISFSI construction, operations, and decommissioning in a site-specific review before the ISFSI
- is initially constructed, if the operating parameters change, or if a "take" occurs for a species not
- 22 included in an incidental take permit, as described above. The ESA provides four categories by
- which the NRC would characterize the effects of ISFSI construction: (1) no effect, (2) not likely
- to adversely affect, (3) likely to adversely affect, or (4) is likely to jeopardize the listed species or
- 25 adversely modify the designated critical habitat of Federally listed species populations or their
- 26 critical habitat.

35

- 27 For operation of the ISFSI, given flexibility in site selection and the limited size of an ISFSI, the
- 28 ISFSI can likely be sited to minimize adverse effects on special status species and habitats.
- 29 Accordingly, the NRC concludes that operation of the ISFSI is not likely to adversely affect listed
- 30 species, critical habitat, State-listed species, marine mammals, migratory birds, and bald and
- 31 golden eagles, and would have no adverse impact on essential fish habitat (EFH). In the
- 32 unlikely situation that the operation of an ISFSI could affect listed species, critical habitat, or
- 33 EFH, the NRC would be required to initiate ESA Section 7 consultation with the NMFS or FWS
- 34 (for listed species or critical habitat) and initiate EFH consultation with NMFS (for EFH).

#### 5.11.2 Long-Term Storage

- 36 As described above, the NRC would evaluate the impacts on listed species and critical habitat
- 37 from construction and operation of the ISFSI in a site-specific review as required under the ESA.

#### Environmental Impacts of Away-From-Reactor Storage

- 1 This evaluation would include the potential impacts from transfer, handling, and aging
- 2 management activities, including ISFSI and DTS replacement. If transferring, handling, or aging
- 3 management resulted in a take of a species not included in a facility's Incidental Take
- 4 Statement, the NRC would be required to reinitiate ESA Section 7 consultation. During
- 5 transferring, handling, and aging management activities, facilities with a Biological Opinion
- 6 would either need to continue to abide by the conditions described in the Biological Opinion or
- 7 reinitiate consultation if activities occurring at the facility are not covered by the Biological
- 8 Opinion.
- 9 During long-term storage, the NRC assumes that the licensee would have to build a DTS. The
- NRC authorization to construct and operate a DTS would constitute a Federal action under
- 11 NEPA and would be addressed pursuant to 10 CFR Part 51. Prior to authorization, the NRC
- would coordinate with FWS and NMFS, or both, to determine the presence of any Federally
- 13 listed species or critical habitat at or near the site. If Federally listed species or critical habitat
- occur near the site and could be affected by the facility, the NRC would be required to initiate
- 15 ESA Section 7 consultation, as described in Section 5.11.1. Because the ISFSI and the DTS
- would be replaced during the long-term storage timeframe, the NRC anticipates that the impacts
- on special status species and habitats would be within the bounds of those described above.
- 18 The potential impacts would most likely be less than the impacts the NRC evaluated in
- 19 Section 5.11.1, because replacement activities would occur within the plant's operational area
- adjacent to existing facilities over an extended period of time.
- 21 As described above, in complying with the ESA, the NRC would evaluate the impacts from an
- 22 away-from-reactor ISFSI in a site-specific review before the facility is initially constructed and
- 23 reinitiate consultation if necessary. The NRC would characterize the effects of construction and
- operations in terms of its ESA findings of (1) no effect, (2) not likely to adversely affect, (3) likely
- 25 to adversely affect, or (4) is likely to jeopardize the listed species or adversely modify the
- 26 designated critical habitat of Federally listed species populations or their critical habitat.
- 27 In addition, coordination with other Federal and State natural resource agencies would further
- 28 ensure that ISFSI operators take appropriate steps to avoid or mitigate impacts on State-listed
- 29 species, habitats of concern, and other protected species and habitats. The NRC assumes that
- 30 these consultations would result in avoidance or mitigation measures that would minimize
- impacts on protected species and habitats, such as those protected under the Marine Mammal
- 32 Protection Act, the Migratory Bird Treaty Act, and the Bald and Golden Eagle Protection Act.
- For example, the NRC would be required to consult with the NMFS if replacement activities for
- the ISFSI may affect EFH or marine mammals. However, impacts on EFH from long-term
- 35 storage are not expected because away-from-reactor ISFSIs are built on land and ground-
- 36 disturbing impacts would have minimal impacts on aquatic habitats, as described in
- 37 Section 5.10.2.

Environmental Impacts of Away-From-Reactor Storage

- 1 Given flexibility in site selection and the limited size of an ISFSI, the ISFSI can likely be sited to
- 2 minimize adverse effects on special status species and habitats. Accordingly, the NRC
- 3 concludes that operating and replacing components of the ISFSI are not likely to adversely
- 4 affect listed species, critical habitat, State-listed species, marine mammals, migratory birds, and
- 5 bald and golden eagles, and would have no adverse impact on EFH. In the unlikely situation
- 6 that operating and replacing components of an ISFSI could affect listed species, critical habitat,
- 7 or EFH, the NRC would be required to initiate ESA Section 7 consultation with the NMFS or
- 8 FWS (for listed species or critical habitat) and initiate EFH consultation with NMFS (for EFH).

#### 9 5.11.3 Indefinite Storage

- 10 Impacts on special status species and habitats from continued operation of an away-from-
- 11 reactor ISFSIs if a repository never becomes available would be similar to those described in
- 12 Section 5.11.2. The same operations and maintenance activities described in Section 5.11.2
- would occur repeatedly because the spent fuel would remain at the facility indefinitely.
- 14 As described above, in complying with the ESA, the NRC would evaluate the impacts from an
- 15 away-from-reactor ISFSI in a site-specific review before the facility is initially constructed and
- 16 reinitiate consultation if necessary. The NRC would report the effects of construction and
- 17 operations in terms of its ESA findings of (1) no effect, (2) not likely to adversely affect, (3) likely
- 18 to adversely affect, or (4) is likely to jeopardize the listed species or adversely modify the
- designated critical habitat of Federally listed species populations or their critical habitat.
- 20 Given flexibility in site selection and the limited size of an ISFSI, the ISFSI can likely be sited to
- 21 minimize adverse effects on special status species and habitats. Accordingly, the NRC
- 22 concludes that operating and replacing components of the ISFSI are not likely to adversely
- 23 affect listed species, critical habitat, State-listed species, marine mammals, migratory birds, and
- bald and golden eagles, and would have no adverse impact on EFH. In the unlikely situation
- 25 that operating and replacing components of an ISFSI could affect listed species, critical habitat,
- 26 or EFH, the NRC would be required to initiate ESA Section 7 consultation with the NMFS or
- 27 FWS (for listed species or critical habitat) and initiate EFH consultation with NMFS (for EFH).

### 5.12 Historic and Cultural Resources

- 29 This section describes historic and cultural resource impacts caused by the continued storage of
- 30 spent fuel at an away-from-reactor ISFSI.

- 31 The NRC is considering impacts on historic and cultural resources in this draft GEIS through
- 32 implementation of its NEPA requirements in 10 CFR Part 51. This rulemaking is not a licensing
- action; it does not authorize the construction or operation of an away-from-reactor ISFSI, and it
- does not authorize storage of spent fuel. Because this draft GEIS does not identify specific
- 35 sites for NRC licensing actions, a National Historic Preservation Act (NHPA) Section 106 review

#### Environmental Impacts of Away-From-Reactor Storage

- 1 has not been performed. However, the NRC complies with NHPA Section 106 and the
- 2 implementing provisions in 36 CFR Part 800 in site-specific licensing actions. As discussed in
- 3 Section 3.8, identification of historic properties, adverse effects, and potential resolution of
- 4 adverse effects would be conducted through consultation and application of the National
- 5 Register of Historic Places criteria in 36 CFR 60.4. This information would also be evaluated to
- 6 determine the significance of potential impacts on historic and cultural resources in the NRC's
- 7 environmental review documents.
- 8 For site-specific licensing actions (new reactor licensing, reactor license renewal, and site-
- 9 specific at-reactor and away-from-reactor ISFSIs), the NRC complies with Section 106
- 10 requirements to consider the effects of its undertaking on historic properties. If any historic
- 11 properties are present, their significance would be determined through application of the
- 12 National Register of Historic Places criteria. If adverse effects to historic properties are
- identified, appropriate mitigation can be developed through consultation with the State Historic
- 14 Preservation Officer, tribal representatives, and other interested parties. Issuance of a site-
- 15 specific license could be granted at the conclusion of the NRC's safety review and
- 16 environmental review and compliance with NHPA Section 106 requirements.

#### 17 5.12.1 Short-Term Storage

- 18 NRC authorization to construct and operate an away-from-reactor ISFSI would constitute a
- 19 Federal action under NEPA and would be an undertaking under the NHPA. In accordance with
- 20 36 CFR Part 800, the NRC would conduct an NHPA Section 106 review to determine whether
- 21 historic properties are present in the area of potential effect, and if so, whether construction and
- 22 operation of the ISFSI would result in any adverse effects on such properties. Prior to
- 23 submitting an application to construct and operate the ISFSI, the ISFSI applicant would conduct
- 24 a survey of any areas of proposed development to identify and record historic and cultural
- 25 resources. Impacts on historic and cultural resources would vary depending on the location of
- the ISFSI and what resources are present. Resolution of adverse effects, if any, should be
- 27 concluded prior to the closure of the Section 106 process. After construction is completed,
- 28 disturbed areas not occupied by ISFSI structures and supporting infrastructure (e.g., access
- roads, parking areas, and laydown areas) would be reclaimed and revegetated.
- 30 The environmental impacts on historic and cultural resources from the construction and
- 31 operation of an away-from-reactor storage facility are informed by the evaluation as described in
- 32 the PFSF EIS (NRC 2001). The proposed PFSF would have been located on the Reservation
- 33 of the Skull Valley Band of Goshute Indians, which encompasses 7,200 ha (18,000 ac) in
- Tooele County, Utah. Storage pads for the canisters and some support facilities would have
- been located on a 99-ac (40-ha) restricted access area within the PFSF site (NRC 2001).
- 36 Additional land would have been disturbed for the access road and the new rail line. The NRC

#### Environmental Impacts of Away-From-Reactor Storage

- 1 assumes that the amount of land disturbance for an away-from-reactor ISFSI would be similar to
- 2 the land disturbance for the PFSF, as discussed in the introduction to this chapter and
- 3 Section 5.1.

20

21

22

23

24

25

- 4 Extensive work was performed at the PFSF to identify historic and cultural resources on or near
- 5 the facilities and to evaluate the potential impacts of the project on those resources (NRC 2001).
- 6 As a result, the NRC concluded that the construction of the rail line would have adversely
- 7 affected portions of eight historic properties evaluated as eligible for inclusion in the National
- 8 Register of Historic Places. The NRC included in the PFS license a condition that required the
- 9 implementation of seven specific requirements for the treatment of historic properties.
- 10 Operation of the proposed PFSF was not expected to adversely affect historic and cultural
- 11 resources because no additional ground disturbance would occur.
- 12 For an away-from-reactor ISFSI, the impacts on historic and cultural resources would be
- different from those at the PFSF, given the difference in sites. However, several factors could
- 14 avoid, minimize, or mitigate impacts. These include the following:
- Any impacts on historic and cultural resources must be addressed under the NHPA in
   consultation with any affected State or Tribal Historic Preservation Officers, and other
   interested parties.
- The land area disturbed is relatively small and any one of a number of alternative sites can be selected.
  - Placement of facilities on the site can be readily adjusted to minimize impacts on any historic and cultural resources in the area, because the facility does not depend on a significant water supply and has limited electrical power needs.
    - Potential adverse effects could also be minimized through development of agreements, license conditions, and implementation of the licensee's historic and cultural resource management plans and procedures to protect known historic and cultural resources and address inadvertent discoveries during construction.
- 27 However, it may not be possible to avoid adverse effects on historic properties or impacts on
- 28 historic and cultural resources. The magnitude of adverse effects on historic properties and
- 29 impacts on historic and cultural resources largely depends on what resources are present, the
- 30 extent of proposed land disturbance, and if the licensee has management plans and procedures
- 31 that are protective of historic and cultural resources. The NRC's site-specific environmental
- 32 review and compliance with the NHPA process could identify historic properties, adverse
- 33 effects, and potentially resolve adverse effects on historic properties and impacts on other
- 34 historic and cultural resources. Therefore, the NRC concludes that the potential impacts on
- 35 historic and cultural resources could range from SMALL, MODERATE, or LARGE, depending
- 36 on site-specific factors.

Environmental Impacts of Away-From-Reactor Storage

#### 1 5.12.2 Long-Term Storage

- 2 The NRC assumes that systems, structures, and components of an away-from-reactor ISFSI
- 3 would be replaced during the long-term storage timeframe. In addition to routine maintenance,
- 4 the NRC also assumes that a DTS is constructed, operated, and replaced as part of an away-
- 5 from-reactor ISFSI during the long-term storage timeframe. As discussed in Section 5.1.2 of
- 6 this draft GEIS, a DTS would be used to transfer the spent fuel canister from its shipping cask
- 7 into the storage cask, retrieve and repackage spent fuel for aging management activities, or to
- 8 replace damaged canisters or packages identified during visual inspections. Construction and
- 9 operation of a DTS at an away-from-reactor ISFSI is described in Section 2.1.4 of this draft
- 10 GEIS.
- 11 NRC authorization to construct and operate a DTS and replace the ISFSI and DTS would
- 12 constitute Federal actions under NEPA and would be undertakings under the NHPA. In
- 13 accordance with 36 CFR Part 800, a Section 106 review would be conducted for each
- 14 undertaking to determine whether historic properties are present in the area of potential effect,
- and if so, whether these actions would result in any adverse effects upon these properties.
- 16 Impacts on historic and cultural resources can vary greatly depending on the location of the
- original DTS and the replacement ISFSI and DTS, and what resources are present. For site-
- 18 specific licensing actions (new reactor licensing, reactor license renewal, and site-specific
- 19 at-reactor and away-from-reactor ISFSIs), applicants are required to provide historic and cultural
- 20 resource information in their environmental reports. To prepare these assessments, applicants
- 21 conduct cultural resource surveys. This information assists NRC in its review of the potential
- 22 impacts on historic and cultural resources. Section 106 of the NHPA requires the NRC to
- 23 conduct a site-specific assessment to determine whether historic properties are present in the
- area of potential effect, and if so, whether construction and operation of a DTS would result in
- any adverse effect upon these properties. Resolution of adverse effects, if any, should be
- 26 concluded prior to the closure of the Section 106 process.
- 27 Impacts from continued operations and routine maintenance during long-term storage would be
- 28 similar to those described for the short-term storage timeframe. The impacts would be SMALL
- because there would be no ground-disturbing activities as a result of the continued operations
- 30 and routine maintenance at the ISFSI.
- 31 The replacement of the ISFSI and construction and replacement of the DTS would require a
- 32 site-specific environmental review and compliance with NHPA requirements before making a
- 33 decision on the licensing action. The NRC assumes that the replacement ISFSI and initial and
- 34 replacement DTS will be constructed on land near the existing facilities. Ground-disturbing
- 35 activities occurred during initial ISFSI construction, and much of the land within and immediately
- 36 surrounding the replacement ISFSI would have already been disturbed. This activity would
- 37 have eliminated any potential for historic and cultural resources to be present in these portions
- 38 of the ISFSI site. However, less-developed or disturbed portions of the ISFSI site could contain

#### Environmental Impacts of Away-From-Reactor Storage

- 1 historic and cultural resources. Given the large land area available around the ISFSI restricted
- 2 area, the licensee should be able to locate the replacement facilities away from historic and
- 3 cultural resources. Potential adverse effects on historic properties or impacts on historic and
- 4 cultural resources could also be minimized through development of agreements, license
- 5 conditions, and implementation of the licensee's historic and cultural resource management
- 6 plans and procedures to protect known historic and cultural resources and address inadvertent
- 7 discoveries during construction of the replacement ISFSI and initial and replacement DTS.
- 8 However, it may not be possible to avoid adverse effects to historic properties or impacts on
- 9 historic and cultural resources. The magnitude of an adverse effect on historic properties and
- an impact on historic and cultural resources largely depends on what resources are present, the
- extent of proposed land disturbance, and whether the licensee has management plans and
- 12 procedures that are protective of historic and cultural resources. The site-specific
- 13 environmental review and compliance with the NHPA process could identify historic properties,
- 14 adverse effects, and potentially resolve adverse effects on historic properties and impacts on
- other historic and cultural resources. Therefore, the potential impacts on historic and cultural
- 16 resources could range from SMALL, MODERATE, or LARGE, depending on site-specific
- 17 factors.

#### 18 **5.12.3 Indefinite Storage**

- 19 The environmental impacts of indefinite spent fuel storage would be similar to those described
- 20 in Section 5.12.2. The same operations and maintenance activities described in Section 5.12.2.
- 21 would occur repeatedly because the spent fuel would remain at the facility indefinitely. As
- 22 discussed in Section 5.12.2, if replacement activities occur in previously disturbed areas (i.e., in
- 23 areas that have previously experienced construction impacts), then impacts on historic and
- 24 cultural resources would be SMALL. Therefore, historic properties would not be adversely
- 25 affected. If construction activities occur in previously undisturbed areas or it is not possible to
- avoid affecting historic and cultural resources, then there could be adverse effects on historic
- 27 properties, and impacts on historic and cultural resources could range from SMALL,
- 28 MODERATE, or LARGE, depending on site-specific factors.

#### 29 **5.13 Noise**

- 30 This section describes noise impacts caused by the continued storage of spent fuel at an away-
- 31 from-reactor ISFSI.

#### 32 **5.13.1 Short-Term Storage**

- 33 The assessment of the environmental impacts of noise from the construction and operation of
- an away-from-reactor ISFSI is informed by those described in the PFSF EIS (NRC 2001).
- 35 Background noise levels within the vicinity of the PFSF (Skull Valley) are low, as would be

- 1 expected for any remote location. The EPA (1974) has provided guideline sound levels below
- which the general public would be protected from activity interference and annoyance; 55 dBA
- 3 applies to outdoor locations "in which quiet is a basis for use" and 45 dBA applies to indoor
- 4 residential areas (NRC 2001).
- 5 Construction of the ISFSI facility occurs during a small portion of the short-term timeframe. The
- 6 schedule for the proposed PFSF called for the first stage of construction, which included the
- 7 major buildings and one-fourth of the total number of proposed storage pads, to last 18 months
- 8 (NRC 2001). Noise impacts would result from construction equipment used to grade and level
- 9 the site, excavate the facility foundation, handle building materials, build the ISFSI facilities
- 10 (e.g., buildings, storage pads, access road, new rail siding, and new rail spur), and from
- 11 additional construction traffic. Construction equipment associated with these activities can
- 12 generate noise levels up to 95 dBA (NRC 2001). This noise level applies at a reference
- distance of 15 m (50 ft) from the source. Noise levels decrease by about 6 dBA for each
- doubling of distance from the source. At distances greater than about 1.9 km (1.2 mi), expected
- maximum noise levels would be less than the 55 dBA recommended by the EPA for protection
- against outdoor activity interference and annoyance (NRC 2001). For the PFSF, construction-
- 17 related noise levels were expected to be less than 48 dBA in the ambient air at the nearest
- residences (at a distance of roughly 3 km [2 mi]). Therefore, noise from construction activity
- was not expected to be annoying for residents located in the nearest houses (NRC 2001).
- 20 However, for an away-from-reactor ISFSI at a different location, the nearest resident could be
- 21 closer and noise levels during construction could exceed the EPA recommendation. Whether
- 22 associated noise impacts could or would be mitigated could only be determined during a site-
- 23 specific review.
- 24 Construction would also result in increased vehicle traffic (e.g., commuting workforce,
- 25 construction vehicles, and material transport) and an associated increase in noise. For the
- 26 PFSF this would have increased noise levels by 5 dBA (NRC 2001). The impacts of the
- 27 increase in noise around the ISFSI will depend considerably on the nature of the area through
- which the traffic is passing. Because the NRC expects that the ISFSI will be built in a remote
- 29 location with little pre-existing traffic, the noise from the additional traffic is likely to be noticeable
- 30 and could exceed the EPA recommendation. However, the duration of the most intense portion
- of the construction period would be limited (roughly 18 months for the PFSF).
- 32 Operation of the ISFSI would involve transporting, receiving, handling, and storing spent fuel, as
- 33 well as routine maintenance and monitoring of the ISFSI. Cask transportation, receiving, and
- 34 handling would be the primary noise sources during operations; the loudest onsite noise source
- would most likely be the onsite locomotive diesel switch engine. The train whistle from this
- 36 locomotive could be audible at nearby residences. Momentary noise from routine operation
- 37 could exceed 100 dBA. However, this locomotive would only operate a few hours per week

Environmental Impacts of Away-From-Reactor Storage

- 1 (NRC 2001). Because the locomotive would be expected to operate only a few hours per week,
- 2 indoor and outdoor noise impacts are expected to be minimal.
- 3 Noise impacts could also be associated with the transportation of spent fuel to the site. In the
- 4 PFSF EIS (NRC 2001), the NRC estimated that an average of 150 loaded shipping casks would
- 5 be received at the facility each year, carried by 1 or 2 trains per week, and a similar frequency is
- 6 assumed for the ISFSI. While the train's whistle would be loud, trains would be passing only
- 7 infrequently. Therefore, the NRC concludes that the noise impacts resulting from transportation
- 8 of spent fuel to the ISFSI would be minor.
- 9 In conclusion, the NRC determined that the construction and operation noise impacts for the
- 10 away-from-reactor ISFSI could exceed the EPA-recommended levels during some portions of
- 11 construction and occasionally during operations. However, because of the limited duration of
- 12 the construction period and the intermittent nature of the noise, the NRC concludes that the
- overall impacts associated with noise for the construction and short-term operation of the away-
- 14 from-reactor ISFSI would be SMALL.

#### 15 **5.13.2 Long-Term Storage**

- 16 The NRC assumes that a DTS is constructed as the duration and quantity of spent fuel in dry
- 17 cask storage at an onsite storage facility increases. This facility would be used to retrieve and
- 18 repackage spent fuel for aging management activities or to replace damaged canisters or
- 19 packages identified during visual inspections. Section 2.1.4 provides a detailed description of
- 20 the DTS.
- 21 Construction of a DTS would take approximately 1 to 2 years to complete. Noise levels
- 22 generated during construction would be similar to those associated with initial construction of
- 23 the ISFSI. Noise levels during construction could exceed the EPA recommendation at the
- 24 nearest residence. Whether associated noise impacts could or would be mitigated could only
- 25 be determined during a site-specific review. There would also be some additional traffic
- associated with the construction of the DTS, but less than the traffic that would have occurred
- 27 during initial construction.
- Noise impacts generated during operation of the ISFSI (e.g., cask handling, movements to and
- 29 from pads, and routine maintenance and monitoring of the ISFSI) would be the same as during
- 30 operations for the short-term timeframe, which were minimal.
- 31 Aging management would require the replacement of the ISFSI (e.g., casks, storage pads, and
- 32 canister transfer building) and the DTS during the long-term storage timeframe. Storage facility
- and DTS replacement uses construction equipment that can generate noise levels similar to the
- original construction of the ISFSI. These noise levels could exceed the EPA recommendation

#### Environmental Impacts of Away-From-Reactor Storage

- 1 during replacement activities. Whether associated noise impacts could or would be mitigated
- 2 could only be determined during a site-specific review.
- 3 In conclusion, construction of the DTS, although temporary and representing a small portion of
- 4 the overall timeframe for the spent fuel storage, does generate noise levels that could exceed
- 5 EPA-recommended noise levels, as would activities to replace storage pads and other
- 6 structures. However, these activities are temporary and noticeable noise levels would be limited
- 7 to the nearest receptors. Generally for continued spent fuel storage, the operation noise levels,
- 8 noise duration, and distance between the noise sources and receptors do not produce impacts
- 9 noticeable to the surrounding community. Therefore, the NRC concludes that the overall noise
- 10 impacts during the long-term storage timeframe at an away-from-reactor ISFSI would be
- 11 SMALL.

#### 12 **5.13.3 Indefinite Storage**

- 13 The environmental impacts of indefinite spent fuel storage would be similar to those described
- in Section 5.13.2. The same operations and maintenance activities described in Section 5.13.2
- 15 would occur repeatedly because the spent fuel would remain at the facility indefinitely. Based
- on this information, the NRC concludes that the overall noise impacts during indefinite storage
- 17 at an away-from-reactor ISFSI would be SMALL.

### 18 5.14 Aesthetics

- 19 This section describes aesthetic resource impacts caused by the continued storage of spent fuel
- at an away-from-reactor ISFSI.

#### 21 **5.14.1 Short-Term Storage**

- 22 Development of an away-from-reactor ISFSI would use a larger land area than any at-reactor
- 23 ISFSI. The ISFSI would likely be sited and constructed in an area remote from population
- 24 centers and areas sensitive to aesthetic concerns. On the other hand, the ISFSI could be sited
- and constructed in an area with no existing industrial facilities or similar land disturbance.
- Therefore, a site-specific analysis of the aesthetic impacts will be required for the proposed
- 27 facility. The ISFSI could affect local aesthetics to the extent its facility structures and operations
- 28 (e.g., buildings, dry storage pads and canisters, the rail line, and trains) are visible across any
- 29 scenic waterbodies or from higher topographic elevations. Lighting that illuminates the storage
- 30 facilities may increase their visibility. If constructed in an area with no existing industrial
- 31 development, the ISFSI would be expected to affect the local viewshed. Potential mitigation
- 32 measures include use of shielded lights to minimize light diffusion at night, planting native
- vegetation or constructing earthen berms to screen the facility, and using paint colors that blend
- 34 facility structures with the surrounding landscape, as discussed in the PFSF EIS (NRC 2001).

Environmental Impacts of Away-From-Reactor Storage

- 1 Further, the NRC considered the aesthetic impacts of spent fuel storage at a consolidated site
- 2 as part of the PFSF EIS. This evaluation represents the result for an ISFSI built in an area with
- 3 no previous industrial development. For the PFSF, the NRC found that the visual character of
- 4 the area surrounding the site would have been negatively affected by development and
- 5 operation of an industrial facility in an otherwise largely undeveloped rural landscape. The NRC
- 6 determined that the scenic appeal of the site would have been noticeably changed when viewed
- 7 from various locations. Because of these anticipated changes to the affected viewshed, the
- 8 NRC found the aesthetic impacts from the construction and operation of the PFSF to be SMALL
- 9 to MODERATE (NRC 2001).
- 10 For an away-from-reactor ISFSI at a different location, the impacts on aesthetic resources would
- be similar to those for the PFSF if it is built in a location with no previous industrial development.
- 12 But the impacts could be SMALL if the ISFSI is built in a previously disturbed location (i.e., a
- brownfield site). Overall, the NRC concludes that the impacts on aesthetic resources would be
- 14 SMALL to MODERATE.

#### 15 **5.14.2 Long-Term Storage**

- 16 Aesthetic impacts from transferring and handling spent fuel and aging management activities at
- 17 an away-from-reactor ISFSI are anticipated to be similar to the impacts described for the
- 18 construction and short-term operation of the ISFSI described in Section 5.14.1. More
- 19 specifically, periodic construction and demolition of facilities (including a DTS), although
- 20 temporary, could cause an increase in aesthetic impacts compared to normal operation of the
- 21 facility. However, because the replacement of the facilities would occur at an existing site and
- 22 the activities and structures involved in the replacement are not expected to provide a significant
- 23 change to what would exist prior to replacement, there would be no noticeable change to the
- 24 impacts on aesthetic resources.
- 25 Because the periodic construction, demolition, and operation activities required for aging
- 26 management would not significantly alter the pre-existing impacts of an away-from-reactor
- 27 ISFSI, the NRC concludes that the environmental impacts on aesthetic resources due to long-
- term storage would be SMALL to MODERATE.

#### 29 **5.14.3 Indefinite Storage**

- 30 If a repository is not available and away-from-reactor ISFSIs are developed, the activities that
- 31 would be conducted at an away-from-reactor ISFSI would be the same as those described in
- 32 Section 5.14.2. The same operations and maintenance activities described in Section 5.14.2
- 33 would occur repeatedly because the spent fuel would remain at the facility indefinitely. Based
- on this information, the NRC concludes that the aesthetic impacts during long-term storage at
- an away-from-reactor ISFSI would be SMALL to MODERATE.

Environmental Impacts of Away-From-Reactor Storage

### 1 5.15 Waste Management

- 2 This section describes impacts from low-level radioactive waste (LLW), mixed waste, and
- 3 nonradioactive waste management and disposal resulting from the continued storage of spent
- 4 fuel at an away-from-reactor ISFSI. See Section 3.11 for a description of the different types of
- 5 waste and typical disposal methods for the wastes. See Section 4.15 for a description of the
- 6 types of waste generated from the operation, maintenance, and replacement of an at-reactor
- 7 ISFSI; they are the same types of waste produced by the operation, maintenance, and
- 8 replacement of an away-from-reactor ISFSI. However, the away-from-reactor ISFSI is a much
- 9 larger facility than an at-reactor ISFSI and therefore would generate a higher volume of waste.

#### 10 **5.15.1 Short-Term Storage**

- 11 Assessment of the environmental impacts from the handling and disposal of LLW, mixed waste,
- 12 and nonradioactive waste from an away-from-reactor ISFSI is informed by those described in
- the PFSF EIS (NRC 2001). The PFSF was designed with a capacity of 40,000 MTU and the
- 14 NRC has assumed a facility of similar size and characteristics for the away-from-reactor ISFSI.
- 15 Because a similar facility is assumed, the quantities of the various wastes generated at the
- 16 ISFSI would also be similar to those identified for the PFSF.
- 17 The construction of the PFSF would have included construction of major buildings (e.g.,
- 18 administration and laboratory) and 500 concrete storage pads. Construction activities would
- 19 have generated excavation and construction debris, vegetation debris, and backfill (NRC 2001).
- 20 For an away-from-reactor ISFSI, the construction debris would typically be disposed of at a local
- 21 landfill. The excavation and backfill material could likely be reused for other purposes (e.g.,
- 22 building an earthen berm or to level low-lying areas). For the PFSF, the amount of soil
- 23 excavated was estimated to be 153,500 m³ (200,800 yd³). All of this material was expected to
- 24 remain onsite for other uses. This is consistent with NRC experience with other applications
- 25 (e.g., new reactors), for which excavation materials are used or disposed of on the site.
- 26 Operation of an away-from-reactor ISFSI, like the PFSF, would involve limited waste-generating
- 27 activities. The types of wastes generated would be similar to those for an onsite ISFSI, as
- described in Section 4.15.1, but on a larger scale. Small quantities of LLW would be generated
- 29 during routine operation, including maintenance and environmental monitoring. This waste
- 30 would be managed according to 10 CFR Part 20. Because (1) LLW would continue to be
- 31 managed according to Federal regulations and (2) the disposal capacity for LLW is expected to
- 32 be available when needed (see Section 1.8.3), the NRC determines the impacts from LLW
- 33 management and disposal would be minor during short-term storage.
- 34 Operation and maintenance of the ISFSI would be expected to generate minimal to no mixed
- waste. Like other industrial facilities, small quantities of nonradioactive waste would be

#### Environmental Impacts of Away-From-Reactor Storage

- 1 generated from routine operations and maintenance, including municipal waste and hazardous
- 2 wastes, such as paint waste, pesticides, cleaning supplies (NRC 2001). Sanitary wastes would
- 3 be handled in accordance with regulatory requirements and disposed of at an appropriately
- 4 permitted disposal facility. The wastes would be managed and disposed of according to
- 5 regulatory requirements.
- 6 The NRC considered the impacts of solid and sanitary wastes due to spent fuel storage at a
- 7 consolidated site as part of the PFSF EIS. This evaluation found that impacts from managing
- 8 solid and sanitary wastes during construction and operation of the PFSF would have been
- 9 SMALL (NRC 2001). Because of the small quantities of waste involved, the NRC concludes
- that the impacts of managing and disposing of LLW, mixed waste, and nonradioactive waste
- 11 generated at an away-from-reactor ISFSI would be SMALL.

#### 12 **5.15.2 Long-Term Storage**

- 13 Routine maintenance would continue to occur in the same manner as described in
- 14 Section 5.15.1, generating minimal amounts of waste. Waste management and disposal
- 15 activities related to the construction and operation of a DTS, and the replacement of casks,
- 16 pads, the canister transfer building, and DTS facilities at an away-from-reactor ISFSI, are
- 17 discussed below. The repackaging of spent fuel, construction and operation of a DTS, and
- 18 ISFSI and DTS replacement are not expected to generate mixed waste. However, if mixed
- waste is generated, it would be a small fraction of that generated by an operating nuclear power
- 20 plant and it would be managed according to regulatory requirements.
- 21 As described in Section 4.15.2.1, the construction of a DTS would not be expected to generate
- 22 LLW but would generate nonradioactive wastes similar to, but on a much smaller scale than, the
- 23 original construction of the ISFSI. The NRC expects that the material that is excavated for the
- 24 DTS would be disposed of onsite.
- 25 For this analysis, because the activities associated with the replacement of the casks and ISFSI
- 26 facilities are similar to decommissioning activities, the waste impacts from the replacement of
- 27 casks and concrete pads are based on the decommissioning impacts considered in the PFSF
- 28 EIS. Replacing the ISFSI would entail removing about 500 concrete storage pads. Each
- 29 storage pad has the dimensions of 20 m x 9 m x 0.9 m. In its license application, PFS assumed
- 30 at least 10 percent of the total storage pad surface area would need to be decontaminated. The
- 31 decontamination of the 500 concrete storage pads at the PFSF would have generated an
- 32 additional 8.5 m<sup>3</sup> (11 yd<sup>3</sup>) of LLW. If the storage pads are removed in their entirety,
- 33 approximately 85,500 m<sup>3</sup> (112,000 yd<sup>3</sup>) of material would need to be disposed of, either as LLW
- 34 or nonradioactive waste (NRC 2001). These activities would occur over an extended period of
- 35 time.

#### Environmental Impacts of Away-From-Reactor Storage

- 1 The repackaging process consists of removal of the spent fuel assemblies from the old canister
- 2 and placement into a new one. Once the canister has been removed from the cask, the cask is
- 3 surveyed for residual radioactivity. If levels are below NRC limits, the casks can be disposed of
- 4 as nonradioactive solid waste. If levels are above NRC limits, the cask material would be
- 5 disposed of as LLW. The PFSF was expected to hold 4,000 storage casks that would need to
- 6 be replaced approximately every 100 years. Donnell (1998) estimated that the
- 7 decommissioning of one storage cask at the PFSF would generate 0.34 m<sup>3</sup> (0.45 yd<sup>3</sup>) of
- 8 compacted LLW. Using this volume, the dismantling of 4,000 storage casks as part of ISFSI
- 9 replacement would generate 1,360 m<sup>3</sup> (1,779 yd<sup>3</sup>) of compacted LLW over an extended period
- of time. In addition, replacement of the 4,000 casks would generate 162,000 m<sup>3</sup> (212,000 yd<sup>3</sup>)
- 11 of nonradioactive waste.
- 12 Although the exact amount of LLW and nonradioactive waste depends on the level of
- 13 contamination, the quantity of waste generated from the replacement of the storage casks and
- 14 concrete storage pads is still expected to be a fraction of the LLW generated during reactor
- decommissioning, which was previously determined to have a SMALL impact in the "Generic
- 16 Environmental Impact Statement for License Renewal of Nuclear Plants" (NRC 2013a).
- 17 Because (1) LLW would continue to be managed according to Federal regulations and (2) the
- disposal capacity for LLW is expected to be available when needed (see Section 1.8.3), the
- 19 NRC determines the impacts from LLW management and disposal would be minor during long-
- 20 term storage. Therefore, the NRC determines that the potential environmental impacts from
- 21 LLW, mixed waste, and nonradioactive waste for long-term storage at an away-from-reactor
- 22 ISFSI would be SMALL for each waste stream.

#### 23 **5.15.3 Indefinite Storage**

- 24 This section describes the potential environmental impacts from the management and disposal
- of LLW, mixed waste, and nonradioactive waste if a repository is not available to accept spent
- fuel. For this analysis, the NRC assumes that spent fuel would continue to be stored at an
- 27 away-from-reactor ISFSI indefinitely. The waste-generating activities during this timeframe
- 28 include the same activities discussed in Section 5.15.2 but with the activities occurring
- 29 repeatedly. Those impacts were determined to be SMALL based on previous analyses that
- 30 assumed a repository would be available.
- 31 The activities associated with the management and disposal of LLW from indefinite away-from-
- 32 reactor storage of spent fuel would be similar to those described for long-term storage. As
- 33 stated in Section 1.8.3, it is expected that sufficient LLW disposal capacity will be made
- 34 available when needed. Similar to long-term storage, the NRC concludes the management and
- disposal of LLW could result in SMALL environmental impacts during indefinite storage of spent
- 36 fuel. However, in this timeframe, because nonradioactive waste would continue to be generated
- indefinitely, even with continued implementation of and adherence to regulatory requirements,
- 38 there could be noticeable impacts on the local and regional landfill capacity. Therefore, the

Environmental Impacts of Away-From-Reactor Storage

- 1 NRC determines that the environmental impacts from the indefinite management and disposal
- 2 of nonradioactive waste would be SMALL to MODERATE.

### **5.16 Transportation**

- 4 This section describes transportation impacts caused by the continued storage of spent fuel at
- 5 an away-from-reactor ISFSI. Noise impacts from transportation activities are evaluated in
- 6 Section 5.13 and air emissions are evaluated in Section 5.4. The transportation activities to
- 7 move spent fuel to an away-from-reactor ISFSI are included in this section. In considering
- 8 impacts related to the transportation of spent fuel from reactors to the away-from-reactor ISFSI,
- 9 the NRC considers both the information in Table S–46 (10 CFR 51.52), and the analysis of
- 10 spent fuel transportation provided in the PFSF EIS (NRC 2001). Activities and impacts
- 11 associated with moving spent fuel from the away-from-reactor ISFSI to a repository are
- 12 addressed as cumulative impacts in Chapter 6.

#### 13 **5.16.1 Short-Term Storage**

- 14 This analysis considers the impacts of transportation activities associated with construction and
- short-term operation of an away-from-reactor ISFSI on the affected environment beyond the site
- 16 boundary. The environmental impacts evaluated include impacts on regional traffic from worker
- 17 commuting, supply shipments, shipment of spent fuel to the ISFSI, and nonradiological and
- 18 radiological waste shipments. Impacts on traffic from workers commuting to and from the away-
- 19 from-reactor storage site depend on the size of the workforce, the capacity of the local road
- 20 network, traffic patterns, and the availability of alternate commuting routes to and from the
- 21 facility.
- 22 Construction transportation activities involve workers commuting to and from the site and
- 23 shipping construction equipment, supplies, and waste materials. In the prior analysis of impacts
- from constructing the PFSF, the NRC concluded the initial construction phase (e.g., major
- buildings, approximately 25 percent of the proposed storage pads, the access road, a new rail
- 26 siding, and new rail line) would have the largest transportation impacts during construction
- based on a total workforce of 255, split almost evenly between work on the site and work on the
- 28 rail line (NRC 2001). The NRC considers the amount of transportation (additional number of
- 29 vehicles on the road) from the PFSF EIS to be representative of the transportation for the away-
- 30 from-reactor ISFSI because the facilities are the same size. For the first phase of construction
- 31 for the PFSF, lasting about 18 months, the NRC concluded that the impacts on local

September 2013 5-45 Draft NUREG–2157

<sup>&</sup>lt;sup>6</sup> Table S–4 was prepared based on the assumption that spent fuel would be shipped from the reactor site to a reprocessing facility. However, because the analysis is addressing impacts that occur during transportation of the spent fuel, the type of facility to which it is being sent is not important. Therefore, the information provided by Table S–4 can be considered by the NRC in evaluating the impacts of the transportation of spent fuel from reactor sites to an away-from-reactor ISFSI.

- 1 transportation would have been SMALL to MODERATE. That analysis also found the
- 2 transportation impacts of completing remaining facility construction would diminish along with a
- 3 concurrent decline in the need for equipment, materials, and construction workers. The prior
- 4 analysis concluded traffic impacts and increased wear and maintenance requirements would be
- 5 highest (moderate impact) on local roads with low average daily traffic and less pronounced
- 6 (small) for major transportation routes that have higher capacities. Specifically, peak
- 7 construction traffic involving supply shipments and commuting workers was estimated at
- 8 450 vehicle trips per day (NRC 2001). This traffic was being added to local roads with annual
- 9 average daily traffic counts between 325 and 565 vehicles per day (an increase in traffic ranging
- from 79 to 130 percent). This change in local traffic previously evaluated for the PFSF changed
- 11 the level of service resulting in a conclusion of moderate impacts on traffic. Transportation of
- cask materials to construct 200 casks per year (an additional 6 truck trips per day) was also
- 13 previously evaluated for the PFSF as not significantly adding to the daily traffic or projected
- 14 impacts.
- 15 The impacts on traffic from construction of an away-from-reactor ISFSI at a different location are
- 16 likely to be similar. The amount of additional traffic is not very large but because the ISFSI will
- 17 likely be built in a remote location with limited existing roads, the impacts on local traffic may still
- 18 be noticeable but not destabilizing. If the location of the ISFSI has an extensive existing road
- 19 network, then the impacts may not be noticeable.
- 20 Construction of a rail line and siding to the PFSF would have required the movement of large
- 21 quantities of excavated soils, ballast, and sub-ballast as well as the transportation of workers to
- 22 construction areas and the same would be true for the away-from-reactor ISFSI, for which a
- 23 similar rail line is assumed. The previous NRC impact analysis indicated that most materials
- and workers would be expected to travel to the site of the proposed rail siding by the interstate
- 25 highways. Construction of the proposed rail line and siding would have required approximately
- 26 245,000 m<sup>3</sup> (320,000 yd<sup>3</sup>) of ballast and sub-ballast (composed of crushed gravel or rock)
- 27 obtained from existing commercial gravel pits in the area. Assuming a per-truck capacity of
- 28 approximately 15.3 m<sup>3</sup> (20 yd<sup>3</sup>) for movement of the ballast and sub-ballast, a total of
- 29 approximately 32,000 two-way truck trips would have been required to transport the ballast and
- 30 sub-ballast or 134 truck trips per day or approximately 13 vehicles per hour. The rail line
- 31 construction workforce was estimated to be 125 workers contributing 250 vehicle trips per day
- 32 for a total of 384 vehicle trips per day for rail line construction. This level of traffic was
- 33 4.5 percent of the interstate traffic; therefore, the NRC concluded impacts on transportation by
- construction of the rail line would have been small although temporarily adverse to feeder road
- 35 traffic (e.g., noticeable but not destabilizing).
- 36 The impacts on traffic of building a rail line to an away-from-reactor ISFSI at a different location
- 37 are likely to be similar. The amount of additional traffic is not very large, but because the ISFSI
- will likely be built in a remote location with limited existing roads, the impacts on local traffic may

- 1 still be noticeable but not destabilizing. If the location of the ISFSI has an extensive existing
- 2 road network, then the impacts may not be noticeable.
- 3 Operation of an away-from-reactor ISFSI would result in small impacts on the local
- 4 transportation system due to daily commuting of workers and shipment of fabricated steel liners
- 5 for the storage casks and spent fuel shipping casks. The NRC previously estimated for the
- 6 PFSF that an operations workforce of 43 workers would commute each day using individual
- 7 private vehicles or light trucks. These workers would account for an increase of 86 vehicle trips
- 8 per day on local roads during operations. The previous NRC analysis of impacts of the PFSF
- 9 concluded this decrease in the volume of traffic generated by the storage facility relative to
- 10 construction activities would not result in any degradation of the level of service on local roads
- 11 (NRC 2001). Because of the small number of trips involved, the NRC concludes that the traffic
- impacts for an away-from-reactor ISFSI at a different location would also not be noticeable.
- 13 During the operation of the away-from-reactor ISFSI, spent fuel would be shipped from power
- plants to the facility. These shipments would be required to comply with applicable NRC and
- 15 U.S. Department of Transportation (DOT) regulations for the transportation of radioactive
- 16 materials in 10 CFR Part 71 and 49 CFR Parts 171–189. The radiological impacts on the public
- 17 and workers of spent fuel shipments from a reactor have been previously evaluated by the NRC
- 18 and found to be SMALL in several evaluations. A generic impact determination in
- 19 10 CFR 51.52, Table S-4, and the supporting analysis (AEC 1972) concluded that the
- 20 environmental impacts of transportation of fuel and waste to and from a light water reactor
- 21 under normal operations of transport and accidents in transport would be small.
- 22 The results of subsequent analyses of transportation impacts in "Final Environmental Statement
- 23 on Transportation of Radioactive Material by Air and Other Modes" (NRC 1977) and
- 24 "Reexamination of Spent Fuel Shipment Risk Estimates" (Sprung et al. 2000) confirmed that
- 25 spent fuel transportation impacts are small. Additional site-specific analyses of transportation
- 26 impacts for power plants that did not meet the conditions of 10 CFR 51.52 also concluded that
- 27 the transportation radiological impacts would be small (NRC 2006b, 2008b, 2011a-d, 2013b).
- 28 The NRC recently calculated spent fuel transportation risks for individual shipments under
- 29 incident-free and accident conditions in "Spent Fuel Transportation Risk Assessment Draft
- 30 Report for Comment" (NRC 2012a) based on current models, data, and assumptions. The
- 31 analysis modeled shipping cask response to accident conditions, such as impact force and fire,
- 32 and calculated risks considering a range of truck and rail accidents of different severities,
- including those involving no release or loss of shielding, loss of shielding only, or loss of
- 34 shielding and release. That analysis reconfirmed that the radiological impacts from spent fuel
- 35 transportation conducted in compliance with NRC regulations are low. The NRC concluded that
- 36 the regulations for transportation of radioactive material are adequate to protect the public
- 37 against unreasonable risk of exposure to radiation from spent fuel casks in transport (NRC
- 38 2012a).

#### Environmental Impacts of Away-From-Reactor Storage

- 1 Considering that an away-from-reactor ISFSI would also receive shipments of spent fuel from
- 2 more than one power plant, the radiological and nonradiological impacts from a comparable
- 3 transportation scenario were previously evaluated for the PFSF (NRC 2001). That analysis
- 4 calculated incident-free and accident risks from the shipment of 4,000 spent fuel casks,
- 5 transported over a representative route from Maine to Utah over a 20-year period, and
- 6 concluded the radiological impacts would have been SMALL. The resulting cumulative dose to
- 7 the maximally exposed individual at the end of the 20-year period was 0.022 mSv (2.2 mrem).<sup>7</sup>
- 8 The maximally exposed individual is an individual that is assumed for the purpose of bounding
- 9 to be exposed to the radiation from all shipments. By comparison, NRC regulations at
- 10 CFR 20.1301 limit the annual radiation dose to any member of the public resulting from any
- 11 licensed activity to 1 mSv (100 mrem). The PFSF incident-free and accident risk results were
- bounded by or comparable to results in 10 CFR 51.52, Table S–4, or the "Final Environmental"
- 13 Statement on Transportation of Radioactive Material by Air and Other Modes" (NRC 1977).
- 14 Based on the PFSF analysis, the NRC concludes in the present analysis that the additional
- accumulated impacts from transportation of the entire inventory of spent fuel from multiple
- reactors to an away-from-reactor ISFSI would also be minor.
- 17 The operation of the away-from-reactor ISFSI would generate a small amount of LLW (e.g.,
- 18 used personal protection equipment) that would result in infrequent waste shipments to a
- 19 licensed disposal facility. The small and infrequent number of shipments and compliance with
- 20 NRC and the DOT packaging and transportation regulations would also limit potential worker
- 21 and public radiological and nonradiological impacts from these waste shipments. Based on this
- 22 analysis, the NRC concludes the impacts on traffic and to public and worker radiological and
- 23 nonradiological safety from LLW shipments resulting from spent fuel storage activities beyond
- the licensed life of reactor operation would be small.
- 25 Based on the factors discussed above, the NRC concludes the impacts on traffic and public and
- 26 worker radiological and nonradiological safety from construction and operation activities for an
- 27 away-from-reactor ISFSI during short-term storage would be SMALL to MODERATE. The
- 28 potential for a MODERATE impact is related to traffic and would depend on the characteristics
- 29 at a particular site.

#### 5.16.2 Long-Term Storage

- 31 During the long-term storage timeframe, the NRC assumes aging management activities would
- 32 begin to identify stored spent fuel canisters requiring replacement. To evaluate the potential
- impacts, the NRC assumes a spent fuel DTS would be constructed to execute the replacement
- 34 of canisters and casks. This facility would provide the capability to repackage spent fuel to
- 35 replace damaged canisters or packages identified during regular inspections or aging

.

<sup>&</sup>lt;sup>7</sup> By way of comparison, the average annual dose to individuals from natural background radiation (e.g., solar radiation and radon) is 3.11 mSv/yr (311 mrem/yr) (NRC 2011a).

- 1 management activities. The longer duration of storage is assumed to require eventual
- 2 replacement of the away-from-reactor ISFSI and DTS facilities during the long-term storage
- 3 timeframe. These replacement activities would generate additional waste material shipments.
- 4 The construction of a DTS would likely involve a smaller temporary workforce than the original
- 5 construction workforce. A previously reviewed proposal to construct a spent fuel transfer facility
- at the Idaho National Engineering Laboratory (NRC 2004) estimated a construction workforce of
- 7 250 workers that would be employed for 2 years. Because the proposed Idaho transfer facility
- 8 was designed to transfer a larger variety wastes than would be handled at an away-from-reactor
- 9 storage facility, the NRC assumes the Idaho facility bounds the impacts of constructing a DTS at
- an away-from-reactor ISFSI. The resulting daily two-way traffic trips from this workforce
- 11 (500 trips) would be comparable to the construction workforce traffic evaluated in Section 5.16.1
- 12 for initial storage facility construction and therefore traffic impacts would range from not
- 13 noticeable to noticeable but not destabilizing. Operation of the dry spent fuel transfer facility
- would involve fewer workers than the construction workforce (60 workers were previously
- projected for operation of the Idaho transfer facility [NRC 2004]), and therefore the commuting
- traffic impacts during the operational period would be minor.
- 17 The operation of the DTS would involve shipment of materials including new canisters and
- would generate a small amount of LLW (e.g., used canisters and used personal protection
- 19 equipment) that would result in infrequent waste shipments to a licensed disposal facility. The
- 20 small and infrequent number of shipments and compliance with NRC and DOT packaging and
- 21 transportation regulations would also limit potential worker and public radiological and
- 22 nonradiological impacts from these waste shipments. Based on this analysis, the NRC
- 23 concludes the impacts on traffic and to public and worker radiological and nonradiological safety
- 24 from LLW shipments resulting from spent fuel storage activities during the long-term storage
- 25 timeframe would be minimal.
- 26 The replacement of the storage facility and increase in repackaging would generate additional
- 27 nonradiological and LLW that would need to be shipped offsite for disposal. As described in
- 28 Section 5.15.2, the estimated quantity of waste from the replacement of storage casks and
- 29 storage pads would be about 249,000 m³ (326,000 yd³) of nonhazardous waste or LLW.
- 30 Assuming this waste is shipped in roll-off containers with a capacity of 15 m<sup>3</sup> (20 yd<sup>3</sup>), the total
- 31 number of truck shipments estimated is 16,300. If replacement were phased over a 5-year
- 32 period and shipping occurred 5 days per week, 12.5 shipments per day would be needed. The
- 33 activities would not significantly increase the magnitude of traffic generated by storage
- 34 operations occurring each year, and operational transportation impacts would continue to be
- 35 minor.

#### Environmental Impacts of Away-From-Reactor Storage

- 1 Based on the preceding analysis, the overall transportation impacts of continued operations of
- 2 the away-from-reactor ISFSI during the long-term storage timeframe would be SMALL to
- 3 MODERATE. The potential for a MODERATE impact is related to traffic and would depend on
- 4 the characteristics at a particular site.

#### 5 **5.16.3 Indefinite Storage**

- 6 Assuming no repository becomes available, spent fuel would be stored indefinitely in the away-
- 7 from-reactor ISFSI. Annual transportation activities and associated environmental impacts
- 8 would be similar to that analyzed for storage facility operations and DTS construction and
- 9 operations evaluated in Section 5.16.2. The same operations and maintenance activities
- described in Section 5.16.2 would occur repeatedly because the spent fuel would remain at the
- 11 facility indefinitely. Based on this information, the NRC concludes that the transportation
- 12 impacts during indefinite storage at an away-from-reactor ISFSI would be SMALL to
- 13 MODERATE. The potential for a MODERATE impact is related to traffic and would depend
- on the characteristics at a particular site.

### **5.17 Public and Occupational Health**

- 16 This section describes public and occupational health impacts caused by the continued storage
- of spent fuel at an away-from-reactor ISFSI. For the purposes of assessing radiological
- impacts, impacts are considered to be SMALL if releases and doses do not exceed dose limits
- 19 prescribed by NRC regulations. This definition of SMALL applies to occupational doses as well
- as to doses to individual members of the public.
- 21 Transportation-related public and occupational health impacts are addressed in Section 5.16.

#### 22 5.17.1 Short-Term Storage

- 23 In the PFSF EIS (NRC 2001), the NRC examined human health impacts related to construction
- 24 and operation of a consolidated dry cask storage facility. The analysis addressed in detail the
- 25 human health impacts resulting from construction, operation, and potential accidents at the
- 26 proposed PFSF site. This included nonradiological impacts from construction and operation of
- 27 the proposed PFSF, as well as analysis of the radiological impacts from the spent nuclear fuel
- 28 stored at the facility, including potential radiological accidents and their consequences. The
- 29 type and frequency of nonradiological injuries and the types of pollutant emissions at an away-
- 30 from-reactor ISFSI would be similar to those for the PFSF because of the similarities between
- 31 the facilities. The types of radiological releases from the two facilities would also be similar for
- 32 the same reason.
- 33 The nonradiological health impacts from the construction of a facility of this size include the
- 34 normal hazards associated with construction, such as pollutants (e.g., dust), and fatal and

Environmental Impacts of Away-From-Reactor Storage

- 1 nonfatal occupational injuries, such as falls or overexertion. The detailed analysis in the PFSF
- 2 EIS used extensive data from the Bureau of Labor Statistics and the Occupational Safety and
- 3 Health Administration, as well as discussion of the requirements of the Occupational Safety and
- 4 Health Administration's General Industry Standards (29 CFR Part 1910) and Construction
- 5 Industry Standards (29 CFR 1926) to conclude that the nonradiological health impacts would
- 6 have been SMALL. The results were typical for an industrial facility of this size<sub>τ</sub> and would be
- 7 just as applicable to a similarly sized away-from-reactor ISFSI at any location. Impacts of
- 8 nonradiological accidents during operations would be even less because of the smaller
- 9 workforce and because activities carried out during operations will generally be lower risk
- 10 activities (e.g., monitoring). Therefore, the NRC concludes that human health impacts from
- 11 construction and operation of the ISFSI would be minor.
- 12 Radiological impacts at an away-from-reactor ISFSI would not occur until operation commenced
- and spent nuclear fuel storage casks were brought on site. The detailed analyses in the PFSF
- 14 EIS used the review and evaluation of the PFSF Safety Analysis Report to assess the
- 15 radiological impacts on the general public (i.e., potential dose to a hypothetical maximally
- 16 exposed individual located at the boundary of the proposed facility as well as known nearby
- 17 residents) and estimated dose to occupational personnel.
- 18 The analyses presented in the PFSF EIS (NRC 2001) provide evidence that public and
- 19 occupational doses would have been maintained significantly below the dose limits established
- 20 by 10 CFR Part 72 and 10 CFR Part 20. The NRC assumes that an away-from-reactor ISFSI at
- 21 any site has the same spent fuel capacity and a similar physical size; therefore, doses to
- 22 workers and to the public would be similar to those calculated for the PFSF. The NRC
- 23 concludes that public and occupational health impacts would be SMALL.

#### 24 **5.17.2** Long-Term Storage

- 25 As discussed in the previous section, in the PFSF EIS (NRC 2001) the NRC examined human
- 26 health impacts related to construction and operation of a consolidated ISFSI. The analysis
- 27 addressed in detail the public and occupational human health impacts resulting from
- 28 construction, operation, and potential accidents at the proposed PFSF site. The occupational
- 29 tasks were grouped into four categories consisting of (1) handling (i.e., receiving, transferring,
- 30 and moving) of the spent fuel canisters and casks; (2) security, inspection, and maintenance
- 31 activities; (3) administration and management; and (4) facility construction. The analyses for
- 32 categories 1, 2, and 3 provide a similar analysis for the transferring, handling, and aging
- 33 management activities that would be required for long-term storage of spent fuel being
- 34 addressed by this draft GEIS. The analyses presented in the PFSF EIS (NRC 2001) provide
- 35 evidence that public and occupational doses would be maintained significantly below the dose
- 36 limits established by 10 CFR Part 72 and 10 CFR Part 20. In addition, these regulations would
- 37 also require a licensed away-from-reactor ISFSI to maintain an ALARA (as low as reasonably
- 38 achievable) program, which would likely reduce the doses described in the PFSF EIS (NRC

#### Environmental Impacts of Away-From-Reactor Storage

- 1 2001). The NRC assumes that an away-from-reactor ISFSI at any site has the same spent fuel
- 2 capacity and a similar physical size; therefore, doses to workers and to the public would be
- 3 similar to those calculated for the PFSF. The NRC concludes that public and occupational
- 4 health impacts from operations during the long-term storage timeframe would be minor.
- 5 During the long-term storage timeframe, the NRC expects that the licensee would have to build
- 6 a DTS for repackaging of spent fuel canisters. The operation of the DTS would involve
- 7 increased doses to workers and a very small increase in dose levels at the site boundary
- 8 (estimated at roughly 0.8 km [0.5 mi] based on the size of the site). However, the licensee
- 9 would still be required to comply with the dose limits established by 10 CFR Part 72 and 10 CFR
- 10 Part 20. In addition, the NRC assumes that the casks, pads, canister transfer building, and DTS
- 11 would require replacement during the long-term storage timeframe. The health impacts related
- to these activities would be similar to those for the original construction of the facility, although
- 13 replacement activities would take place over a longer period of time.
- 14 Based on the information above, the NRC concludes that the public and occupational health
- impacts of ISFSI operations and construction and demolition activities during the long-term
- 16 timeframe of storage would be SMALL.

#### 17 **5.17.3** Indefinite Storage

- 18 The public and occupational impacts of continuing to store spent fuel without a repository would
- be similar to those described in Section 5.17.2. The types of activities (operation, maintenance,
- 20 and replacement) and associated human health impacts would remain the same. The main
- 21 difference is that these activities would be repeated over a longer period of time. Based on this
- 22 information, the NRC concludes that the impacts on human health during long-term storage at
- 23 an away-from-reactor ISFSI would be SMALL.

### **5.18 Environmental Impacts of Postulated Accidents**

- 25 In this section, the NRC considers the environmental impacts of postulated accidents involving
- 26 continued storage of spent fuel at an away-from-reactor ISFSI. The fuel will be stored in dry
- 27 storage casks licensed by the NRC. As discussed in Chapter 1, the NRC assumes that a DTS
- 28 would be constructed to facilitate canister and cask replacement for long-term and indefinite
- 29 storage. The consequences of accidents for a dry cask storage facility are summarized in
- 30 Sections 4.18.1.2 and 4.18.2.2. The types and consequences of accidents for the away-from-
- 31 reactor ISFSI are represented by the dry cask storage facility results because of the similarities
- 32 between the at-reactor ISFSIs and any away-from-reactor ISFSI (i.e., because the types of
- 33 casks used to store the fuel and the process for licensing those casks are the same).

- 1 This section of the draft GEIS follows a different format than the rest of the document. Because
- 2 the impacts from accidents are substantially the same across the three timeframes short-term,
- 3 long-term, and indefinite the draft GEIS presents the various accident types only once.
- 4 NRC regulations at 10 CFR Part 72, "Licensing Requirements for the Independent Storage of
- 5 Spent Nuclear Fuel, High-Level Radioactive Waste, and Reactor-Related Greater than Class C
- 6 Waste," require that structures, systems, and components important to safety shall be designed
- 7 to withstand the effects of natural phenomena (such as, earthquakes, tornadoes, hurricanes)
- 8 and human-induced events without loss of capability to perform their safety functions. NRC
- 9 siting regulations at 10 CFR Part 72, Subpart E, "Siting Evaluation Factors," also require
- 10 applicants to consider, among other things, physical characteristics of sites that are necessary
- 11 for safety analysis or that may have an impact on plant design (e.g., the design earthquake).
- 12 These characteristics are to be identified and characterized so that they may be taken into
- 13 consideration when determining the acceptability of the site and design criteria of the facility.
- 14 In the PFSF EIS, the NRC examined environmental impacts from accidents at the proposed
- 15 PFSF. This included two events (i.e., extreme winds and 100 percent air duct blockage) that
- 16 could cause higher-than-normal radiation exposures to workers. In that analysis, the NRC
- 17 postulated that the high-wind event resulted in wind-borne missiles that damaged the concrete
- 18 overpack, which resulted in reduced shielding. The reduced shielding would cause slightly
- 19 higher occupational doses and only negligible increases in radiation doses to a member of the
- 20 public at the boundary of the owner-controlled area. The NRC considered the occupational
- 21 doses that would be received upon transfer of the undamaged canister to a replacement cask.
- 22 The NRC estimated that the dose from transfer operations would result in a collective
- 23 occupational dose of 2.47 person-mSv (247 person-mrem). In the second event involving
- 24 blocked vents, the NRC estimated that the dose to a worker that removes the blockage from the
- vents would be 0.586 mSv (58.6 mrem) to the hands and forearms, and 0.386 mSv (38.6 mrem)
- 26 to the chest, which is below regulatory limits for workers (NRC 2001). Because of the
- 27 similarities between the PFSF and any away-from-reactor ISFSI (i.e., because the types of
- 28 casks used to store the fuel and the process for licensing those casks are the same), the results
- 29 would be similar to those for the PFSF. Therefore, the impacts of these accidents would be
- 30 minor.
- In addition to the credible events described above, for the PFSF the NRC also considered an
- 32 accident, not considered credible, in which a canister leaks. The NRC estimated that the
- 33 resulting total effective dose equivalent resulting from a 30-day leak to an individual at the
- owner-controlled area boundary was 0.76 mSv (76 mrem). Radiation doses after the first
- 35 30 days that result from radioactive material deposited on the ground were 0.027 mSv/yr
- 36 (2.7 mrem/yr) (NRC 2001). These values are below dose limits in 10 CFR Part 20 and
- 37 10 CFR 72.106. As a result, NRC determined that these impacts would have been SMALL

#### Environmental Impacts of Away-From-Reactor Storage

- 1 (NRC 2001). Because of the similarities between the facilities, the results would be similar for
- 2 any away-from-reactor ISFSI and the impacts would be minor.
- 3 While the results described from the PFSF EIS are specific to that facility, the PFSF and away-
- 4 from-reactor ISFSI are similar and subject to the same regulations for casks and operations.
- 5 The NRC therefore concludes that these results are representative of the impacts for an away-
- 6 from-reactor ISFSI at a different location. Therefore, the NRC concludes that the impacts of
- 7 postulated accidents would be SMALL during the three storage timeframes.

### 8 5.19 Potential Acts of Sabotage or Terrorism

- 9 Section 4.19 provides background regarding the NRC approach to addressing acts of terrorism
- in relation to dry cask storage. That information is also applicable to an away-from-reactor
- 11 ISFSI. As with the accident impacts analysis in Section 5.18, the impacts from terrorist acts are
- 12 substantially the same across the three timeframes short-term, long-term, and indefinite and
- 13 are therefore discussed only once.
- 14 The same safeguards regulations (10 CFR Part 72, Subpart H) apply to both an at-reactor ISFSI
- under a site-specific license and an away-from-reactor ISFSI. Safeguard requirements at at-
- 16 reactor specifically licensed ISFSIs are described in Sections 4.19.3 and 4.19.4 of this draft
- 17 GEIS. In those sections, the NRC concluded that both the probability and consequences of a
- 18 successful attack on an at-reactor ISFSI are low and, therefore, the environmental risk is
- 19 SMALL. Based on this, the NRC concludes that the results from Sections 4.19.3 and 4.19.4
- 20 would also be applicable to an away-from-reactor ISFSI, and the associated impacts would be
- 21 SMALL during the three storage timeframes.

### 22 **5.20 Summary**

- 23 The impact levels determined by the NRC in the previous sections for away-from-reactor dry
- cask storage of spent fuel are summarized in Table 5-1. For most impact areas, the impact
- 25 levels are denoted as SMALL, MODERATE, and LARGE as a measure of their expected
- 26 adverse environmental impacts. In other impact areas, the impact levels are denoted according
- to the types of findings required under applicable regulatory or statutory schemes (e.g.,
- 28 "disproportionately high and adverse" for environmental justice impacts).
- 29 For a number of the resource areas, the impact determinations for all three timeframes are
- 30 SMALL. For air quality and terrestrial ecology, there is the potential for a MODERATE impact
- 31 during the construction of the ISFSI. For environmental justice, special status species and
- 32 habitats, and historic and cultural resources, the results are highly site-specific. While it is
- 33 possible the ISFSI could be built and operated with no noticeable impacts on these resources, a
- definitive conclusion cannot be drawn in this draft GEIS. For socioeconomics (taxes),

Draft NUREG-2157 5-54 September 2013

Environmental Impacts of Away-From-Reactor Storage

- 1 aesthetics, and traffic, there are impacts that could be greater than SMALL that will continue
- 2 throughout the existence of the ISFSI. The tax impacts are beneficial in nature. Finally, there is
- 3 the potential for a MODERATE impact from the disposal of nonradioactive waste in the
- 4 indefinite timeframe if that waste exceeds the capacity of nearby landfills.

Table 5-1. Summary of Environmental Impacts of Continued Away-from-Reactor Storage

Resource Area	Short-Term Storage	Long-Term Storage	Indefinite Storage
Land Use	SMALL	SMALL	SMALL
Socioeconomics	SMALL (adverse) to LARGE (beneficial)	SMALL (adverse) to LARGE (beneficial)	SMALL (adverse) to LARGE (beneficial)
Environmental Justice	No disproportionately high and adverse impacts	No disproportionately high and adverse impacts	No disproportionately high and adverse impacts
Air Quality	SMALL to MODERATE	SMALL	SMALL
Climate Change	SMALL	SMALL	SMALL
Geology and Soils	SMALL	SMALL	SMALL
Surface-Water			
Quality	SMALL	SMALL	SMALL
Consumptive Use	SMALL	SMALL	SMALL
Groundwater			
Quality	SMALL	SMALL	SMALL
Consumptive Use	SMALL	SMALL	SMALL
Terrestrial Resources	SMALL to MODERATE	SMALL	SMALL
Aquatic Ecology	SMALL	SMALL	SMALL
Special Status Species and Habitats	Impacts from the construction of the ISFSI would be determined as part of ESA Section 7 consultation. Assuming the ISFSI can be sited to avoid special status species and habitats, operation, and replacement of the ISFSI is not likely to adversely affect special status species and habitats. Impacts would be determined as part of ESA Section 7 consultation if continued storage would affect listed species or critical habitat.		
Historic and Cultural Resources	SMALL, MODERATE, or LARGE	SMALL, MODERATE, or LARGE	SMALL, MODERATE, or LARGE
Noise	SMALL	SMALL	SMALL
Aesthetics	SMALL to MODERATE	SMALL to MODERATE	SMALL to MODERATE

Environmental Impacts of Away-From-Reactor Storage

**Table 5-1**. Summary of Environmental Impacts of Continued Away-from-Reactor Storage (cont'd)

Resource Area	Short-Term Storage	Long-Term Storage	Indefinite Storage
Waste Management			
LLW	SMALL	SMALL	SMALL
Mixed Waste	SMALL	SMALL	SMALL
Nonradioactive Waste	SMALL	SMALL	SMALL to MODERATE
Transportation			
Traffic	SMALL to MODERATE	SMALL to MODERATE	SMALL to MODERATE
Health	SMALL	SMALL	SMALL
Public and Occupational Health	SMALL	SMALL	SMALL
Accidents	SMALL	SMALL	SMALL
Sabotage or Terrorism	SMALL	SMALL	SMALL

### 1 5.21 References

- 2 10 CFR Part 20. Code of Federal Regulations, Title 10, Energy, Part 20, "Standards for
- 3 Protection Against Radiation." Washington, D.C.
- 4 10 CFR Part 51. Code of Federal Regulations, Title 10, Energy, Part 51, "Environmental
- 5 Protection Regulations for Domestic Licensing and Related Regulatory Functions."
- 6 Washington, D.C.
- 7 10 CFR Part 71. Code of Federal Regulations, Title 10, Energy, Part 71, "Packaging and
- 8 Transportation of Radioactive Material." Washington, D.C.
- 9 10 CFR Part 72. Code of Federal Regulations, Title 10, Energy, Part 72, "Licensing
- 10 Requirements for the Independent Storage of Spent Nuclear Fuel, High-Level Radioactive
- 11 Waste, and Reactor-Related Greater Than Class C Waste." Washington, D.C.
- 12 29 CFR Part 1910. Code of Federal Regulations, Title 29, Labor, Part 1910, "Occupational
- 13 Safety and Health Standards." Washington, D.C.
- 14 29 CFR Part 1926. Code of Federal Regulations, Title 29, Labor, Part 1926, "Safety and Health
- 15 Regulations for Construction." Washington, D.C.

- 1 36 CFR Part 60. Code of Federal Regulations, Title 36, Parks, Forests, and Public Property,
- 2 Part 60, "National Register of Historic Places." Washington, D.C.
- 3 36 CFR Part 800. Code of Federal Regulations, Title 36, Parks, Forests, and Public Property,
- 4 Part 800, "Protection of Historic Properties." Washington, D.C.
- 5 40 CFR Part 51. Code of Federal Regulations, Title 40, Protection of the Environment, Part 51,
- 6 "Requirements for Preparation, Adoptions, and Submittal of Implementation Plans."
- 7 Washington, D.C.
- 8 40 CFR Part 52. Code of Federal Regulations, Title 40, Protection of the Environment, Part 52,
- 9 "Approval and Promulgation of Implementation Plans." Washington, D.C.
- 40 CFR Part 93. Code of Federal Regulations, Title 40, Protection of the Environment, Part 93,
- 11 "Determining Conformity of Federal Actions to State or Federal Implementation Plans."
- 12 Washington, D.C.
- 13 49 CFR Parts 171 189. Code of Federal Regulations, Title 49, Transportation, Parts 171–177,
- 14 "Hazardous Materials Regulations," Parts 178–180, "Pipeline and Hazardous Materials Safety
- 15 Administration Department of Transportation," and Parts 181–189, "Reserved."
- 16 Washington, D.C.
- 17 50 CFR Part 402. Code of Federal Regulations, Title 50, Wildlife and Fisheries. "Interagency
- 18 Cooperation—Endangered Species Act of 1973, as Amended." Washington, D.C.
- 19 69 FR 52040. August 24, 2004. "Policy Statement on the Treatment of Environmental Justice
- 20 Matters in NRC Regulatory and Licensing Actions." Federal Register, U.S. Nuclear Regulatory
- 21 Commission, Washington, D.C.
- 22 AEC (U.S. Atomic Energy Commission). 1972. Environmental Survey of Transportation of
- 23 Radioactive Materials to and From Nuclear Power Plants. WASH-1238, Washington, D.C.
- 24 Available at <a href="http://www.osti.gov/energycitations/product.biblio.jsp?osti\_id=4569134">http://www.osti.gov/energycitations/product.biblio.jsp?osti\_id=4569134</a>
- 25 Clean Air Act. 42 USC 7401 et seg.
- 26 Clean Water Act. 33 USC 1251 et seq. (also referred to as the Federal Water Pollution Control
- 27 Act [FWPCA]).
- 28 DOE (U.S. Department of Energy). 2002. Final Environmental Impact Statement for a Geologic
- 29 Repository for the Disposal of Spent Nuclear Fuel and High-Level Radioactive Waste at Yucca
- 30 Mountain, Nye County, Nevada. DOE/EIS-0250, Washington, D.C. Package Accession
- 31 No. ML032690321.

- 1 DOE (U.S. Department of Energy). 2008. Final Supplemental Environmental Impact Statement
- 2 for a Geologic Repository for the Disposal of Spent Nuclear Fuel and High-Level Radioactive
- 3 Waste at Yucca Mountain, Nye County, Nevada. DOE/EIS-0250F-S1, Washington, D.C.
- 4 Package Accession No. ML081750191.
- 5 DOE (U.S. Department of Energy). 2013. Strategy for the Management and Disposal of Used
- 6 Nuclear Fuel and High-Level Radioactive Waste. Washington, D.C. Accession
- 7 No. ML13011A138.
- 8 Donnell, J. 1998. Response to RAI LA 1-6 Private Fuel Storage Facility Docket No. 72-22/TAC
- 9 No. L22462 Private Fuel Storage LLC. Private Fuel Storage LLC, La Crosse, Wisconsin.
- 10 Accession No. ML010260218.
- 11 Endangered Species Act. 16 USC 1531 et seg.
- 12 EPA (U.S. Environmental Protection Agency). 1974. Information on Levels of Environmental
- 13 Noise Requisite to Protect Public Health and Welfare with an Adequate Margin of Safety,
- 14 EPA550/9–74–004, Research Triangle Park, North Carolina. Accession No. ML101790269.
- 15 EPA (U.S. Environmental Protection Agency). 2012. Inventory of U.S. Greenhouse Gas
- 16 Emissions and Sinks: 1990–2010. EPA 430–R–12–001, Washington, D.C. Accession
- 17 No. ML12212A060.
- 18 FWS/NMFS (Fish and Wildlife Service/National Marine Fisheries Service). 1998. Endangered
- 19 Species Act Consultation Handbook. Washington, D.C. Accession No. ML12325A215
- 20 LES (Louisiana Energy Services, LLC). 1998. Letter from Roland J. Jensen to Chairman
- 21 Shirley Ann Jackson dated April 22, 1998, "In the Matter of Louisiana Energy Services, Docket
- 22 No. 70–3070–ML." ADAMS Legacy Library Accession No. 9804240190.
- National Environmental Policy Act (NEPA) of 1969. USC 4321–4347.
- 24 National Historic Preservation Act (NHPA). 16 USC 470 et seg.
- 25 NRC (U.S. Nuclear Regulatory Commission). 1977. Final Environmental Statement on
- 26 Transportation of Radioactive Material by Air and Other Modes. NUREG-0170, Volumes 1
- 27 and 2, Washington, D.C. Package Accession No. ML022590355.
- 28 NRC (U.S. Nuclear Regulatory Commission). 1998. In the Matter of Louisiana Energy
- 29 Services, L.P. (Louisiana Energy Services Claiborne Enrichment Center). CLI-98-3, 47 NRC
- 30 77. Washington, D.C. Available at http://www.nrc.gov/reading-rm/doc-
- 31 <u>collections/nuregs/staff/sr0750/</u>.

- 1 NRC (U.S. Nuclear Regulatory Commission). 2001. Final Environmental Impact Statement for
- 2 the Construction and Operation of an Independent Spent Fuel Storage Installation on the
- 3 Reservation of the Skull Valley Band of Goshute Indians and the Related Transportation Facility
- 4 in Tooele County, Utah. NUREG-1714, Volume 1, Washington, D.C. Package Accession
- 5 No. ML020150170.
- 6 NRC (U.S. Nuclear Regulatory Commission). 2004. Environmental Impact Statement for the
- 7 Proposed Idaho Spent Fuel Facility at the Idaho National Engineering and Environmental
- 8 Laboratory in Butte County, Idaho. NUREG-1773, Washington, D.C. Accession
- 9 No. ML040490135.
- 10 NRC (U.S. Nuclear Regulatory Commission). 2006a. Letter from W.H. Ruland to J.D. Parkyn
- 11 dated February 21, 2006, regarding "Issuance of Materials License No. SNM-2513 for the
- 12 Private Fuel Storage Facility (TAC NO. L23821)." Washington, D.C. Accession
- 13 No. ML060450412.
- 14 NRC (U.S. Nuclear Regulatory Commission). 2006b. Final Environmental Statement for an
- 15 Early Site Permit (ESP) at the North Anna ESP Site. NUREG-1811, Volume 1,
- 16 Washington, D.C. Accession No. ML063480261.
- 17 NRC (U.S. Nuclear Regulatory Commission). 2008a. U.S. Nuclear Regulatory Commission
- 18 Staff's Adoption Determination Report for the U.S. Department of Energy's Environmental
- 19 Impact Statements for the Proposed Geologic Repository at Yucca Mountain. Washington, D.C.
- 20 Accession No. ML082420342.
- 21 NRC (U.S. Nuclear Regulatory Commission). 2008b. Final Environmental Statement for an
- 22 Early Site Permit (ESP) at the Vogtle Electric Generating Plant Site. NUREG-1872, Volume 1,
- 23 Washington, D.C. Accession No. ML082240145.
- 24 NRC (U.S. Nuclear Regulatory Commission). 2011a. Final Environmental Impact Statement for
- 25 the Combined License (COL) for Calvert Cliffs Nuclear Power Plant Unit 3. Final Report,
- 26 NUREG-1936, Volume 1 and 2, Washington, D.C. Accession Nos. ML11129A167,
- 27 ML11129A179.
- 28 NRC (U.S. Nuclear Regulatory Commission). 2011b. Final Environmental Statement for the
- 29 Combined Licenses (COLs) for South Texas Project Electric Generating Station Units 3 and 4.
- 30 NUREG-1937, Washington, D.C. Accession No. ML11049A000.
- 31 NRC (U.S. Nuclear Regulatory Commission). 2011c. Final Environmental Statement for the
- 32 Combined Licenses (COLs) for Virgil C. Summer Nuclear Station, Units 2 and 3.
- 33 NUREG-1939, Volumes 1 and 2, Washington, D.C. Accession Nos. ML11098A044,
- 34 ML11098A057.

- 1 NRC (U.S. Nuclear Regulatory Commission). 2011d. Final Environmental Impact Statement for
- 2 Combined Licenses (COLs) for Comanche Peak Nuclear Power Plant Units 3 and 4.
- 3 NUREG-1943, Volumes 1 and 2, Washington, D.C. Accession Nos. ML11131A001,
- 4 ML11131A002.
- 5 NRC (U.S. Nuclear Regulatory Commission). 2011e. Revision 1 Addressing the Construction
- 6 and Preconstruction Activities, Greenhouse Gas Issues, General Conformity Determinations,
- 7 Environmental Justice, the Need for Power, Cumulative Impact Analysis and Cultural/Historical
- 8 Resources Analysis Issues in Environmental Impact Statements. Washington, D.C. Accession
- 9 No. ML110380369.
- 10 NRC (U.S. Nuclear Regulatory Commission). 2012a. Spent Fuel Transportation Risk
- 11 Assessment: Draft Report for Comment. NUREG-2125, Washington D.C. Accession
- 12 No. ML12125A218.
- 13 NRC (U.S. Nuclear Regulatory Commission). 2012b. Final Environmental Impact Statement for
- 14 Combined Licenses (COLs) for Levy Nuclear Plant Units 1 and 2. NUREG-1941, Voume 1,
- 15 Washington, D.C. Accession No. ML12100A063.
- 16 NRC (U.S. Nuclear Regulatory Commission). 2013a. Generic Environmental Impact Statement
- 17 for License Renewal of Nuclear Plants. NUREG-1437, Revision 1, Washington, D.C.
- 18 Accession No. ML13107A023.
- 19 NRC (U.S. Nuclear Regulatory Commission). 2013b. Final Environmental Statement for the
- 20 Combined License (COL) for Enrico Fermi Unit 3. NUREG-2105, Volume 1, Washington, D.C.
- 21 Accession No. ML12307A172.
- 22 Private Fuel Storage, LLC. (PFS). 2001. Environmental Report, Private Fuel Storage Facility,
- 23 Skull Valley Indian Reservation, Tooele County, Utah (Revision 14). La Crosse, Wisconsin.
- 24 Private Fuel Storage, LLC. (PFS). 2012. Letter from R.M. Palmberg to NRC dated
- 25 December 20, 2012, regarding "Termination of NRC License No. SNM-25 13 for Private Fuel
- 26 Storage LLC." La Crosse, Wisconsin. Accession No. ML12356A063.
- 27 Sprung, J.L., D.J. Ammerman, N.L. Breivik, R.J. Dukart, F.L. Kanipe, J.A. Koski, G.S. Mills,
- 28 K.S. Neuhauser, H.D. Radloff, R.F. Weiner, and H.R. Yoshimura. 2000. Reexamination of
- 29 Spent Fuel Shipment Risk Estimates. NUREG/CR-6672, Sandia National Laboratory,
- 30 Albuquerque, New Mexico. Accession No. ML003698324.

### 6.0 Cumulative Impacts

- 2 The Council on Environmental Quality's (CEQ's) regulations implementing the National
- 3 Environmental Policy Act of 1969, as amended (NEPA), define a cumulative impact as "... the
- 4 impact on the environment that results from the incremental impact of [an] action when added to
- 5 other past, present, and reasonably foreseeable future actions, regardless of what agency
- 6 (Federal or non-federal) or person undertakes such other actions" (Title 40 of the Code of
- 7 Federal Regulations 1508.7 [10 CFR 1508.7]). Cumulative impacts can result from individually
- 8 minor, but collectively significant, actions taking place over a period of time. It is possible that
- 9 an impact that may be SMALL by itself could result in a MODERATE or LARGE cumulative
- 10 impact when considered in combination with the impacts of other actions on the affected
- resource. For example, if a resource is regionally declining or imperiled, even a SMALL 11
- 12 individual impact could be substantial if it contributes to or accelerates the overall resource
- 13 decline.

1

#### 6.1 **Methodology for Assessing Cumulative Impacts** 14

- 15 The cumulative impacts assessment in this draft "Waste Confidence Generic Environmental
- 16 Impact Statement" (draft GEIS) examines the incremental impact of continued storage on each
- 17 resource area in combination with other past, present, and reasonably foreseeable actions. The
- 18 general approach for assessing cumulative impacts is based on principles and guidance
- 19 described in the CEQ's "Considering Cumulative Effects under the National Environmental
- 20 Policy Act" (CEQ 1997). In addition, the U.S. Nuclear Regulatory Commission (NRC) reviewed
- 21 the relevant portions of the U.S. Environmental Protection Agency's (EPA's) "Consideration of
- 22 Cumulative Impacts in EPA Review of NEPA Documents" (EPA 1999) and "The NEPA Task
- 23 Force Report to the Council on Environmental Quality on Modernizing NEPA Implementation"
- 24 (CEQ 2003). Based on the review of these documents, and NRC's regulations implementing
- 25 NEPA in 10 CFR Part 51, the NRC developed the following methodology for assessing
- 26 cumulative impacts in this draft GEIS:
- 27 1. During the scoping and consultation phases of the environmental review, the NRC identified 28 potential cumulative impact issues associated with the continued storage of spent nuclear 29 fuel (spent fuel). The NRC included other actions and issues later as they were identified.
- 30 2. The individual resources, ecosystems, and human communities identified in the affected 31 environment sections of Chapter 3 become the resource parameters analyzed in this
- 32 analysis. Similarly, direct and indirect impacts identified in Chapters 4 and 5 form the basis

for the analysis in this chapter. 33

> September 2013 6-1 Draft NUREG-2157

#### **Cumulative Impacts**

12

13

14

15

16

17

18

19

20

21

22

23 24

25

26

27

28

29

30

31

32

33

34

35

- The spatial boundaries for this analysis are based on resource-specific criteria and defined
   within each resource-specific analysis in Section 6.4. Each spatial boundary encompasses
   the geographic area where the affected resources, ecosystems, and human communities
   and the distances at which impacts associated with other past, present, and reasonably
   foreseeable future actions may occur.
- 4. The temporal boundary (i.e., the timeframe) for this analysis is defined in Section 6.2. The timeframe of the cumulative impacts analysis extends from the past history of impacts on each resource through decommissioning of the spent fuel pool, at-reactor independent spent fuel storage installation (ISFSI), and away-from-reactor ISFSI (referred to as storage facilities). The temporal boundary is the same for all resource-specific analyses below (Section 6.4).
  - 5. The NRC evaluated cumulative impacts by considering the incremental impacts from continued storage in combination with other past, present, and reasonably foreseeable future actions. The description of the affected environment in Chapter 3 for at-reactor storage facilities and Chapter 5 for away-from-reactor ISFSIs serves as the baseline for the cumulative impacts analysis, including the effects of past actions. The incremental impacts related to continued storage are described and characterized in Chapter 4 for at-reactor storage facilities and Chapter 5 for away-from-reactor storage facilities. The NRC identified past, present, and reasonably foreseeable future actions. These actions include projects and activities that could impact resources, ecosystems, or human communities within the defined spatial and temporal bounds. Section 6.3.1 describes the general national, regional, and local trends and activities (general trends) that occur near at-reactor and away-fromreactor storage facilities, such as urbanization or energy production. These general trends are the trends in general types of activities that occur near storage facilities and the likely future trends in these activities. Section 6.3.2 describes other NRC-regulated or spent fuel related activities that may occur during the period of continued storage, such as decommissioning of the nuclear power plant.
  - 6. Cumulative impacts for each resource area are assessed in Section 6.4. Overlapping or cumulative impacts could occur if the action or general trend affects the same resource, ecosystem, or human community as those affected by the continued storage of spent fuel within the defined temporal and spatial bounds. Because of the various resource parameters (e.g., an ecosystem versus a human community) and the different spatial boundaries (e.g., a river versus a county) for each resource area, some activities or general trends affect a subset of the resource areas discussed below. The level of detail describing the various cumulative impacts is commensurate with the impact significance.
- Conclusions for resource and systems analyses in these sections use the same three-level classification scheme—SMALL, MODERATE, or LARGE—that was used for the at-reactor and away-from-reactor storage facility analyses, as defined in Chapter 1. For resource areas in which the cumulative impact could range based on the site-specific conditions, the

Draft NUREG-2157 6-2 September 2013

**Cumulative Impacts** 

- 1 below analyses describes the general conditions for which a SMALL, MODERATE, or
- 2 LARGE impact would occur. A conclusion is provided for at-reactor and away-from-reactor
- 3 sites and for all three timeframes (short-term, long-term, and indefinite storage) discussed in
- 4 Chapters 4 and 5.

10

11

32

- 5 8. The analysis in this chapter, as in the rest of this draft GEIS, provides a generic analysis that
- 6 will ultimately be used to support NRC's decision regarding a request to license or relicense
- 7 a reactor or site-specific ISFSI. A site-specific review is required before the NRC provides a
- 8 license for any reactor or ISFSI. Therefore, the analysis in this chapter would be considered
- 9 along with the site-specific analysis for a specific license.

# 6.2 Spatial and Temporal Bounds of the Cumulative Impacts Assessment

- 12 The spatial boundaries for the cumulative impact assessment are resource-specific and
- 13 identified within each resource-specific analysis below in Section 6.4. The NRC set the spatial
- 14 boundaries to encompass the geographic area of the affected resources and the distances at
- which impacts associated with past, present, and reasonably foreseeable actions may occur.
- In addition to impacts accumulating over a geographic area, impacts can also accumulate or
- 17 develop over time. Therefore, the cumulative impacts assessment looks across a specific
- 18 timeline that includes the past, present, and reasonably foreseeable future (CEQ 1997). The
- 19 temporal boundary for this analysis includes activities that could occur through
- 20 decommissioning of at-reactor or away-from-reactor storage facilities.
- 21 The spatial and temporal boundaries describes the maximum distance or time considered in the
- 22 analysis. However, even if a project falls within these overall temporal and spatial bounds, the
- 23 effects many not overlap in space and time with the effects of continued storage, especially for
- 24 projects with short-term impacts. For example, constructing a small dock along a shoreline
- would have a temporary impacts on aquatic resources. Unless the dock was constructed during
- the period of continued storage, the impacts would not likely overlap with potential impacts from
- 27 continued storage. On the other hand, construction and operation of a dam could have long-
- term impacts that last several decades. Therefore, the impacts could be overlapping with
- 29 continued storage, even if dam operations ceased several years before continued storage.
- 30 Resource-specific analysis in Section 6.4 only describe activities that would overlap in both
- 31 space and time with potential impacts from continued storage.

### 6.3 Past, Present, and Reasonably Foreseeable Actions

- 33 This section describes the NRC's methodology for identifying past, present, and reasonably
- 34 foreseeable actions. As described in CEQ guidance (CEQ 1997), identifying reasonably

#### **Cumulative Impacts**

- 1 foreseeable future actions is a critical component of a cumulative impacts analysis. However,
- 2 the CEQ also recognizes that agencies should not engage in speculation in an effort to identify
- 3 all actions that could contribute to overall potential cumulative effects. Given the national scope
- 4 of the U.S. nuclear industry and the long timeframes that are under consideration in this draft
- 5 GEIS as described in Chapter 1, it is not practical to consider all potential public and private
- 6 projects. For this reason, reasonably foreseeable future actions that will be considered in the
- 7 cumulative effects analysis include the following:
- general trends or activities that the NRC has previously determined to occur near at-reactor
   and away-from-reactor storage facilities
- programmatic actions for which Federal agencies have prepared and published NEPA
   documents
- programs and policies enabled by legislation
- NRC activities or connected actions that could occur at or beyond the storage site during
   continued storage
- 15 The following sections summarize the past, present, and reasonably foreseeable actions
- 16 considered in this cumulative analysis, including both general trends in Section 6.3.1 and other
- 17 NRC-regulated or spent fuel-related activities in Section 6.3.2.

#### 18 **6.3.1 General Trends and Activities**

- 19 Because of the uncertainty of specific activities that may occur over very long time periods in the
- 20 future, the NRC considered the general types of activities that occur near at-reactor and away-
- 21 from-reactor storage facilities and the likely future trends of these activities. This approach
- 22 follows CEQ (1997) guidance that recommends looking at the trends of various actions to
- analyze the potential activities that could occur through the reasonably foreseeable future,
- 24 especially in situations with high uncertainty.
- 25 To determine typical activities that occur near at-reactor and away-from-reactor storage
- 26 facilities, the NRC reviewed the cumulative impacts evaluations in NUREG-1437, "Generic
- 27 Environmental Impact Statement for License Renewal of Nuclear Plants, Revision 1" (License
- 28 Renewal GEIS) (NRC 2013a), site-specific EISs for new and operating reactors (e.g., NRC
- 29 2011a-f, 2012a, 2013b), and site-specific at-reactor and away-from-reactor ISFSI
- 30 environmental assessments (EAs) or environmental impact statements (EISs) (e.g., NRC
- 31 2001a). The NRC also reviewed licensing documents for power reactors because at-reactor
- 32 storage facilities are located at the reactor site, and therefore, at-reactor storage facilities are
- 33 surrounded by the same activities as those identified in site-specific EISs for new reactors,
- 34 supplemental EISs for license renewal of operating reactors, and in the License Renewal GEIS
- 35 for operating reactors. Table 6-1 describes the types of activities that the NRC identified.

#### **Cumulative Impacts**

The NRC also evaluated the reasonably foreseeable trend for each activity, primarily using projections prepared by Federal, State, and local agencies. In some cases, the NRC considered projections estimated by industry-based policy organizations, especially for activities with limited Federal, State, and local oversight. Trends in activities, facilities, or processes are based on projections as far into the future as reasonably foreseeable for the particular industry or activity. For many activities, the available projections cover shorter time periods, on the order of 25 to 40 years. The NRC qualitatively used these projections to estimate reasonable trends during continued storage. While the NRC considers this a reasonable assumption based on the best available data, the NRC also notes that applying the trends beyond the time period specified for each activity introduces additional uncertainty. In addition, the NRC assumed that local, State, and Federal authorities would continue to have oversight over the construction and operation of many of the activities described in Table 6-1.

 Table 6-1. General Trends and Human Activities Occurring at or near Storage Facilities

Activity or Stressor	Reasonably Foreseeable Future Trend
Increased Energy Demand	
Overall energy demand	Total energy use will increase by 10% from 2011 to 2040 (EIA 2012a). For at-reactor storage facilities, shutdown of the reactor will likely require replacement power, which may be built at the reactor site depending on spatial and water-use requirements, power needs, and the business plans of the operator (NRC 2013a).
Overall electricity consumption	Increased electricity consumption at an average annual rate of 0.9% (EIA 2012a).
New and continued construction and operation of gas-fired plants	About 0.8% annual increase from 2011 to 2040 (EIA 2012a).
New and continued construction and operation of coal-fired plants	About 0.1% annual increase from 2011 to 2040 (EIA 2012a).
New and continued construction and operation of nuclear plants	About 0.5% annual increase from 2011 to 2040 (EIA 2012a).
Continued operation of oil-fired plants	About 0.9% annual increase from 2011 to 2040 (EIA 2012a).
New and continued construction and operation of wind farms	About 2.8% annual increase from 2010 to 2035 (EIA 2012b).
New and continued construction and operation of conventional hydropower plants	About 0.8% annual increase from 2010 to 2035 (EIA 2012b).
New and continued construction and operation of solar plants	About 5.1% to 16.4% annual increase from 2010 to 2035 (EIA 2012b).

### **Cumulative Impacts**

**Table 6-1**. General Trends and Human Activities Occurring at or near Storage Facilities (cont'd)

(cont a)	
Activity or Stressor	Reasonably Foreseeable Future Trend
Construction and operation of transmission lines	About 29,000 additional circuit miles of high-voltage transmission capacity from 2011 to 2017 (EIA 2011).
New and continued construction and operation of pipelines	About 13,000 additional miles of natural gas pipelines and 19,000 additional miles of oil pipeline infrastructure through 2035 (INGAA 2011).
New and continued construction and operation of petroleum and liquefied natural gas facilities and terminals	Domestic production of liquefied natural gas is projected to increase from about 1.7% of the natural gas supply in 2010 to about 2.5% in 2035 (INGAA 2011; NPC 2011).
New and continued operation of oil refineries	Increase in oil refinery capacity from about 1.3 to 4.3 million barrels of oil per day from 2010 to 2030, depending on economic grown and price assumptions (EIA 2012c). Additional capacity will most likely be from expansions, updates, and modifications to existing refinery fleet, rather than construction of new facilities (NPC 2007).
New and continued oil and gas exploration and extraction activities	Domestic production of crude oil increases, mostly due to onshore production of shales and tight formations. Natural gas is expected to increase from 24% to 30% of electric power generation from 2011 to 2040 (EIA 2012a).
New and continued uranium ore exploration and extraction activities	New and continued uranium ore exploration and extraction activities expected based on the 0.5% annual increase from 2011 to 2040 for nuclear power generation.
Continued Use of Radiological Materials	
Construction and operation of new and existing at-reactor ISFSIs	Increase in total commercial spent fuel by about 2000 to 2400 MT/yr (NRC 2013c). About 9,500 dry storage systems would be loaded by 2050, with an additional 1,000 systems (10,500 total) loaded by 2075 (Blue Ribbon Commission 2012).
New and continued activities at hospitals and industrial facilities that produce and use radioactive materials, such as medical or industrial isotopes	Increase likely given the prevalence of nuclear medicine in current treatment technologies (112 million nuclear medicine/radiation therapy procedures annually [NRC 2000]), current demand (e.g., SHINE 2013), and increasing population and aging demographics.
Continued operation of research and test reactors	As of August 2012, 31 NRC-licensed research reactors operate in the United States of which 17 have been granted a renewed license and 13 are currently under review for license renewal (NRC 2012b). Similar levels are expected in future.
Continued operation of fuel fabrication facilities	Slight decrease based on an estimate of 15.4 million separative work units in 2015 to 14.2 million separative work units in 2025 (EIA 2012d).

Draft NUREG-2157 6-6 September 2013

**Cumulative Impacts** 

**Table 6-1**. General Trends and Human Activities Occurring at or near Storage Facilities (cont'd)

Activity or Stressor	Reasonably Foreseeable Future Trend
Increased Water Demand	
Continued transfer of water within and across water basins	Increase likely to establish reliable water supplies to support population growth (e.g., Texas Water Development Board 2012).
New and continued operation of drinking water-treatment plants and water-supply facilities	Total withdrawals of water for consumption to increase by about 50% from 2010 to 2040 (USACE 2006).
Population Growth and Demographic Shi	ifts
Overall Population Growth (in the U.S.)	Total U.S. population expected to increase from 321 million (2015) to 420 million (2060) (USCB 2012).
Increased Urbanization	
River, shoreline, canal, or channel modifications including dredging and erosion-prevention programs	Activities expected to continue based on statutory authority for U.S. Army Corps of Engineers (USACE), population growth, and urbanization.
Construction of housing units	An increase in total housing units is expected from 105.2 million units in 2010, to 143 to 153 million units in 2030, to 153 to 192 million units in 2050 (Pitkin and Myers 2008).
Construction of commercial buildings	Similar to housing construction, commercial construction would be expected to increase with population growth and continued urbanization.
Waterfront development	Coastal populations likely to increase, particularly in warmer coastal regions in the south based on population growth and housing trends.
Transportation	
Construction of transportation infrastructure (e.g., roads, bridges, and rail)	Additional infrastructure likely based on population growth. In addition, increased reliance on mass transit would reduce the need for new long-distance highway infrastructure (National Research Council 2009).
Other Activities and Stressors	
Continued agricultural activities, aquaculture activities, and commercial fishing Continued industrial and manufacturing activities	Agricultural and aquaculture production and commercial fishing would likely increase to provide food for an increasing national population (USDA 2012).  Industrial and manufacturing activities (e.g., mines, quarries, glass manufacturing, chemical facilities—including organic chemical, inorganic chemical, and other miscellaneous chemical product and preparation manufacturing) would be anticipated to increase to provide goods and services for an increasing national population.

#### **Cumulative Impacts**

1 2

3

4

5

6 7

8

9

10

Table 6-1. General Trends and Human Activities Occurring at or near Storage Facilities (cont'd)

Activity or Stressor	Reasonably Foreseeable Future Trend
Continued resource management at State and Federal parks, preserves, wildlife management areas, national wildlife refuges, and recreational areas, or other private or public efforts to restore, preserve, or enhance natural communities	Government land management agencies will continue to operate and manage Federal and State properties in accordance with their statutory authority. Legislation in Congress or in State legislatures may revise (either expand or reduce) agency authority (e.g., NPSCC 2009).
Continued operation and closure of various military facilities	Military facilities will continue to support combat readiness and national security, but projections indicate that future overall military budgets will be reduced, accompanied by a reduction in active-duty strength (76 FR 4134).
Climate change	Increased temperature, sea-level rise, decreased precipitation in the southern states and increased precipitation in northern tier states, and other changed in climate as described in the U.S. Global Climate Research Project (GCRP) (2009) and the Intergovernmental Panel on Climate Change (2007). Depending on the assumed scenario, global temperatures in 2100 are predicted to increase by 1°C (most aggressive carbon emissions control) to 6.5°C (least aggressive carbon emissions control). Sea level is predicted to increase from 0.5 to 1.2 m by 2100. Reduced snowpack in western mountains is predicted

#### 6.3.2 Other NRC-Regulated or Spent Fuel-Related Activities during Continued Storage

(USAC 2007).

In addition to the incremental impacts from continued storage described in Chapters 4 and 5, other NRC-regulated or spent fuel-related activities could affect the same resources as those affected by continued storage. These activities include other NRC-regulated actions that would occur at the storage site or connected actions that could occur at or beyond the storage site. A summary of these activities considered in this cumulative analysis is provided below. Note that some of the activities apply only to a subset of the timeframes described in Chapters 4 and 5. For example, dry transfer system (DTS) construction and decommissioning would occur only

during long-term storage or indefinite storage, but would not occur during short-term storage.

**Cumulative Impacts** 

1	6.3.2.1	Final Reactor Shutdown Activities Prior to Decommissioning	
2 3 4 5	ultimately onsite ac	tivities could involve an initial increase in staff to execute shutdown, a decrease and $y$ ; a cessation of reactor power output to grid; an increase in power demand to support tivities; a decrease in demand for power plant operational cooling; and the potential for of some structures and equipment.	
6	Also see	the description of shutdown activities in Section 2.2.	
7 8	6.3.2.2	Decommissioning of the Reactor Power Block (including the spent fuel pool), DTS, and ISFSI	
9 10 11 12 13 14 15	Decommissioning includes activities to remove radioactive materials from structures, systems, and components to demonstrate compliance with NRC release limits in 10 CFR Part 20, Subpart E. Reactor decommissioning of facilities not related to spent fuel storage could occur from the time that the licensee certifies that it has permanently ceased power operations until the license is terminated. To facilitate decommissioning at some sites, the operator may construct a new spent fuel pool cooling system to allow spent fuel pool to be isolated from other reactor plant systems.		
16 17 18 19 20 21 22 23 24 25 26 27 28	to dry sto decomming Environm (Decomming the Environm Fuel Storthe Relative Site-spectory Oconee, Decomming the Comming the Relative Site-spectory Oconee,	issioning of the spent fuel pool could begin after stored spent fuel has been transferred rage. The NRC generically evaluated the environmental impacts from reactor ssioning including the spent fuel pool (but not ISFSIs) in NUREG-0586, "Final Generic tental Impact Statement on Decommissioning of Nuclear Facilities, Supplement 1" hissioning GEIS) (NRC 2002). The NRC previously evaluated the environmental of decommissioning an away-from-reactor ISFSI in NUREG-1714, "Final tental Impact Statement for the Construction and Operation of an Independent Spent age Installation on the Reservation of the Skull Valley Band of Goshute Indians and ted Transportation Facility in Tooele County, Utah" (PFSF EIS) (NRC 2001a) and in ific at-reactor ISFSIs in the Calvert Cliffs, Humboldt Bay, H.B. Robinson, Surry, and Diablo Canyon EAs (NRC 2001a, 2003a, 2005a-c, 2009, 2012b). issioning of the DTS is only applicable for long-term and indefinite storage. Also see ription of decommissioning activities in Section 2.2.	
29 30	6.3.2.3	Activities to Prepare the Spent Fuel for Transportation to a Repository for Final Disposal	
31 32 33 34 35	from the conveyar that would	ctivities would include transferring spent fuel that was stored in dual-purpose canisters storage casks to transportation casks and then loading the transportation casks on nees before transportation to a repository. Spent fuel stored in storage-only casks or d otherwise require bare fuel handling (as described in Chapter 2) would be transferred ortation-certified casks using the spent fuel pool for short-term storage and the DTS	

### **Cumulative Impacts**

- 1 long-term storage timeframe. These transportation-related activities could begin when a
- 2 repository begins accepting shipments of spent fuel from power reactors. This activity would
- 3 only occur for short-term and long-term storage, because indefinite storage assumes that a
- 4 repository is never built.

5

6

30

# 6.3.2.4 Transportation of Spent Fuel from an At-Reactor or Away-From-Reactor Storage Facility to a Repository for Disposal

- 7 As described in Section 1.1, the Federal government has adopted deep geologic disposal as
- 8 the national solution for spent fuel disposal (Nuclear Waste Policy Act of 1982) and the
- 9 U.S. Department of Energy (DOE) has reaffirmed the Federal government's commitment to the
- 10 ultimate disposal of spent fuel (DOE 2013). When a repository is available to accept shipments
- of spent fuel, facility operators would ship spent fuel in NRC-approved transportation casks from
- 12 facility locations across the United States to a repository site. Shipments would be required to
- 13 comply with applicable NRC and U.S. Department of Transportation regulations for the
- transportation of radioactive materials in 10 CFR Part 71 and 49 CFR Parts 171 through 180.
- 15 Transportation of spent fuel to a repository would only occur during short-term and long-term
- storage because indefinite storage assumes a repository is never built.

### 17 6.4 Resource-Specific Analyses

### 18 **6.4.1 Land Use**

- 19 This section evaluates the effects of continued storage on land use when added to the
- 20 aggregate effects of other past, present, and reasonably foreseeable future actions. As
- 21 described in Sections 4.1 and 5.1, the incremental impacts from continued storage on land use
- would be SMALL for all timeframes at both at-reactor and away-from-reactor storage facilities.
- 23 The geographic area considered in the cumulative land use analysis includes all affected land
- 24 surrounding the at-reactor and away-from-reactor storage facilities. Residential, commercial,
- 25 industrial, agricultural, forested, and recreational lands typically surround spent fuel storage
- 26 facilities. Depending on the site, the land surrounding a spent fuel storage facility could include
- 27 private and public lands in a range of political jurisdictions including towns, townships, service
- 28 districts, counties, and parishes. In addition, State, Federal, and Native American lands are
- 29 present within the area considered for this analysis.

#### 6.4.1.1 Potential Cumulative Impacts from General Trends and Activities

- 31 Cumulative impacts on land use include (1) changing and disturbing existing land-use
- 32 conditions, (2) restricting access or establishing right-of-way access, (3) restricting agricultural
- 33 or recreational activities; and (4) altering ecological or historic and cultural resources (e.g., NRC
- 2011a–f, 2012a, 2013a,b). Cumulative impacts could occur from the activities described in

Draft NUREG-2157 6-10 September 2013

**Cumulative Impacts** 

- 1 Section 6.3.1, such as constructing and operating new and existing energy projects and
- 2 infrastructure (e.g., replacement power), water development projects, and constructing housing
- 3 units, commercial buildings, roads, bridges, and rail lines (e.g., NRC 2011a–f, 2012a, 2013a,b).
- 4 In addition, climate change can impact agricultural and ranching land uses because of reduced
- 5 crop yields and livestock productivity (GCRP 2009). Climate change can also lead to higher sea
- 6 levels (GCRP 2009), thereby changing land use through inundation and loss of coastal wetlands
- 7 and other low-lying areas.
- 8 The magnitude of cumulative land-use impacts resulting from general trends taking place near a
- 9 storage facility would depend on current land-use patterns and proposed land-use changes, the
- 10 number (and density) of actions, and the extent to which these actions (facilities or projects)
- 11 employ mitigation measures to reduce impacts. The cumulative impacts from general trends
- 12 and activities would range from minimal (e.g., minor changes in land use from limited
- development in the area, see NRC 2011d) to noticeable (e.g., construction and operation of a
- 14 new coal-fired power plant, new transmission lines, and climate change in the area, see NRC
- 15 2011a). Growth control measures, such as zoning restrictions and implementation of local land
- 16 use or master plans, are expected to limit development near a storage facility. Therefore, the
- 17 cumulative impacts are not expected to be destabilizing (e.g., major changes in land use from
- 18 uncontrolled development in the area).

# 6.4.1.2 Potential Cumulative Impacts from Other NRC-Regulated or Spent Fuel-Related Activities

- 21 Cumulative impacts on land-use conditions could result from other NRC-regulated or spent fuel-
- 22 related activities, such as decommissioning of the reactor power block (including the spent fuel
- 23 pool), ISFSIs, and DTS.

19

- 24 Activities associated with decommissioning of the reactor power block (including the spent fuel
- pool) that could impact land use include (1) addition and expansion of staging and laydown
- areas for equipment, (2) construction of temporary buildings and parking areas, (3) removal of
- 27 large reactor components, (4) structure dismantlement, and (5) low-level waste (LLW) storage
- and packaging (NRC 2002). To facilitate decommissioning at some sites, the operator may
- 29 construct a new spent fuel pool cooling system to allow the spent fuel pool to be isolated from
- 30 other reactor plant systems in order. In the Decommissioning GEIS for power reactors, the
- 31 NRC (2002) determined that changes to land use from these activities would be temporary and
- 32 would not be detectable. Most reactor sites have sufficient area within the previously disturbed
- area (whether during construction or operation of the site); therefore, no additional land
- 34 disturbance would be anticipated. The impacts from decommissioning spent fuel pools were
- 35 considered in the Decommissioning GEIS. Given that the impacts from decommissioning
- 36 reactors and spent fuel pools would be similar to that described in the Decommissioning GEIS
- 37 for reactors, impacts on onsite land use during decommissioning are expected to be minimal.

#### **Cumulative Impacts**

- 1 Activities associated with decommissioning ISFSIs that could impact land use include
- 2 (1) decontaminating the concrete storage casks; (2) dismantling and removing the concrete
- 3 storage casks, concrete pads, and support facilities, including the DTS; and (3) removing any
- 4 contaminated soil identified during the final radiological site survey. In most cases, land
- 5 disturbance impacts associated with decommissioning ISFSIs would be similar to or less than
- 6 land disturbance impacts associated with constructing ISFSIs (NRC 2003a, 2005a-c, 2009,
- 7 2012b). After decommissioning activities are complete, the area previously occupied by the
- 8 at-reactor or away-from-reactor ISFSI would typically be covered with topsoil, contoured, and
- 9 replanted with native vegetation (NRC 2005c). The goal of decommissioning is to release the
- 10 site for unrestricted use. Because the land disturbance impacts from decommissioning
- 11 at-reactor and away-from-reactor ISFSIs would be similar to or less than those associated with
- 12 constructing ISFSIs, impacts on land use during decommissioning are expected to be minimal.

#### 13 **6.4.1.3 Conclusion**

- 14 Cumulative impacts on land use include the incremental effects from continued storage when
- added to the aggregate effects of other past, present, and reasonably foreseeable future
- actions. As described in Sections 4.1 and 5.1, the incremental impacts from continued storage
- on land use is SMALL for all timeframes at both at-reactor and away-from-reactor storage
- 18 facilities. In addition, past, present, and reasonably foreseeable activities take place in the
- 19 geographic area of interest that could contribute to cumulative effects to land use. The
- 20 cumulative impacts on land use from continued storage when added to other past, present, and
- 21 reasonably foreseeable Federal and non-federal activities are SMALL to MODERATE
- 22 depending on land-use patterns and activities surrounding the site. A SMALL impact would
- 23 occur if no other actions occur that have overlapping, noticeable effects on land use. A
- 24 MODERATE impact would occur if NRC or other Federal or non-federal actions, such as
- 25 construction and operation of other nearby nuclear, coal-fired, or gas-fired power plants or
- future urbanization, have overlapping impacts with the continued storage of waste that
- 27 noticeably altered land use. At storage facilities where the cumulative impacts would be
- 28 MODERATE from other Federal or non-federal activities, the NRC determined the cumulative
- 29 impacts would likely remain MODERATE whether or not continued storage occurred because
- 30 the incremental impacts from continued storage would be minor, especially in comparison to
- 31 other general trends, such as urbanization.

### 6.4.2 Socioeconomics

- 33 This section evaluates the socioeconomic effects of continued storage when added to the
- 34 aggregate effects of other past, present, and reasonably foreseeable future actions. As
- 35 described in Sections 4.2 and 5.2, the adverse effects of continued storage are SMALL for all
- 36 at-reactor and away-from-reactor spent fuel storage facilities because of the small number of
- 37 workers required to maintain and monitor the storage of spent fuel. In addition, there could also

**Cumulative Impacts** 

- 1 be LARGE beneficial impacts on the local economy and SMALL impacts elsewhere as the result
- 2 of construction and operation of an away-from-reactor storage facility.
- 3 The geographic area considered in the cumulative socioeconomic resources analysis is the
- 4 socioeconomic region of influence, which includes the areas where spent fuel storage workers
- 5 and their families reside, spend their income, and use their benefits. Thus, in these areas,
- 6 workers affect both directly and indirectly the economic conditions of the region.

### 7 6.4.2.1 Potential Cumulative Impacts from General Trends and Activities

- 8 Cumulative socioeconomic impacts in local communities could affect (1) employment and
- 9 income, (2) tax revenues, (3) population and housing demand, and (4) the availability and
- demand for public services (NRC 2008, 2011d, 2012a, 2013a). New industries, such as energy
- 11 projects (e.g., replacement power); industrial, commercial, and agricultural development; and
- 12 regional tourism and recreation, could cause an increase in population, demand for housing and
- 13 services, traffic volume, and tax revenue paid to local jurisdictions. In addition, an at-reactor
- 14 ISFSI located at or near an operating reactor would experience cumulative impacts associated
- 15 with reactor operations, such as traffic and tax revenue paid to local jurisdictions.
- 16 The magnitude of the socioeconomic impact resulting from general trends within close proximity
- of a spent fuel storage facility would depend on the intensity of development. Cumulative
- impacts would be specific to the region in which the storage facility is located and would range
- 19 from minimal (e.g., minor increase in demand for public services caused by construction and
- 20 operation of a new power plant, see NRC 2011d) to noticeable (e.g., noticeable increase in
- 21 housing and rental prices because of increased demand caused by the construction and
- 22 operation of a new power plant, see NRC 2008). In some situations, the cumulative impacts
- could be substantially beneficial (e.g., increase in property tax revenue paid to the local area
- resulting from operation of new power plant, see NRC 2012a).

# 6.4.2.2 Potential Cumulative Impacts from Other NRC-Regulated or Spent Fuel-Related Activities

- 27 Cumulative impacts could result from other NRC-regulated or spent fuel-related activities, such
- as decommissioning the power block (including the spent fuel pool), ISFSI, and DTS. The
- 29 extent to which impacts would be cumulative would depend on the timing of decommissioning in
- relation to other activities (e.g., plant shutdown).
- 31 The immediate socioeconomic impact caused by terminating reactor operations and power plant
- 32 shutdown would be greater than the impact from decommissioning the power block. The
- 33 socioeconomic impacts from terminating reactor operations and power plant shutdown are
- 34 described in both the Decommissioning GEIS (NRC 2002) and the License Renewal GEIS
- 35 (NRC 2013a), as described below.

25

### **Cumulative Impacts**

- 1 As discussed in Section 3.2, the size of the nuclear power plant operations workforce varies
- 2 considerably among operating U.S. nuclear power facilities and ranges from 600 to
- 3 2,400 workers. Operating nuclear power plants generally provide a significant amount of tax
- 4 revenue to local communities and public school districts. Impacts associated with power plant
- 5 shutdown include the loss of jobs at the nuclear plant and in surrounding communities; and a
- 6 corresponding reduction in tax payments, demand for housing and public services, and traffic
- 7 volume. As stated in Section 3.2, property tax payments would continue as long as spent fuel is
- 8 stored onsite. Publicly owned tax-exempt nuclear power plants, fully depreciated plants, or
- 9 plants located in urban or an urbanizing area with a large or growing tax base would not
- 10 experience many changes in overall socioeconomic conditions (NRC 2002). In rare
- 11 circumstances in which a large nuclear power plant located in a rural area permanently ceases
- 12 operations early and delays decommissioning, the affected area could experience greater
- impacts (NRC 2002). Impacts from the loss or reduction of tax revenue because of the
- 14 termination of reactor operations and power plant shutdown on community services could range
- 15 from SMALL to LARGE (NRC 2013a). Considering all variables, such as plant size and
- 16 community size as equivalent, plants that begin decommissioning immediately would have
- 17 less immediate negative impacts because the workforce reduction would occur gradually
- 18 (NRC 2002).
- 19 Impacts associated with decommissioning a power block (including the spent fuel pool) were
- 20 described in the Decommissioning GEIS (NRC 2002). While there would be an overall
- 21 reduction in the number of workers at the nuclear plant during decommissioning, the size of the
- 22 workforce would have already been substantially reduced after the termination of reactor
- 23 operations and power plant shutdown. The Decommissioning GEIS estimated that between
- 24 100 and 200 workers would be needed to support decommissioning (NRC 2002). The
- 25 socioeconomic impact from decommissioning the power block and spent fuel pool would
- depend on the size and location of the facility and would eventually result in the loss of jobs
- 27 upon completion, including reduced housing demand, tax revenues, and demand for public
- 28 services. However, the NRC concluded that the overall socioeconomic impact from
- 29 decommissioning the power block would be SMALL (NRC 2002).
- 30 Because of the smaller workforce involved, the socioeconomic impact from decommissioning
- any ISFSI and associated DTS would be less than experienced from the decommissioning the
- 32 power block. Decommissioning activities would commence after spent fuel has been
- 33 transported offsite to either a repository or away-from-reactor storage facility. Funding plans for
- 34 decommissioning ISFSIs (MYAPC 2013; CYAPC 2012; YAEC 2012) estimate that
- 35 approximately 50 workers would be needed to decommission an at-reactor storage facility over
- 36 a 1- to 1.5-year period. Decommissioning the DTS could occur in parallel with decommissioning
- 37 the at-reactor ISFSI and would represent a minor increase to the workforce. Based on DOE's
- 38 Topical Safety Analysis Report (DOE 1996), it was estimated that a 5-person workforce could
- 39 decommission the DTS within 60 days. Workforce numbers and duration of decommissioning

**Cumulative Impacts** 

- 1 activities would vary from site to site. A review of NRC EAs and EISs for construction,
- 2 operation, and renewal of site specifically licensed at-reactor and away-from-reactor ISFSIs
- 3 (NRC 2001a, 2003a, 2005a-c, 2009, 2012b) did not identify any significant socioeconomic
- 4 impacts during decommissioning of ISFSIs. The magnitude of impacts from decommissioning
- 5 an ISFSI at other sites would be similar to that described in the Calvert Cliffs, Humboldt Bay,
- 6 H.B. Robinson, Surry, Oconee, and Diablo Canyon EAs and the PFSF EIS because of
- 7 considerations of workforce, housing demand, traffic networks, and public services. Because
- 8 the impacts from decommissioning at-reactor and away-from reactor ISFSIs would be similar to
- 9 that described in site-specific ISFSI EAs and the PFSF EIS, socioeconomic impacts during
- 10 decommissioning are expected to be minimal.

#### 11 **6.4.2.3 Conclusion**

- 12 Cumulative impacts include the incremental effects from continued storage when added to the
- 13 aggregate effects of other past, present, and reasonably foreseeable future actions. As
- described in Sections 4.2 and 5.2, the adverse effects of continued storage are SMALL for
- 15 at-reactor and away-from-reactor storage facilities because of the small number of workers
- 16 required to maintain and monitor the storage of spent fuel. However, there could also be
- 17 LARGE beneficial impacts on the local economy and SMALL impacts elsewhere as a result of
- 18 construction and operation of an away-from-reactor storage facility. In addition, past, present,
- and reasonably foreseeable activities take place in the geographic area of interest that could
- 20 contribute to cumulative socioeconomic impacts. The cumulative socioeconomic impacts from
- 21 continued storage when added to other past, present, and reasonably foreseeable Federal and
- 22 non-federal activities, such as the termination of reactor operations, decommissioning,
- 23 construction of replacement power energy projects, urbanization, and transportation projects,
- 24 are SMALL to LARGE depending on the activity and location of the action relative to the local
- community. A SMALL impact would occur if there are no other actions that have overlapping,
- 26 noticeable socioeconomic effects. A MODERATE impact would occur if other Federal or non-
- 27 federal actions, such as construction and operation of a new power plant, have overlapping
- 28 impacts with the continued storage of waste that would noticeably alter socioeconomic
- 29 conditions (e.g., increased tax revenue). LARGE impacts would be unlikely because local
- 30 planning and zoning authorities would ensure that new projects do not destabilize
- 31 socioeconomic attributes in the local area. At storage facilities for which the adverse cumulative
- 32 impacts would range from MODERATE to LARGE because of other Federal and non-federal
- activities, .— Tthe adverse cumulative impacts would be MODERATE to LARGE whether or not
- 34 continued storage occurred because the incremental impacts from continued storage would be
- 35 minor, especially in comparison to other general trends, such as urbanization or construction
- and operation of new power plants.

### **Cumulative Impacts**

#### 1 6.4.3 Environmental Justice

- 2 This section describes the impacts on minority and low-income populations resulting from
- 3 continued storage when added to the aggregate effects of other past, present, and reasonably
- 4 foreseeable future actions. As described in Sections 4.3 and 5.3, minority and low-income
- 5 populations are not expected to experience disproportionately high and adverse human health
- 6 and environmental effects from the incremental impacts associated with continued storage.
- 7 The environmental justice cumulative impact analysis assesses the potential for minority and
- 8 low-income populations to experience disproportionately high and adverse human health and
- 9 environmental effects from the continued storage of spent fuel combined with past, present, and
- 10 reasonably foreseeable future actions. Adverse health effects are measured in terms of the risk
- 11 and rate of fatal or nonfatal adverse impacts on human health. An adverse environmental
- impact is an impact that is determined to be both harmful and significant (as employed by
- 13 NEPA).

26

- 14 Disproportionately high and adverse human health effects occur when the risk or rate of
- 15 exposure to an environmental hazard for a minority or low-income population is significant and
- 16 exceeds the risk or exposure rate for the general population or for another appropriate
- 17 comparison group. Disproportionately high environmental effects refer to impacts, or risk of
- 18 impacts, on the natural or physical environment in a minority or low-income community that are
- 19 significant and appreciably exceeds the environmental impact on the larger community. Such
- 20 effects may include biological, cultural, economic, or social impacts (NRC 2013a).
- 21 Additionally, the cumulative impact assessment considers the potential radiological risk to
- 22 minority and low-income population groups residing within the 80 km (50 mi) region from the
- 23 spent fuel storage facility as well as the potential exposure from other sources of radiation from
- other actions. As stated in Section 3.3, special population groups include populations that rely
- 25 principally on fish or wildlife for subsistence.

#### 6.4.3.1 Potential Cumulative Impacts from General Trends and Activities

- 27 Potentially adverse human health and environmental effects from activities associated with
- 28 industrial, commercial, agricultural, and transportation developments can affect the resources
- on which minority and low-income populations depend (e.g., fish, game animals, and native
- 30 vegetation) (NRC 2013a). For example, potential impacts on minority and low-income
- 31 populations from the construction and operation of replacement power and other industrial
- 32 projects in the vicinity of storage facilities would mostly consist of environmental (e.g., noise,
- dust, and traffic) and socioeconomic (e.g., employment and housing) effects during
- 34 construction. Noise and dust impacts during construction would be short term and primarily
- 35 limited to onsite activities. Minority and low-income populations residing along site access
- 36 roads could be directly affected by increased commuter vehicle and truck traffic. However,

**Cumulative Impacts** 

- 1 these effects could be limited to certain hours of the day. Increased demand for rental housing
- 2 during construction could cause rental costs to temporarily rise, disproportionately affecting low-
- 3 income populations living near the site that rely on inexpensive housing. However, given the
- 4 proximity of most industrial sites to urban areas, many workers could commute to the
- 5 construction site, thereby reducing the need for rental housing.
- 6 The magnitude of human health and environmental effects resulting from all actions associated
- 7 with general trends on minority and low-income populations living within close proximity of a
- 8 spent fuel storage facility would depend on the intensity of the effects. Some of these potential
- 9 effects have been identified in resource areas presented in Chapters 4 and 5 of this draft GEIS.
- Minority and low-income populations are subsets of the general population residing in the area
- and all would be exposed to the same hazards generated from activities associated with
- 12 continued storage.

13

14

# 6.4.3.2 Potential Cumulative Impacts from Other NRC-Regulated or Spent Fuel-Related Activities

- 15 Cumulative impacts could result from other NRC-regulated or spent fuel-related activities, such
- as terminating reactor operations, shutting down the power plant and, decommissioning the
- 17 reactor power block (including the spent fuel pool) and ISFSIs, and constructing and operating
- 18 the and DTS. The NRC also considers the potential for minority and low-income populations to
- 19 experience disproportionately high and adverse human health effects and (1) whether the health
- 20 effects would be significant, at or above generally accepted norms; (2) whether the risk or rate
- 21 of environmental hazard exposure would be significant, exceed, or likely exceed the risk or rate
- to an appropriate comparison group (e.g., the general population); and (3) whether health
- 23 effects would occur in a minority or low-income population already affected by cumulative or
- 24 multiple adverse exposures from environmental hazards (NRC 2002).
- 25 The impacts associated with plant shutdown are described in both the Decommissioning GEIS
- 26 (NRC 2002) and the License Renewal GEIS (NRC 2013a). Plant shutdown and the resulting
- loss of jobs, income, and tax revenue could have a disproportionate effect on minority and low-
- 28 income populations (NRC 2013a). The loss of tax revenue, for example, could reduce the
- 29 availability or eliminate some of the community services on which low-income and minority
- 30 populations may depend (NRC 2013a).
- 31 Environmental impacts associated with decommissioning activities at a nuclear power plant site
- 32 and the extent to which minority and low-income populations could be affected are discussed in
- 33 the Decommissioning GEIS (NRC 2002). Decommissioning the power block and spent fuel
- 34 pool would eventually result in the loss of jobs upon completion. Other impacts would include
- 35 reduced housing demand, tax revenues, and the availability and demand for public services
- 36 (NRC 2002). Decommissioning activities could affect air and water quality in the area around
- each nuclear plant site, which could cause health and other environmental impacts in minority

#### **Cumulative Impacts**

- 1 and low-income populations that might be present in the area (NRC 2002). Population groups
- 2 with particular resource dependencies or practices (e.g., subsistence agriculture, hunting, and
- 3 fishing) could also be disproportionately affected (NRC 2002). The Decommissioning GEIS
- 4 concluded that disproportionately high and adverse impacts and associated significance would
- 5 be based on site-specific environmental reviews because prior to the start of decommissioning
- 6 activities, a final decommissioning plan must be submitted to the NRC for review and approval.
- 7 NRC authorization of a final decommissioning plan would constitute a federal action under
- 8 NEPA and environmental resources (e.g., geology and soils, environmental justice,
- 9 socioeconomics, and ecology) would be analyzed on a site-specific basis (NRC 2002).
- 10 Because a smaller workforce would be needed, impacts from decommissioning an at-reactor
- 11 ISFSI are anticipated to be less than impacts resulting from decommissioning the reactor power
- 12 block. As discussed in Section 6.4.2, approximately 50 workers would be needed to
- decommission an at-reactor ISFSI over a 1- to 1.5-year period. Decommissioning of the DTS
- 14 could occur in parallel and would represent a minor increase to the workforce. Workforce
- 15 numbers and duration of decommissioning activities would vary from site to site. For away-
- 16 from-reactor ISFSIs, the impacts of decommissioning would be similar to those associated with
- 17 decommissioning the power block because the number of workers required to decommission
- both facilities are similar (NRC 2001b, 2002).

#### 19 **6.4.3.3 Conclusion**

- 20 Cumulative impacts on minority and low-income populations include the incremental effects
- 21 from continued storage when added to the aggregate effects of other past, present, and
- reasonably foreseeable future actions. As discussed in Section 4.3 and 5.3 of this draft GEIS,
- 23 minority and low-income populations are not expected to experience disproportionately high and
- 24 adverse effects from the incremental impacts associated with the continued storage of spent
- 25 fuel. In addition, the NRC determined that no disproportionately high and adverse human health
- 26 effects are expected in special pathway receptor populations in the region as a result of
- 27 subsistence consumption of water, local food, fish, and wildlife. Similarly, there would be no
- 28 contributory effects to human health beyond what is currently being experienced for the duration
- 29 that spent fuel remains onsite. Potential effects occurring from other reasonably foreseeable
- offsite projects would be considered during NRC site-specific licensing reviews (e.g.,
- 31 construction of an away-from-reactor ISFSI, replacement of ISFSI and construction, operation,
- 32 and replacement of a DTS). In addition, as indicated in the NRC policy statement, the potential
- 33 for environmental justice impacts would be considered during the environmental reviews for
- 34 specific NRC licensing actions associated with each particular storage facility (69 FR 52040).

### 6.4.4 Air Quality

- 36 This section evaluates the effects of continued storage on air quality resources when added to
- 37 the aggregate effects of other past, present, and reasonably foreseeable future actions. As

**Cumulative Impacts** 

- described in Sections 4.4 and 5.4, the incremental impacts from continued storage on air quality
- 2 is SMALL for all timeframes at both at-reactor and away-from-reactor storage facilities, except
- 3 during short-term storage at away-from-reactor ISFSIs where the impacts would range from
- 4 SMALL to MODERATE because construction of a rail spur could result in noticeable impacts on
- 5 air quality.

10

31

32

- 6 The geographic area considered in the cumulative air quality analysis includes the air quality
- 7 control region in which an at-reactor or away-from-reactor storage facility is located. This area
- 8 could include one or more counties that comprise the air quality control region surrounding the
- 9 site, as described in Section 3.4.

#### 6.4.4.1 Potential Cumulative Impacts from General Trends and Activities

- 11 Cumulative impacts on air quality could include degradation of air quality in air quality control
- regions that are already in or near nonattainment or maintenance for one or more national
- ambient air quality standards. For at-reactor and away-from-reactor storage facilities,
- cumulative impacts could occur due to multiple activities that affect the air quality control region
- near the storage facility (e.g., electric power generation; ground, water, and air transportation;
- and nearby heavy industries) associated with urbanization and industrial, commercial,
- agricultural, and transportation development (e.g., NRC 2011a–f, 2012a, 2013a,b). In addition,
- 18 climate change can impact air quality because of higher or lower ambient air temperatures and
- 19 changes in precipitation rates (GCRP 2009). For air resources near at-reactor storage facilities,
- 20 additional cumulative impacts may include the following: (1) cumulative impacts due to the
- 21 various impacts from an individual power plant over time (e.g., employee vehicles and
- 22 emergency diesel generator testing) and (2) cumulative impacts due to closely sited power
- 23 plants (e.g., air pollutant emissions from nearby coal-fired power plants) (NRC 2013a).
- 24 The magnitude of cumulative impacts resulting from all general trends within the air quality
- 25 control region in which a storage facility is located would depend on the nature and location of
- the actions, the number (and density) of actions, and the extent to which these actions (facilities
- 27 or projects) employ mitigation measures to minimize such impacts. The cumulative impacts
- 28 from general trends and activities would range from minimal (e.g., minor air emissions
- 29 associated with localized development in the area, see NRC 2011f) to noticeable (e.g.,
- 30 emissions from the construction and operation of a nearby coal-fired plant, see NRC 2011a).

# 6.4.4.2 Potential Cumulative Impacts from Other NRC-Regulated or Spent Fuel-Related Activities

- 33 Cumulative impacts on air quality resources could result from other NRC-regulated or spent
- 34 fuel-related activities, such as (1) decommissioning of the reactor power block (including the
- spent fuel pool), ISFSIs, and DTS; (2) loading of casks for transportation to a repository; and
- 36 (3) long-range transport of spent fuel to a repository.

September 2013 6-19 Draft NUREG–2157

### **Cumulative Impacts**

- 1 Reactor power block decommissioning activities involve the use of large diesel-powered
- 2 equipment for equipment removal, demolition of structures, worker transportation to and from
- 3 the site, and transportation of demolition debris to waste disposal facilities. In most cases, air
- 4 quality effects would be relatively minor and short term in duration. Air quality control measures.
- 5 which may be required to comply with air quality permits, would also minimize air quality
- 6 impacts. The Decommissioning GEIS (NRC 2002) analyzed the air quality impacts for
- 7 decommissioning a reactor, including the spent fuel pools. In the Decommissioning GEIS for
- 8 power reactors (including spent fuel pools), the NRC determined that there would be minimal
- 9 impact on air quality and concluded that the impacts of decommissioning on air quality are not
- 10 detectable (NRC 2002). The NRC's EAs for the Calvert Cliffs and Diablo Canyon at-reactor
- 11 ISFSIs, and the PFSF away-from-reactor ISFSI EIS did not identify any significant impacts on
- 12 air quality resources during decommissioning of the ISFSI (NRC 2001a, 2003a, 2012a). The
- 13 NRC assumes that the types and magnitude of impacts described in the Calvert Cliffs and
- 14 Diablo Canyon EAs and the PFSF EIS are representative of impacts from decommissioning an
- 15 at-reactor or away-from-reactor ISFSI at other sites because these facilities are typical sizes of
- 16 at-reactor and away-from-reactor ISFSIs and used typical decommissioning methods. Given
- 17 that the impacts from decommissioning reactors, spent fuel pools, and ISFSIs would be similar
- 18 to that described in the Decommissioning GEIS for reactors and site-specific ISFSI EAs and the
- 19 PFSF EIS, impacts on air quality resources from decommissioning is are expected to be
- 20 minimal.
- 21 Because the same transporters, trucks, and other fossil-fuel-powered equipment are used to
- 22 transfer dual-purpose canisters from transportation casks to storage casks as are used to
- transfer them from storage casks to transportation casks, the loading of casks for transportation
- to a repository would have similar air emission sources, levels, and impact magnitude as the
- 25 receiving of spent fuel at an away-from-reactor facility from at-reactor locations. As described in
- 26 Section 5.4.1, the NRC concluded that the operation of an away-from-reactor ISFSI, including
- 27 the activity of loading casks, would be SMALL. Therefore the impact magnitude for the loading
- of casks for transportation to a repository would be similar.
- 29 Disposal of spent fuel requires the long-range transportation from the storage site to a
- 30 repository. The at-reactor storage operation examines the impacts of a facility with a
- 31 1,600-MTU capacity whereas the away-from-reactor operation examines the impacts of a facility
- 32 with a 40,000-MTU capacity. The "Final Supplemental Environmental Impact Statement for a
- 33 Geologic Repository for the Disposal of Spent Nuclear Fuel and High-Level Radioactive Waste
- 34 at Yucca Mountain, Nye County, Nevada" (Yucca Mountain EIS) (DOE 2008) assesses the air
- 35 quality impacts for the transportation of 70,000 MTU of spent fuel within Nevada. The
- 36 Yucca Mountain EIS concluded that the emissions from spent fuel transportation during
- 37 operations would be distributed over the entire length of the route, and no air quality standards
- would be exceeded. Because the amount of spent fuel considered in the transportation
- analyses in this draft GEIS is less than the amount considered in the Yucca Mountain analyses,

**Cumulative Impacts** 

- 1 the NRC concludes that the transportation of spent fuel to a repository would not be greater
- 2 than the impact magnitude documented in the Yucca Mountain EIS.

### 6.4.4.3 Conclusion

3

- 4 Cumulative impacts on air quality include the incremental effects from continued storage when
- 5 added to the aggregate effects of other past, present, and reasonably foreseeable future
- 6 actions. As described in Sections 4.4 and 5.4, the incremental impacts from continued storage
- 7 on air quality are SMALL for all timeframes for both at-reactor and away-from-reactor storage
- 8 facilities, except during short-term storage at away-from-reactor ISFSIs where the impacts
- 9 would range from SMALL to MODERATE. In addition, past, present, and reasonably
- 10 foreseeable activities take place in the geographic area of interest that could contribute to
- 11 cumulative effects to air quality resources. The cumulative impacts from continued storage
- when added to other past, present, and reasonably foreseeable Federal and non-federal
- 13 activities, such as urbanization, energy development, or other industrial or commercial activities,
- 14 are SMALL to MODERATE. A SMALL impact would occur at sites where storage facilities have
- 15 minimal impacts on air quality and no other actions occur that had overlapping, noticeable
- 16 effects on air quality. A MODERATE impact would occur if other actions occur that did have
- 17 overlapping and noticeable effects on air quality, such as a nearby fossil-fuel-fired electricity
- 18 generating station. At storage facilities where the incremental impacts would be SMALL and the
- 19 cumulative impacts would be MODERATE from other Federal or non-federal activities, the NRC
- 20 determined the cumulative impacts would likely remain MODERATE whether or not continued
- 21 storage occurred because the incremental impacts from continued storage would be minor,
- 22 especially in comparison to other general trends, such as operation of fossil-fuel-fired power
- 23 plant.

29

30

34

### 24 **6.4.5** Climate Change

- As described in Sections 4.5 and 5.5, the incremental impacts from continued storage on
- 26 climate change, in terms of emissions of greenhouse gases (GHGs), are SMALL for all
- 27 timeframes at both at-reactor and away-from-reactor storage facilities. The geographic area
- 28 considered in the cumulative climate change analysis is worldwide.

# 6.4.5.1 Potential Cumulative Impacts from General Trends and Activities and from Other NRC-Regulated or Spent Fuel-Related Activities

- 31 The magnitude of cumulative impacts resulting from all general trends taking place within the
- 32 region in which a storage facility is located must be placed in geographic context for the
- 33 following reasons:
  - The environmental impact is global rather than local or regional.
- The effect is not particularly sensitive to location of the release point.

### **Cumulative Impacts**

4

5

8

20

- The magnitudes of individual GHG sources related to human activity, no matter how large
   compared to other sources, are small when compared to the total mass of GHGs in the
   atmosphere.
  - The total number and variety of GHG sources is extremely large and the sources are ubiquitous.
- These points are illustrated by the following comparison of annual carbon dioxide emission rates (Table 6-2).

**Table 6-2**. Comparison of Annual Carbon Dioxide Emission Rates

Source	MT/yr <sup>(a)</sup>
Global emissions from fossil-fuel combustion (2010) <sup>(b)</sup>	31,780,000,000
U.S. emissions from fossil-fuel combustion (2011) <sup>(c)</sup>	5,745,000,000
1,000-MW(e) nuclear power plant (including fuel cycle, 80 percent capacity factor)(d)	450,000
1,000-MW(e) nuclear power plant (during SAFSTOR)(d)	325
Average U.S. home <sup>(e)</sup>	12
Average U.S. passenger vehicle <sup>(e)</sup>	5

Source: (EPA 2012b); expressed in metric tons per year of carbon dioxide.

- (a) Nuclear power emissions estimates are in units of metric tons of carbon dioxide-equivalent whereas the other energy alternatives emissions estimates are in units of metric tons of carbon dioxide. If nuclear power emissions were represented in metric tons of carbon dioxide, the value would be slightly less, as other GHG emissions would not be included.
- (b) Source: (EPA 2012a), Chapter 3; expressed in metric tons per year of carbon dioxide.
- (c) Source: (EPA 2012a), Table 3-1; expressed in metric tons per year of carbon dioxide.
- (d) Source: (NRC 2011i); expressed in metric tons per year of carbon dioxide-equivalent.
- (e) (EPA 2012b); expressed in metric tons per year of CO<sub>2</sub>
- 9 Evaluation of cumulative impacts of GHG emissions requires the use of a global climate model.
- 10 The GCRP report (GCRP 2009) provides a synthesis of the results of numerous climate
- 11 modeling studies. The NRC concludes that the cumulative impacts of GHG emissions around
- 12 the world as presented in the report are the appropriate basis for its evaluation of cumulative
- 13 impacts. Based primarily on the scientific assessments of the GCRP and National Research
- 14 Council, the EPA Administrator issued a determination in 2009 (74 FR 66496) that GHGs in the
- atmosphere may reasonably be anticipated to endanger public health and welfare, based on
- observed and projected effects of GHGs, their impact on climate change, and the public health
- 17 and welfare risks and impacts associated with such climate change. Based on the impacts set
- 18 forth in the GCRP report, and the carbon dioxide emissions criteria in the final EPA "Prevention
- To lotte in the Gott Teport, and the carbon dioxide childson official in the final ET // Trevention
- of Significant Deterioration and Title V Greenhouse Gas Tailoring Rule" (75 FR 31514), the
- 21 noticeable but not destabilizing. The review team bases this conclusion that the environment
- 22 may be noticeably affected by GHG emissions but not destabilized on the tailored approach to

NRC concludes that the national and worldwide cumulative impacts of GHG emissions are

Draft NUREG-2157 6-22 September 2013

**Cumulative Impacts** 

- 1 addressing carbon dioxide emissions in the EPA rule and the EPA Administrator's
- 2 determination, neither of which call for immediate action such as closure of GHG-emitting
- 3 facilities. Therefore, national and worldwide cumulative impacts of GHG emissions reflect
- 4 conditions that are noticeable but not destabilizing. The NRC further concludes that the
- 5 cumulative impacts would be noticeable but not destabilizing, with or without the GHG
- 6 emissions from continued storage.

### 7 **6.4.5.2** Conclusion

- 8 Cumulative impacts include the incremental effects from continued storage when added to the
- 9 aggregate effects of other past, present, and reasonably foreseeable future actions. As
- described in Sections 4.5 and 5.5, the incremental impacts from continued storage on climate
- 11 change is SMALL for all timeframes at both at-reactor and away-from-reactor storage facilities.
- 12 In addition, past, present, and reasonably foreseeable activities take place worldwide that could
- 13 contribute to climate change. The cumulative impacts from continued storage when added to
- other past, present, and reasonably foreseeable Federal and non-federal activities, such as
- operation of fossil-fuel-fired power plants, would be MODERATE.
- 16 At storage facilities where the cumulative impacts would be MODERATE from other Federal or
- 17 non-federal activities, the NRC determined the cumulative impacts would likely remain
- 18 MODERATE whether or not continued storage occurred because the incremental impacts from
- 19 continued storage would be minor, especially in comparison to other GHG emitters, such as
- 20 operation of fossil-fuel-fired power plant.

### 21 6.4.6 Geology and Soils

- 22 This section evaluates the effects of continued storage on geology and soils when added to the
- 23 aggregate effects of other past, present, and reasonably foreseeable future actions. As
- described in Sections 4.6 and 5.6, the incremental impacts from continued storage on geology
- and soils is SMALL for all timeframes at both at-reactor and away-from-reactor storage facilities.
- 26 The geographic area considered in this cumulative analysis with regard to soils is the area
- within the site boundaries, and for geology is the area in the immediate vicinity of the at-reactor
- or away-from-reactor storage facility. Depending on the site, the area could include rural and
- 29 semi-urban regions and the associated environmental conditions.

#### 30 6.4.6.1 Potential Cumulative Impacts from General Trends and Activities

- 31 Cumulative impacts on the geology and soils of an area include (1) access to mineral or energy
- 32 resources, (2) destruction of unique geologic features, (3) soil loss and increased erosion
- 33 potential induced by construction activities, (4) soil compaction and changes to surface drainage
- as a result of utilities and structures, and (5) potential soil contamination (both radiological and

### **Cumulative Impacts**

- 1 nonradiological) through inadvertent spills during normal operations (e.g., NRC 2011a–f, 2012a,
- 2 2013a,b). These impacts typically result from land-disturbing activities, including earthmoving,
- 3 grading, and excavation from constructing, operating, and decommissioning new and existing
- 4 energy producing plant facilities and associated infrastructures. Land usage in the vicinity of a
- 5 storage facility may also affect the access to mineral or energy resources.
- 6 The magnitude of geology and soils cumulative impacts resulting from general trends taking
- 7 place within the region in which a storage facility is located would depend on current land
- 8 utilization patterns, any proposed land-use changes, the density of impacting activities, and the
- 9 extent to which these activities (facilities or projects) employ mitigation measures to reduce such
- 10 impacts. The cumulative impacts from general trends and activities would range from minimal
- 11 (e.g., minor ground-disturbing activities associated with localized development in the area, see
- 12 NRC 2011d) to noticeable (e.g., sufficient development to noticeably disturb soil disturbance
- near the storage facility, see NRC 2012a).

# 6.4.6.2 Potential Cumulative Impacts from Other NRC-Regulated or Spent Fuel-Related Activities

- 16 Cumulative impacts on geologic resources and soils could result from other NRC-regulated or
- 17 spent fuel-related activities, such as decommissioning of the reactor power block (including the
- 18 spent fuel pool), ISFSI, and DTS.

14

15

- 19 Activities associated with decommissioning of the reactor that have a potential to affect soils
- 20 include (1) addition and expansion of staging and laydown areas for equipment and
- 21 (2) construction of temporary buildings, roads, and parking areas. In the Decommissioning
- 22 GEIS for power reactors (including spent fuel pools) (NRC 2002), the NRC determined that
- 23 impacts on the soils from these activities would be temporary and would not be detectable or
- 24 destabilizing. For example, in the case of most reactor sites, sufficient previously disturbed
- areas are available for staging, laydown, and construction sites. Therefore, in the
- 26 Decommissioning GEIS, it was not anticipated that additional land would need to be disturbed,
- thereby reducing the potential for increased soils impacts (NRC 2002). In addition,
- 28 implementing best management practices (BMPs) would reduce soil erosion and compaction.
- 29 These practices include, but are not limited to, minimizing the amount of disturbed land,
- 30 stockpiling topsoil on laydown areas prior to use, mulching and seeding in disturbed areas,
- 31 covering loose materials with geotextiles, using silt fences to reduce sediment loading to surface
- 32 water, and installing proper culvert outlets to direct flows in streams or drainages. Given that
- 33 the impacts from decommissioning reactors and spent fuel pools would be similar to that
- 34 described in the Decommissioning GEIS for reactors, impacts on onsite soils during
- decommissioning of reactors and spent fuel pools are expected to be SMALL.
- 36 Activities associated with decommissioning of ISFSIs that could affect geology and soils include
- 37 (1) construction of roads and parking areas used during the demolition of the storage pads,

Draft NUREG-2157 6-24 September 2013

### **Cumulative Impacts**

- 1 casks, and support facilities and (2) removing any contaminated soils identified (from both
- 2 radiological and nonradiological inadvertent spills during the final radiological site survey under
- 3 10 CFR Part 20, Subpart E, "Radiological Criteria for License Termination." In most cases,
- 4 impacts associated with decommissioning of ISFSIs would be similar to or less than those
- 5 impacts associated with construction of ISFSIs. After decommissioning activities are complete,
- 6 the area previously occupied by the ISFSIs would typically be covered with topsoil, contoured,
- 7 and replanted with native vegetation (NRC 2005c). For example, the NRC assumed that the
- 8 types and magnitude of impacts from decommissioning an ISFSI would be similar to that
- 9 described in the Calvert Cliffs ISFSI License Renewal EA (NRC 2012c) because the facility is a
- 10 typical size expected for an ISFSI and the analysis assumed typical decommissioning practices.
- 11 Specifically, impacts on soils are related to the temporary disturbance of soil horizons as the
- 12 ISFSI foundation is removed, and leveling and regrading of the ISFSI area following
- decommissioning (NRC 2012b). The NRC expects that subsurface geology would not be
- 14 impacted by ISFSI decommissioning because decommissioning activities typically do not extend
- to a depth that affects the geology (NRC 2002). Because the impacts from decommissioning
- 16 at-reactor and away-from-reactors ISFSIs would be similar to that described in site-specific
- 17 ISFSI EAs and EISs, impacts on geology and soils during decommissioning are expected to be
- 18 SMALL.

#### 19 **6.4.6.3 Conclusion**

- 20 Cumulative impacts on geologic resources and soils include the incremental effects from
- 21 continued storage when added to the aggregate effects of other past, present, and reasonably
- foreseeable future actions. As described in Sections 4.6 and 5.6, the incremental impacts from
- 23 continued storage on geologic resources and soils is SMALL for all scenarios at both at-reactor
- and away-from-reactor storage facilities. In addition, past, present, and reasonably foreseeable
- 25 activities take place in the geographic area of interest that could contribute to cumulative effects
- to geology and soils. The cumulative impacts on geology and soils from continued storage
- when added to other past, present, and reasonably foreseeable Federal and non-federal
- 28 activities, such as power plant construction or urbanization, would range from SMALL to
- 29 MODERATE. A SMALL impact would occur if no other actions occur that had overlapping,
- 30 noticeable effects on geological resources. A MODERATE impact would occur if other Federal
- or non-federal actions, such as construction of new energy facilities, had overlapping impacts
- 32 with the continued storage of waste that noticeably alter soil and geological resources. At
- 33 storage facilities where the cumulative impacts would be MODERATE as a result of other
- 34 Federal and non-federal activities, the NRC determined that the cumulative impacts would likely
- 35 remain MODERATE whether or not continued storage occurred because the incremental
- 36 impacts from continued storage would be minor, especially in comparison to other trends, such
- 37 as widespread urbanization.

### **Cumulative Impacts**

### 6.4.7 Surface-Water Quality and Use

- 2 This section evaluates the effects of continued storage on surface-water resources when added
  - to the aggregate effects of other past, present, and reasonably foreseeable future actions. As

3 4

**Cumulative Impacts** 

- described in Sections 4.7 and 5.7, the incremental impacts from continued storage on surface-
- 2 water resources is SMALL for all timeframes at at-reactor and away-from-reactor storage
- 3 facilities.
- 4 The geographic area considered in the cumulative surface-water resources analysis includes
- 5 the portion of waterbodies (e.g., streams, rivers, ponds, estuaries, and marine waters)
- 6 potentially affected by the at-reactor or away-from-reactor storage facility.

### 7 6.4.7.1 Potential Cumulative Impacts from General Trends and Activities

- 8 Potential cumulative impacts on surface-waterbodies would include conflicts in consumptive
- 9 water use, and changes to flow patterns and chemical compositions in waterbodies receiving
- discharges from the reactor plant or storage facility (e.g., NRC 2011a-f, 2012a, 2013a,b). For
- 11 at-reactor and away-from-reactor storage sites, cumulative impacts could occur because of
- multiple activities that affect the same waterbody (e.g., conflicting water demands to support
- urban, agricultural, commercial, and industrial developments). In addition, climate change can
- 14 affect surface-water resources near at-reactor and away-from-reactor storage sites because of
- 15 runoff from more intense storms, drought, flooding, and sea-level rise (USGCRP 2009). For
- 16 at-reactor storage facilities, additional cumulative impacts on surface-water resources would
- 17 include (1) cumulative impacts due to the various impacts from an individual power plant over
- 18 time (e.g., consumptive water use, altered current patterns at intake and discharge structures,
- 19 altered chemical gradients) and (2) cumulative impacts due to closely sited power plants
- 20 (e.g., consumptive water-use conflicts, additive effects of cooling-tower discharges on water
- 21 temperature, and chemical composition) (NRC 2013a).
- 22 The magnitude of cumulative impacts resulting from all general trends taking place within the
- region in which a storage facility is located would depend on the nature and location of the
- 24 actions relative to important waterbodies, the number and density of actions, and the extent to
- 25 which these actions (i.e., facilities or projects) employ mitigation measures to minimize such
- 26 impacts. The cumulative impacts from general trends and activities would range from minimal
- 27 (e.g., consumptive water use from all water users in the watershed would have minor alterations
- 28 to overall volume of water in the watershed, see NRC 2011d) to noticeable (e.g., the discharge
- and runoff of increased levels of dissolved solids, particularly during low-flow conditions, could
- 30 noticeably alter water quality, see NRC 2011d). In rare situations, the cumulative impacts from
- 31 general trends and activities could be destabilizing (e.g., increased water demand from power
- 32 plants and the effects of climate change, especially under extreme drought conditions, could
- 33 potentially destabilize a river system, see NRC 2011e).

### **Cumulative Impacts**

1

3

4

5

6

7

8

9

10

11

12

13

30

6.4.7.2	Potential Cumulative Impacts from Other NRC-Regulated or Spent Fuel-Related
	Activities

Cumulative impacts on surface-water resources could result from other NRC-regulated or spent fuel-related activities, such as ground-disturbing activities that could occur during shutdown, preparation activities for transportation of waste to a repository, and decommissioning of the reactor, spent fuel pool, and ISFSI. Impacts could result from activities such as removal of shoreline or in-water structures, dredging or filling a stream or bay, runoff, and surface soil erosion. In most cases, such surface-water disturbances and water use for dust abatement would be relatively minor and short-term in duration. Stormwater control measures, which would be required to comply with National Pollutant Discharge Elimination System (NPDES) permits, also would minimize migration of sediments or other contaminants into surface-waterbodies. Dredging or filling of waterbodies would require permits from the U.S. Army Corps of Engineers (USACE), which could require additional mitigation or BMPs to minimize impacts

- on surface-water quality. In addition, other Federal, State, or local permits may require or
- 15 suggest BMPs, and the licensee would likely implement BMPs to minimize erosion and
- sedimentation and control any runoff, spills, or leaks (NRC 2003a, 2005).
- 17 In the Decommissioning GEIS for power reactors (including spent fuel pools), the NRC (2002)
- determined that there would be minimal impact on surface-water resources and concluded that
- 19 decommissioning nuclear power plants would result in SMALL impacts on surface-water
- 20 resources. NRC's EAs for the Calvert Cliffs, Humboldt Bay, and Diablo Canyon ISFSIs, and the
- 21 PFSF ISFSI EIS did not identify any significant impacts on surface-water resources during
- decommissioning of an at-reactor, or away-from-reactor ISFSI (NRC 2003b, 2005, 2001a,
- 23 2012c). The NRC assumes that the types and magnitude of impacts from decommissioning an
- 24 ISFSI at other sites would be similar to those described in the Calvert Cliffs, Humboldt Bay, and
- 25 Diablo Canyon EAs and the PFSF EIS due to the limited amount of water required for
- 26 decommissioning and minimal impacts from ground-disturbing activities. Given that the impacts
- 27 from decommissioning reactors, spent fuel pools, and ISFSIs would be similar to those
- 28 described in the Decommissioning GEIS for reactors and site-specific ISFSI EAs and EIS,
- 29 impacts on surface-water resources from decommissioning are not expected to be noticeable.

#### 6.4.7.3 Conclusion

- 31 Cumulative impacts on surface-water resources include the incremental effects from continued
- 32 storage when added to the aggregate effects of other past, present, and reasonably foreseeable
- 33 future actions. As described in Sections 4.7 and 5.7, the incremental impacts from continued
- 34 storage on surface-water resources is SMALL for all timeframes at at-reactor and away-from-
- 35 reactor storage facilities. In addition, past, present, and reasonably foreseeable activities take
- 36 place in the geographic area of interest that could contribute to cumulative effects on surface-
- 37 water resources. The cumulative impacts from continued storage when added to other past,
- 38 present, and reasonably foreseeable Federal and non-federal activities, such as urbanization,

Draft NUREG-2157 6-28 September 2013

**Cumulative Impacts** 

- 1 energy development, operation of other nearby power plants, or other water uses, would be
- 2 SMALL to LARGE depending on the conditions and activities surrounding the site. A SMALL
- 3 impact would occur if no other actions occur that have overlapping, noticeable effects on
- 4 surface water. A MODERATE impact would occur if other Federal or non-federal actions, such
- 5 as operation of other nearby power plants or future urbanization, had overlapping impacts with
- 6 the continued storage of waste that noticeably altered availability, flow patterns, and quality of
- 7 surface water. A LARGE impact would occur if other Federal or non-federal actions had
- 8 overlapping impacts with the continued storage of waste that destabilized surface-water
- 9 resources by permanently diminishing water quantity and water quality, or adversely altering
- 10 flow patterns in surface-waterbodies. At storage facilities where the cumulative impacts would
- 11 be MODERATE or LARGE from other Federal or non-federal activities, the NRC determined
- 12 that the cumulative impacts would likely remain MODERATE or LARGE whether or not
- 13 continued storage occurred because the incremental impacts from continued storage would be
- minor, especially in comparison to other general trends, such as climate change.

### 15 6.4.8 Groundwater Quality and Use

- 16 This section evaluates the effects of continued storage on groundwater when added to the
- 17 aggregate effects of other past, present, and reasonably foreseeable future actions. As
- 18 described in Sections 4.8 and 5.8, the incremental impacts from continued storage on
- 19 groundwater resources is SMALL for all timeframes at both at-reactor and away-from-reactor
- 20 storage facilities.

24

- 21 The geographic area considered in the cumulative groundwater resources analysis includes the
- 22 portion of the uppermost aquifer and offsite public groundwater wells potentially affected by the
- 23 at-reactor or away-from-reactor storage facility.

#### 6.4.8.1 Potential Cumulative Impacts from General Trends and Activities

- 25 For at-reactor storage facilities, two types of cumulative impacts on groundwater include:
- 26 (1) consumptive water use at an individual power plant over time (e.g., groundwater use for the
- 27 power plant's potable and reactor water makeup needs) and (2) groundwater quality
- 28 degradation beneath the individual power plant due to spills and leaks (NRC 2013a). For both
- 29 at-reactor and away-from-reactor storage facilities, cumulative impacts on groundwater could
- 30 occur from groundwater demands associated with current and planned urban, commercial, and
- 31 agricultural developments outside the storage facility site, and groundwater quality degradation
- 32 at the site due to past and present offsite activities. In addition, climate change and alterations
- 33 in surface topography and watershed use due to new developments can affect groundwater
- 34 levels and water levels in nearby surface-waterbodies (e.g., lakes and rivers). These
- 35 modifications could lead to changes in groundwater flow rates and reversal in groundwater flow
- 36 directions at or near the site. For example, groundwater withdrawals at coastal sites could lead
- 37 to saltwater intrusion. Moreover, intense use of groundwater outside the site for residential,

#### **Cumulative Impacts**

- 1 industrial, or agricultural uses may cause land subsidence with temporary or permanent
- 2 changes in local or regional groundwater hydrology.
- 3 The magnitude of cumulative impacts resulting from all actions taking place within the affected
- 4 groundwater beneath and surrounding the storage facility would depend on the number of
- 5 actions (facilities or projects) that draw water from the aguifer, the overall demand on the
- 6 aquifer, the hydrogeologic characteristics of the aquifer, and whether facilities follow BMPs to
- 7 protect groundwater resources from degradation and overpumping. The cumulative impacts
- 8 from general trends and activities would range from minimal (e.g., past and ongoing onsite and
- 9 offsite activities do not cause noticeable impacts on the quality and quantity of groundwater
- resources, see NRC 2005d) to noticeable (e.g., past and ongoing onsite and offsite activities do
- 11 not destabilize, but noticeably alter the quality or quantity of groundwater resources, see NRC
- 12 2011g). In rare situations, the cumulative impacts from general trends and activities could be
- destabilizing (e.g., groundwater beneath the site and adjacent areas has been adversely
- 14 affected and noticeably destabilized by past and ongoing onsite and offsite activities, see NRC
- 15 2012d).

16

17

# 6.4.8.2 Potential Cumulative Impacts from Other NRC-Regulated or Spent Fuel-Related Activities

- 18 Cumulative impacts on groundwater resources could result from other NRC-regulated or spent
- 19 fuel-related activities, such as ground-disturbing activities that could occur during shut down
- 20 activities; preparation activities for transportation of waste to a repository; as well as during
- 21 decommissioning of the reactor, spent fuel pool, and ISFSI. Direct impacts could result from
- activities such as removal of shoreline, active dredging, or filling of a stream or bay. Indirect
- 23 impacts may result from effects such as downward infiltration or seepage of contaminated
- 24 surface water, oil, or other fluids from disturbed ground surface or streams into underlying
- 25 groundwater; or from inadvertent changes in horizontal hydraulic gradients from the site to the
- 26 nearest surface waterbody. These types of impacts could alter groundwater quality and flow
- 27 rates, reverse groundwater flow directions, and induce saltwater intrusion at sites near the
- 28 ocean. In most cases, however, groundwater disturbances would result in relatively minor
- 29 impacts (NRC 2002). Water demand for power plant operational cooling would decrease during
- 30 final power reactor shutdown activities and decommissioning. NPDES permitting for surface
- 31 discharges would minimize potential indirect contamination of underlying groundwater systems.
- 32 Dredging or filling of waterbodies would require permits from the USACE, which could require
- 33 additional mitigation or BMPs to minimize inadvertent changes in site hydrogeology and the
- 34 potential for seawater intrusion at a site near the ocean.
- 35 In the Decommissioning GEIS for nuclear power reactors (including spent fuel pools), the NRC
- 36 (2002) determined that there would be minimal impact on groundwater use and quality and
- 37 concluded that decommissioning nuclear power plants would result in SMALL impacts on
- 38 groundwater. NRC's EAs and EISs for the Calvert Cliffs, Humboldt Bay, and Diablo Canyon

Draft NUREG-2157 6-30 September 2013

**Cumulative Impacts** 

- 1 ISFSIs, and the PFSF ISFSI EIS did not identify any significant impacts on groundwater
- 2 resources during decommissioning of an at-reactor, or away-from-reactor ISFSI (NRC 2001a,
- 3 2003a, 2005c, 2012c). The NRC assumes that the types and magnitude of impacts from
- 4 decommissioning an ISFSI at other sites would be similar to those described in the Calvert
- 5 Cliffs, Humboldt Bay, and Diablo Canyon EAs and the PFSF EIS because a similar amount of
- 6 water use is expected. Given that the impacts from decommissioning reactors, spent fuel pools,
- 7 and ISFSIs would be similar to those described in the Decommissioning GEIS for reactors and
- 8 site-specific ISFSI EAs and EIS, impacts on groundwater from decommissioning are expected
- 9 to be SMALL.

10

#### 6.4.8.3 Conclusion

- 11 Cumulative impacts on groundwater resources include the incremental effects from continued
- 12 storage when added to the aggregate effects of other past, present, and reasonably foreseeable
- 13 future actions. As described in Sections 4.8 and 5.8, the incremental impacts from continued
- 14 storage on groundwater resources is SMALL for all timeframes at both at-reactor and away-
- 15 from-reactor storage facilities. In addition, past, present, and reasonably foreseeable activities
- 16 take place in the geographic area of interest that could contribute to cumulative effects to
- 17 groundwater. The cumulative impacts from continued storage when added to other past,
- present, and reasonably foreseeable Federal and non-federal activities; such as urbanization,
- 19 energy development, landfills, agricultural, industrial, or other water users; range from SMALL to
- 20 LARGE depending on the conditions and activities surrounding the site. A SMALL impact would
- 21 occur if continued storage and no other actions occur that have overlapping, noticeable effects
- 22 on groundwater. A MODERATE impact would occur if other Federal or non-federal actions,
- 23 such as operation of other nearby power plants or future urbanization, had overlapping impacts
- 24 with the continued storage of waste that noticeably altered groundwater quality and/or with the
- continued withdrawals of groundwater that may adversely impact site groundwater hydrology.
- 26 A LARGE impact would occur if elevated radionuclide concentrations in groundwater from past
- 27 and ongoing onsite and offsite activities or significant changes in groundwater hydrology at or
- 28 near the site (e.g., altered hydraulic interactions between underlying shallow and confined
- 29 aquifers; groundwater flow reversal, which may lead to saltwater intrusion at a site near the
- 30 ocean) occur that would destabilize quality and quantity of groundwater resources. At storage
- 31 facilities where the cumulative impacts would be MODERATE or LARGE from other Federal or
- 32 non-federal activities, the NRC determined that the cumulative impacts would likely remain
- 33 MODERATE or LARGE whether or not continued storage occurred because the incremental
- 34 impacts from continued storage would be minor, especially in comparison to other general
- 35 trends, such as climate change.

#### 36 **6.4.9 Terrestrial Resources**

- 37 This section evaluates the effects of continued storage on terrestrial resources, including
- 38 terrestrial special status species and habitats, when added to the aggregate effects of other

#### **Cumulative Impacts**

- 1 past, present, and reasonably foreseeable future actions. As described in Section 4.9, the
- 2 incremental impacts from continued storage on terrestrial resources is SMALL for at-reactor
- 3 storage facilities during all timeframes. As described in Section 5.9, the incremental impacts at
- 4 away-from-reactor storage facilities during the short-term timeframe would be SMALL to
- 5 MODERATE, depending on whether construction activities noticeably alter suitable habitat for
- 6 local terrestrial species. During the long-term and indefinite storage timeframes, the impacts at
- 7 away-from-reactor storage facilities would be SMALL.
- 8 The geographic area considered includes terrestrial habitats on or adjacent to the at-reactor or
- 9 away-from-reactor storage facility site affected by continued storage as well as other terrestrial
- 10 habitats in the surrounding landscape closely interconnected by movement or migration of
- 11 species. In addition, terrestrial ecology evaluations focus on the habitats and species, both
- 12 plants and animals, within an ecosystem.

### 6.4.9.1 Potential Cumulative Impacts from General Trends and Activities

- 14 Cumulative impacts on terrestrial habitats and wildlife may occur because of habitat loss and
- 15 degradation, disturbance and displacement, injury and mortality, and obstruction of movement
- 16 (e.g., NRC 2011a-f, 2012a, 2013a,b). Factors that could influence impacts on terrestrial
- 17 resources include exposure to elevated noise levels and contaminants, altered surface-water
- 18 and groundwater quality and flow patterns, and hazards associated with direct contact with
- 19 physical structures (e.g., bird collisions with buildings and other structures). Adverse impacts
- 20 typically result from activities (e.g., construction) associated with urbanization, industrial and
- 21 commercial development, agricultural development, transportation development, water projects,
- 22 and regional tourism and recreation. Migratory and mobile species may be affected by activities
- 23 carried out in locations remote from the storage facility site. Vegetative communities (including
- 24 floodplain and wetland communities) also may be affected by activities (e.g., clearing and
- 25 grading) associated with these actions, thus creating conditions favorable for invasive species to
- 26 establish in the area.

- 27 Climate change may add to the cumulative impact on terrestrial species and habitats (e.g., NRC
- 28 2011a-f, 2012a, 2013a,b). Climate models project that there will tend to be less rainfall in some
- 29 areas in the United States and that the precipitation could possibly alter the character of
- 30 terrestrial habitats (GCRP 2009). This could further stress terrestrial resources affected by the
- 31 activities described above. For example, reduced precipitation could contribute to drawdowns in
- 32 some cooling-water sources and contribute to impacts on shoreline habitats of those systems.
- 33 Certain areas might experience increased, instead of decreased, precipitation. In these areas,
- 34 increased precipitation and sea-level rise could inundate low-lying areas at coastal facilities
- 35 (e.g., NRC 2011d). Storm frequency and intensity also could increase, and temperatures could
- 36 vary. The position of ecoregions can be expected to shift in response to these changes, and
- 37 terrestrial ecosystems can be expected to experience gradual transitions that will stress species
- and habitats (GCRP 2009). Similarly, species ranges may shift in accordance with the changing

**Cumulative Impacts** 

- 1 environmental conditions and habitats (GCRP 2009). During continued storage, a shift in
- 2 species ranges could result in a storage facility affecting certain species that were not present
- 3 prior to continued operation. If the species is protected under the Endangered Species Act of
- 4 1973, as amended (ESA), the NRC would be required to initiate a ESA Section 7 consultation
- 5 with the U.S. Fish and Wildlife Service (FWS) or National Marine Fisheries Service (NMFS). As
- 6 described in Section 4.11, the NRC would evaluate any potential impacts on those species and
- 7 FWS or the National Marine Fisheries Service (NMFS) may require mitigation to minimize
- 8 impacts on those species.

17

18

- 9 The magnitude of cumulative impacts resulting from all general trends taking place within the
- 10 region in which a storage facility is located would depend on the nature and location of the
- 11 actions relative to important terrestrial resources, the number (and density) of actions, and the
- 12 extent to which these actions (facilities or projects) employ mitigation measures to minimize
- 13 such impacts. The cumulative impacts from general trends and activities would range from
- minimal (e.g., temporary and minor changes to terrestrial habitat from limited development in
- the area, see NRC 2011b) to noticeable (e.g., noticeable wetland loss and fragmentation of
- wetland and upland forest habitats, see NRC 2012a).

# 6.4.9.2 Potential Cumulative Impacts from Other NRC-Regulated or Spent Fuel-Related Activities

- 19 Cumulative impacts on terrestrial resources could result from other NRC-regulated or spent fuel-
- 20 related activities, such as ground-disturbing activities that could occur during shutdown
- 21 activities; preparation activities to transportation waste to a repository; and decommissioning of
- the reactor, spent fuel pool, and ISFSI. For example, incremental impacts could result from
- 23 shoreline activities (dredging or filling of wetlands), operation of the cooling system on shoreline
- 24 vegetation (water withdrawal and discharge water temperature increases), and habitat
- 25 disturbance and fragmentation from development or removal of infrastructure and power
- transmission-line and cooling-water pipeline rights-of-ways to support future projects.
- 27 Incremental impacts from continued storage may result from effects such as runoff because of
- 28 ground-disturbing activities and surface erosion. To help protect terrestrial habitats, stormwater
- 29 control measures, which would be required to comply with NPDES permitting, would minimize
- 30 erosion and the flow of disturbed soils or other contaminants into terrestrial habitats. Some
- 31 activities would require permits from the USACE, which would require mitigation for impacts on
- 32 jurisdictional wetlands. Consultation with the FWS and other Federal, State, or local groups
- could result in the identification of additional mitigation or BMPs to minimize impacts on
- 34 terrestrial resources from noise, dust, migratory bird collisions with crane booms or other
- construction equipment, and habitat alteration from introduction of invasive plant species. In
- 36 most cases, terrestrial disturbances would result in relatively minor, short-term impacts (e.g.,
- 37 NRC 2006, 2011e).

#### **Cumulative Impacts**

- 1 In the Decommissioning GEIS for power reactors (including spent fuel pools), NRC (2002)
- 2 determined that terrestrial resources resulting from activities occurring within the facility's
- 3 operational areas would be SMALL. The NRC's EAs for the Calvert Cliffs (NRC 2012c),
- 4 Humboldt Bay (NRC 2005c), and Diablo Canyon ISFSIs (NRC 2003a), and the PFSF ISFSI EIS
- 5 (NRC 2001a) did not identify any significant impacts on terrestrial resources during
- 6 decommissioning of an at-reactor or away-from-reactor ISFSI. The NRC assumes that the
- 7 types and magnitude of impacts from decommissioning an ISFSI at other sites would be similar
- 8 to that described in the Calvert Cliffs, Humboldt Bay, and Diablo Canyon EAs and the PFSF EIS
- 9 because of the limited size and minimal impacts from ground-disturbing activities. Therefore,
- 10 impacts from decommissioning would likely result in relatively short-term impacts and, most of
- 11 the time, within previously disturbed areas. Given that the impacts from decommissioning
- 12 reactors, spent fuel pools, and ISFSIs would be similar to impacts described in the
- 13 Decommissioning GEIS for reactors and site-specific ISFSI EAs and EIS, impacts on terrestrial
- 14 resources from decommissioning is expected to be minimal.

#### 6.4.9.3 Conclusion

- 16 Cumulative impacts on terrestrial resources include the incremental effects from continued
- 17 storage when added to the aggregate effects of other past, present, and reasonably foreseeable
- 18 future actions. As described in Section 4.9, the incremental impacts from continued storage on
- 19 terrestrial resources is SMALL for at-reactor storage facilities during all timeframes. As
- 20 described in Section 5.9, the incremental impacts at away-from-reactor storage facilities during
- 21 the short-term timeframe would be SMALL to MODERATE, depending on whether construction
- 22 activities noticeably alter suitable habitat for local terrestrial species. During the long-term and
- 23 indefinite storage timeframes, the impacts at away-from-reactor storage facilities would be
- 24 SMALL. In addition, past, present, and reasonably foreseeable activities that take place in the
- 25 geographic area of interest could contribute to cumulative effects to terrestrial resources. The
- cumulative impacts from continued storage when added to other past, present, and reasonably
- 27 foreseeable Federal and non-federal activities, such as urbanization and energy development.
- 28 range from SMALL to MODERATE depending on the conditions and activities surrounding the
- 29 site. At sites where continued storage has minimal impacts on terrestrial resources and no
- 30 other actions occur that have overlapping, noticeable effects on terrestrial resources, the
- 31 cumulative impacts can be expected to be SMALL. At sites where construction of an away-
- 32 from-reactor storage facility has noticeably altered terrestrial resources, or other actions have
- 33 overlapping, noticeable effects on terrestrial resources, the cumulative impacts can be expected
- to be MODERATE. For example, in more urbanized areas where certain habitats are limited,
- 35 MODERATE cumulative impacts may be possible if other Federal or non-federal actions, such
- 36 as operation of other nearby power plants or future urbanization, had overlapping impacts with
- 37 the continued storage of waste that noticeably altered terrestrial resources. For at-reactor
- 38 storage facilities where the cumulative impacts would be MODERATE from other Federal or
- 39 non-federal activities, the NRC determined that the cumulative impacts would likely remain

**Cumulative Impacts** 

- 1 MODERATE whether or not continued storage occurred because the incremental impacts from
- 2 an at-reactor continued storage facility would be minor, especially in comparison to other
- 3 general trends, such as climate change or urbanization.

### 4 6.4.10 Aquatic Ecology

- 5 This section evaluates the effects of continued storage on aquatic resources, including aquatic
- 6 special status species, when added to the aggregate effects of other past, present, and
- 7 reasonably foreseeable future actions. As described in Sections 4.10 and 5.10, the incremental
- 8 impacts from continued storage on aquatic resources is SMALL for all timeframes at both
- 9 at-reactor and away-from-reactor storage facilities.
- 10 The geographic area considered in this analysis includes affected aquatic habitats on or
- 11 adjacent to the at-reactor or away-from-reactor storage facility site as well as other aquatic
- 12 habitats in the surrounding landscape closely interconnected by movement or migration of
- 13 species using affected habitats. Depending on the site, this could include the potentially
- 14 affected portion of streams, rivers, ponds, lakes, estuaries, or nearshore habitats of marine
- 15 waters.

### 16 6.4.10.1 Potential Cumulative Impacts from General Trends and Activities

- 17 Cumulative impacts on aquatic habitats and species can include (1) loss and degradation of
- habitat; (2) species disturbance, displacement, injury, and mortality; (3) obstruction of
- movement; and (4) introduction and spread of invasive species (e.g., NRC 2011a-f, 2012a,
- 20 2013a,b). These impacts result from many general trends identified in Table 6-1, such as
- 21 industrial, commercial, agricultural, and transportation development; increased water use and
- 22 discharges to natural waterbodies from power plant operations (including potential replacement
- 23 power); habitat modification associated with urbanization and water development projects;
- 24 commercial and recreational fishing; and regional tourism and recreation. For aquatic resources
- 25 near at-reactor storage facilities, additional cumulative impacts may include impacts from an
- 26 individual power plant over time (e.g., entrainment, impingement, thermal discharges, and
- 27 chemical discharges from the power plant), (2) the cumulative impacts due to closely sited
- 28 power plants (e.g., the additive effects of entrainment, impingement, thermal discharges, and
- 29 chemical discharges from all nearby power plants), and (3) cumulative impacts due to multiple
- 30 general trends that affect the same waterbody at the reactor (e.g., dams, agriculture, urban, and
- 31 industrial development) (NRC 2013a).
- 32 Climate change may add to the cumulative impact on aquatic species and habitats (e.g., NRC
- 33 2011a-f, 2012a, 2013a,b). Changes to aquatic habitats could result from increased runoff,
- 34 increased surface-water temperature, increased storm intensity and frequency, sea-level rise,
- ocean acidification, and other biological stressors (GCRP 2009). The position of ecoregions
- 36 can be expected to shift in response to these changes, and marine ecosystems can be

#### **Cumulative Impacts**

- 1 expected to experience gradual transitions stressing species and habitats. Similarly, species
- 2 ranges may shift in correspondence to the changing environmental conditions and habitats
- 3 (GCRP 2009). During continued storage, a shift in species ranges could result in a storage
- 4 facility affecting certain species that were not present prior to continued operation. If the
- 5 species is protected under the ESA, the NRC would be required to initiate an ESA Section 7
- 6 consultation with the FWS or NMFS. As described in Section 4.11, the NRC would evaluate
- 7 any potential impacts on those species, and the FWS or NMFS may require mitigation to
- 8 minimize impacts on those species.

20

21

- 9 The magnitude of cumulative impacts resulting from all general trends taking place within the
- 10 region in which a storage facility is located would depend on the nature and location of the
- 11 actions relative to important waterbodies, the number (and density) of actions, and the extent to
- which these actions (facilities or projects) employ mitigation measures to minimize such
- impacts. The cumulative impacts from general trends and activities would range from minimal
- 14 (e.g., temporary and minor changes to aquatic habitat from limited development in the area, see
- NRC 2011c) to noticeable (e.g., past power plant operations resulting in a noticeable decline for
- 16 certain fish species, see NRC 2012a). In rare situations, the cumulative impacts from general
- trends and activities could be destabilizing (e.g., if cold-water fish species significantly decline in
- population as a result of simultaneously being subjected to impingement and entrainment,
- intense commercial fishing efforts, and warmer waters from climate change, see NRC 2011h).

# 6.4.10.2 Potential Cumulative Impacts from Other NRC-Regulated or Spent Fuel-Related Activities

- 22 Cumulative impacts on aquatic resources could result from other NRC-regulated or spent fuel-
- related activities, such as shutdown activities; preparing waste for transportation to a repository;
- and decommissioning of the reactor power block (including the spent fuel pool), ISFSIs, and
- 25 DTS. Ground-disturbing activities could include the removal of shoreline or in-water structures,
- 26 or the active dredging, or filling of a stream or bay, which could result in increased runoff and
- 27 surface erosion. In most cases, impacts on aquatic resources would be minor and short-term.
- 28 Aquatic habitats would be protected by stormwater control measures, which would minimize the
- 29 flow of disturbed soils or other contaminants into aquatic features. These measures would be
- 30 required to comply the NPDES permits. Dredging or filling of waterbodies would require permits
- 31 from the USACE, which could require additional mitigation or BMPs to minimize impacts on
- 32 aquatic resources. In addition, other Federal, State, or local permits may require or suggest
- 33 BMPs that the licensee would likely implement to minimize erosion and sedimentation and
- control any runoff, spills, or leaks (e.g., NRC 2003a, 2005c).
- 35 Shutdown activities could alter aquatic habitats as the amount of thermal discharge decreases
- 36 or ceases entirely. For example, some aquatic organisms, such as manatees, congregate and
- overwinter in waters that are warmer than the surrounding water because of thermal discharge
- 38 from the plant. Other organisms, such as sea turtles or fish, could experience cold shock

Draft NUREG-2157 6-36 September 2013

**Cumulative Impacts** 

- 1 because of the change in temperature. Some of these species are protected under the ESA.
- 2 As described in Section 4.11, if the FWS or NMFS writes a biological opinion for a power plant,
- 3 the NRC would be required to consult with the FWS or NMFS if there was a change in plant
- 4 parameters, such as reduced thermal discharge. Consultation under the ESA would include an
- 5 assessment and potential mitigation factors to offset cold shock or other potential impacts on
- 6 listed species. In addition, operation of the spent fuel pool would reduce this impact because
- 7 some thermal discharge would be expected during spent fuel pool operations, as described in
- 8 Section 4.10.
- 9 In the Decommissioning GEIS for power reactors (including spent fuel pools), the NRC (2002)
- 10 determined that there would be minimal impact on aquatic resources and concluded that
- 11 decommissioning nuclear power plants would result in SMALL impacts on aquatic resources.
- 12 The NRC's EAs for the Calvert Cliffs, Humboldt Bay, and Diablo Canyon ISFSIs, and the PFSF
- 13 ISFSI EIS did not identify any significant impacts on aquatic resources during decommissioning
- of an at-reactor or away-from-reactor ISFSI (NRC 2001a, 2003a, 2005c, 2012c). The NRC
- assumes that the types and magnitude of impacts from decommissioning an ISFSI at other sites
- would be similar to that described in the previous EAs and EIS because of the limited amount of
- 17 water required for decommissioning and minimal impacts from ground-disturbing activities.
- 18 Given that the impacts from decommissioning reactors, spent fuel pools, and ISFSIs would be
- 19 similar to that described in the Decommissioning GEIS for reactors and site-specific ISFSI EAs
- and EISs, impacts on aquatic resources from decommissioning is expected to be minimal.

#### 21 **6.4.10.3** Conclusion

- 22 Cumulative impacts on aquatic resources include the incremental effects from continued
- 23 storage when added to the aggregate effects of other past, present, and reasonably foreseeable
- future actions. As described in Sections 4.7 and 5.7, the incremental impacts from continued
- 25 storage on aquatic resource is SMALL for all timeframes at both at-reactor and away-from-
- 26 reactor storage facilities. In addition, past, present, and reasonably foreseeable activities take
- 27 place in the geographic area of interest that could contribute to cumulative effects on aquatic
- 28 resources. The cumulative impacts from past, present, and reasonably foreseeable Federal
- and non-federal activities; such as urbanization, energy development, or other water users;
- 30 would range from SMALL to LARGE depending on the conditions and activities surrounding the
- 31 site. At sites where the surrounding development has been limited and no other actions occur
- 32 that have overlapping, noticeable effects on aquatic resources, the cumulative impacts can be
- 33 expected to be SMALL. MODERATE cumulative impacts could occur if other Federal or non-
- 34 federal actions, such as operation of other nearby power plants or future urbanization, had
- 35 overlapping impacts with the continued storage of waste that noticeably altered aquatic
- 36 resources. LARGE impacts are not as likely but could occur under exceptional circumstances
- 37 such as if other Federal or non-federal actions, such as intense fishing pressure or changes in
- 38 aquatic habitats from climate change, had overlapping impacts with the continued storage of

#### **Cumulative Impacts**

- 1 waste that destabilized aquatic resources. At storage facilities where the cumulative impacts
- 2 would be MODERATE or LARGE from other Federal or non-federal activities, the NRC
- 3 determined that the cumulative impacts would likely remain MODERATE or LARGE whether or
- 4 not continued storage occurred because the incremental impacts from continued storage would
- 5 be minor, especially in comparison to other general trends, such as climate change or fishing.

### 6 6.4.11 Historic and Cultural Resources

- 7 This section evaluates the effects of continued storage on historic and cultural resources when
- 8 added to the aggregate effects of other past, present, and reasonably foreseeable future
- 9 actions. As described in Sections 4.12 and 5.12, the incremental impacts from continued
- 10 storage on historic and cultural resources would be SMALL (no impacts on historic and cultural
- 11 resources) during short-term storage for at-reactor ISFSIs. During short-term for away-from
- 12 reactor ISFSIs and during long-term and indefinite storage timeframes at away-from-reactor and
- 13 at-reactor ISFSIs, the impacts could range from SMALL, MODERATE, or LARGE (impacts
- 14 could range from no adverse effects to historic properties/no impacts on historic and cultural
- resources to adverse effects to historic properties/impacts on historic and cultural resources).
- 16 The actual incremental impacts from continued storage depend on site-specific conditions, as
- 17 described in Sections 4.12 and 5.12.
- 18 The geographic area considered in the cumulative historic and cultural resources analysis
- includes the area of potential effect that may be affected by land-disturbing or other operational
- 20 activities associated with continued storage of spent fuel, including the viewshed. This
- 21 determination is made irrespective of land ownership or control. Cumulative impacts on historic
- 22 and cultural resources relate to the damage or destruction of these resources (i.e.,
- archaeological sites, historic structures, and traditional cultural properties, or their context).
- 24 Adverse effects to historic properties or historic and cultural resources (e.g., archaeological sites
- or historic structures) would occur if these resources in the area of potential effect are physically
- 26 removed or disturbed. In this regard, potential cumulative impacts for this resource area are
- 27 localized and limited to the area of physical disturbance. Adverse visual effects could occur if
- an undertaking results in the introduction of significant visual intrusions within the viewshed.
- 29 Historic and cultural resources are nonrenewable resources that are affected by natural and
- 30 man-made actions. Once these resources are removed or destroyed, they cannot be restored,
- 31 rebuilt, or repaired; therefore, the impact of destruction of historic and cultural resources is a
- 32 cumulative impact.

33

### 6.4.11.1 Potential Cumulative Impacts from General Trends and Activities

- 34 Cumulative impacts on historic and cultural resources typically result from ground-disturbing
- 35 activities (e.g., earthmoving, blasting, grading, and excavation) within the area of potential effect
- and are site-specific. Impacts could occur from activities associated with new energy projects
- 37 (e.g., replacement power facilities) or; potential industrial, commercial, agricultural, and

**Cumulative Impacts** 

- transportation if development occurs within the area of potential effect (NRC 2013). For
- 2 example, if a new energy project is co-located with the existing at-reactor or away-from-reactor
- 3 ISFSI, there could be adverse impacts on historic properties or historic and cultural resources
- 4 associated with the construction and operation of the new facility. Such activities may directly
- 5 damage or destroy cultural artifacts or increase the potential for their exposure by accelerating
- 6 erosion, leaving them vulnerable to theft and vandalism.
- 7 The magnitude of cumulative impacts resulting from general trends taking place within and
- 8 surrounding the area of potential effect would depend on the nature and location of the actions
- 9 (facilities or projects), what resources are present, the extent of land disturbance, whether
- 10 cultural resource surveys are conducted, and the extent to which these actions employ
- 11 mitigation measures. Additionally, only Federal undertakings require compliance with the
- 12 National Historic Preservation Act (NHPA) Section 106 procedural requirements. However,
- some States have similar Section 106 procedural or environmental review requirements.
- 14 Cumulative impacts would range from minimal (e.g., no impacts on historic and cultural
- resources/no historic properties affected, see NRC 2011h) to noticeable (e.g., construction and
- operation of a new coal-fired power plant or new transmission lines would result in a noticeable
- impact on historic and cultural resources/adverse effects to historic properties, see NRC 2011c),
- 18 to destabilizing (e.g., impacts on historic and cultural resources/adverse effects to three National
- 19 Register listed/eligible historic properties including two historic buildings/structures—Baltimore &
- 20 Drum Point Railroad [CT-1259]—and Camp Conoy [CT-1312] and one archaeological site
- 21 [18CV474] that may be the remnants of a residence associated with the lives of slaves and/or
- tenants, sharecroppers, or freed African Americans, see NRC 2011d).

# 6.4.11.2 Potential Cumulative Impacts from Other NRC-Regulated or Spent Fuel-Related Activities

- 25 Cumulative impacts on historic and cultural resources could result from other NRC-regulated or
- spent fuel-related activities, such as decommissioning of the reactor power block (including the
- 27 spent fuel pool), ISFSI, and DTS.

23

- 28 The environmental impacts associated with reactor decommissioning were assessed in the
- 29 Decommissioning GEIS (NRC 2002). Activities associated with decommissioning of the reactor
- 30 power block (including the spent fuel pool) that could affect historic and cultural resources
- 31 include (1) addition and expansion of staging and laydown areas for equipment, (2) construction
- of temporary buildings and parking areas, (3) stabilization, (4) decontamination and
- dismantlement, and (5) removal of large reactor components (NRC 2002, 2013a). These
- 34 activities could affect cultural resources primarily via land disturbance, which could damage or
- 35 destroy the resource, or alter the contextual setting of historic and cultural resources (NRC
- 36 2002). Decommissioning activities conducted within the operational areas (i.e., the power
- 37 block) are not expected to affect historic and cultural resources because much of the land within
- 38 and immediately surrounding the power block was extensively disturbed during initial nuclear

#### **Cumulative Impacts**

- 1 power plant construction. Therefore, if ground-disturbing activities are limited to operational
- 2 areas, impacts on historic and cultural resources would be SMALL (NRC 2002). Should
- 3 ground-disturbing activities occur outside of power block, some impacts could be noticeable or
- 4 destabilizing; there could be adverse effects to historic properties and impacts on other historic
- 5 and cultural resources (NRC 2002). Prior to ground-disturbing activities commencing in areas
- 6 outside the power block area, cultural resource surveys should be conducted to identify and
- 7 protect any historic properties and other historic and cultural resources (i.e., adherence to
- 8 management plans and procedures).
- 9 Activities associated with decommissioning of ISFSIs include dismantling and removing the
- 10 concrete storage casks, concrete pads, and support facilities, including the DTS, and removing
- any contaminated soils identified during the final radiological site survey. A review of NRC EAs
- and EISs for specifically licensed at-reactor and away-from-reactor ISFSIs did not identify any
- 13 significant impacts on historic and cultural resources during decommissioning (e.g., NRC 2001a,
- 14 2003a, 2005a-c, 2009, 2012c). However, prior to decommissioning activities commencing, a
- 15 final decommissioning plan must be submitted to the NRC for review and approval in
- accordance with 10 CFR 72.54(g)(1)–(6), 72.54(d), and 72.54(i). NRC authorization of a final
- 17 decommissioning plan would constitute a Federal action under NEPA and would be an
- 18 undertaking under the NHPA. The site-specific environmental review and compliance with the
- 19 NHPA process could identify historic properties, adverse effects and potentially resolve adverse
- 20 effects to historic properties and impacts on other historic and cultural resources. After
- 21 decommissioning is completed, the area previously occupied by the at-reactor or away-from-
- 22 reactor ISFSI would typically be covered with topsoil, contoured, and replanted with native
- 23 vegetation (NRC 2005a). Should ground-disturbing activities occur outside of ISFSI footprint,
- 24 some impacts could be noticeable or destabilizing. The magnitude of impact largely depends
- on what resources are present, the extent of proposed land disturbance, if the area has been
- 26 previously surveyed, and if the licensee has management plans and procedures that are
- 27 protective of historic and cultural resources.

#### 28 **6.4.11.3 Conclusion**

- 29 Cumulative impacts on historic and cultural resources include the incremental effects from
- 30 continued storage when added to the aggregate effects of other past, present, and reasonably
- 31 foreseeable future actions. As described in Sections 4.12 and 5.12, the incremental impacts
- 32 from continued storage on historic and cultural resources would be SMALL (no impacts on
- 33 historic and cultural resources) for the short-term timeframe for an at-reactor ISFSI. During the
- 34 short-term for away-from-reactor ISFSIs and during long-term and indefinite storage timeframes
- at away-from-reactor and at-reactor ISFSIs, the impacts could range from SMALL, MODERATE,
- or LARGE (impacts could range from no adverse effects on historic properties/no impacts on
- 37 historic and cultural resources to adverse effects on historic properties/impacts on historic and
- 38 cultural resources) depending on site-specific factors. In addition, past, present, and reasonably

### **Cumulative Impacts**

- 1 foreseeable activities take place in the area of potential effect that could also contribute to
- 2 cumulative effects to historic and cultural resources. The cumulative impacts on historic and
- 3 cultural resources from continued storage when added to other past, present, and reasonably
- 4 foreseeable Federal and non-federal activities are SMALL, MODERATE, or LARGE (impacts
- 5 could range from no adverse effects on historic properties/no impacts on historic and cultural
- 6 resources to adverse effects on historic properties/impacts on historic and cultural resources)
- 7 depending on site-specific factors, which could include resources that are present, the extent of
- 8 proposed land disturbance, previous surveys, and management plans and procedures that are
- 9 protective of historic and cultural resources. The effect of the actions would be a SMALL impact
- 10 (no impacts on historic and cultural resources or no adverse impact on historic properties) at
- 11 sites where continued storage and no other actions occur that have overlapping, noticeable
- 12 effects on historic and cultural resources within the area of potential effect. MODERATE to
- 13 LARGE impacts (impacts on historic and cultural resources or adverse impacts on historic
- 14 properties) could occur at sites where NRC, or other Federal or non-federal actions (such as
- 15 new energy projects and other forms of potential development within and surrounding the area
- of potential effect), have overlapping impacts with the continued storage of waste that noticeably
- 17 affect or destabilize historic and cultural resources.

### 18 **6.4.12 Noise**

- 19 This section evaluates the effects of continued storage on noise when added to the aggregate
- 20 effects of other past, present, and reasonably foreseeable future actions. As described in
- 21 Sections 4.13 and 5.13, the incremental impacts from continued storage on noise is SMALL
- 22 overall for all timeframes for both at-reactor and away-from-reactor storage facilities.
- 23 The geographic area considered in the cumulative noise analysis extends in a radius of about
- 7.8 km (4.8 mi) from the noise sources originating from an at-reactor or away-from-reactor
- 25 storage facility site. At a distance of about 3.9 km (2.4 mi) from a noise source, most sound
- 26 levels would be reduced to less than the 55-dB(A) EPA-recommended threshold for protection
- 27 against outdoor activity interference and annoyance. A receptor, which can be affected by
- 28 noise sources from the at-reactor and away-from-reactor ISFSIs up to about 3.9 km (2.4 mi)
- 29 away. Therefore, the NRC considered other noise sources within a 3.9 km (2.4 mi) radius of the
- 30 receptor for potential cumulative effects. This effectively creates a cumulative geographic area
- of interest within a 7.8 km (4.8 mi) radius from the spent fuel noise sources.

#### 32 6.4.12.1 Potential Cumulative Impacts from General Trends and Activities

- 33 Noise levels in the vicinity of a storage facility could be the result of activities (e.g., traffic)
- 34 associated with urban, industrial, and commercial development (including transportation
- development) and water projects (e.g., NRC 2011a-f, 2012a, 2013a,b). The magnitude
- 36 of cumulative impacts resulting from all general trends would depend on the plant's
- 37 proximity to these activities. Because noise impacts cease once an activity stops, the

#### **Cumulative Impacts**

1 noise would need to occur at the same time as continued storage in o	oraer for the
--	---------------

- 2 impacts to be overlapping or cumulative.
- 3 The magnitude of cumulative impacts resulting from all general trends taking place within the
- 4 cumulative geographic area of interest would (1) be dominated by the loudest audible source
- 5 because noise does not add linearly and (2) depend on the sound level generated by the noise
- 6 sources and the proximity of the receptor to the noise sources. The cumulative impacts from
- 7 general trends and activities would range from minimal (e.g., the sound levels generated by the
- 8 noise sources and proximity of these sources to receptors only produce minor impacts, see
- 9 NRC 2011d), to noticeable (e.g., potential noise levels from cooling-water system pumps
- 10 associated with the operation of co-located nuclear reactor units, see NRC 2011e). The NRC
- also acknowledges that the noise impacts from operation of a fossil-fuel power plant near a
- storage facility could result in noticeable impacts (e.g., delivery of coal and limestone by train,
- 13 see NRC 2011e).

14

15

# 6.4.12.2 Potential Cumulative Impacts from Other NRC-Regulated or Spent Fuel-Related Activities

- 16 Cumulative noise impacts could result from other NRC-regulated or spent fuel-related activities,
- 17 such as (1) decommissioning of the reactor power block (including the spent fuel pool), ISFSI,
- and DTS; (2) loading of casks for transportation to a repository; and (3) long-range
- 19 transportation of spent fuel.
- 20 The primary noise source associated with decommissioning of the power reactor block is the
- 21 use of construction equipment to dismantle and remove buildings and structures. The
- 22 Decommissioning GEIS (NRC 2002) analyzed noise impacts for decommissioning a reactor
- 23 (including the spent fuel pools), and determined that the noise impacts would not be noticeable
- 24 enough to routinely disrupt human activity. However, this analysis was based on the
- 25 implementation of some mitigation measures (e.g., restrictions on when noise producing
- 26 activities could be conducted). Unmitigated impacts, however, could be disruptive to human
- 27 activity. Such mitigation measures may not be required by Federal regulations, but may be
- 28 required by local ordinances. Given that the impacts from decommissioning reactors and spent
- 29 fuel pools considered in this draft GEIS would be similar to that described in the
- 30 Decommissioning GEIS, the impacts on at-reactor facilities during decommissioning are
- 31 expected to be minimal.
- 32 The primary noise source associated with decommissioning of an ISFSI and DTS is the use of
- 33 construction equipment to dismantle and remove concrete storage casks, concrete pads, and
- 34 support facilities. Although ISFSI decommissioning was not addressed in the Decommissioning
- 35 GEIS, it was addressed in the PFSF EIS (NRC 2001a). The PFSF EIS concluded that the
- 36 impacts overall were SMALL. However, the conclusion was based on the fact that the distance
- 37 between the noise source and nearest resident was 3 km (2 mi) and the 95 dB(A) sound levels

Draft NUREG–2157 6-42 September 2013

**Cumulative Impacts** 

- 1 at the source would be reduced to ambient conditions at those distances. In a broader
- 2 application for other locations, the distance between noise source and receptor is important
- 3 when assessing whether the sound levels alter noticeably important attributes of the source.
- 4 The loading of cask for transportation to a repository would have similar noise sources, noise
- 5 levels, and impact magnitude as the receiving of spent fuel at an away-from-reactor facility from
- 6 at-reactor locations as described in Section 5.1.2. Therefore, close to the source, noise levels
- 7 would exceed the 55 dB(A) EPA-recommended level for protection against outdoor activity and
- 8 interference and annoyance. At distances greater than about 3.9 km (2.4 mi), the noise level of
- 9 100 dB(A) at the source would be reduced to below this EPA-recommended protection level.
- 10 Disposal of spent fuel requires long-range transportation from the storage site to a repository.
- 11 The at-reactor storage operation examines the impacts of a facility with a 1,600-MTU capacity,
- whereas the away-from-reactor storage operation examines the impacts of a facility with a
- 13 40,000-MTU capacity. The Yucca Mountain EIS (DOE 2008) assessed the noise impacts at the
- 14 national and state levels for long-range transport of 70,000 MTHM of spent fuel to the
- 15 repository. The Yucca Mountain EIS concluded that the noise impacts would be small at the
- 16 national level in comparison with the impacts of other nationwide transportation activities. At the
- 17 state level, noise could be noticeable in situations where receptors were near transportation
- 18 routes. Because the amount of spent fuel and the associated number of shipments (i.e., the
- 19 frequency at which the source generates noise) considered in the transportation analyses for an
- 20 at-reactor or away-from-reactor storage site is less than that considered in the Yucca Mountain
- 21 analyses, the NRC concludes that the transportation noise impacts for an at-reactor or away-
- 22 from-reactor site would not be greater than the impact magnitude in the Yucca Mountain EIS.

### 23 **6.4.12.3 Conclusion**

- 24 Cumulative noise impacts include the incremental effects from continued storage when added to
- 25 the aggregate effects of other past, present, and reasonably foreseeable future actions. As
- described in Sections 4.13 and 5.13, the incremental impacts from continued storage on noise
- 27 is overall SMALL for all timeframes at both at-reactor and away-from-reactor storage facilities.
- 28 In addition, past, present, and reasonably foreseeable activities take place in the geographic
- area of interest that that could contribute to cumulative effects to noise. The cumulative impacts
- from continued storage when added to other past, present, and reasonably foreseeable Federal
- and non-federal activities, such as activities from industrial and commercial development, are
- and non-reductal delivings, such as delivings from industrial and commercial development, are
- 32 SMALL to MODERATE depending on the noise sources and proximity to receptors. In most
- 33 cases, a SMALL cumulative impact would be expected, and would occur if no other actions had
- 34 overlapping, noticeable effects that altered important attributes of the noise. A MODERATE
- 35 impact could occur if other actions occur that did have overlapping and noticeable impacts that
- altered important noise attributes such as operation of a nearby fossil-fuel-fired power plant. At
- 37 storage facilities where the cumulative impacts would be MODERATE from other Federal or
- 38 non-federal activities, the NRC determined that the cumulative impacts would likely remain

#### **Cumulative Impacts**

- 1 MODERATE whether or not continued storage occurred because the incremental impacts from
- 2 continued storage would be minor, especially in comparison to other general trends, such as
- 3 operation of a fossil-fuel-fired power plant.

#### 4 6.4.13 Aesthetics

- 5 This section evaluates the effects of continued storage on aesthetic resources when added to
- 6 the aggregate effects of other past, present, and reasonably foreseeable future actions. As
- 7 described in Sections 4.14 and 5.14, the incremental impacts from continued storage on
- 8 aesthetics is SMALL for all timeframes for an at-reactor storage facility, and SMALL to
- 9 MODERATE for an away-from-reactor storage facility. The geographic area considered in the
- 10 cumulative aesthetic resources analysis includes the area from which the at-reactor or away-
- 11 from-reactor storage facility is visible.

### 12 6.4.13.1 Potential Cumulative Impacts from General Trends and Activities

- 13 Cumulative impacts on aesthetic resources come from changes to the visual appeal of a tract of
- 14 land. The magnitude of cumulative impacts on aesthetic resources depends on the degree to
- 15 which the facility contrasts adversely with the existing landscape and is a function of the visibility
- of dry storage pads, canisters, and handling facilities from neighborhoods or roads, across
- 17 waterbodies, or from higher topographic elevations. The visibility of at-reactor ISFSIs is
- 18 generally lower than the nuclear power plant because of the lower profile of the storage facility.
- 19 Cumulative impacts also depends in part on the degree of public interest and concern over
- 20 potential changes to the existing scenic quality.
- 21 The continuation of general trends occurring at or near nuclear power plants and storage
- 22 facilities could result in overlapping aesthetic impacts during continued storage. For example,
- the construction and operation of energy and infrastructure projects, such as transmission lines
- and liquefied natural gas terminals, could result in noticeably adverse impacts on the area.
- 25 Also, increased population growth in the surrounding area could lead to an increase in the
- 26 number of viewers, the frequency and duration of views, and in the perceived impact level.
- 27 The magnitude of cumulative impacts resulting from all general trends taking place within the
- 28 region in which a storage facility is located would depend on the number of structures affecting
- 29 the landscape, the degree of contrast, the degree of visibility (which, in turn, depends on the
- 30 distance and angle from which the landscape is viewed), the value of the landscape, the
- 31 number of viewers, the frequency and duration of views, and viewer perception of the impact
- 32 level. The cumulative impacts from general trends and activities would range from minimal
- 33 (e.g., limited development resulted in minor changes within the viewshed, [NRC 2011c]) to
- 34 noticeable (e.g., construction of a new power plant or storage would noticeably alter the scenic
- 35 quality of the area by introducing an industrial presence into a largely undeveloped landscape,
- 36 see NRC 2011a and 2001a).

**Cumulative Impacts** 

6.4.13.2	Potential Cumulative Impacts from Other NRC-Regulated or Spent Fuel-Related
	Activities

- 3 Cumulative impacts on aesthetic resources could result from other NRC-regulated or spent fuel-
- 4 related activities, such as changes to operational characteristics of the facility (e.g., the
- 5 condensation plume from a cooling tower) during shutdown and dismantlement, demolition, and
- 6 removal of structures during decommissioning could have direct aesthetic impacts. Aesthetic
- 7 impacts from the removal of structures would be a long-term change, and is are generally
- 8 considered beneficial to the visual appeal of a site.

1

2

- 9 In the Decommissioning GEIS for power reactors (including spent fuel pools), the NRC (2002)
- determined that the impacts on aesthetic resources during decommissioning would be SMALL,
- and that any impact would be temporary and would serve to reduce the aesthetic impact of the
- 12 site. The impacts from decommissioning ISFSIs were not considered in the Decommissioning
- 13 GEIS. Aesthetic impacts from decommissioning the smaller structure of an ISFSI would be no
- 14 greater than that for decommissioning a nuclear power plant because of the smaller size of the
- 15 ISFSI. NRC's EAs for the Calvert Cliffs, Surry, and Diablo Canyon ISFSIs, and the PFSF ISFSI
- 16 EIS did not identify any significant impacts on aesthetic resources during decommissioning of
- an at-reactor or away-from-reactor ISFSI (NRC 2001a, 2003a, 2005a, 2012c). The NRC
- 18 assumes that the types and magnitude of impacts from decommissioning an ISFSI at other sites
- would be similar to that described in the Calvert Cliffs, Surry, and Diablo Canyon EAs and the
- 20 PFSF EIS because the activities that take place during decommissioning and the change in
- 21 visual characteristics that would occur at other sites would be similar to those evaluated in the
- 22 Calvert Cliffs, Surry, and Diablo Canyon EAs and the PFSF EIS.
- 23 Given that the impacts from decommissioning reactors, spent fuel pools, and ISFSIs would be
- 24 similar to the impacts described in the Decommissioning GEIS for reactors and site-specific
- 25 ISFSI EAs and EISs, impacts on aesthetic resources from decommissioning are expected to be
- 26 minimal, and that any impact would be temporary.

#### 6.4.13.3 Conclusions

27

- 28 Cumulative impacts on aesthetic resources include the incremental effects from continued
- 29 storage when added to the aggregate effects of other past, present, and reasonably foreseeable
- future actions. As described in Sections 4.14 and 5.14, the incremental impacts from continued
- 31 storage on aesthetic resources is SMALL for all timeframes for at-reactor storage facilities and
- 32 SMALL to MODERATE for away-from-reactor storage facilities. In addition, past, present, and
- 33 reasonably foreseeable activities take place in the geographic area of interest that could
- 34 contribute to cumulative effects to aesthetic resources. The cumulative impacts from continued
- 35 storage and other past, present, and reasonably foreseeable Federal and non-federal activities
- 36 range from SMALL to MODERATE depending on the incremental impact from the storage
- 37 facility and the conditions and activities surrounding the site. A SMALL impact would occur at

September 2013 6-45 Draft NUREG–2157

#### **Cumulative Impacts**

- 1 sites where storage facilities have minimal impacts on the viewshed and no other actions occur
- 2 that had overlapping, noticeable effects on aesthetic resources. A MODERATE impact would
- 3 occur if the storage facility has a noticeable impact on the viewshed, or if other Federal or non-
- 4 federal actions, such as the construction and operation of other nearby power plants or future
- 5 urbanization, had overlapping impacts with the continued storage of waste that noticeably
- 6 altered aesthetic resources. At storage facilities where the incremental impacts are SMALL and
- 7 cumulative impacts are MODERATE from other Federal or non-federal activities, the NRC
- 8 determined that the cumulative impacts would likely remain MODERATE whether or not
- 9 continued storage occurred because the incremental impacts from continued storage would be
- minor, especially in comparison to other general trends, such as constructing new power plants.

### 6.4.14 Waste Management

11

12

13

14

15

16

17

18

19

20

21

22

23

This section evaluates the effects of continued storage on the capacity and operating lifespan of waste-management facilities when added to the aggregate effects of other past, present, and reasonably foreseeable future actions. The incremental impacts from continued storage on waste management are described in Sections 4.15 and 5.15 and summarized in Table 6-3. In addition to the incremental impacts from continued storage, this cumulative impacts analysis also considers other past, present, and reasonably foreseeable projects that could affect waste management. The geographic area considered in the cumulative LLW and mixed-waste-management resources analysis includes the continental United States because LLW disposal facilities handle waste generated on a national scale. The geographic area considered in the cumulative nonradioactive waste (i.e., hazardous and nonhazardous wastes) management resources analysis includes the area where the continued storage of spent fuel occurs and nonradioactive waste is sent for disposal.

24 **Table 6-3**. Summary of Incremental Impacts from Continued Storage on Waste Management

Storage Timeframe	At-Reacto (Section	_		Reactor Storage on 5.15)
Short-Term	LLW	SMALL	LLW	SMALL
	Mixed Waste	SMALL	Mixed Waste	SMALL
	Nonradioactive <sup>(a)</sup>	SMALL	Nonradioactive <sup>(a)</sup>	SMALL
Long-Term	LLW	SMALL	LLW	SMALL
	Mixed Waste	SMALL	Mixed Waste	SMALL
	Nonradioactive <sup>(a)</sup>	SMALL	Nonradioactive <sup>(a)</sup>	SMALL
Indefinite	LLW Mixed Waste Nonradioactive <sup>(a)</sup>	SMALL SMALL SMALL to MODERATE	LLW Mixed Waste Nonradioactive <sup>(a)</sup>	SMALL SMALL SMALL to MODERATE

Draft NUREG–2157 6-46 September 2013

**Cumulative Impacts** 

#### 1 6.4.14.1 Potential Cumulative Impacts from General Trends and Activities

- 2 Cumulative impacts on waste management could include reduction in landfill capacity needed
- 3 for the proper disposal of the total amount of LLW, mixed waste, and nonradioactive waste
- 4 resulting from all reasonably foreseeable Federal and non-federal activities. These impacts
- 5 result from waste-generating activities associated with residential, commercial, industrial, and
- 6 military development. The potential cumulative impacts associated with the management of
- 7 each waste type are discussed below.

8

26

#### Low-Level Waste and Mixed Waste

- 9 In addition to LLW generated at operating reactors and other uranium fuel cycle facilities, other
- 10 radioactive waste-generating activities that can occur in the same regions as operating reactors
- 11 including activities at DOE and U.S. Department of Defense installations, as well as industrial
- 12 facilities and hospitals where radioisotopes are used for industrial or medical purposes (NRC
- 13 2013a). These same activities are potential generators of both LLW and mixed waste.
- 14 The magnitude of cumulative waste-management impacts resulting from general trends would
- depend on current radioactive waste-generating activities, generation rates, potential changes in
- 16 waste-generating activities and rates, and the extent to which these waste generators employ
- 17 mitigation measures to reduce such impacts. LLW and mixed waste can only be disposed of in
- 18 a limited number of disposal facilities, as described in Section 3.14. Depending on the locations
- 19 of the radioactive waste generators and the locations of available treatment and disposal
- 20 facilities, there could be cumulative impacts resulting from the transportation, treatment, and
- 21 disposal of radioactive waste (NRC 2013a). The cumulative impacts from general trends and
- 22 activities would range from minimal (e.g., minor changes in available disposal capacity and
- 23 limited development of new governmental, industrial, and medical radioactive waste-generating
- 24 activities, see NRC 2013a,b) to noticeable (e.g., loss in available disposal capacity and
- expanded or new governmental, industrial, and medical radioactive waste-generating activities).

#### Nonradioactive Waste

- 27 In addition to nuclear reactor operations, residential, commercial, and industrial activities also
- 28 generate nonradioactive waste. Nonradioactive waste includes hazardous and nonhazardous
- 29 wastes and is typically disposed of in local or regional treatment facilities and landfills.
- 30 Hazardous waste treatment, storage, and disposal facilities or nonhazardous waste landfills are
- 31 constructed and operated by local or regional units of government or private companies. The
- 32 facility size or landfill capacity is based on the projected waste disposal needs for the
- 33 geographic area or region that the facility or landfill serves. Municipal solid waste landfills in the
- 34 United States typically have capacities ranging from 1,200,000 m<sup>3</sup> (1,600,000 yd<sup>3</sup>) to more than
- 35 45,000,000 m<sup>3</sup> (59,000,000 yd<sup>3</sup>) of compacted solid waste (EREF 1999).

#### **Cumulative Impacts**

7

8

- 1 The magnitude of cumulative impacts from the management of nonradioactive wastes resulting
- 2 from all waste-generating actions taking place in the area in which a storage facility is located
- 3 would likely be minimal (e.g., minor changes in available facility or landfill capacity and limited
- 4 increase of waste generation by new residential, commercial, and industrial development, see
- 5 NRC 2013a,b) to noticeable (e.g., minor changes or decrease in available capacity and major
- 6 increase in waste generation by new residential, commercial, and industrial development).

#### 6.4.14.2 Potential Cumulative Impacts from Other NRC-Regulated or Spent Fuel-Related Activities

- 9 Cumulative impacts on waste-management resources could result from other NRC-regulated or
- spent fuel-related activities, such as decommissioning of a nuclear power plant (including the 10
- 11 spent fuel pool), ISFSI, and DTS. These activities would generate LLW, mixed waste, and
- 12 nonradioactive waste. Although it would not affect nonradioactive waste disposal on a regional
- 13 level because of the local availability of nonradiological disposal facilities, construction and
- 14 operation of a repository for spent fuel disposal would contribute additional LLW and mixed
- 15 waste, adding to the cumulative impacts from LLW and mixed waste disposal on the limited
- 16 number of treatment and disposal facilities available throughout the United States.

#### 17 Low-Level Waste and Mixed Waste

- 18 The LLW and mixed-waste-management impacts from reactor decommissioning, including a
- 19 spent fuel pool, would depend on the size of the reactor and pool. The estimated volume of
- 20 LLW generated by reactor decommissioning ranges from 580 m<sup>3</sup> (760 yd<sup>3</sup>) to 32,800 m<sup>3</sup>
- (42,900 yd<sup>3</sup>) (NRC 2002). This quantity of LLW would be generated over a period ranging from 21
- 22 about 5 to 14 years depending on the decommissioning option undertaken (NRC 2002). A
- 23 conservative estimate of the LLW generated annually, using the maximum volume of LLW of
- 24 32,800 m<sup>3</sup> (42,900 yd<sup>3</sup>), is 6,560 m<sup>3</sup> (8,580 yd<sup>3</sup>) for a reactor decommissioning lasting 5 years to
- 25 2,340 m<sup>3</sup> (3,060 yd<sup>3</sup>) for a reactor decommissioning lasting 14 years. This range of annual
- 26 quantities of LLW is much larger than the average annual quantity of LLW produced during
- reactor operation, which is about 300 m<sup>3</sup> (392 yd<sup>3</sup>) for a pressurized water reactor and about 27
- 28 600 m<sup>3</sup> (785 yd<sup>3</sup>) for a boiling water reactor (NRC 1996). In the License Renewal GEIS, the
- 29 NRC considered the LLW that would be generated by decommissioning and concluded that
- there is reasonable assurance that sufficient LLW disposal capacity will be made available when 30
- 31 needed for facilities to be decommissioned consistent with NRC requirements (NRC 2013a).
- 32 Mixed waste would also be generated at an increased rate during reactor decommissioning
- 33 relative to reactor operation. The quantity of mixed waste generated during reactor operation is
- 34 a small fraction of the quantity of LLW (NRC 2013a). Because of similarities in waste-
- 35 generating activities during reactor operation and decommissioning, the quantity of mixed waste
- 36 generated during reactor decommissioning is expected to continue to be a small fraction of the

37

**Cumulative Impacts** 

- 1 quantity of LLW. Despite an increase in the generation rate of mixed waste during
- 2 decommissioning, the quantity of mixed waste produced is expected to remain small relative to
- 3 available disposal capacity.
- 4 The decommissioning of dry spent fuel storage facilities would also generate LLW and mixed
- 5 waste. The types and quantities of LLW and mixed waste generated during decommissioning
- 6 would be similar to facility replacement, as described in Sections 4.15 and 5.15. The NRC has
- 7 determined, as described in Sections 4.15 and 5.15, that the incremental impacts from the
- 8 management and disposal of LLW and mixed waste associated with facility replacement would
- 9 be SMALL for LLW and mixed waste.
- 10 The construction and operation of a repository for spent fuel disposal would also generate LLW.
- 11 The final EIS for the proposed repository at Yucca Mountain, Nevada, projected that 74,000 m<sup>3</sup>
- 12 (97,000 vd<sup>3</sup>) of LLW would be generated from the construction and operation of that facility
- 13 (DOE 2008). The period of construction and operation of the proposed repository was
- 14 estimated to be greater than 100 years. The DOE determined that the environmental impacts
- 15 from management and disposal of LLW would be SMALL, because the treatment and disposal
- 16 capacity exceeds the demand created by the quantities of LLW generated. The DOE indicated
- 17 that no mixed waste would be generated during the construction and operation of the repository
- 18 (DOE 2008).
- 19 The magnitude of cumulative waste-management impacts resulting from management and
- 20 disposal of LLW and mixed waste generated from continued storage of spent fuel,
- 21 decommissioning of nuclear facilities, and construction and operation of a repository for spent
- 22 fuel disposal would depend on current radioactive waste-generating activities and generation
- 23 rates and potential changes in waste-generating activities and rates. It would also depend on
- 24 the extent to which these waste generators employ mitigation measures to reduce such
- 25 impacts. The cumulative impacts from general trends and activities would range from minimal
- 26 (e.g., minor changes in available disposal capacity and limited or no increases in other NRC-
- 27 regulated or spent fuel-related radioactive waste-generating activities,) to noticeable (e.g., loss
- 28 in available disposal capacity and increases in other NRC-regulated or spent fuel-related
- 29 activities that produce radioactive waste). Large cumulative waste-management impacts could
- 30 occur in the unlikely event that available disposal capacity decreases and radioactive waste
- 31 generation increases as a result of multiple other NRC-regulated or spent fuel-related activities
- 32 occurring concurrently.

33

#### Nonradioactive Waste

- 34 The nonradioactive waste-management impacts from reactor decommissioning, including a
- 35 spent fuel pool, would depend on the size of the reactor and pool. Similar to LLW and mixed
- 36 waste, reactor decommissioning generates nonradioactive waste at an increased rate relative to
- 37 operation over a period ranging from about 5 to 14 years, depending on the decommissioning

#### **Cumulative Impacts**

- 1 option undertaken. Because the increased waste generation during decommissioning occurs
- 2 for a relatively short period of time and decommissioned reactors must continue to comply with
- 3 Federal and State regulations in terms of storage, treatment, and disposal of waste, the NRC
- 4 determined in the License Renewal GEIS (NRC 2013a) that the cumulative impacts resulting
- 5 from the management of nonradioactive wastes resulting from all waste-generating actions
- 6 taking place within the region in which an operating reactor is located would be SMALL.
- 7 The decommissioning of dry spent fuel storage facilities would also generate nonradioactive
- 8 waste. The types and quantities of nonradioactive waste generated during decommissioning
- 9 would be similar to facility replacement, as described in Sections 4.15 and 5.15. The NRC has
- determined, as described in Sections 4.15 and 5.15, that the incremental impacts from
- 11 management and disposal of nonradioactive waste associated with dry storage facility
- 12 replacement would be SMALL for short-term and long-term storage and SMALL to MODERATE
- 13 for indefinite storage.
- 14 The magnitude of cumulative waste-management impacts resulting from management and
- 15 disposal of nonradioactive waste generated from continued storage of spent fuel and
- 16 decommissioning of nuclear facilities would depend on current nonradioactive waste-generating
- 17 activities and generation rates, potential changes in waste-generating activities and rates in an
- area, and the extent to which waste generators in an area employ mitigation measures to
- 19 reduce such impacts. The cumulative impacts from general trends and activities would range
- 20 from minimal (e.g., minor changes in available landfill capacity and limited or no increases in
- 21 other NRC-regulated or spent fuel-related radioactive waste-generating activities,) to noticeable
- 22 (e.g., loss in available landfill capacity and increases in other NRC-regulated or spent fuel-
- related activities that produce nonradioactive waste). Large cumulative waste-management
- 24 impacts could occur in the unlikely event that available landfill capacity decreases and
- 25 nonradioactive waste generation increases as a result of multiple other NRC-regulated or spent
- 26 fuel-related activities occurring concurrently.

#### 27 **6.4.14.3 Conclusion**

- 28 Cumulative impacts on waste-management resources include the incremental effects from
- 29 continued storage when added to the aggregate effects of other past, present, and reasonably
- 30 foreseeable future actions. The incremental impacts from continued storage on waste-
- 31 management resources are described in Sections 4.15 and 5.15 and summarized in Table 6-3.
- 32 In addition, past, present, and reasonably foreseeable Federal and non-federal activities
- 33 described in Sections 6.3.1 and 6.3.2.2, spread across the geographic area of interest (national
- 34 scale) are SMALL to LARGE for LLW and mixed waste because local, regional, or national
- 35 waste-management resources might experience minor to destabilizing decreases in their
- 36 capacity. For nonradioactive waste, the cumulative impacts from other past, present, and
- 37 reasonably foreseeable Federal and non-federal activities spread across the geographic area of
- 38 interest (area surrounding an at-reactor or away-from-reactor spent fuel storage facility) would

**Cumulative Impacts** 

- 1 be SMALL to LARGE. A SMALL impact would occur if local, regional, or national waste-
- 2 management facilities experience no noticeable decreases in their capacity or operating lifespan
- 3 from continued storage or other Federal or non-federal activities. A MODERATE impact would
- 4 occur if local, regional, or national waste-management facilities experience noticeable
- 5 decreases in their capacity or operating lifespan. A LARGE impact would occur in the unlikely
- 6 event that available LLW or nonradioactive waste disposal capacity decreases and LLW or
- 7 nonradioactive waste generation increases as a result of multiple other NRC-regulated or spent
- 8 fuel-related activities occurring concurrently. The NRC determined that these cumulative
- 9 impacts (ranging from SMALL to LARGE) could increase as a result of continued storage of
- 10 spent fuel because the incremental impacts from continued storage would range from minor to
- 11 noticeable, which could increase a SMALL cumulative impact to a MODERATE cumulative
- impact or a MODERATE cumulative impact to a LARGE cumulative impact.

#### 13 **6.4.15 Transportation**

- 14 This section evaluates the effects of continued storage on transportation when added to the
- aggregate effects of other past, present, and reasonably foreseeable future actions. As
- described in Sections 4.16 and 5.16, the incremental impacts from continued storage on
- 17 nonradiological transportation are SMALL for all timeframes at at-reactor facilities and SMALL to
- 18 MODERATE at away-from-reactor ISFSIs. The radiological transportation impacts for at-reactor
- 19 and away-from-reactor continued storage activities are SMALL.
- 20 The geographic area considered in the cumulative transportation analysis includes the site of
- 21 the power plant and at-reactor ISFSI, the site of an away-from-reactor ISFSI, and the local,
- 22 regional, and national transportation networks and populations that use or live along these
- 23 networks.

#### 24 6.4.15.1 Potential Cumulative Impacts from General Trends and Activities

- 25 Cumulative transportation impacts involve (1) nonradiological impacts, such as increased traffic
- 26 (e.g., commuting workers and construction materials) and associated increases in accident
- 27 risks, injuries, and fatalities and (2) radiological impacts, such as radiation doses from the
- 28 shipment of radioactive materials including unirradiated fuel, spent fuel, and waste materials
- 29 (NRC 2011a-e, 2012a, 2013a,b). Traffic impacts can accumulate from multiple actions
- 30 occurring during the same time period (e.g., overlapping construction projects). Principal
- 31 contributors to localized traffic that could overlap with storage facility construction and
- 32 operations include the construction of other energy, water, military, or urbanization projects.
- 33 Radiation dose impacts can accumulate from multiple shipping activities that overlap during the
- 34 same time period or from single or multiple shipping actions that occur over time on the same
- 35 routes. Actions involving shipment of radioactive materials for medical, industrial, research, or
- 36 other energy projects could also overlap with reactor radioactive material shipment impacts
- 37 (NRC 2011a,c,d).

#### **Cumulative Impacts**

1	The magnitude of	cumulative im	pacts resulting	from general	trends taking	place within the

- 2 region in which a storage facility is located would depend on the nature and location of the
- 3 actions relative to the storage facility transportation activities. For nonradiological transportation
- 4 impacts, the cumulative impacts from general trends and activities would range from minimal
- 5 (e.g., no overlap in traffic with any other development project, see cumulative operational traffic
- 6 impacts in NRC 2011d) to noticeable (e.g., traffic congestion at specific sites and on roads with
- 7 limited available capacity to accommodate the increased demand from proposed power plant
- 8 activities, see NRC 2012a). For radiological transportation impacts, the cumulative impacts
- 9 would likely be minimal based on low dose, prior generic impact assessment in 10 CFR 51.52
- 10 (spent fuel, LLW), updated supplemental analyses addressing unique site-specific plant
- 11 characteristics, and the low volume of other regional radioactive materials transportation
- 12 activities that could overlap with continued storage (NRC 2011a–e, 2013c).

### 13 **6.4.15.2** Potential Cumulative Impacts from Other NRC-Regulated or Spent Fuel-Related Activities

- 15 Cumulative impacts on transportation could result from other NRC-regulated or spent fuel-
- 16 related activities, such as increases in traffic from workers during final reactor shutdown
- 17 activities; decommissioning of the reactor power block (including the spent fuel pool), ISFSIs,
- and DTS; and transportation of spent fuel from an at-reactor or away-from-reactor ISFSI to a
- 19 repository for disposal.
- 20 Nonradiological traffic impacts from reactor shutdown activities would result from a temporary
- 21 increase in the reactor workforce; however, the number of workers would not be expected to
- 22 exceed the temporary workforce used for refueling outages. Therefore, the traffic impacts
- 23 during shutdown would be similar to the traffic impacts during reactor operations. Traffic
- 24 impacts during shutdown were evaluated in the License Renewal GEIS in which the NRC
- 25 (2013a) determined traffic impacts to be SMALL for operating plants. Combined nonradiological
- 26 and radiological traffic impacts from reactor decommissioning were previously evaluated by the
- 20 and radiological traffic impacts from reactor decommissioning were previously evaluated by the
- 27 NRC in the Decommissioning GEIS for nuclear reactors (NRC 2002). In that analysis, the NRC
- evaluated the number of shipments of dismantled equipment, material, and debris from
- 29 decommissioning. Although the number of shipments can be relatively large, the
- decommissioning period extends over several years. As a result, the number of LLW shipments
- 31 per day is low, with an average of less than one shipment per day from the plant (NRC 2002).
- 32 The materials transported offsite would include all wastes generated onsite. Nonradiological
- impacts would include increased traffic volume, additional wear and tear on roadways, and
- potential traffic accidents (NRC 2002). This information supported a conclusion that the
- 35 transportation impacts from nuclear power plant decommissioning would not be detectable
- 36 (NRC 2002).
- 37 Additional radiological impacts would occur from transportation of (1) spent fuel to a repository
- 38 for disposal and (2) LLW from decommissioning the reactor, spent fuel pool, and ISFSI.

**Cumulative Impacts** 

1 Radiological impacts would include exposure of transportation workers and the general public 2 along the transportation routes. The NRC previously determined that radiological impacts on 3 the public and workers of spent fuel and waste shipments from a reactor are SMALL in several 4 evaluations. For example, the NRC made a generic impact determination in Table S-4 in 5 10 CFR 51.52 that the environmental impacts of incident-free transportation of fuel and waste to 6 and from a light water reactor would be SMALL if the conditions in 10 CFR 51.52 and the 7 supporting analysis (AEC 1972) that the environmental impacts of transportation of fuel and 8 waste to and from a 1,000- to 1,500-MW(e) light water reactor would be SMALL under both 9 incident-free and accident conditions. Additional site-specific analyses of transportation impacts 10 for power plants that did not meet the conditions of 10 CFR 51.52 also concluded the 11 transportation radiological impacts would be SMALL (NRC 2006, 2008, 2011a-f). In the 12 License Renewal GEIS (NRC 2013a), the NRC also concluded that impacts from uranium fuel 13 cycle transportation, including transportation of spent fuel to a repository for disposal, are 14 SMALL for all nuclear plants. The results of subsequent analyses of transportation impacts in 15 "Final Environmental Statement on Transportation of Radioactive Material by Air and Other 16 Modes (NRC 1977) and Reexamination of Spent Fuel Shipment Risk Estimates" (Sprung et al. 17 2000) confirmed spent fuel transportation impacts are small. More recently, the NRC calculated 18 spent fuel transportation risks for individual shipments in "Spent Fuel Transportation Risk 19 Assessment: Draft Report for Comment" (NRC 2012e) based on current models, data, and 20 assumptions. The analysis modeled responses of shipping casks to accident conditions such 21 as impact force and fire, and calculated risks considering a range of truck and rail accidents of 22 different severities including those involving no release or loss of shielding, loss of shielding 23 only, or loss of shielding and release. That analysis reconfirmed that the radiological impacts 24 from spent fuel transportation conducted in compliance with NRC regulations are low. The NRC 25 also concluded that the regulations for transportation of radioactive material were adequate to 26 protect the public against unreasonable risk (NRC 2012e). Based on the generic determination 27 in Table S-4 of 10 CFR 51.52 and the subsequent spent fuel transportation impact analyses 28 and risk assessments cited above, the NRC concludes the radiological impacts for incident-free 29 and accident transportation of spent fuel from a single at-reactor storage facility to a repository 30 would be small.

Radiological impacts may accumulate along the transportation route for an away-from-reactor ISFSI because the same overall transportation route would be used to transfer the entire inventory of spent fuel from an away-from-reactor ISFSI to a repository. To evaluate these impacts from an away-from-reactor ISFSI, the NRC reviewed other past evaluations of transportation of spent fuel from an away-from-reactor ISFSI to a repository. For example, the NRC previously evaluated the radiological and nonradiological impacts from a comparable (full inventory) transportation scenario for an away-from-reactor ISFSI (PFSF) and concluded that the impacts would be SMALL (NRC 2001a). That analysis calculated incident-free and accident risks from 4,000 shipments of spent fuel from Maine to Utah over a 20-year period. The

31

32

33

34

35

36 37

38

39

40 resulting cumulative dose to the maximally exposed individual (an individual that is assumed for

#### **Cumulative Impacts**

- 1 the purpose of bounding analysis for incident-free transportation to be exposed to the radiation
- 2 from all shipments) at the end of the 20-year period was 0.022 mSv (2.2 mrem). For
- 3 comparison, the annual NRC public dose limit in 10 CFR Part 20 is 1 mSv (100 mrem). The
- 4 NRC (2001a) also concluded that the radiological impacts from transportation of a single
- 5 reactor's spent fuel from an away-from-reactor ISFSI to a repository would be bounded by, or
- 6 comparable to, impacts evaluated in Table S-4 in 10 CFR 51.52. Based on these analyses,
- 7 the NRC concludes that the additional accumulated impacts from transportation of the entire
- 8 inventory of spent fuel from an away-from-reactor ISFSI to a repository would be minor.

#### 9 **6.4.15.3 Conclusion**

- 10 Cumulative impacts on transportation include the incremental effects from continued storage
- when added to the aggregate effects of other past, present, and reasonably foreseeable future
- 12 actions. As described in Sections 4.16 and 5.16, the incremental impacts from continued
- 13 storage on transportation is SMALL for all timeframes at an at-reactor ISFSI and SMALL to
- MODERATE for all timeframes at an away-from-reactor ISFSI. In addition, past, present, and
- 15 reasonably foreseeable activities take place in the geographic area of interest that could
- 16 contribute to cumulative effects to transportation. The cumulative impacts from continued
- 17 storage when added to other past, present, and reasonably foreseeable Federal and non-
- 18 federal activities (such as construction of energy, water, military, or urbanization projects) would
- 19 range from SMALL to MODERATE for nonradiological transportation and SMALL for
- 20 radiological transportation.

#### 21 **6.4.16** Public and Occupational Health

- 22 This section evaluates the effects of continued storage on public and occupational health when
- 23 added to the aggregate effects of other past, present, and reasonably foreseeable future
- 24 actions. As described in Sections 4.17 and 5.17, the incremental impacts from continued
- 25 storage on public and occupational health is SMALL for all timeframes at both at-reactor and
- 26 away-from-reactor storage facilities.
- 27 For this analysis, the geographic area considered in the cumulative public and occupational
- 28 health resources analysis is the area within a 80-km (50-mi) radius of the at-reactor or away-
- 29 from-reactor storage facility site. Historically, the NRC has used the 80-km (50-mi) radius as a
- 30 standard geographic area to evaluate population doses from routine releases from nuclear
- 31 power plants. The 80-km (50-mi) radius was selected to encompass potential impact overlaps
- 32 from two or more nuclear facilities. This concept is discussed in detail in the site-specific EISs
- 33 for new reactors and ISFSI EAs or EISs reviewed for this draft GEIS analysis (see e.g., NRC
- 34 2011d, Section 6.8).

**Cumulative Impacts** 

#### 6.4.16.1 Potential Cumulative Impacts from General Trends and Activities

- 2 Cumulative human health impacts relate to public exposure to radiological, chemical, and
- 3 microbiological hazards and the potentially chronic effects of electromagnetic field (EMF)
- 4 exposure. Public exposures may occur as a result of environmental accumulations of harmful
- 5 constituents released from various facilities associated with urban, agricultural, industrial, and
- 6 commercial development. The potential cumulative impacts of EMF exposure, while uncertain,
- 7 would relate to activities (e.g., transmission lines and substations) associated with urban,
- 8 industrial, and commercial development. The NRC acknowledges that there is no conclusive
- 9 link between EMF exposure and human health impacts (NRC 2013a).

1

23

24

- 10 The magnitude of cumulative impacts resulting from general trends taking place within the
- 11 region in which a storage facility is located would depend on the nature and location of the
- actions, the number of actions (facilities or projects), the level of the public's exposure, and
- whether facilities comply with regulating agency requirements (e.g., permitted discharge limits).
- 14 For public and occupational health, the cumulative impact would be minimal (e.g. NRC 2011a-f,
- 15 2012a, 2013a,b) because reactors and other industrial buildings would be required to meet
- 16 regulations such as the Occupational Safety and Health Administration's General Industry
- 17 Standards (29 CFR Part 1910) and Construction Industry Standards (29 CFR Part 1926) and,
- as applicable, operated under NRC regulations such as 10 CFR Part 72 and 10 CFR Part 20.
- 19 For example, even though increased urbanization might suggest an increased public exposure
- 20 because of a larger receptor group, the NRC would still require the regulated nuclear facilities in
- 21 the area of interest to prove through monitoring and as low as reasonably achievable (ALARA)
- 22 programs that they were meeting the public and occupational health regulations.

### 6.4.16.2 Potential Cumulative Impacts from Other NRC-Regulated or Spent Fuel-Related Activities

25 Cumulative impacts on public and occupational health could result from other NRC-regulated or

spent fuel-related activities, such as reactor plant shutdown activities prior to decommissioning,

27 decommissioning activities, construction of infrastructure to support away-from-reactor ISFSIs,

28 and preparation activities to enable transportation of waste to a repository. Decommissioning

and preparation for decommissioning are regulated activities that are conducted through the

30 NRC-approved decommissioning plans. The NRC has evaluated environmental impacts from

31 these activities in the Decommissioning GEIS (NRC 2002) for reactor decommissioning and the

32 PFSF EIS (NRC 2001a) for ISFSI decommissioning and found the public and occupational

33 health impacts to be SMALL. The NRC also evaluated environmental impacts from

infrastructure to support away-from-reactor ISFSIs in the PFSF EIS (NRC 2001a) and found the

public and occupational health impacts to be SMALL. For activities related to spent fuel

transportation to a repository, such as spent fuel storage maintenance activities that involve

37 bare fuel handling in a postulated dry transfer facility at nearby facilities, as noted in

38 Sections 4.17 and 5.17, the public and occupational health impacts would be SMALL, and

September 2013 6-55 Draft NUREG–2157

#### **Cumulative Impacts**

- 1 would not aggregate to more significant impacts, given the limited number of facilities within
- 2 80 km (50 mi) expected to be in the decommissioning phase of their lifecycle.

#### 3 **6.4.16.3 Conclusion**

- 4 Cumulative impacts on public and occupational health include the incremental effects from
- 5 continued storage when added to the aggregate effects of other past, present, and reasonably
- 6 foreseeable future actions. As described in Sections 4.17 and 5.17, the incremental impacts
- 7 from continued storage on public and occupational health is SMALL for all timeframes at both
- 8 at-reactor and away-from-reactor storage facilities. The cumulative impacts from continued
- 9 storage when added to other past, present, and reasonably foreseeable Federal and non-
- 10 federal activities are expected to be SMALL because storage facilities, reactors, and other
- 11 proposed industrial buildings would be required to meet regulations such as the Occupational
- 12 Safety and Health Administration's General Industry Standards (29 CFR Part 1910) and
- 13 Construction Industry Standards (29 CFR Part 1926) and, as applicable, operated under NRC
- regulations such as 10 CFR Part 72 and 10 CFR Part 20.

#### 15 **6.4.17** Environmental Impacts of Postulated Accidents

- 16 This section evaluates the effects of continued storage on accident risk when added to the
- 17 aggregate effects of other past, present, and reasonably foreseeable future actions. As
- described in Sections 4.18 and 5.18, the incremental impacts from continued storage on
- 19 environmental impacts of postulated accidents is SMALL for all timeframes at both at-reactor
- and away-from-reactor storage facilities.
- 21 The geographic area considered in the cumulative accident risk assessment is a 80-km (50-mi)
- 22 radius from an at-reactor or away-from-reactor storage facility. The cumulative analysis
- 23 considers risk from potential accidents from other nuclear plants or storage facilities that have
- the potential to increase risks at any location within 80 km (50 mi) of the shutdown reactor or
- 25 storage facility. It is possible that one or more other types of nuclear facilities that support the
- 26 nuclear fuel cycle may be located within a 80-km (50-mi) radius, but these facilities generally
- 27 involve very low accident risk (51 FR 30028). Therefore, the analysis below focuses on the
- 28 cumulative risk from reactors and storage facilities.

#### 29 6.4.17.1 Potential Cumulative Impacts from General Trends and Activities

- 30 Based on a review of the other activities that can occur near proposed new at-reactor storage
- 31 facilities, there are two scales of cumulative impacts on accident risk, including (1) cumulative
- 32 impacts due to the various impacts from an individual power plant and storage facility over time
- 33 (e.g., annual design basis and severe accident risks at a reactor), and (2) cumulative impacts
- 34 due to closely sited operating or decommissioning reactors (e.g., design basis and severe
- accident risks at other reactors located within 80 km [50-mi]) or other radioactive facilities. In

Draft NUREG-2157 6-56 September 2013

**Cumulative Impacts** 

- 1 addition, climate change can impact accident risk due to higher or lower intensity or frequency
- 2 of natural phenomena hazards (e.g., precipitation, tornadoes, hurricanes) that result in
- 3 radiological accidents.
- 4 The magnitude of cumulative accident impacts resulting from all general trends taking place
- 5 within the 80-km (50-mi) region of a power plant and storage facility would likely be limited
- 6 because:
- 1. Estimates of average individual early fatality and latent cancer fatality risks are well below the Commission's safety goals at all plants (51 FR 30028).
- 9 2. The Commission has determined that the probability-weighted consequences of severe accidents of a nuclear power plant are SMALL (10 CFR Part 51, Appendix B, Table B-1).
- 11 3. The severe accident risk due to any particular nuclear power plant gets smaller as the
- distance from that plant increases. However, the combined risk at any location within 80 km
- 13 (50 mi) of a reactor site would be bounded by the sum of risks for all of these operating and
- 14 proposed nuclear power plants. Even though several plants and other nuclear facilities
- 15 could potentially be included in the combination, this combined risk would still be low.
- 16 Because design basis accidents at nearby power plants and storage facilities are individually
- unlikely to occur more than once over the life of a facility, and licensees must show that accident
- 18 consequences of design basis accidents are mitigated to acceptable levels of dose offsite, the
- 19 cumulative impact of design basis accidents is very small. Based on the above discussion, the
- 20 NRC concluded that, in all new reactor EISs published through February 2013 (e.g., NRC
- 21 2011a-f), the cumulative risks from design basis and severe accidents at any location
- within 80 km (50 mi) of a reactor would be SMALL.
- 23 Potential cumulative impacts from an ISFSI or an away-from-reactor storage facility would be
- 24 minimal because of passive nature of the ISFSI; no gaseous or liquid effluents are released
- 25 during operation. In addition, because licensees are required to maintain doses as low as is
- 26 reasonably achievable in accordance with NRC radiation protection regulations, both an ISFSI
- 27 and an away-from-reactor facility are designed to minimize radiological doses to workers and
- 28 public. Additionally, the severe accident risk from a spent fuel storage facility also decreases as
- 29 the distance from that facility increases. On this basis, the NRC concluded that the cumulative
- 30 risk of continued storage from design basis and severe accidents at an ISFSI or an away-from-
- 31 reactor storage facility would be SMALL.

32

33

### 6.4.17.2 Potential Cumulative Impacts from Other NRC-Regulated or Spent Fuel-Related Activities

- 34 Cumulative impacts of postulated accidents could result from other NRC-regulated or spent fuel-
- 35 related activities, such as spent fuel storage maintenance activities. Activities that involve bare
- 36 fuel handling in a postulated dry transfer facility at nearby facilities could involve additional

#### **Cumulative Impacts**

- 1 accident risk. However, as noted in Sections 4.18 and 5.18, these impacts would be SMALL,
- 2 and would not aggregate to more significant impacts, given the limited number of facilities within
- 3 80 km (50 mi) expected to be in this part of their life cycle.
- 4 Before spent fuel storage facilities can begin final decommissioning and license termination, the
- 5 spent fuel must be removed from the site and stored or disposed of offsite. Once the spent fuel
- 6 is removed from the site, the residual radioactive material at a reactor poses very little accident
- 7 risk. Therefore, impacts on accident risk from decommissioning are expected to be SMALL
- 8 (NRC 2002).

9

#### 6.4.17.3 Conclusion

- 10 Cumulative impacts of postulated accidents include the incremental effects from continued
- storage when added to the aggregate effects of other past, present, and reasonably foreseeable
- 12 future actions. As described in Sections 4.18 and 5.18, the incremental impacts from continued
- 13 storage on environmental impacts of postulated accidents is SMALL for all timeframes at both
- 14 at-reactor and away-from-reactor storage facilities. In addition, past, present, and reasonably
- 15 foreseeable activities take place in the geographic area of interest that could contribute to
- 16 cumulative effects to accident risk.
- 17 The NRC determined that the cumulative impacts from a reactor, a spent fuel pool, and an
- 18 ISFSI would be minimal because accident risk remains SMALL. The cumulative impacts from
- other past, present, and reasonably foreseeable Federal and non-federal activities described in
- 20 Sections 6.3.1 and 6.3.2 are SMALL. Given that estimates of average individual early fatality
- 21 and latent cancer fatality risks are well below the Commission's safety goals at all nuclear power
- 22 plants (51 FR 30028), the Commission determination that the probability-weighted
- 23 consequences of severe accidents of a nuclear power plant are SMALL (10 CFR Part 51,
- 24 Appendix B, Table B-1), and that the combined risk from several plants and other nuclear
- 25 facilities would be low, the NRC concludes that the cumulative impacts at all storage sites would
- 26 be SMALL.

### **27 6.5 Summary**

- 28 The impact levels determined by the NRC in the previous chapters from at-reactor storage
- 29 (Chapter 4), away-from-reactor storage (Chapter 5), and cumulative impacts from continued
- 30 storage when added to other past, present, and reasonably foreseeable activities (Chapter 6)
- 31 are summarized in Table 6-4. The impact levels are denoted as SMALL, MODERATE, and
- 32 LARGE as a measure of their expected adverse environmental impacts.

**Cumulative Impacts** 

**Table 6-4**. Summary of the Cumulative Impacts from Continued Storage When Added to Other Federal and Non-Federal Activities

1

Resource Area	Incremental Impact from At-Reactor Storage	Incremental Impact from Away-From- Reactor Storage	Cumulative Impact from Continued Storage and other Federal and Non- Federal Activities
Land Use	SMALL	SMALL	SMALL to MODERATE
Socioeconomics	SMALL	SMALL (adverse) to LARGE (beneficial)	SMALL to LARGE
Environmental Justice	No dispro	portionately high and ac	lverse impacts
Air Quality	SMALL	SMALL to MODERATE	SMALL to MODERATE
Climate Change	SMALL	SMALL	MODERATE
Geology and Soils	SMALL	SMALL	SMALL to MODERATE
Surface-Water Quality and Use	SMALL	SMALL	SMALL to LARGE
Groundwater Quality and Use	SMALL	SMALL	SMALL to LARGE
Terrestrial Resources	SMALL	SMALL to MODERATE	SMALL to MODERATE
Aquatic Ecology	SMALL	SMALL	SMALL to LARGE
Historic and Cultural Resources	SMALL, MODERATE, or LARGE	SMALL, MODERATE, or LARGE	SMALL, MODERATE, or LARGE
Noise	SMALL	SMALL	SMALL to MODERATE
Aesthetics	SMALL	SMALL to MODERATE	SMALL to MODERATE
Waste Management	SMALL to MODERATE	SMALL to MODERATE	SMALL to LARGE
Transportation	SMALL	SMALL to MODERATE	SMALL to MODERATE
Public and Occupational Health	SMALL	SMALL	SMALL
Accidents	SMALL	SMALL	SMALL

September 2013 6-59 Draft NUREG-2157

#### **Cumulative Impacts**

### 1 6.6 References

- 2 10 CFR Part 20. Code of Federal Regulations, Title 10, Energy, Part 20, "Standards for
- 3 Protection Against Radiation."
- 4 10 CFR Part 51. Code of Federal Regulations, Title 10, Energy, Part 51, "Environmental
- 5 Protection Regulations for Domestic Licensing and Related Regulatory Functions."
- 6 10 CFR Part 71. Code of Federal Regulations, Title 10, Energy, Part 71, "Packaging and
- 7 Transportation of Radioactive Material."
- 8 10 CFR Part 72. Code of Federal Regulations, Title 10, Energy, Part 72, "Licensing
- 9 Requirements for the Independent Storage of Spent Nuclear Fuel, High-Level Radioactive
- 10 Waste, and Reactor-Related Greater Than Class C Waste."
- 11 29 CFR Part 1910. Code of Federal Regulations, Title 29, Standards, Part 1910, "Occupational
- 12 Safety and Health Standards."
- 13 29 CFR Part 1926. Code of Federal Regulations, Title 29, Standards, Part 1926, "Safety and
- 14 Health Regulations for Construction."
- 40 CFR Part 1508. Code of Federal Regulations, Title 40, Protection of Environment,
- 16 Part 1508, "Terminology and Index."
- 49 CFR Parts 171–180. Code of Federal Regulations, Title 49, Transportation, Parts 171–177,
- 18 "Hazardous Materials Regulations" and Parts 178–180, "Pipeline and Hazardous Materials
- 19 Safety Administration Department of Transportation."
- 20 51 FR 30028. August 21, 1986. "Safety Goals for the Operations of Nuclear Power Plants;
- 21 Policy Statement; Republication." *Federal Register*. U.S. Nuclear Regulatory Commission.
- 22 69 FR 52040. August 24, 2004. "Policy Statement on the Treatment of Environmental Justice
- 23 Matters in NRC Regulatory and Licensing Actions." *Federal Register*. U.S. Nuclear Regulatory
- 24 Commission.
- 25 74 FR 66496. December 15, 2009. "Endangerment and Cause or Contribute Findings for
- 26 Greenhouse Gases Under Section 202(a) of the Clean Air Act." Federal Register.
- 27 U.S. Environmental Protection Agency.
- 28 75 FR 31514 June 3, 2010. "Prevention of Significant Deterioration and Title V Greenhouse
- 29 Gas Tailoring Rule." Federal Register. U.S. Environmental Protection Agency.

- 1 76 FR 4134. January 18, 2013. "Availability of the Draft Finding of No Significant Impact and
- 2 Final Programmatic Environmental Assessment for Army 2020 Force Structure Realignment."
- 3 Federal Register. U.S. Army Environmental Command.
- 4 Blue Ribbon Commission (Blue Ribbon Commission on America's Nuclear Future). 2012.
- 5 "Report to the Secretary of Energy." U.S. Department of Energy, Washington, D.C. Accession
- 6 No. ML120970375.
- 7 CEQ (Council on Environmental Quality). 1997. Considering Cumulative Effects under the
- 8 National Environmental Policy Act. Washington, D.C. Accession No. ML12243A349.
- 9 CEQ (Council on Environmental Quality). 2003. The NEPA Task Force Report to the Council
- 10 on Environmental Quality Modernizing NEPA Implementation. Washington, D.C. Accession
- 11 No. ML100840639.
- 12 CYAPC (Connecticut Yankee Atomic Power Company). 2012. Haddam Neck Plant
- 13 Independent Spent Fuel Storage Installation Decommissioning Study. ML123630241.
- 14 DOE (U.S. Department of Energy). 1996. Dry Transfer System Topical Safety Analysis Report.
- 15 Volume 1, Washington, D.C. Accession No. ML052220472.
- 16 DOE (U.S. Department of Energy). 2008. Final Supplemental Environmental Impact Statement
- 17 for a Geologic Repository for the Disposal of Spent Nuclear Fuel and High-Level Radioactive
- 18 Waste at Yucca Mountain, Nye County, Nevada. DOE EIS-0250F-S1, Office of Civilian
- 19 Radioactive Waste Management, Las Vegas, Nevada. Accession No. ML081750212.
- 20 DOE (U.S. Department of Energy). 2013. Strategy for the Management and Disposal of Used
- 21 Nuclear Fuel and High-Level Radioactive Waste. Washington, D.C. Accession
- 22 No. ML13011A138.
- 23 EIA (Energy Information Administration). 2011. Electric Power Annual 2010 Data Tables.
- 24 Washington, D.C. Available at <a href="http://www.eia.gov/electricity/annual/">http://www.eia.gov/electricity/annual/</a>.
- 25 EIA (Energy Information Administration). 2012a. Annual Energy Outlook 2013 Early Release
- 26 Overview. Washington, D.C. Available at <a href="http://www.eia.gov/forecasts/aeo/er/">http://www.eia.gov/forecasts/aeo/er/</a>.
- 27 EIA (Energy Information Administration). 2012b. Annual Energy Outlook 2012.
- 28 DOE/EIA-0383(2012), Washington, D.C. Available at
- 29 http://www.eia.gov/forecasts/aeo/pdf/0383(2012).pdf.
- 30 EIA (Energy Information Administration). 2012c. Number and Capacity of Petroleum
- 31 Refineries. Washington, D.C. Available at
- 32 http://www.eia.gov/<u>dnav/pet/pet\_pnp\_cap1\_dcu\_nus\_a.htm.</u>

- 1 EIA (Energy Information Administration). 2012d. 2011 Uranium Marketing Annual Report.
- 2 (released May 2012). Available at http://www.eia.gov/uranium/marketing/pdf/2011umar.pdf.
- 3 EPA (U.S. Environmental Protection Agency). 1999. Consideration of Cumulative Impacts in
- 4 EPA Review of NEPA Documents. EPA 315-R-99-002, Washington, D.C. Accession
- 5 No. ML040081036.
- 6 EPA (U.S. Environmental Protection Agency). 2012a. Inventory of U.S. Greenhouse Gas
- 7 Emissions and Sinks: 1900–2010. EPA 430–R12–001, Washington, D.C. Available at
- 8 <a href="http://www.ntis.gov/search/product.aspx?ABBR=PB2012109114">http://www.ntis.gov/search/product.aspx?ABBR=PB2012109114</a>.
- 9 EPA (U.S. Environmental Protection Agency). 2012b. Clean Energy. Calculations and
- 10 Reference, Washington, D.C. Accession No. ML12292A648.
- 11 EREF (Environmental Research and Education Foundation). 1999. Lifecycle Inventory of a
- 12 Modern Municipal Solid Waste Landfill. Washington, D.C. Available at
- 13 <a href="http://erefdn.org/publications/uploads/LifeCycleInvRep.pdf">http://erefdn.org/publications/uploads/LifeCycleInvRep.pdf</a>.
- 14 GCRP (U.S. Global Change Research Program). 2009. Global Climate Change Impacts in the
- 15 U.S. T.R. Karl, J.M. Melillo, and T.C. Peterson (eds.). Cambridge University Press, New York.
- 16 Accession No. ML100580077.
- 17 INGAA (Interstate Natural Gas Association of America). 2011. North American Midstream
- 18 Infrastructure Through 2035 A Secure Energy Future." Washington, D.C. Available at
- 19 http://www.ingaa.org/File.aspx?id=14900.
- 20 IPCC (Intergovernmental Panel on Climate Change). 2007. Climate Change 2007: The
- 21 Physical Science Basis. Contribution of Working Group I to the Fourth Assessment, New York,
- 22 New York. Available at
- 23 http://www.ipcc.ch/publications and data/publications ipcc fourth assessment report wg1 re
- 24 port the physical science basis.htm.
- 25 MYAPC (Maine Yankee Atomic Power Company). 2013. Maine Yankee Independent Spent
- 26 Fuel Storage Installation Decommissioning Funding Plan. Wiscasset, Maine. Accession
- 27 No. ML130460347.
- 28 National Environmental Policy Act of 1969. USC 4321–4347.
- 29 NPC (National Petroleum Council). 2007. Topic Paper #16: Refining and Manufacturing.
- 30 Washington, D.C. Available at http://www.npc.org/Study\_Topic\_Papers/16-STG-
- 31 RefiningManu.pdf.

- 1 NPC (National Petroleum Council). 2011. Paper #1.9. Natural Gas Infrastructure.
- 2 Washington, D.C.
- 3 NPSCC (National Parks Second Century Commission). 2009. Advancing the National Park
- 4 Idea: National Parks Second Century Commission Report. Washington, D.C. Available at
- 5 http://www.nps.gov/civic/resources/Commission)Report.pdf.
- 6 National Research Council. 2009. Driving and the Built Environment: The Effects of Compact
- 7 Development on Motorized Travel, Energy Use, and CO<sub>2</sub> Emissions. Special Report 298,
- 8 Washington, D.C. Available at <a href="http://onlinepubs.trb.org/Onlinepubs/sr/sr298.pdf">http://onlinepubs.trb.org/Onlinepubs/sr/sr298.pdf</a>.
- 9 NRC (U.S. Nuclear Regulatory Commission). 1977. Final Environmental Statement on
- 10 Transportation of Radioactive Material by Air and Other Modes. NUREG-0170, Volume 1,
- 11 Washington, D.C. Accession Nos. ML022590265, ML022590348.
- 12 NRC (U.S. Nuclear Regulatory Commission). 2000. Consolidated Guidance About Materials
- 13 Licenses: Guidance About Administrative Licensing Procedures. NUREG-1556, Vol. 20,
- 14 Washington, D.C. Accession No. ML022830863.
- 15 NRC (U.S. Nuclear Regulatory Commission). 2001a. Final Environmental Impact Statement for
- the Construction and Operation of an Independent Spent Fuel Storage Installation on the
- 17 Reservation of the Skull Valley Band of Goshute Indians and the Related Transportation Facility
- in Tooele County, Utah. NUREG-1714, Volume 1, Washington, D.C. Accession
- 19 No. ML020150170.
- 20 NRC (U.S. Nuclear Regulatory Commission). 2001b. Technical Study of Spent Nuclear Fuel
- 21 Pool Accident Risk at Decommissioning Nuclear Power Plants. NUREG-1738,
- 22 Washington, D.C. Accession No. ML010430066.
- 23 NRC (U.S. Nuclear Regulatory Commission). 2002. Generic Environmental Impact Statement
- 24 on Decommissioning of Nuclear Facilities Supplement 1 Regarding the Decommissioning of
- 25 Nuclear Power Reactors. NUREG-0586, Supplement 1, Volume 1, Washington D.C.
- 26 Accession No. ML023470327.
- 27 NRC (U.S. Nuclear Regulatory Commission). 2003. Environmental Assessment Related to the
- 28 Construction and Operation of the Diablo Canyon Independent Spent Fuel Storage Installation.
- 29 Washington, D.C. Accession No. ML032970370.
- 30 NRC (U.S. Nuclear Regulatory Commission). 2005a. Environmental Assessment Related to
- 31 the Renewal of the License for the Surry Independent Spent Fuel Storage Installation.
- 32 Washington, D.C. Accession No. ML040560238.

- 1 NRC (U.S. Nuclear Regulatory Commission). 2005b. Environmental Assessment Related to
- 2 the Renewal of the H.B. Robinson Steam Electric Plant, Unit No. 2 Independent Spent Fuel
- 3 Storage Installation License Special Nuclear Materials License No. SNM-2502.
- 4 Washington, D.C. Accession No. ML050700137.
- 5 NRC (U.S. Nuclear Regulatory Commission). 2005c. Environmental Assessment Related to
- 6 the Construction and Operation of the Humboldt Bay Independent Spent Fuel Storage
- 7 Installation. Washington, D.C. Accession No. ML052430106.
- 8 NRC (U.S. Nuclear Regulatory Commission). 2005d. Generic Environmental Impact Statement
- 9 for License Renewal of Nuclear Plants Supplement 23 Regarding Point Beach Nuclear Plant
- 10 Units 1 and 2. Washington, D.C. Accession No. ML052230490.
- 11 NRC (U.S. Nuclear Regulatory Commission). 2006. Final Environmental Statement for an
- 12 Early Site Permit (ESP) at the North Anna ESP Site. NUREG-1811, Volume 1,
- 13 Washington, D.C. Accession No. ML063470330.
- 14 NRC (U.S. Nuclear Regulatory Commission). 2008. Final Environmental Statement for an
- 15 Early Site Permit (ESP) at the Vogtle Electric Generating Plant Site. NUREG-1872, Volume 1,
- 16 Washington, D.C. Accession No. ML082240145.
- 17 NRC (U.S. Nuclear Regulatory Commission). 2009. Environmental Assessment for the
- 18 Renewal of U.S. Nuclear Regulatory Commission License No. SNM-2503 for Oconee Nuclear
- 19 Power Station Independent Spent Fuel Storage Installation. Washington, D.C. Accession
- 20 No. ML091340557.
- 21 NRC (U.S. Nuclear Regulatory Commission). 2011a. Final Environmental Impact Statement for
- 22 Combined Licenses (COLs) for South Texas Project Electric Generating Station Units 3 and 4.
- NUREG-1937, Washington, D.C. Accession No. ML11049A000.
- 24 NRC (U.S. Nuclear Regulatory Commission). 2011b. Final Supplemental Environmental
- 25 Impact Statement for Combined Licenses (COLs) for Vogtle Electric Generating Plant Units 3
- and 4. NUREG-1947, Washington, D.C. Accession No. ML11270A216.
- 27 NRC (U.S. Nuclear Regulatory Commission). 2011c. Final Environmental Impact Statement for
- 28 Combined Licenses (COLs) for Virgil C. Summer Nuclear Station, Units 2 and 3.
- 29 NUREG-1939, Volumes 1 and 2, Washington, D.C. Accession Nos., ML11098A044,
- 30 ML11098A057.
- 31 NRC (U.S. Nuclear Regulatory Commission). 2011d. Final Environmental Impact Statement for
- 32 Combined Licenses for Calvert Cliffs Nuclear Power Plant Unit 3. NUREG-1936, Volumes 1
- 33 and 2, Washington, D.C. Accession Nos. ML11129A167, ML11129A179.

- 1 NRC (U.S. Nuclear Regulatory Commission). 2011e. Final Environmental Impact Statement for
- 2 Combined Licenses for Comanche Peak Nuclear Power Plant Units 3 and 4. NUREG-1943,
- 3 Volumes 1 and 2, Washington, D.C. Accession Nos. ML11131A001, ML11131A002.
- 4 NRC (U.S. Nuclear Regulatory Commission). 2011f. Draft Environmental Impact Statement for
- 5 Combined Licenses for William States Lee III Nuclear Station Units 1 and 2. NUREG-2111,
- 6 Volumes 1 and 2, Washington, D.C. Accession Nos. ML11343A010, ML11343A011.
- 7 NRC (U.S. Nuclear Regulatory Commission). 2011g. Generic Environmental Impact Statement
- 8 for License Renewal of Nuclear Plants Supplement 44 Regarding Crystal River Unit 3 Nuclear
- 9 Generating Plant—Draft Report for Comment. NUREG-1437, Washington, D.C. Accession
- 10 No. ML11139A153.
- 11 NRC (U.S. Nuclear Regulatory Commission). 2011h. Generic Environmental Impact Statement
- 12 for License Renewal of Nuclear Plants, Supplement 46 Regarding Seabrook Station—Draft
- 13 Report for Comment. NUREG-1437, Washington, D.C. Accession No. ML11213A080.
- 14 NRC (U.S. Nuclear Regulatory Commission). 2011i. Revision 1 Addressing the Construction
- 15 and Preconstruction Activities, Greenhouse Gas Issues, General Conformity Determinations,
- 16 Environmental Justice, the Need for Power, Cumulative Impact Analysis and Cultural/Historical
- 17 Resources Analysis Issues in Environmental Impact Statements. Washington, D.C. Accession
- 18 No. ML110380369.
- 19 NRC (U.S. Nuclear Regulatory Commission). 2012a. Final Environmental Impact Statement for
- 20 Combined Licenses for Levy Nuclear Plant Units 1 and 2. NUREG-1941, Volumes 1 and 2,
- 21 Washington, D.C. Accession Nos. ML12100A063, ML12320A105.
- 22 NRC (U.S. Nuclear Regulatory Commission). 2012b. 2012–2013 Information Digest.
- 23 NUREG-1350, Volume 24, Washington, D.C. Available at http://www.nrc.gov/reading-rm/doc-
- 24 collections/nuregs/staff/sr1350/v24/sr1350v24.pdf.
- 25 NRC (U.S. Nuclear Regulatory Commission). 2012c. Environmental Assessment for the
- 26 Proposed Renewal of U.S. Nuclear Regulatory Commission License No. SNM-2505 for
- 27 Calvert Cliffs Nuclear Power Plant, LLC's Independent Spent Fuel Storage Installation.
- 28 Washington, D.C. Accession No. ML121220084.
- 29 NRC (U.S. Nuclear Regulatory Commission). 2012d. Generic Environmental Impact Statement
- 30 for License Renewal of Nuclear Plants Supplement 47 Regarding Columbia Generating Station.
- 31 NUREG-1437, Washington, D.C. Accession No. ML12096A334.

- 1 NRC (U.S. Nuclear Regulatory Commission). 2012e. Spent Fuel Transportation Risk
- 2 Assessment Draft Report for Comment. NUREG-2125, Washington D.C. Accession
- 3 No. ML12125A218.
- 4 NRC (U.S. Nuclear Regulatory Commission). 2013a. Generic Environmental Impact Statement
- 5 for License Renewal of Nuclear Plants. NUREG-1437, Revision 1, Washington, D.C.
- 6 Accession No. ML13107A023.
- 7 NRC (U.S. Nuclear Regulatory Commission). 2013b. Environmental Impact Statement for the
- 8 Combined License (COL) for Enrico Fermi Unit. NUREG-2105, Volumes 1 and 2,
- 9 Washington, D.C. Accession Nos. ML12307A172, ML12307A176.
- 10 U.S. Nuclear Regulatory Commission (NRC). 2013c. Spent Fuel Storage in Pools and Dry
- 11 Casks Key Points and Questions and Answers. Washington, D.C. Accession
- 12 No. ML120970230.
- 13 Nuclear Waste Policy Act of 1982. 42 USC 10101, et seq.
- 14 Pitkin, J. and D. Myers. 2008. U.S. Housing Trends: Generational Changes and the Outlook to
- 15 2050. Special Report 298, National Research Council, Washington, D.C. Available at
- 16 http://onlinepubs.trb.org/Onlinepubs/sr/sr298pitkin-myers.pdf.
- 17 Sprung, J.L., D.J. Ammerman, N.L. Breivik, R.J. Dukart, F.L. Kanipe, J.A. Koski, G.S. Mills,
- 18 K.S. Neuhauser, H.D. Radloff, R.F. Weiner, and H.R. Yoshimura. 2000. Reexamination of
- 19 Spent Fuel Shipment Risk Estimates. NUREG/CR-6672. Washington, D.C. Accession
- 20 No. ML003698324.
- 21 Texas Water Development Board. 2012. Water for Texas: 2012 State Water Plan. Austin,
- 22 Texas. Available at
- 23 <a href="http://www.twdb.state.tx.us/publications/state\_water\_plan/2012/2012\_SWP.pdf">http://www.twdb.state.tx.us/publications/state\_water\_plan/2012/2012\_SWP.pdf</a>.
- 24 USACE (U.S. Army Corps of Engineers). 2006. U.S. Water Demand, Supply, and Allocation:
- 25 Trends and Outlook. Report 2007-R-3, Washington, D.C. Available at
- 26 http://www.iwr.usace.army.mil/Portals/70/docs/iwrreports/2007-R-03.pdf.
- 27 USCB (U.S. Census Bureau). 2012. Population Projections. Washington, D.C. Available at
- 28 <a href="http://www.census.gov/population/projections/">http://www.census.gov/population/projections/</a>.
- 29 USDA (U.S. Department of Agriculture). 2012. USDA Agricultural Projections to 2021. Long-
- 30 Term Projections Report OCE-2012-1, Washington, D.C. Available at
- 31 http://www.usda.gov/oce/commodity/archive\_projections/USDAAgriculturalProjections2021.pdf.
- 32 Yankee Atomic Electric Company (YAEC). 2012. Yankee Rowe Decommissioning Study Plan.
- Rowe, Massachusetts.

## 7.0 Cost-Benefit Analysis

2 3 4 5 6 7 8 9 10	In this chapter, the U.S. Nuclear Regulatory Commission (NRC) analyzes and compares the benefits and costs associated with the proposed action, other action alternatives, and the no-action alternative. This chapter, along with the rest of this "Waste Confidence Generic Environmental Impact Statement" (draft GEIS), informs the NRC's decision regarding which alternative to implement. Each of the action alternatives satisfies the purpose and need for this draft GEIS, which is to (1) improve the efficiency of the NRC's licensing process by generically addressing the environmental impacts of continued storage, (2) prepare a single document that reflects the NRC's current understanding of these environmental impacts, and (3) respond to the issues identified in the remand by the Court in the <i>New York v. NRC</i> decision (State of New York et al. v. NRC 2012).
12 13 14 15 16 17	Each alternative provides a means for the NRC to address, in its environmental review documents, the environmental impacts of continued spent fuel storage (continued storage) at a reactor site or at an away-from-reactor storage facility. In Chapters 4 and 5 of this draft GEIS, the NRC discusses the potential impacts of continued at-reactor and away-from-reactor storage respectively, that may occur under three different continued-storage timeframes. In Chapter 6, the NRC addresses the potential cumulative impacts of continued storage.
18 19 20 21 22 23 24 25 26	The alternatives considered in this chapter do not noticeably alter the environmental impacts from continued storage that the NRC addressed in Chapters 4, 5, and 6. The alternatives considered in this chapter instead provide different approaches that the NRC could apply to future licensing activities that can satisfy the agency's responsibility to consider the potential environmental impacts of continued storage in deciding whether to issue certain licenses. As a result, the costs and benefits shown in this chapter include the specific costs and benefits of the several alternatives. The costs and benefits do not include the environmental impacts of continued storage, an activity that will occur regardless of the alternative that the NRC selects to consider its impacts.
27 28 29 30 31 32 33	Section 7.1 of this chapter contains the assumptions underlying the NRC's cost-benefit analysis Section 7.2 contains the costs and benefits of the no-action alternative, while Section 7.3 contains the costs and benefits of the proposed action. Section 7.4 contains the costs and benefits of the GEIS-only alternative, and Section 7.5 contains the costs and benefits of the policy-statement alternative. Finally, Section 7.6 contains a summary and comparison of the costs and benefits of all alternatives. Additional details about the NRC's estimated cost calculations are available in Appendix H, Estimated Cost of Alternatives.

September 2013 7-1 Draft NUREG-2157

Cost-Benefit Analysis

1

7.1	Assumption	S
	/ 100aiiiptioii	_

- 2 Throughout this chapter, the NRC projects the estimated costs and benefits of alternative ways
- 3 the agency can consider the environmental impacts of continued storage. To the extent that the
- 4 NRC considers cost information, the NRC presents figures in constant 2013 dollars and by
- 5 applying 3 percent and 7 percent discount rates, as provided in Office of Management and
- 6 Budget (OMB) Circular A-4 (OMB 2003) and NUREG/BR-0058, Revision 4, "Regulatory
- 7 Analysis Guidelines for the U.S. Nuclear Regulatory Commission" (NRC 2004).
- 8 In this analysis, the NRC projects the costs of each alternative from fiscal year 2015 (October
- 9 2014 through September 2015) through fiscal year 2044 (October 2043 through September
- 10 2044). The NRC adopted this 30-year time period based on the example provided in OMB
- 11 Circular A–4 and based on the approximate cumulative time period for which previous versions
- of the Waste Confidence rule (Title 10 of the Code of Federal Regulations Section 51.23
- 13 [10 CFR 51.23]) have existed. The 30-year time period allows for meaningful comparisons
- 14 among alternatives. The 30-year time period begins in the month after the Waste Confidence
- rulemaking is currently scheduled for completion.
- 16 The NRC made reasonable assumptions for current and future licensing reviews that inform the
- 17 NRC's cost estimates. This analysis considers site-specific licensing reviews over 30 years that
- would rely on 10 CFR 51.23 to address the environmental impacts of continued storage. All
- assumptions related to NRC costs for continued storage include costs associated with the
- additional NRC efforts on National Environmental Policy Act of 1969, as amended (NEPA)
- 21 reviews as well as NRC participation in adjudicatory hearings, as appropriate.
- The draft GEIS assumptions are based in part on NRC projections of current and likely licensing
- reviews (see, for example, SECY-12-0132 for a list of applications currently under review or
- projected through the end of 2014 [NRC 2012a]). The assumptions address three important
- licensing actions: new reactor applications (pursuant to 10 CFR Part 50 or Part 52), reactor
- license renewal applications (pursuant to 10 CFR Part 54), and site-specific independent spent
- fuel storage installations (ISFSI) applications (pursuant to 10 CFR Part 72).
- 28 The NRC assumes that applicants for new or renewed licenses affected by the Waste
- 29 Confidence rule would incur costs in the absence of a Waste Confidence rule equal to those the
- NRC incurs in addressing the impacts of continued storage. As a result, the total costs for site-
- 31 specific reviews are double the NRC's costs discussed in this chapter. Quantified totals in the
- 32 tables in this chapter include industry costs. The NRC assumes that applicants will incur
- additional costs by developing applications that address the environmental impacts of continued
- 34 storage, responding to the NRC's requests for additional information related to continued
- storage, and participating in any adjudicatory proceedings related to continued storage.

Cost-Benefit Analysis

- 1 The NRC calculated its estimated costs based on anticipated staff time—measured in full-time
- 2 equivalents, or FTEs—and anticipated contractor effort, where applicable, measured in contract
- dollars. The average cost for one NRC staff FTE is \$173,000 per year, which is based on the 3
- methodology provided in NUREG/CR-4627, "Generic Cost Estimates" (Sciacca 1992). The 4
- NRC's estimates of potential licensing actions and associated cost calculations are available in 5
- Appendix H, Estimated Costs of Alternatives. 6

#### 7.1.1 **New Reactor Applications**

- 8 The NRC is currently reviewing nine combined license (COL) applications and one early site
- 9 permit (ESP) application (see Appendix H, Table H-1, for a list of applications). 1 In reviewing
- 10 each COL and ESP application, the NRC develops a site-specific environmental impact
- 11 statement (EIS) that addresses the potential environmental impacts of the proposed facility.
- The NRC assumes that the first site-specific review of the environmental impacts of continued 12
- 13 storage would require more time and effort than subsequent reviews, because the first
- 14 application would be developed with a general approach that could then be used in subsequent
- 15 application reviews.

7

In general, COL and ESP application reviews take longer and require more staff effort to 16

- 17 complete than other NRC reviews that rely on the Waste Confidence rule. Among other factors,
- 18 COL and ESP applications frequently include cooperating agencies, while COL proceedings
- additionally require mandatory hearings prior to a Commission decision on an application. The 19
- NRC estimates that the first site-specific review of continued storage in a COL EIS supplement<sup>2</sup> 20
- 21 would require approximately 3.9 FTEs, or \$675,000, and \$1 million in contractor support (total of
- 22 \$1.67 million), based on staff experience supplementing COL EISs. The NRC estimates that

<sup>&</sup>lt;sup>1</sup> One of the COL applications currently under review, Calvert Cliffs Unit 3, is subject to substantial uncertainty. An NRC Atomic Safety and Licensing Board (ASLB) found that the plant's applicants are ineligible to receive a COL because the applicants are wholly owned by a foreign company, in violation of Commission policy based on Section 103d of the Atomic Energy Act (LBP-12-19). On March 11, 2013, the Commission denied the applicants' appeal of the ASLB's decision (CLI-13-04) (NRC 2013a). The applicants have stated that they intend to find a domestic co-owner for the proposed facility. For the purposes of this analysis, however, the NRC has retained the Calvert Cliffs Unit 3 COL application. <sup>2</sup> Under 10 CFR 51.92(a), the NRC prepares a supplement to a final EIS when a proposed action has not yet been taken, but there are either substantial changes in the proposed action that are relevant to environmental concerns or there are new and significant circumstances or information relevant to environmental concerns and bearing on the proposed action or its impacts. For the first three newreactor reviews, the NRC anticipates that it would supplement final EISs. The supplementation process includes development of a draft supplemental EIS, publication of the draft supplemental EIS, an opportunity for public comments on the draft, NRC efforts to consider and resolve comments, and publication of a final supplemental EIS. This process generally duplicates costs already incurred in a standard EIS process. During the supplementation process, applicants may incur expenses when they develop supplements to existing applications, when they respond to NRC requests for additional information, and when they participate in adjudicatory proceedings related to issues raised during the supplemental EIS process.

#### Cost-Benefit Analysis

- the next two reviews will require supplementation of existing EISs at a cost of approximately
- 2.9 FTEs, or \$502,000, and \$500,000 in contract support (a total of \$1.00 million) each. The
- 3 NRC estimates that the remaining new reactor reviews, which do not require supplementation,
- 4 will require 0.3 FTE, or \$51,900.3 See Appendix H, Table H-1, in for new reactor cost
- 5 calculations.
- As noted in Chapter 2 of this draft GEIS, the NRC is currently engaged in preapplication
- 7 activities with several applicants for light water small modular reactors. Because the light water
- 8 reactor fuel that would be used in iPWR (integral pressurized water reactors; a type of small
- 9 modular reactor) designs is substantially similar to existing light water reactor fuel (i.e., zircaloy
- 10 clad, low-enriched uranium oxide pellets in square cross-section fuel rod arrays), iPWR fuel is
- within the scope of the draft GEIS analysis. The NRC expects to receive applications for NRC
- review and approval of small modular designs pursuant to 10 CFR Part 52 as early as 2013
- 13 (NRC 2013b), but there is no current plan for the NRC to receive or begin review of applications
- 14 for specific small modular reactor power plants.
- 15 Design certification reviews for iPWRs would not require assessments of the impacts of
- 16 continued storage, but licensing reviews for specific sites would require such assessments. At
- the time of this draft GEIS publication, only one licensee, the Tennessee Valley Authority (TVA),
- has expressed an interest in pursuing construction permits pursuant to 10 CFR Part 50 for two
- 19 to six small modular reactors, with potential subsequent units licensed pursuant to 10 CFR
- 20 Part 52 (NRC 2013c). In 2011, TVA informed the NRC of its intent to submit a construction
- 21 permit application in 2012 (TVA 2011), but TVA has not submitted such an application as of the
- 22 draft GEIS publication date.
- As a result of the substantial uncertainties associated with future small modular reactor licensing
- reviews, the NRC has not included any small modular reactors in its cost projections. Beyond
- 25 the uncertainty related to applications, there is some uncertainty about review costs for small
- 26 modular reactor applications. It is reasonable to assume, however, that the effort necessary to
- 27 address the environmental impacts of continued storage for small modular reactors will be similar
- 28 to the effort necessary to address the environmental impacts of continued storage for other new
- reactor applications. If applicants develop and submit applications for small modular reactors to
- the NRC, then each additional review activity would require an estimated 0.3 FTE, or \$51,900.

.

<sup>&</sup>lt;sup>3</sup> An additional facility, Watts Bar Nuclear Plant, Unit 2, is a proposed new reactor currently undergoing an operating license review under 10 CFR Part 50. The NRC projects that Watts Bar Nuclear Plant, Unit 2 would require approximately 1.4 FTEs and no contractor support for a review of environmental impacts of continued storage, for a total cost of \$242,000. The approach and format for the Watts Bar Nuclear Plant, Unit 2 EIS (NRC 2011) is substantially similar to EISs developed for reactor license renewal, so the cost projection is the same as the projection applied to plants undergoing license renewal reviews that require EIS supplementation.

Cost-Benefit Analysis

#### 7.1.2 Reactor License Renewal

- 2 The NRC currently has 10 reactor license renewals under review (see Appendix H, Table H-2,
- for a list of applications). An approved license renewal may add up to 20 years of additional
- 4 operation to an existing commercial power reactor license (10 CFR 54.31(b)).
- 5 In the course of reviewing a license renewal application, the NRC prepares a site-specific
- 6 supplement to the GEIS for License Renewal of Nuclear Plants (License Renewal GEIS, or
- 7 NUREG-1437). A supplemental EIS for license renewal requires less time and effort than a
- 8 COL or ESP EIS, because the License Renewal GEIS has already addressed many
- 9 environmental issues; the plant under review has typically been operating at the site for at
- least 20 years (avoiding the need for a review of alternative sites for the proposed renewal) and
- its effects on the environment tend to be well understood;, and because license renewal
- typically involves no new construction. In addition, license renewal EISs typically do not include
- 13 cooperating agencies and do not require mandatory hearings.

14 The NRC projects that the first site-specific review of continued storage in a supplemental EIS

- for license renewal would require more time and effort than subsequent reviews in order to
- develop a general approach that subsequent reviews would then use. The first review would
- 17 require an estimated 2.5 FTEs, or \$433,000 based on NRC experience supplementing license
- renewal EISs. The NRC further projects that some reviews would require supplementation of
- existing EISs, and these reviews would require approximately 1.4 FTEs, or \$242,000. Reviews
- that have already begun but that do not require supplementation would require approximately
- 21 1.1 FTEs, or \$190,000. Reviews of applications that have not yet been submitted would require
- 22 approximately 0.3 FTE, or \$51,900, or the same amount of effort as new reactor reviews that do
- 23 not require supplementation. In addition to reviews already received, the NRC projects that all
- 24 plants that have yet to apply for license renewal would apply for renewal by 2020 for purposes
- of this analysis (NRC 2013d).<sup>4</sup> See Appendix H, Table H-2, for license renewal cost
- 26 calculations.

27

28

30

1

Further, the NRC assumes that approximately half of the existing reactor fleet will apply for

- subsequent license renewal (which could allow plants to operate for up to 80 years) beginning in
- 29 2017. The NRC estimates that it will review a total of 28 applications—or one application per

<sup>4</sup> Watts Bar Nuclear Plant, Unit 1 is the only unit licensed under 10 CFR Part 50 that does not have a renewed license because it is not yet eligible to request renewal. The NRC assumes that this facility will undergo a license renewal review for purposes of this analysis.

#### Cost-Benefit Analysis

- 1 year—from 2017 through the end of 2044.<sup>5</sup> The NRC assumes that the continued storage
- 2 portion of these NEPA reviews will be substantially similar to the reviews performed during the
- 3 initial license renewal review. The NRC estimates that subsequent license renewal reviews will
- 4 require an estimated 0.3 FTE, or \$51,900.

#### 7.1.3 ISFSI Licensing

- 6 Currently, 15 sites possess site-specific ISFSI licenses (NRC 2013e), and one potential
- 7 applicant has expressed an interest in licensing a new away-from-reactor ISFSI (ELEA 2013).6
- 8 The majority of existing ISFSIs, however, are generally licensed. The NRC does not perform a
- 9 site-specific renewal review for generally licensed ISFSIs; rather, historically, the NRC has
- performed an environmental assessment (EA) (with a finding of no significant impact [FONSI])
- for each available cask design, and the facilities' ability to possess nuclear materials is subject
- to its 10 CFR Part 50 (or 10 CFR Part 52) license. As a result, the NRC assumes, for purposes
- of this analysis, that there are no costs associated with general ISFSI licensing related to
- 14 considering the environmental impacts of continued storage during the 30-year analysis period.
- 15 The licensed term for a site-specific licensed ISFSI must not exceed 40 years
- 16 (10 CFR 72.42(a)). During site-specific ISFSI licensing (new licenses and license renewals),
- the NRC typically develops an EA that concludes with a FONSI. To date, every site-specific
- 18 ISFSI EA has reached a FONSI.
- The NRC estimates that approximately 0.5 FTE, or \$86,500, is necessary to support site-
- 20 specific considerations of Waste Confidence matters in the first two ISFSI EAs, both of which
- are currently under review. The NRC estimates that later ISFSI EAs will require 0.25 FTE, or
- 22 \$43,300. See Appendix H, Table H-3, for ISFSI-related cost calculations and a list of affected
- 23 actions.

5

.

<sup>&</sup>lt;sup>5</sup> Commercial nuclear power plant licensees typically apply for license renewal for all reactors at a site at the same time. There are currently 61 sites that host commercial power reactors with 10 CFR Part 50 operating licenses or both 10 CFR Part 50 operating licenses and 10 CFR Part 52 combined licenses. Of these sites, licensees have indicated that they will cease nuclear operations at three of them (Kewaunee, Crystal River, and Oyster Creek). Of the remaining 58 sites, licensees at three sites could apply for license renewal after 2044 and still submit timely renewal applications (Comanche Peak Units 1 and 2, Seabrook, and Watts Bar Nuclear Plant, Unit 1). Because the NRC assumes that approximately half of the licensees will apply for initial or subsequent license renewal, the NRC includes 28 initial or subsequent-renewal reviews in this analysis. The analysis does not prejudge the outcome of any pending or future license renewal review; rather it addresses the potential cost implications of potential subsequent renewals.

<sup>&</sup>lt;sup>6</sup> Private Fuel Storage (PFS)—an away-from-reactor facility—holds a site-specific license, but has not taken delivery of spent fuel, and has recently requested that the NRC terminate its license (PFS 2012). The NRC has retained PFS in this analysis, to represent a future away-from-reactor facility.

Cost-Benefit Analysis

# 7.2 Estimated Costs and Benefits of the No-Action Alternative

Under the no-action alternative, the NRC would neither implement a new Waste Confidence rule supported by a GEIS nor would it implement any other alternative considered in this draft GEIS. The NRC would review the generic environmental impacts from continued storage in licensing-specific NEPA reviews that the NRC performs for new reactor licensing, reactor license renewal, ISFSI licensing, and ISFSI license renewal (see Appendix H, Table H-1, Table H-2, and Table H-3 for affected actions and their respective estimated costs). The NRC and license applicants incur the majority of the costs from the no-action alternative. Costs also accrue through NRC adjudicatory activities, which affect the NRC, license applicants, and petitioners or interveners. In general, expenses to petitioners are case-specific and difficult to quantify, so the NRC has not quantified them here. Table 7-1 contains cost estimates for the no-action alternative based on the detailed information presented in Appendix H.

Table 7-1. Constant and Discounted Estimated Costs of the No-Action Alternative

	Estimated Costs (millions of dollars)			
Components <sup>(a)</sup>	Constant Dollars	3% Discount Case	7% Discount Case	
Site-Specific Review Costs	\$24.3	\$21.4	\$18.6	
GEIS Costs	-	-	-	
Rulemaking Costs	-	-	-	
Policy Statement Costs	-	-	-	
Estimated Total Cost	\$24.3	\$21.4	\$18.6	

(a) Table 7-1, Table 7-2, Table 7-3, and Table 7-4 contain line items for site-specific review costs, GEIS costs, rulemaking costs, and policy statement costs. Here, the no-action alternative does not include a GEIS, rulemaking, or a policy statement, so the NRC includes no costs for those components in Table 7-1. The NRC populates subsequent tables according to the components included in each subsequent alternative.

The primary quantifiable benefit of the no-action alternative is that the NRC would not need to prepare a GEIS and rule or a policy statement. In addition, there is a public-perception benefit from the NRC's reviewing the environmental impacts of continued storage in site-specific licensing actions. In a site-specific NEPA analysis, the NRC would describe location-specific conditions, address the site-specific impacts of a potential licensing action, and address the impacts of continued storage. The value of reviewing continued storage in site-specific NEPA analyses is difficult to quantify; however, a site-specific analysis of the environmental impacts of continued storage would likely not reveal any new information that cannot be addressed in a generic analysis.

Another cost of the no-action alternative relates to increased scheduling uncertainties in licensing due to additional environmental reviews and potential increased litigation associated

September 2013 7-7 Draft NUREG–2157

#### Cost-Benefit Analysis

- 1 with continued storage. The effects of schedule uncertainties are likely to be most significant for
- 2 new reactor or new site-specific ISFSI applicants. Delays can be more costly for new reactor
- applicants, which could incur billions of dollars of additional expenses if a project is delayed.
- 4 These costs can include increased financing costs, longer-term accumulation of interest on
- 5 debt, replacement-power costs, and contractual penalties. Because these costs are highly
- 6 case-specific, the NRC has not attempted to quantify them.
- 7 Applicants for renewed reactor and site-specific ISFSI licenses that submit timely and sufficient
- 8 renewal applications are protected from schedule uncertainty, at least insofar as continued
- 9 operations are concerned, by 10 CFR 2.109. Specifically, 10 CFR 2.109 allows for operations
- of reactors and ISFSIs until such applications have been finally determined, even if final
- determination takes place after the license expiration date. Nonetheless, delays may affect
- applicants' plans to commence activities that may depend upon renewed licenses. Because
- these types of expenses vary significantly and are case-specific, the NRC has not attempted to
- 14 quantify them.

15

### 7.3 Estimated Costs and Benefits of the Proposed Action

- In the proposed action, the NRC implements a regulatory approach that includes an update to
- the Waste Confidence rule, 10 CFR 51.23, that codifies the results of this draft GEIS. The
- update would clarify that, because the impacts of continued storage have been generically
- 19 assessed in a GEIS and codified in a rule, the NEPA analyses for future reactor and spent fuel
- storage facility licensing actions would not need to independently consider the environmental
- 21 impacts of continued storage. The Rule also serves to preclude any challenge to the NRC's
- 22 assessment of the environmental impacts of continued storage in a site-specific licensing action,
- 23 unless a petitioner can show that sufficient "special circumstances" exist to justify waiving
- 24 10 CFR 51.23 in a particular proceeding (10 CFR 2.335).
- 25 The primary benefit of the proposed action is that it eliminates the costs associated with site-
- 26 specific licensing reviews of issues related to the environmental impacts of continued storage.<sup>7</sup>
- 27 In addition, this approach is generally consistent with Council on Environmental Quality (CEQ)
- 28 guidance regarding efficiency and timeliness under NEPA (77 FR 14473).
- As shown in Table 7-2, preparation of the GEIS and Rule incurs costs not incurred under the
- 30 no-action alternative. The NRC estimates that the proposed action will require approximately
- 31 23 FTEs, or \$3.98 million, in each of 2013 and 2014, or \$8 million total (undiscounted). In
- addition, the proposed action will require an estimated \$6 million (undiscounted) of contract

.

<sup>&</sup>lt;sup>7</sup> While there may be some costs associated with developing a generic statement on continued storage within a site-specific NEPA document, as well as responding to potential adjudicatory issues related to continued storage, these costs are assumed to be negligible. Therefore, the site-specific review costs are assumed to be \$0 for this analysis.

Cost-Benefit Analysis

support spread across the 2 years. Most of the expenditures associated with the proposed action will occur as a result of the GEIS development. The NRC estimates that approximately 6 FTE, or \$1.04 million, of the total expenditure is a result of the rulemaking portion of the proposed action. See Appendix H, Table H-4, for more information regarding GEIS and rulemaking costs.

6

5

Table 7-2. Constant and Discounted Estimated Costs of the Proposed Action

	Estimated Costs (millions of dollars)			
Components	Constant Dollars	3% Discount Case	7% Discount Case	
Site-Specific Review Costs	-	-	-	
GEIS Costs	\$12.9	\$12.7	\$12.5	
Rulemaking Costs	\$1.04	\$1.02	\$1.00	
Policy Statement Costs	-	-	-	
Estimated Total Cost <sup>(a)</sup>	\$14.0	\$13.8	\$13.5	
(a) Due to rounding, some costs m	nay not appear to sum correc	tly.		

#### 7.4 **Estimated Costs and Benefits of the GEIS-Only Alternative**

The GEIS-only alternative is similar to the proposed action insofar as the NRC develops and 9 relies upon a GEIS. It differs because the Commission does not incorporate the GEIS findings 10 11 into a rule. Because the Commission does not codify the GEIS findings in this alternative, the environmental impacts of continued storage remain open to site-specific consideration by the 12 NRC. Petitioners may also challenge an applicant's or the NRC's consideration of the impacts 13 14 of continued storage without a waiver petition pursuant to 10 CFR 2.335. Reliance on a GEIS to 15 address generic issues is consistent with CEQ guidance regarding efficiency and timeliness under NEPA (77 FR 14473).

16

17

18

19

20

21 22

23 24

25

26

27

7

8

The primary benefit of the GEIS-only alternative relative to the no-action alternative is that it reduces NRC and applicant costs in conducting site-specific NEPA reviews. The NRC assumes that applicants will refer to GEIS findings in environmental reports and the NRC will incorporate GEIS findings and analyses by reference into NEPA documents for new reactor licensing, reactor license renewals, ISFSI licensing, and ISFSI license renewals. The NRC assumes that reliance on the GEIS in site-specific reviews may resolve concerns for some issues related to continued storage, while other issues may require additional effort to resolve comments, address site-specific litigation, or to establish that the GEIS findings are applicable to a specific licensing proceeding. As a result, the NRC assumes that the GEIS-only alternative will decrease the cost to the NRC and applicants by 50 percent compared to the no-action alternative at best, and at worst will not reduce the NRC and applicant effort compared to the

September 2013 7-9 Draft NUREG-2157

#### Cost-Benefit Analysis

no-action alternative. Therefore, the NRC presents the costs of the GEIS-only alternative for site-specific reviews as a range in Table 7-3.

Table 7-3. Constant and Discounted Estimated Costs of the GEIS-Only Alternative

	Estimated Costs (millions of dollars)			
Components	Constant Dollars	3% Discount Case	7% Discount Case	
Site-Specific Review Costs	\$12.2 to \$24.3	\$10.7 to \$21.4	\$9.31 to \$18.6	
GEIS Costs	\$12.9	\$12.7	\$12.5	
Rulemaking Costs	-	-	-	
Policy Statement Costs	-	-	-	
Estimated Total Cost <sup>(a)</sup>	\$25.1 to \$37.3	\$23.4 to \$34.1	\$21.8 to \$31.1	
(a) Due to rounding, costs may app	pear not to sum correctly.			

As was the case in the no-action alternative, there is a public-perception benefit from the NRC's reviewing the environmental impacts of continued storage in site-specific licensing actions as part of the GEIS-only alternative. In a site-specific NEPA analysis, the NRC would describe location-specific conditions, address the site-specific impacts of a potential licensing action, and address the impacts of continued storage. The value of reviewing continued storage in site-specific NEPA analyses is difficult to quantify; however, a site-specific analysis of the environmental impacts of continued storage would likely not reveal any new information that cannot be addressed in a generic analysis.

Preparation of the GEIS, however, requires costs not incurred under the no-action alternative, as shown in Table 7-3. GEIS preparation requires an estimated 20 FTEs, or \$3.46 million, in each of 2013 and 2014, or \$7.92 million total (undiscounted). In addition, GEIS preparation will require an estimated \$6 million of contract support spread across the 2 years. See Appendix H, Table H-4, for more information regarding GEIS costs.

Similar to the no-action alternative, another cost of the GEIS-only alternative relates to increased scheduling uncertainties in licensing due to additional environmental reviews and potential increased litigation associated with continued storage. The effects of schedule uncertainties are likely to be most significant for new reactor or new site-specific ISFSI applicants. Delays can be more costly for new reactor applicants, which could incur billions of dollars of additional expenses if a project is delayed. These costs can include increased financing costs, longer-term accumulation of interest on debt, replacement-power costs, and contractual penalties. Because these costs vary significantly and are case-specific, the NRC has not attempted to quantify them.

Applicants for renewed reactor and site-specific ISFSI licenses that submit timely and sufficient renewal applications are protected from schedule uncertainty, at least insofar as continued

Cost-Benefit Analysis

operations are concerned, by provisions of 10 CFR 2.109. Specifically, 10 CFR 2.109 allows for operations of reactors and ISFSIs until such applications have been finally determined, even if final determination takes place after the license expiration date. Nonetheless, delays may affect applicants' plans to commence activities that may depend upon renewed licenses. Because these types of expenses are case-specific, the NRC has not attempted to quantify them.

# 7.5 Estimated Costs and Benefits of the Policy Statement Alternative

The policy-statement alternative is similar to the GEIS-only alternative. As in the GEIS-only alternative, the policy-statement alternative would rely on a GEIS to address the environmental impacts of continued storage. In addition, the Commission would develop a policy statement to address specific issues and to bind the NRC in its approach to addressing the environmental impacts of continued storage in site-specific environmental reviews.

As in the GEIS-only alternative, the Commission does not incorporate the GEIS findings into a rule. Because the Commission does not codify the GEIS findings in this alternative, the environmental impacts of continued storage remain open to site-specific consideration by the NRC, within the constraints imposed by the Commission's policy statement. Petitioners may challenge an applicant's or the NRC's consideration of the impacts of continued storage without a waiver petition pursuant to 10 CFR 2.335 and would not be constrained by the Commission's policy statement on continued storage. Reliance on a GEIS, however, to address generic issues is consistent with CEQ guidance regarding efficiency and timeliness under NEPA (77 FR 14473).

In application, the policy-statement alternative is substantially similar to the GEIS-only alternative. The primary benefit is that it reduces NRC and applicant effort in conducting reviews, thereby increasing efficiency and thus decreasing cost. The NRC assumes that applicants will refer to GEIS findings in environmental reports, and the NRC will incorporate GEIS findings and analyses by reference into site-specific EISs for new reactors, reactor license renewals, and ISFSI licensing. As in the GEIS-only alternative, the NRC assumes that reliance on the GEIS in site-specific reviews may resolve concerns for some issues related to continued storage, while other issues may require additional effort to resolve comments, address sitespecific litigation, or to establish that the GEIS findings are applicable to a specific licensing proceeding. The NRC assumes that the decreased cost in conducting site-specific reviews under the policy-statement alternative relative to the no-action alternative is likely to be similar to the decreased effort from the GEIS-only approach relative to the no-action alternative. The NRC assumes that the policy-statement alternative will decrease the cost to the NRC and applicants by an estimated 50 percent relative to the no-action alternative at best, and at worst will not reduce the NRC and applicant effort compared to the no-action alternative. The NRC therefore presents the cost of the policy-statement alternative as a range in Table 7-4.

September 2013 7-11 Draft NUREG–2157

#### Cost-Benefit Analysis

Table 7-4. Constant and Discounted Estimated Costs of the Policy-Statement Alternative

	Estimated Costs (millions of dollars)			
Components	Constant Dollars	3% Discount Case	7% Discount Case	
Site-Specific Review Costs	\$12.2 to \$24.3	\$10.7 to \$21.4	\$9.31 to \$18.6	
GEIS Costs	\$12.9	\$12.7	\$12.5	
Rulemaking Costs	-	-	-	
Policy Statement Costs	\$0.519	\$0.511	\$0.502	
Estimated Total Cost <sup>(a)</sup>	\$25.6 to \$37.8	\$23.9 to \$34.6	\$22.3 to \$31.6	
(a) Due to rounding, costs may ap	pear not to sum correctly.			

Preparation of the GEIS and policy statement add to the costs of this alternative. The NRC estimates that a policy statement adds 3 FTEs, or \$519,000 (undiscounted), to the cost estimate for the policy-statement alternative. GEIS preparation requires an estimated 20 FTEs, or \$3.46 million, in each of 2013 and 2014, or \$7.92 million total (undiscounted). In addition, GEIS preparation will require an estimated \$6 million (undiscounted) of contract support spread across the 2 years. As a result of the effort expended in creating the GEIS and policy statement in addition to the effort expended in performing site-specific reviews, the GEIS-only alternative provides a negative net benefit when compared to the no-action alternative. See Appendix H, Table H-4, for more information regarding GEIS and policy-statement costs.

Similar to the no-action and GEIS-only alternative, another cost of the policy-statement alternative relates to increased scheduling uncertainties in licensing due to additional environmental reviews and potential increased litigation associated with continued storage. The effects of schedule uncertainties are likely to be most significant for new reactor or new site-specific ISFSI applicants. Delays can be more costly for new reactor applicants, which could incur billions of dollars of additional expenses if a project is delayed. These costs can include increased financing costs, longer-term accumulation of interest on debt, replacement-power costs, and contractual penalties. Because these costs vary significantly and are case-specific, the NRC has not attempted to quantify them.

As was the case in the no-action alternative and the GEIS-only alternative, there is a public-perception benefit from the NRC's reviewing the environmental impacts of continued storage in site-specific licensing actions as part of the policy-statement alternative. In a site-specific NEPA analysis, the NRC would describe location-specific conditions, address the site-specific impacts of a potential licensing action, and address the impacts of continued storage. The value of reviewing continued storage in site-specific NEPA analyses is difficult to quantify; however, a site-specific analysis of the environmental impacts of continued storage would likely not reveal any new information that cannot be addressed in a generic analysis.

Cost-Benefit Analysis

Applicants for renewed reactor and site-specific ISFSI licenses that submit timely and sufficient renewal applications are protected from schedule uncertainty, where continued operations are concerned, by provisions of 10 CFR 2.109. Specifically, 10 CFR 2.109 allows for operations of reactors and ISFSIs until such applications have been finally determined, even if final determination takes place after the license expiration date. Nonetheless, delays may affect applicants' plans to commence activities that may depend upon renewed licenses. Because these types of expenses vary significantly and are case-specific, the NRC has not attempted to quantify them.

### 7.6 Comparison of Alternatives

Table 7-5 summarizes the estimated quantified costs for all alternatives. It also presents the cost savings (or costs) of each action alternative relative to the no-action alternative. The analysis indicates that the quantified cost for the proposed action is significantly lower than the cost for any of the alternatives (see Table 7–5). This occurs primarily because the NRC does not undertake site-specific reviews of continued storage in the course of individual licensing proceedings as part of the proposed action. In general, the no-action alternative is substantially more costly than the proposed action, but less costly (cost savings) than either the GEIS-only or policy-statement alternatives (see Appendix H, Table H-5, for additional detail).

**Table 7-5**. Summary of Constant and Discounted Estimated Costs for Each Alternative (in millions of dollars)

<b>Proposed Action</b>	<b>GEIS-Only</b>	Policy Statement	No Action
Cons	stant 2013 Dollars		
\$14.0	\$25.1 to \$37.3	\$25.6 to \$37.8	\$24.3
\$10.4	(\$12.9) to (\$0.753)	(\$13.4) to (\$1.27)	-
3%	Discount Case		
\$13.8	\$23.4 to \$34.1	\$23.9 to \$34.6	\$21.4
\$7.65	(\$12.7) to (\$2.03)	(\$13.2) to (\$2.54)	-
7%	Discount Case		
\$13.5	\$21.8 to \$31.1	\$22.3 to \$31.6	\$18.6
\$5.11	(\$12.5) to (\$3.19)	(\$13.0) to (\$3.69)	-
	\$14.0 \$10.4 3% \$13.8 \$7.65 7% \$13.5	Constant 2013 Dollars \$14.0 \$25.1 to \$37.3 \$10.4 (\$12.9) to (\$0.753)  3% Discount Case \$13.8 \$23.4 to \$34.1 \$7.65 (\$12.7) to (\$2.03)  7% Discount Case \$13.5 \$21.8 to \$31.1	\$14.0 \$25.1 to \$37.3 \$25.6 to \$37.8 \$10.4 (\$12.9) to (\$0.753) (\$13.4) to (\$1.27)  3% Discount Case  \$13.8 \$23.4 to \$34.1 \$23.9 to \$34.6 \$7.65 (\$12.7) to (\$2.03) (\$13.2) to (\$2.54)  7% Discount Case  \$13.5 \$21.8 to \$31.1 \$22.3 to \$31.6

September 2013 7-13 Draft NUREG–2157

#### Cost-Benefit Analysis

- 1 While the no-action alternative avoids the costs associated with a GEIS and rulemaking, site-
- 2 specific review costs are significantly higher than the avoided costs of the GEIS and rulemaking.
- 3 The GEIS-only and policy-statement alternatives avoid the costs of rulemaking, but result in
- 4 higher costs than the no-action alternative because of their respective up-front costs.
- 5 In addition to quantified financial differences among the alternatives, unquantified (qualified)
- 6 differences also exist. Table 7-6 contains a summary of unquantified costs and benefits of the
- 7 alternatives. First, all alternatives other than the proposed action create schedule uncertainties
- 8 that result from site-specific litigation of generic continued storage issues. While costs that
- 9 result from these uncertainties may be large, they are difficult to quantify because they vary
- significantly, and they are case- and fact-dependent. The ability to litigate site-specific issues
- without a waiver petition pursuant to 10 CFR 2.335 carries both costs and benefits. In addition,
- there is a public-perception benefit from NRC's reviewing continued storage in site-specific
- 13 licensing actions.
- As noted in the introduction to this chapter, each of the alternatives here provides a means of
- addressing the environmental impacts of continued storage. The alternatives do not noticeably
- alter the NRC's assessment of environmental impacts presented in Chapters 4, 5, and 6, so the
- environmental impacts identified in those chapters are applicable regardless of which alternative
- 18 NRC chooses to pursue.
- 19 The NRC considers the results of this analysis in the cost-benefit balance discussion contained
- in Section 8.6, and this analysis informs the NRC's recommendation in Section 8.7.

Cost-Benefit Analysis

1

### Table 7-6. Summary of Unquantified Costs and Benefits of Each Alternative

No-Action Alt	ernative
Benefits	Costs
<ul> <li>Public-perception benefit from site-specific reviews</li> <li>Public-perception benefit from the ability to challenge NRC findings without a waiver petition</li> </ul>	<ul> <li>Potential for additional delays due to site-specific litigation, which may incur substantial additional costs</li> <li>Repetitive consideration of a generic issue</li> <li>Not consistent with CEQ guidance on efficiency and timeliness</li> <li>Potential additional costs from small modular reactor applications</li> </ul>
Proposed A	Action
Benefits  Generically resolves a generic issue; avoids unnecessary, repetitive reviews  Removes potential for lengthy, site-specific litigation and resulting delays, except in cases with special circumstances  Consistent with CEQ guidance on efficiency and timeliness  Avoids potential additional costs from small modular reactor applications	<ul> <li>Costs</li> <li>Public-perception cost from precluding continued storage from site-specific review</li> <li>Public-perception cost from being unable t challenge NRC findings without a waiver petition</li> </ul>
GEIS-Or	nly
Benefits     Public-perception benefit from site-specific reviews     Public-perception benefit from the ability to challenge NRC findings without a waiver petition     Consistent with CEQ guidance on efficiency and timeliness  Policy State	Costs     Potential for additional delays due to site-specific litigation, which may incur substantial additional costs     Repetitive consideration of a generic issue     Potential additional costs from small modular reactor applications
Benefits	Costs
<ul> <li>Public-perception benefit from site-specific reviews</li> <li>Public-perception benefit from the ability to challenge NRC findings without a waiver petition</li> <li>Consistent with CEQ guidance on efficiency and timeliness</li> </ul>	<ul> <li>Potential for additional delays due to site-specific litigation, which may incur substantial additional costs</li> <li>Repetitive consideration of a generic issue</li> <li>Potential additional costs from small modular reactor applications</li> </ul>

September 2013 7-15 Draft NUREG-2157

#### Cost-Benefit Analysis

### 7.7 References

- 2 10 CFR Part 2. Code of Federal Regulations, Title 10, Energy, Part 2, "Agency Rules of
- 3 Practice and Procedure." Washington, D.C.
- 4 10 CFR Part 50. Code of Federal Regulations, Title 10, Energy, Part 50, "Domestic Licensing of
- 5 Production and Utilization Facilities." Washington, D.C.
- 6 10 CFR Part 51. Code of Federal Regulations, Title 10, Energy, Part 51, "Environmental
- 7 Protection Regulations for Domestic Licensing and Related Regulatory Functions."
- 8 Washington, D.C.

- 9 10 CFR Part 52. Code of Federal Regulations, Title 10, Energy, Part 52, "Licenses,
- 10 Certifications, and Approvals for Nuclear Power Plants." Washington, D.C.
- 10 CFR Part 54. Code of Federal Regulations. Title 10. Energy, Part 54. "Requirements For
- 12 Renewal Of Operating Licenses For Nuclear Power Plants." Washington, D.C.
- 13 10 CFR Part 72. Code of Federal Regulations, Title 10, Energy, Part 72, "Licensing
- 14 Requirements for the Independent Storage of Spent Nuclear Fuel, High-Level Radioactive
- Waste, and Reactor-Related Greater than Class C Waste." Washington, D.C.
- 16 77 FR 14473. March 12, 2012. "Final Guidance on Improving the Process for Preparing
- 17 Efficient and Timely Environmental Reviews Under the National Environmental Policy Act."
- 18 Federal Register, Council on Environmental Quality, Washington, D.C.
- 19 Atomic Energy Act of 1954, as amended. 42 USC 2011, et seq.
- 20 Eddy-Lea Energy Alliance (ELEA). 2013. Letter from J.M. Maddox to C. Haney dated February
- 21 26, 2013, regarding "Notice of Intent to Submit a License Application for Consolidate Used
- Nuclear Fuel Facility." Hobbs, New Mexico. Accession No. ML13067A278.
- National Environmental Policy Act of 1969, as amended (NEPA). USC 4321, et seq.
- NRC (U.S. Nuclear Regulatory Commission). 2004. Regulatory Analysis Guidelines of the
- 25 U.S. Nuclear Regulatory Commission. NUREG/BR-0058, Revision 4. Washington, D.C.
- 26 Accession No. ML042820192.
- 27 NRC (U.S. Nuclear Regulatory Commission). 2011. Draft Supplemental Environmental Impact
- 28 Statement Related to the Operation of Watts Bar Nuclear Plant, Unit 2. NUREG-0498
- 29 Supplement 2, Washington, D.C. Accession Nos. ML11298A094, ML11298A095.

Cost-Benefit Analysis

- 1 NRC (U.S. Nuclear Regulatory Commission). 2012a. Memorandum from C. Haney to The
- 2 Commissioners dated October 3, 2012, regarding "Implementation of Commission
- 3 Memorandum and Order CLI-12-16 Regarding Waste Confidence Decision and Rule with
- 4 Enclosure: Licensing Actions Affected by Waste Confidence Remand." Washington, D.C.
- 5 Package Accession No. ML12276A054.
- 6 NRC (U.S. Nuclear Regulatory Commission). 2012b. Order (Granting Summary Disposition of
- 7 Contention I, LBP-12-19, UniStar and Calvert Cliffs). Atomic Safety and Licensing Board
- 8 Panel, LBP-12-19, Washington, D.C. Accession No. ML12243A425.
- 9 NRC (U.S. Nuclear Regulatory Commission). 2013a. Memorandum and Order [Decision
- 10 LBP-12-19, UniStar and Calvert Cliffs]. CLI-13-04, Washington, D.C. Accession
- 11 No. ML1307A117.
- 12 NRC (U.S. Nuclear Regulatory Commission). 2013b. "Advanced Reactors." Available at
- 13 <a href="http://www.nrc.gov/reactors/advanced.html">http://www.nrc.gov/reactors/advanced.html</a>. Washington, D.C.
- 14 NRC (U.S. Nuclear Regulatory Commission). 2013c. "Tennessee Valley Authority (TVA) Clinch
- River Site." Available at <a href="http://www.nrc.gov/reactors/advanced/clinch-river.html">http://www.nrc.gov/reactors/advanced/clinch-river.html</a>.
- 16 Washington, D.C.
- 17 NRC (U.S. Nuclear Regulatory Commission). 2013d. "Status of License Renewal Applications
- 18 and Industry Activities." Available at
- 19 http://www.nrc.gov/reactors/operating/licensing/renewal/applications.html. Washington, D.C.
- 20 NRC (U.S. Nuclear Regulatory Commission). 2013e. Information Digest. NUREG-1350,
- Volume 24, Appendix O: Dry Spent Fuel Storage Licensees. Washington, D.C. Accession
- 22 No. ML12230A174.
- Office of Management and Budget (OMB). 2003. Circular A–4: Regulatory Analysis.
- NRC000060, Washington, D.C. Accession No. ML11231A834.
- 25 Private Fuel Storage (PFS). 2012. Letter from R.M. Palmberg to NRC dated December 20,
- 26 2012, regarding "Termination of NRC License No. SNM-2513 for Private Fuel Storage LLC."
- 27 La Crosse, Wisconsin. Accession No. ML12356A063.
- 28 Sciacca, F. 1992. Generic Cost Estimates. NUREG/CR-4627 (Rev. 2). Science and
- 29 Engineering Associates, Inc., Albuquerque, New Mexico.
- Tennessee Valley Authority (TVA). 2011. TVA Voluntary Response to RIS 2011–02.
- Chattanooga, Tennessee. Accession No. ML110840713.

# 8.0 Summary of Environmental Impacts

2 3 4 5 6 7 8	This chapter summarizes the potential environmental impacts and consequences of continued at-reactor and away-from-reactor spent nuclear fuel (spent fuel) storage after a reactor's licensed life for operation (continued storage). In summarizing, the potential impacts and consequences of these activities are discussed in terms of (1) the unavoidable adverse environmental impacts, (2) the irreversible and irretrievable commitment of resources, and (3) the relationship between local short-term uses of the environment and the maintenance of long-term productivity.
9 10 11 12	The U.S. Nuclear Regulatory Commission's (NRC) regulations under Title 10 of the <i>Code of Federal Regulations</i> Part 51(10 CFR Part 51) implement the requirements of the National Environmental Policy Act of 1969, as amended (NEPA). Section 102(2)(C) of NEPA requires that an environmental impact statement (EIS) include information about the following:
13 14	<ul> <li>any adverse environmental effects that cannot be avoided, should the proposal be implemented</li> </ul>
15 16	<ul> <li>any irreversible and irretrievable commitments of resources that would be involved in the proposed action should it be implemented</li> </ul>
17 18	<ul> <li>the relationship between local short-term uses of the environment and the maintenance and enhancement of long-term productivity</li> </ul>
19 20	As discussed in Chapter 1, the significance of potential environmental impacts is categorized as follows:
21 22	SMALL—The environmental effects are not detectable or are so minor that they will neither destabilize nor noticeably alter any important attribute of the resource.
23 24	MODERATE—The environmental effects are sufficient to alter noticeably, but not to destabilize, important attributes of the resource.
25 26	LARGE—The environmental effects are clearly noticeable and are sufficient to destabilize important attributes of the resource.
27 28 29 30 31	For some resource areas, the impact determination language is specific to the authorizing regulation, executive order, or guidance. Specifically, the Endangered Species Act of 1973, as amended (ESA) includes findings of (1) no effect, (2) not likely to adversely affect, (3) likely to adversely affect, or (4) is likely to jeopardize the listed species or adversely modify the designated critical habitat of Federally listed species populations or their critical habitats. In

September 2013 8-1 Draft NUREG-2157

#### Summary of Environmental Impacts

- addition, regarding the NRC analyses of environmental justice impacts in the draft "Waste
- 2 Confidence Generic Environmental Impact Statement" (draft GEIS), under Executive
- 3 Order 12898 (59 FR 7629), Federal agencies are responsible for identifying and addressing
- 4 potential disproportionately high and adverse human health and environmental impacts on
- 5 minority and low-income populations.

### 8.1 Comparison of Environmental Impacts

The environmental impacts related to at-reactor storage of spent fuel are described in Chapter 4 and are summarized by timeframe in Table 8-1. Impacts associated with away-from-reactor storage of spent fuel are described in Chapter 5 and are summarized by timeframe in Table 8-2. Cumulative impacts associated with spent fuel storage when considered along with the impacts of other past, present, and reasonably foreseeable future projects are described in Chapter 6 and summarized with the incremental impacts from Chapters 4 and 5 in Table 8-3.

Table 8-1. Summary of Environmental Impacts of Continued At-Reactor Storage

Resource Area	Short-Term Storage	Long-Term Storage	Indefinite Storage
Land Use	SMALL	SMALL	SMALL
Socioeconomics	SMALL	SMALL	SMALL
Environmental Justice	No disproportionately high and adverse impacts	No disproportionately high and adverse impacts	No disproportionately high and adverse impacts
Air Quality	SMALL	SMALL	SMALL
Climate Change	SMALL	SMALL	SMALL
Geology and Soils	SMALL	SMALL	SMALL
Surface-Water Quality and Use	SMALL	SMALL	SMALL
Groundwater Quality and Use	SMALL	SMALL	SMALL
Terrestrial Resources	SMALL	SMALL	SMALL
Aquatic Ecology	SMALL	SMALL	SMALL
Special Status Species and Habitat	Impacts from the spent fuel pool would be determined as part of the ESA Section 7 consultation. Independent spent fuel storage installation (ISFSI) operations are not likely to adversely affect special status species and habitats.		y affect special status nd habitats.

14

6

7

8

9

10 11

12

### Summary of Environmental Impacts

 Table 8-1.
 Summary of Environmental Impacts of Continued At-Reactor Storage (cont'd)

Resource Area	Short-Term Storage	Long-Term Storage	Indefinite Storage
Historic and Cultural Resources	SMALL	SMALL, MODERATE, or LARGE	SMALL, MODERATE, or LARGE
Noise	SMALL	SMALL	SMALL
Aesthetics	SMALL	SMALL	SMALL
Waste Management			
LLW	SMALL	SMALL	SMALL
Mixed Waste	SMALL	SMALL	SMALL
Nonradioactive Waste	SMALL	SMALL	SMALL to MODERATE
Transportation	SMALL	SMALL	SMALL
Public and Occupational Health	SMALL	SMALL	SMALL
Accidents	SMALL	SMALL	SMALL
Sabotage or Terrorism	SMALL	SMALL	SMALL

**Table 8-2**. Summary of Environmental Impacts of Continued Storage at an Away-from-Reactor ISFSI

	•	-	•
Resource Area	Construction and Operation	Long-Term Storage	Indefinite Storage
Land Use	SMALL	SMALL	SMALL
Socioeconomics	SMALL (adverse) to LARGE (beneficial)	SMALL (adverse) to LARGE (beneficial)	SMALL (adverse) to LARGE (beneficial)
Environmental Justice	No disproportionately high and adverse impacts	No disproportionately high and adverse impacts	No disproportionately high and adverse impacts
Air Quality	SMALL to MODERATE	SMALL	SMALL
Climate Change	SMALL	SMALL	SMALL
Geology and Soils	SMALL	SMALL	SMALL
Surface-Water Quality and Use	SMALL	SMALL	SMALL
Groundwater Quality and Use	SMALL	SMALL	SMALL
Terrestrial Resources	SMALL to MODERATE	SMALL	SMALL
Aquatic Ecology	SMALL	SMALL	SMALL

1

2

Summary of Environmental Impacts

**Table 8-2**. Summary of Environmental Impacts of Continued Storage at an Away-from-Reactor ISFSI (cont'd)

	Construction and		_
Resource Area	Operation	Long-Term Storage	Indefinite Storage
Special Status Species and Habitat	the ESA Section 7 consu special status species and is not likely to adversely a would be determined as	ction of the ISFSI would be Itation. Assuming the ISFS I habitats, operation and re Iffect special status species is part of ESA Section 7 cor I affect listed species or crit	SI can be sited to avoid eplacement of the ISFSI and habitats. Impacts is sultation if continued
Historic and Cultural Resources	SMALL, MODERATE, or LARGE	SMALL, MODERATE, or LARGE	SMALL, MODERATE, or LARGE
Noise	SMALL	SMALL	SMALL
Aesthetics	SMALL to MODERATE	SMALL to MODERATE	SMALL to MODERATE
Waste Management			
LLW	SMALL	SMALL	SMALL
Mixed Waste	SMALL	SMALL	SMALL
Nonradioactive Waste	SMALL	SMALL	SMALL to MODERATE
Transportation	SMALL to MODERATE	SMALL to MODERATE	SMALL to MODERATE
Public and Occupational Health	SMALL	SMALL	SMALL
Accidents	SMALL	SMALL	SMALL
Sabotage or Terrorism	SMALL	SMALL	SMALL

**Table 8-3**. Summary of the Cumulative Impacts from Continued Storage When Added to Other Federal and Non-Federal Activities

Resource Area	Incremental Impact from At-Reactor Storage	Incremental Impact from Away-from- Reactor Storage	Cumulative Impact from Continued Storage and other Federal and Non- Federal Activities
Land Use	SMALL	SMALL	SMALL to MODERATE
Socioeconomics	SMALL	SMALL (adverse) to LARGE (beneficial)	SMALL to LARGE
Environmental Justice	No disproportionately high and adverse impacts	No disproportionately high and adverse impacts	No disproportionately high and adverse impacts

5

3

1

Summary of Environmental Impacts

**Table 8-3**. Summary of the Cumulative Impacts from Continued Storage When Added to Other Federal and Non-Federal Activities (cont'd)

1

2

3

5

6

	Incremental Impact from At-Reactor	Incremental Impact from Away-from-	Cumulative Impact from Continued Storage and other Federal and Non-
Resource Area	Storage	Reactor Storage	Federal Activities
Air Quality	SMALL	SMALL to MODERATE	SMALL to MODERATE
Climate Change	SMALL	SMALL	MODERATE
Geology and Soils	SMALL	SMALL	SMALL to MODERATE
Surface-Water Quality and Use	SMALL	SMALL	SMALL to LARGE
Groundwater Quality and Use	SMALL	SMALL	SMALL to LARGE
Terrestrial Resources	SMALL	SMALL to MODERATE	SMALL to MODERATE
Aquatic Ecology	SMALL	SMALL	SMALL to LARGE
Historic and Cultural Resources	SMALL, MODERATE, or LARGE	SMALL, MODERATE, or LARGE	SMALL, MODERATE, or LARGE
Noise	SMALL	SMALL	SMALL to MODERATE
Aesthetics	SMALL	SMALL to MODERATE	SMALL to MODERATE
Waste Management	SMALL to MODERATE	SMALL to MODERATE	SMALL to LARGE
Transportation	SMALL	SMALL to MODERATE	SMALL to MODERATE
Public and Occupational Health	SMALL	SMALL	SMALL
Accidents	SMALL	SMALL	SMALL

### 8.2 Unavoidable Adverse Environmental Impacts

4 Section 102(2)(C)(ii) of NEPA requires that an EIS include information about any adverse

environmental effects that cannot be avoided if the proposal is implemented. This draft GEIS

- provides a regulatory basis for a rule that generically addresses the small portion of reactor and
- 7 ISFSI NEPA analyses that would discuss the likely impacts of spent fuel storage during
- 8 continued storage. Other aspects of spent fuel storage will either be addressed in site-specific
- analyses or are addressed generically elsewhere. Thus, for the purposes of this draft GEIS,

September 2013 8-5 Draft NUREG–2157

### Summary of Environmental Impacts

- 1 unavoidable adverse environmental impacts are those potential impacts of the NRC action that
- 2 cannot be avoided due to constraints inherent in using at-reactor and away-from-reactor spent
- 3 fuel storage facilities to store spent fuel beyond the licensed life of operation of a reactor until a
- 4 repository is available.
- 5 The unavoidable adverse environmental impacts associated with continued storage of spent
- fuel would include impacts of (1) short-term storage in a spent fuel pool, (2) short-term storage,
- 7 (3) long-term storage, and (4) indefinite storage in at-reactor and away-from-reactor ISFSIs.
- 8 The short-term storage timeframe assumes that a repository becomes available by 60 years
- 9 after the end of the reactor's licensed life for operation. The long-term storage timeframe
- assumes that a repository becomes available by 160 years after the end of the reactor's
- 11 licensed life for operation. As discussed in Chapter 1 of this draft GEIS, the NRC believes that
- the most likely outcome is that a repository will become available to accept the spent fuel
- generated by a reactor by the end of the short-term timeframe, or 60 years after the end of the
- 14 reactor's licensed life for operation.

- The short-term storage timeframe involves continued operation of at-reactor spent fuel pool
- storage and an at-reactor or away-from-reactor ISFSI until a repository is available. The long-
- term storage timeframe involves construction and operation of a dry cask transfer facility (DTS),
- 18 continued operation of an at-reactor or away-from-reactor ISFSI, and replacement of these
  - facilities within the 100-year period. The NRC assumes a repository becomes available at the
- 20 end of the long-term timeframe. Indefinite storage continues at an at-reactor or away-from-
- 21 reactor ISFSI in perpetuity with continued aging management activities and the assumed
- 22 replacement of the ISFSI and DTS every 100 years.
- The potential impacts from the activities occurring within the three aforementioned storage
- timeframes on each resource area are described in Chapter 4 for at-reactor storage and in
- 25 Chapter 5 for away-from-reactor storage. Table 8-1 and Table 8-2 summarize the unavoidable
- adverse environmental impacts for each resource area. For at-reactor storage, the unavoidable
- 27 adverse environmental impacts for each resource area are SMALL with the exception of waste
- 28 management impacts, which are SMALL to MODERATE, and historic and cultural impacts,
- which are SMALL, MODERATE, or LARGE. These elevated impact conclusions are influenced,
- 30 in part, by the uncertainties regarding the specific circumstances of continued storage over long
- 31 timeframes, including site-specific characteristics that could affect the intensity of potential
- 32 environmental impacts, and the resulting analysis assumptions that have been made by the
- NRC as documented in detail in Chapter 4. The moderate waste-management impacts are
- 34 associated with the volume of nonhazardous solid waste generated by assumed facility
- replacement activities for only the indefinite timeframe. The SMALL, MODERATE, or LARGE
- 36 historic and cultural impacts are based on a combination of the additional surface-disturbing
- 37 activities from DTS construction and facility replacement activities during long-term and
- indefinite timeframes and a range of site-specific characteristics that are assumed for the

#### Summary of Environmental Impacts

- 1 purpose of evaluating a reasonable range of potential impacts. More specifically, these
- 2 potential historic and cultural impacts vary depending on whether resources are present, the
- 3 extent of proposed land disturbance, if the area has been previously surveyed to identify historic
- 4 and cultural resources, and if the licensee has management plans and procedures that are
- 5 protective of historic and cultural resources.
- 6 Resource areas where the impact determination language is specific to the authorizing
- 7 regulation, executive order, or guidance include special status species and environmental
- 8 justice. For special status species, at-reactor ISFSI storage would be not likely to adversely
- 9 affect special status species and habitats, whereas spent fuel pool continued storage impacts
- would be based on site-specific conditions and determined as part of an ESA Section 7
- 11 consultation. The NRC environmental justice impact analysis concluded there would be no
- disproportionately high and adverse human health and environmental impacts on minority and
- 13 low-income populations.
- For away-from-reactor storage, the unavoidable adverse environmental impacts for each
- resource area would be SMALL except for air quality, terrestrial ecology, aesthetics, waste
- 16 management, and transportation where the impacts would be SMALL to MODERATE.
- 17 Socioeconomics impacts would range from SMALL to LARGE and historic and cultural impacts
- 18 could be SMALL, MODERATE, or LARGE. The potential MODERATE impacts on air, terrestrial
- wildlife, and transportation are based on construction-related potential fugitive dust emissions,
- 20 terrestrial wildlife direct and indirect mortalities, and temporary construction traffic impacts. The
- 21 potential MODERATE impacts on aesthetics and waste management are based on noticeable
- changes to the viewshed from constructing a new ISFSI, and the volume of nonhazardous solid
- 23 waste generated by assumed ISFSI and DTS replacement activities for only the indefinite
- timeframe. Potential LARGE impacts on socioeconomics would be due to local economic tax
- 25 revenue increases from an away-from-reactor ISFSI. The LARGE impacts on historic and
- 26 cultural apply to assumed site-specific circumstances at an away-from-reactor ISFSI involving
- 27 the presence of these resources during construction activities and absence of effective
- protection measures. Specifically, these potential historic and cultural impacts vary depending
- on whether resources are present, the extent of proposed land disturbance, and whether the
- 30 licensee has management plans and procedures that are protective of historic and cultural
- 31 resources.
- 32 Resource areas where the impact determination language is specific to the authorizing
- regulation, executive order, or guidance include special status species and environmental
- 34 justice. For special status species, away-from-reactor ISFSI storage would be not likely to
- 35 adversely affect special status species and habitats based on the assumption an ISFSI can be
- 36 sited to avoid special status species and habitats. Impacts on special status species and
- habitats would be based on site-specific conditions and determined as part of an ESA Section 7
- 38 consultation. The NRC environmental justice impact analysis for an away-from-reactor ISFSI

#### Summary of Environmental Impacts

3

4

5

6

7

8

9 10

11

12

13

14

15

16

17 18

19

20

21

22

23

24

25

26 27

28

29

30

31 32

33

34

35

36 37

1 concluded there would be no disproportionately high and adverse human health and 2 environmental impacts on minority and low-income populations.

# 8.3 Irreversible and Irretrievable Commitments of Resources

Section 102(2)(C)(v) of NEPA requires that an EIS include information about irreversible and irretrievable commitments of resources that would occur if the proposed actions are implemented. The NRC guidance in NUREG-1748, "Environmental Review Guidance for Licensing Actions Associated with NMSS Programs" (NRC 2003), defines an irreversible commitment as the commitment of environmental resources that cannot be restored. In addition, an irretrievable commitment refers to the commitment of material resources that once used cannot be recycled or restored for other uses by practical means. This draft GEIS provides a regulatory basis for a rule that generically addresses the small portion of reactor and ISFSI NEPA analyses that would discuss the likely impacts of spent fuel storage during continued storage. Other aspects of spent fuel storage will either be addressed in site-specific analyses or are addressed generically elsewhere. Thus, for the purposes of this draft GEIS, the NRC is analyzing the irreversible commitments of resources that would occur if continued storage were to occur. As stated throughout this draft GEIS, this draft GEIS is not a licensing decision and does not authorize a licensee to store spent fuel.

For both at-reactor and away-from-reactor ISFSIs, there would be no irreversible and irretrievable commitments of resources during continued storage for most resources. However, impacts on land use, aesthetics, historic and cultural resources, waste management, and transportation would result in irreversible and irretrievable commitments. As finite resources, the loss of historic and cultural resources would constitute irreversible and irretrievable impacts. For the indefinite storage timeframe, land and visual resources allocated for spent fuel storage would be committed in perpetuity because continued operations would preempt other productive land uses and permanently affect the viewshed. The area of land that would be occupied by an at-reactor ISFSI is assumed to be 2.4 ha (6 ac) for both ISFSI and DTS facilities (Section 2.1.2.2) or 330 ha (820 ac) for an away-from-reactor ISFSI (Section 2.1.3). Wastemanagement activities involving waste treatment, storage, and disposal would result in irreversible commitment of capacity for waste disposal. The largest volume of waste requiring disposal during continued storage was nonradiological demolition waste from replacement of an away-from-reactor ISFSI (247,500 m<sup>3</sup> [324,000 yd<sup>3</sup>]), as described in Section 5.15.2. Repackaging of spent fuel into transportation casks would require new canisters and would generate canister waste that would have to be disposed at an approved facility (approximately 100 to 150 canisters per typical reactor, as described in Section 2.1.2.2). Transportation activities would involve irreversible and irretrievable commitment of resources including vehicle fuel for commuting workers and shipping activities.

Summary of Environmental Impacts

# 8.4 Relationship between Short-Term Uses of the Environment and the Maintenance and Enhancement of Long-Term Productivity

1

2

3

4

5 6

7

8 9

10 11

12

13

14

15

16

17

18

19

20

21

22

23 24

25

26

27

28

29 30

31

32

33

34

35

36

37

Section 102(2)(C)(iv) of NEPA requires that an EIS include information about the relationship between local short-term uses of the environment and the maintenance and enhancement of long-term productivity. The NRC guidance in NUREG-1748 (NRC 2003) further clarifies that the short-term use period represents the period of the action under review and long-term productivity period represents the period extending beyond the end of the action under review. This draft GEIS provides a regulatory basis for a rule that generically addresses the small portion of reactor and ISFSI NEPA analyses that would discuss the likely impacts of spent fuel storage during continued storage. Other aspects of spent fuel storage will either be addressed in site-specific analyses or are addressed generically elsewhere. Thus, for the purposes of this draft GEIS, the short-term use period evaluated in this chapter is the period of time encompassing all continued storage activities defined in Chapter 1 (i.e., the period of analysis of environmental impacts evaluated by the three timeframes in Chapters 4 and 5 of this draft GEIS). In addition, the long-term productivity period evaluated in this chapter is the time period beyond continued storage (i.e., based on the NRC guidance in NUREG-1748, the period beyond the action under review). As discussed in Chapter 1 of this draft GEIS, the NRC believes that the most likely outcome is that a repository will become available to accept the spent fuel generated by a reactor by the end of the short-term timeframe, or 60 years after the end of the reactor's licensed life for operation. With respect to the indefinite storage timeframe, there is no time period beyond the storage action under review, for the purpose of the analysis in this subsection, and because the short-term timeframe is the most likely timeframe, the longterm productivity period considered in this chapter for the indefinite storage timeframe is assumed to begin at the end of the long-term storage timeframe evaluated in Chapters 4 and 5.

The local short-term use of the human environment is summarized in terms of the unavoidable adverse environmental impacts and irreversible and irretrievable commitments of resources summarized in Sections 8.2 and 8.3 and Table 8-1 and Table 8-2. With the exception of the consumption of depletable resources resulting from the evaluated construction and operations activities, these uses may be classified as short-term.

The maximum long-term impact on productivity would result when an at-reactor or away-from-reactor ISFSI is not immediately dismantled at the end of storage operations, or, as with the indefinite storage timeframe, it remains in operation indefinitely. Consequently, the land occupied by an ISFSI would not be available for any other uses. Most long-term impacts resulting from land-use preemption by ISFSI structures can be eliminated by removing these structures or by converting them to productive uses. Once continue storage ends, the facilities and associated land areas would be decommissioned according to NRC regulations. Once

September 2013 8-9 Draft NUREG–2157

### Summary of Environmental Impacts

- decommissioning is complete and the NRC license is terminated, the site would be available for
- 2 other uses. Other potential long-term impacts on productivity include the commitment of land
- 3 and consumption of disposal capacity necessary to meet waste disposal needs. This
- 4 commitment of land for disposal would remove land from productive use. In addition, because
- 5 loss of historic and cultural resources would constitute irreversible and irretrievable impacts, any
- 6 loss of historic and cultural resources during continued storage would persist as long-term
- 7 impacts. A small contribution to greenhouse gas emissions would add to the atmospheric
- 8 burden of emissions that could contribute to potential long-term impacts.

### 8.5 Proposed Action and Alternatives

- As described in Section 1.4 of this draft GEIS, the proposed action is for the Commission to
- issue a revised rule, 10 CFR 51.23, that generically addresses the environmental impacts of
- 12 continued storage. This revision would adopt into regulation the environmental impact analyses
- in this draft GEIS. Further, the revision would state that because the impacts of continued
- 14 storage have been generically assessed in this draft GEIS and codified in a rule, the NEPA
- analyses for future reactor and ISFSI licensing actions would not need to separately consider
- the environmental impacts of continued storage.
- 17 Section 1.6 describes the alternatives to the proposed action as (1) the no-action alternative,
- 18 (2) the GEIS-only alternative, and (3) the policy-statement alternative. These alternatives do not
- 19 noticeably alter the environmental impacts from continued storage that the NRC addressed in
- 20 Chapters 4, 5, and 6. The alternatives instead provide different approaches that the NRC could
- 21 apply to future licensing activities that can satisfy the agency's responsibility to consider the
- 22 potential environmental impacts of continued storage in deciding whether to issue certain new
- 23 and renewed licenses.

- 24 Under the no-action alternative, the NRC would take no action to generically address the
- 25 environmental impacts of continued storage. The NRC would then perform site-specific reviews
- of the environmental impacts of continued storage. In some cases, these reviews could involve
- 27 a time- and resource-intensive consideration of issues that could readily be resolved on a
- 28 generic basis. Therefore, this alternative is not consistent with Council on Environmental
- 29 Quality guidance for achieving efficiency and timeliness under NEPA.
- 30 Under the GEIS-only alternative, the NRC could develop and issue a GEIS that addresses the
- 31 generic environmental effects of continued storage and then would use the GEIS to support
- 32 site-specific licensing reviews. This nonbinding, GEIS-only alternative would add somewhat to
- 33 the efficiency of NRC reviews by addressing issues that are similar at all sites or otherwise
- 34 susceptible to generic consideration. This alternative could enable parties in licensing
- 35 proceedings to raise contentions challenging the GEIS conclusions. Thus, the GEIS-only
- 36 approach would eliminate some of the efficiency and time-savings that the NRC would

### Summary of Environmental Impacts

- gain through a binding generic analysis of continued storage, but it would provide greater
- 2 efficiencies than the no-action (site-specific) alternative.
- 3 Under the policy-statement alternative, the NRC could issue a policy statement that expresses
- 4 its intent either to incorporate the environmental impacts determined by the GEIS into site-
- 5 specific NEPA analyses or to prepare a site-specific evaluation without regard to the GEIS for
- 6 each NRC licensing action. Like the no-action and nonbinding GEIS-only alternatives, the
- 7 policy-statement alternative would reduce the efficiencies that the NRC would gain through a
- 8 rule whose incorporation of environmental impacts of continued storage would be binding in
- 9 licensing proceedings, but it would at least provide notice to parties that the Commission might
- elect to incorporate by reference all or a portion of the existing GEIS.

### 8.6 Cost-Benefit Balance

- 12 This section summarizes benefits and costs associated with the proposed action, other action
- alternatives, and the no-action alternative. A detailed accounting of costs and benefits of these
- actions is provided in Chapter 7, which includes a cost-benefit comparison of the proposed
- action and alternatives (Section 7.6). The alternatives considered in this chapter do not
- noticeably alter the environmental impacts from continued storage that the NRC addressed in
- 17 Chapters 4, 5, and 6. The alternatives considered in this chapter instead provide different
- approaches that the NRC could apply to future licensing activities that can satisfy the agency's
- 19 responsibility to consider the potential environmental impacts of continued storage in deciding
- whether to issue certain licenses. As a result, the costs and benefits shown in this chapter
- 21 include the specific costs and benefits of the several alternatives. The costs and benefits do not
- 22 include the environmental impacts of continued storage, an activity that will occur regardless of
- 23 the alternative that the NRC selects to consider its impacts.
- The NRC quantitative analysis of costs in Chapter 7 (Table 7-5) shows that the quantified cost
- for the proposed action is significantly lower than the cost for any of the alternatives. This
- 26 occurs primarily because the NRC does not undertake site-specific reviews of continued storage
- in the course of individual licensing proceedings as part of the proposed action. In general, the
- 28 no-action alternative is substantially more costly than the proposed action, but less costly (cost
- savings) than either the GEIS-only or policy-statement alternatives (see Appendix H, Table H-5,
- 30 for additional detail).

- 31 While the no-action alternative avoids the costs associated with a GEIS and rulemaking, site-
- 32 specific review costs are significantly higher than the avoided costs of the GEIS and rulemaking.
- The GEIS-only and policy-statement alternatives avoid the costs of rulemaking, but result in
- 34 higher costs than the no-action alternative because of their respective up-front costs of creating
- 35 the GEIS and the policy statement.

### Summary of Environmental Impacts

- 1 Unquantified costs and benefits of the alternatives (Chapter 7, Table 7-6) pertain to schedule
- 2 uncertainties, the ability to litigate site-specific issues, and site-specific continued storage
- analyses. First, all alternatives other than the proposed action create schedule uncertainties
- 4 that result from site-specific litigation of generic continued storage issues. While costs that
- 5 result from these uncertainties may be large, they are difficult to quantify—they vary significantly
- 6 because they are case- and fact-dependent. Second, perceptions vary among stakeholders
- 7 regarding whether unquantified benefits are costs or benefits. The ability to litigate site-specific
- 8 issues without a waiver petition pursuant to 10 CFR 2.335 carries both costs and benefits. In
- 9 addition, there is a benefit from NRC's reviewing continued storage in site-specific licensing
- 10 actions.

11

### 8.7 Recommendation

- The NRC recommendation is to select the proposed action—revising 10 CFR 51.23—as the
- preferred alternative of adopting a rule that assumes the short-term storage alternative is the
- 14 most likely scenario for handling spent fuel after reactor operations. The NRC recommendation
- is based on (1) the NRC's independent impact assessments of continued storage summarized
- in the draft GEIS, which would result in substantially the same impact conclusions for any of the
- evaluated alternatives; (2) the NRC's consideration of public scoping comments in the
- development of the draft GEIS; and (3) the NRC's analysis of the cost-benefit balance of the
- 19 proposed action and alternatives. In making its preliminary recommendation, the NRC
- 20 determined that none of the alternatives assessed were obviously superior to the proposed
- 21 action.

22

### 8.8 References

- 23 10 CFR Part 2. Code of Federal Regulations, Title 10, Energy, Part 2, "Agency Rules of
- 24 Practice and Procedure." Washington, D.C.
- 25 10 CFR Part 51. Code of Federal Regulations, Title 10, Energy, Part 51, "Environmental
- 26 Protection Regulations for Domestic Licensing and Related Regulatory Functions."
- 27 Washington, D.C.
- 28 59 FR 7629. February 16, 1994. "Federal Actions to Address Environmental Justice in Minority
- 29 Populations and Low-Income Populations." *Federal Register*, U.S. Environmental Protection
- 30 Agency, Washington, D.C.
- 31 National Environmental Policy Act (NEPA) of 1969, as amended. USC 4321-4347.

### Summary of Environmental Impacts

- 1 NRC (U.S. Nuclear Regulatory Commission). 2003. Environmental Review Guidance for
- 2 Licensing Actions Associated with NMSS Programs. NUREG-1748, Washington, D.C.
- 3 Accession No. ML032540811.
- 4 NRC (U.S. Nuclear Regulatory Commission). 2013a. Waste Confidence Generic
- 5 Environmental Impact Statement Scoping Process Summary Report. Washington D.C.
- 6 Accession No. ML13030A128.
- 7 NRC (U.S. Nuclear Regulatory Commission). 2013b. Scoping Comments on the Waste
- 8 Confidence Generic Environmental Impact Statement. Washington, D.C. Accession
- 9 No. ML13060A130.

## 9.0 List of Preparers

- 2 The overall responsibility for the preparation of this draft Waste Confidence Generic
- 3 Environmental Impact Statement (draft GEIS) was assigned to the Office of Nuclear Material
- 4 Safety and Safeguards (NMSS), U.S. Nuclear Regulatory Commission (NRC). NMSS had
- 5 assistance from other NRC organizations as well as the Center for Nuclear Waste Regulatory
- 6 Analyses (CNWRA). Tables 9-1 and 9-2 provide a listing of the NRC and CNWRA staff
- 7 involved, their experience, and their role in preparing this draft GEIS.

8

### Table 9-1. List of Preparers—NRC

Z					
$\exists$		Name	NRC Office	Experience	Function or Expertise
NUREG-2157		David Brown	NMSS	B.S., Physics, Muhlenberg College, 1990 M.S., Environmental Health Physics, Clemson University, 1993 Years of Relevant Experience: 20	Air quality, climate change, surface water, groundwater, transportation, public and occupational health, accidents and safeguards
7		Ralph Cady	RES	B.S., Geology, University of Connecticut, 1974 M.A., Geology, University of Connecticut, 1976 Ph.D., Hydrology, University of Arizona, 1989 Years of Relevant Experience: 24	Spent fuel pool leaks
		Jennifer Davis	NMSS	B.A, Historic Preservation and Classical Civilization (Archaeology); Mary Washington College, 1996. 2 years of fieldwork; 11 years of experience in NEPA compliance, project management, historic and cultural resource impact analysis and regulatory compliance	Historic and cultural resources, socioeconomics, environmental justice, land use, noise
		Donald Helton	RES	B.S., Nuclear Engineering, North Carolina State University, 1999 M.S., Nuclear Engineering, Texas A&M University, 2002 Years of Relevant Experience: 10	Spent fuel pool fires
9-2		Merri Horn	NMSS	B.S., Physics, Eastern Illinois University, 1980 M.S., Environmental Systems Engineering, Clemson University, 1987 Years of Relevant Experience: 29	Waste Confidence rule and decision
		Andrew Kugler	NRO	B.S., Mechanical Engineering, Cooper Union, 1978 M.S., Technical Management, Johns Hopkins, 1998 Years of Relevant Experience: 34	Away-from-reactor impacts
		Emily Larson	NRR	B.A., Anthropology (major, emphasis archaeology) and History (minor);, University of Minnesota, 2004; -M.A., Archaeology;, Bangor University, 2006 Years of Relevant Experience: 1 year of fieldwork; 1.5 years of experience in NEPA compliance; historic and cultural resource impact analysis and regulatory compliance	Historic and cultural resources
(0		Sarah Lopas	NMSS	B.A., Molecular Biology, Lehigh University, 2001 MPA, Environmental Science and Policy, Columbia University, 2006 Years of Relevant Experience: 11	Executive summary, outreach
September :	2	Timothy McCartin	NMSS	B.S., Physics, Xavier University, 1973 M.S., Physics, Wayne State University, 1976 Over 30 years' experience evaluating safety and regulatory compliance of geological disposal facilities	Public and occupational health, accidents and safeguards, Waste Confidence rule and decision

Table 9-1. List of Preparers—NRC (cont'd)

Name	NRC Office	Experience	Function or Expertise
Paul Michalak	NMSS	B.S., Education, Temple University, 1978 M.S., Hydrology, New Mexico Institute of Mining and Technology, 1989 Years of Relevant Experience: 25	Spent fuel pool leaks
Michelle Moser	NRR	B.S., Environmental Sciences, Brown University, 2002 M.S., Biological Sciences, Stanford University, 2005 10 years of experience in ecological research and aquatic ecology, 7 years of experience in cumulative impact assessment and NEPA compliance	Aquatic ecology, cumulative impacts
Jessie Muir	NMSS	B.S., Biosystems Engineering, Clemson University, 2000 M.S., Environmental Engineering and Science, Clemson University, 2002 4 years in environmental compliance and solid waste management, 6 years in NEPA compliance and project management	Solid waste management
Tom Nicholson	RES	B.S., Geological Sciences, Pennsylvania State University, 1972 M.S., Geology, Stanford University, 1976 Professional Geologist, Indiana Certified Professional Hydrogeologist, AIH Years of Relevant Experience: 38	Senior technical advisor for radionuclide transport in the environment
Jeffrey Rikhoff	NRR	M.R.P., Regional Planning, University of Pennsylvania, 1988 M.S., Economic Development and Appropriate Technology;, University of Pennsylvania, 1987 B.A., English (Composition), DePauw University, 1980 Years of Relevant Experience: 25 years of experience in NEPA compliance, socioeconomics and environmental justice impact analysis, cultural resource impacts, and comprehensive land-use and development planning	Socioeconomics, environmental justice
Andrew Stuyvenberg	NMSS	B.S., Biochemistry/Molecular Biology and Political Science, Marquette University, 2002 M.E.M., Environmental Economics and Policy, Duke University, 2005 J.D., Georgetown University Law Center, In Progress Years of Relevant Experience: 8	NEPA alternatives, NEPA process, cost-benefit analysis
Michael Wentzel	NMSS	B.S., Microbiology, University of Texas, 1997 Years of Relevant Experience: 15	Ecological resources, aesthetics, spent fuel pool leaks and fires

List of Preparers

Table 9-2. List of Preparers—CNWRA

Name	Experience	Function or Expertise
Hakan Basagaoglu	B.S., Geologic Engineering, Middle East Technical University, Turkey, 1991 M.S., Geologic Engineering, Middle East Technical University, Turkey, 1993 Ph.D., Civil and Environmental Engineering, University of California Davis, 2000 Years of Relevant Experience: 2	Groundwater
Amitava Ghosh	B.Tech., Mining Engineering, Indian Institute of Technology, 1978 M.S., Mining Engineering, University of Arizona, 1983 Ph.D., Mining Engineering, University of Arizona, 1990 Years of Relevant Experience: 12	Natural events and accidents
Amy Hester	B.A., Environmental Studies, University of Kansas, 1998 Years of Relevant Experience: 13	Terrestrial resources
Lane Howard	B.S., Civil Engineering, Texas A&M University, 1988 M.S., Nuclear Engineering, Texas A&M University, 1995 Years of Relevant Experience: 22	Public and occupational health
Miriam Juckett	<ul><li>B.A., Chemistry, University of Texas San Antonio, 2003</li><li>M.S., Environmental Sciences, University of Texas San Antonio, 2006</li><li>Years of Relevant Experience: 10</li></ul>	Communications, scoping, and outreach
Patrick LaPlante	<ul><li>B.S., Environmental Studies, Western Washington University, 1988</li><li>M.S., Biostatistics and Epidemiology, Georgetown University, 1994</li><li>Years of Relevant Experience: 24</li></ul>	Transportation
Todd Mintz	B.S., Chemical Engineering, Washington University St. Louis, 1998 Ph.D., Materials Science and Engineering, University of California Berkeley, 2003 Years of Relevant Experience: 1	Spent fuel pool fires
Marla Morales	B.A., Geology, Vanderbilt University, 2001 M.S., Geology, University of Texas San Antonio, 2007 Years of Relevant Experience: 12	Socioeconomics, environmental justice, geology, and soils
James Myers	B.S., Geology, Michigan State University, 1985 M.S., Geophysical Sciences, Georgia Institute of Technology, 1990 Ph.D., Environmental Science and Engineering, Clemson University, 2004 Years of Relevant Experience: 20	Solid waste management

Table 9-2. List of Preparers—CNWRA (cont'd)

Name	Experience	Function or Expertise
Olufemi Osidele	B.Sc., Civil Engineering, University of Ife, Nigeria, 1987 M.Sc., Hydrology for Environmental Management, University of London, England, 1992 Ph.D., Environmental Systems Analysis, University of Georgia, 2001 Years of Relevant Experience: 18	Surface water
Roberto Pabalan	B.S., Geology, University of the Philippines, 1976 Ph.D., Geochemistry and Mineralogy, Pennsylvania State University, 1986 Years of Relevant Experience: 15	Spent fuel pool leaks
Robert Pauline	<ul><li>B.S., Biology, Bates College, 1989</li><li>M.S., Biology, George Mason University, 1999</li><li>Years of Relevant Experience: 7</li></ul>	Scoping
English Pearcy	B.S., Geology, Furman University, 1983 M.S., Geology, Harvard University, 1985 Ph.D., Geology, Harvard University, 1989 Years of Relevant Experience: 23	Aesthetics
James Prikryl	B.S., Geology, University of Texas, 1984 M.S., Geology, University of Texas, 1989 Years of Relevant Experience: 23	Land use
David Turner	B.A. in Music/Geology, College of William and Mary, 1981 M.S. in Geology, University of Utah, 1985 Ph.D. in Geology, University of Utah, 1990 Years of Relevant Experience: 23	Cumulative impacts
Bradley Werling	<ul> <li>B.A., Engineering Physics, Westmont College, 1985</li> <li>B.S., Chemistry, Southwest Texas State University, 1999</li> <li>M.S., Environmental Science, University of Texas San Antonio, 2000</li> <li>Years of Relevant Experience: 18</li> </ul>	Noise, air quality, climate change

### 10.0 Index

### 2 **A**

1

Accident, xxx, xliii, xliv, xlv, liv, lv, lvii, lix, 2-12, 2-21, 2-32, 3-41, 4-3, 4-18, 4-61, 4-62, 4-66, 4-67, 4-68, 4-69, 4-70, 4-71, 4-74, 4-76, 4-77, 4-78, 4-79, 4-80, 4-81, 4-82, 4-83, 4-84, 4-85, 4-90, 4-91, 4-96, 4-97, 4-101, 5-18, 5-47, 5-48, 5-50, 5-51, 5-52, 5-53, 5-54, 5-56, 6-50, 6-51, 6-52, 6-55, 6-56, 6-57, 6-58, 6-62, 8-3, 8-4, 8-5, 9-2, 9-4, B-7, B-9, B-10, B-11, B-13, B-15, B-16, B-20, B-24, B-25, E-1, E-4, E-8, F-1, F-2, F-3, F-4, F-5, F-6, F-7, F-8, F-9, F-10, F-11, F-12, F-13, F-14, F-15

Aesthetics, xxxi, xxxiii, xli, xlv, lii, lv, lvii, lx, lxi, 3-9, 3-29, 3-33, 4-53, 4-54, 4-91, 5-40, 5-41, 5-55, 6-43, 6-44, 6-58, 8-3, 8-4, 8-5, 8-7, 8-8, 9-3, 9-5

Aging management, xlii, I, Iii, 1-16, 2-26, 2-28, 4-6, 4-9, 4-14, 4-64, 5-7, 5-9, 5-10, 5-13, 5-17, 5-20, 5-21, 5-27, 5-28, 5-29, 5-32, 5-36, 5-39, 5-41, 5-48, 5-51, 8-6, B-12, B-13, B-14, B-15, B-17, B-19, B-20, 4 E-5

Air quality, xxxi, xxxii, xxxv, xliv, xlvii, lv, lvi, lx, lxvi, 3-11, 3-13, 3-14, 3-42, 3-43, 4-3, 4-11, 4-14, 4-15, 4-16, 4-17, 4-33, 4-90, 5-5, 5-10, 5-12, 5-14, 5-15, 5-16, 5-17, 5-54, 5-55, 6-18, 6-19, 6-20, 6-21, 6-58, 8-2, 8-3, 8-5, 8-7, 9-2, 9-5

Alternative, iii, xxi, xxiii, xxv, xxvi, liii, lvii, lx, lxi, 1-5, 1-6, 1-7, 1-8, 1-9, 1-10, 1-25, 4-67, 4-85, 4-97, 5-27, 5-35, 6-22, 7-1, 7-2, 7-3, 7-5, 7-7, 7-9, 7-10, 7-11, 7-12, 7-13,

7-14, 7-15, 8-10, 8-11, 8-12, 9-3, B-5, B-18, E-16, F-12, H-1, H-6, H-7, H-8
Aquifer, 3-17, 3-18, 4-25, 4-26, 6-28, 6-29, 6-30, E-12, E-13, E-14, E-16, E-19
Archaeological resource, 3-30
Attainment, 3-14, 4-15, 4-17, 5-14, 5-15, 5-16, 5-17

#### В

Bare fuel, 2-12, 2-21, 2-27, 4-16, 4-77, 5-17, 5-20, 6-9, 6-54, 6-56
Biota, 3-22, 3-23, 4-29, 4-38, 5-29
Boiling water reactor, lxv, 2-2, 2-3, 2-4, 2-6, 2-7, 2-16, 2-17, 3-3, 3-34, 4-2, 4-23, 4-74

2-7, 2-16, 2-17, 3-3, 3-34, 4-2, 4-23, 4-74, 4-97, 6-47, B-9, B-10, B-14, B-26, E-1, E-2, E-3, E-17, E-19, E-24, F-11, F-13, F-16, G-1, G-3, G-4, G-5, G-6, G-7, G-8, G-9, G-10, G-11, G-12

Burnup, 2-7, 2-22, 2-25, 4-87, 4-88, 4-89, B-6, B-12, B-13, B-14, B-16, B-21, B-23, B-26, F-14

#### C

Cladding, 2-2, 2-6, 2-9, 2-10, 2-32, 4-3, 4-81, 7-4, B-7, B-8, B-9, B-11, B-12, B-13, B-23, F-2, F-7, F-10

Clean Air Act, 3-13, 3-14, 3-43, 5-15, 5-57, 6-59

Climate change, xxxvi, xliv, xlvii, lv, lvi, 3-44, 3-48, 4-18, 4-75, 4-78, 4-79, 4-81, 4-83, 4-90, 4-96, 5-18, 5-55, 6-8, 6-11, 6-21, 6-31, 6-34, 6-58, 6-61, 8-2, 8-3, 8-5

Coastal, 3-6, 3-12, 3-18, 3-20, 3-23, 3-24, 3-26, 3-29, 4-74, 4-75, 4-82, 4-96, 6-7, 6-11, 6-28, 6-31, F-12

#### Index

Consolidated storage, 2-18

Cooling system, xxxix, 1-17, 2-2, 2-3, 2-4, 2-25, 3-1, 3-3, 3-21, 3-22, 3-23, 3-27, 4-2, 4-22, 4-29, 4-30, 4-31, 4-32, 4-35, 4-36, 4-37, 4-38, 4-39, 4-40, 4-41, 4-43, 4-44, 4-80, 6-9, 6-11, 6-32

Core damage frequency, 4-72

Council on Environmental Quality, lxv, 1-5, 1-6, 1-7, 1-24, 3-9, 3-43, 5-19, 6-1, 6-3, 6-4, 6-60, 7-8, 7-9, 7-11, 7-15, 7-16, 8-10

Critical habitat, xxxix, xl, l, lv, 3-28, 4-43, 4-44, 4-45, 4-46, 5-30, 5-31, 5-32, 5-33, 5-55, 8-1, 8-4

Criticality, 4-69, 4-70

Cultural resource, xxxi, xxxiii, xxxv, xl, xlv, li, lv, lvii, lx, lxi, 1-24, 3-29, 3-30, 3-31, 4-13, 4-14, 4-47, 4-48, 4-49, 4-50, 4-90, 4-91, 5-3, 5-33, 5-34, 5-35, 5-36, 5-37, 5-54, 5-55, 6-10, 6-37, 6-38, 6-39, 6-58, 8-3, 8-4, 8-5, 8-7, 8-8, 8-10, 9-2, 9-3

### D

1

Decommissioning, xxi, xxiv, xxix, xxxix, xli, lii, liv, lvi, lix, 1-16, 1-17, 1-20, 1-23, 1-30, 2-2, 2-4, 2-5, 2-6, 2-7, 2-9, 2-10, 2-11, 2-16, 2-17, 2-18, 2-22, 2-23, 2-24, 2-25, 2-26, 2-31, 3-4, 3-5, 3-7, 3-19, 3-20, 3-33, 3-41, 3-43, 3-44, 3-45, 3-46, 3-47, 4-2, 4-10, 4-18, 4-19, 4-26, 4-33, 4-45, 4-49, 4-58, 4-59, 4-60, 4-79, 4-97, 5-3, 5-4, 5-21, 5-31, 5-43, 5-44, 6-2, 6-3, 6-8, 6-9, 6-11, 6-12, 6-13, 6-14, 6-15, 6-17, 6-18, 6-19, 6-20, 6-23, 6-24, 6-27, 6-29, 6-32, 6-33, 6-35, 6-36, 6-38, 6-39, 6-41, 6-44, 6-47, 6-48, 6-49, 6-51, 6-54, 6-55, 6-57, 6-60, 6-61, 6-62, 6-65, 8-10, B-9, B-10, B-11, B-16, B-18, B-19, B-22, B-25, B-26, E-5, E-7, E-8, E-20, E-22, E-23, E-24, E-25, F-1, F-2, F-8, F-13, F-14, F-15, G-1, G-8, G-15

Decommissioning GEIS, xxiv, lii, 1-23, 2-5, 6-9, 6-11, 6-13, 6-14, 6-17, 6-20, 6-24, 6-27, 6-29, 6-33, 6-36, 6-38, 6-41, 6-44, 6-51, 6-54

Department of Energy, Ixv, 1-1, 1-4, 1-15, 1-16, 1-20, 1-24, 1-26, 1-29, 1-30, 2-1, 2-9, 2-10, 2-12, 2-14, 2-17, 2-18, 2-19, 2-20, 2-21, 2-27, 2-28, 2-30, 3-41, 4-3, 4-63, 4-67, 4-72, 4-94, 5-1, 5-19, 5-57, 5-58, 5-59, 6-10, 6-14, 6-20, 6-42, 6-46, 6-48, 6-60, B-3, B-4, B-5, B-22, B-23, B-25, B-26, E-4, E-23, E-24, G-12, G-13, G-14

Design-basis accidents, xliii, 4-67, 4-68, 4-70, 4-71, 4-76, 4-77, 4-79, 6-56

Disposal (permanent), xxiii, xlii, xlii, liii, lxi, 1-1, 1-2, 1-3, 1-4, 1-17, 1-18, 1-20, 1-23, 1-26, 1-28, 1-29, 1-30, 2-3, 2-14, 2-18, 2-19, 2-24, 2-29, 2-30, 3-17, 3-21, 3-34, 3-35, 3-36, 3-41, 3-44, 4-55, 4-56, 4-57, 4-58, 4-59, 4-60, 4-61, 4-62, 4-63, 4-90, 4-94, 5-21, 5-42, 5-43, 5-44, 5-48, 5-49, 5-55, 5-57, 5-58, 6-9, 6-10, 6-20, 6-42, 6-45, 6-46, 6-47, 6-48, 6-49, 6-50, 6-51, 6-60, 8-8, 8-10, 9-2, B-1, B-2, B-3, B-4, B-5, B-7, B-20, B-22, B-23, B-26, F-9

Dose, xxi, xxxii, xxxiii, xlii, xliii, xliv, liii, liv, lix, lxv, lxvii, lxix, 2-21, 3-38, 3-39, 3-40, 4-10, 4-12, 4-13, 4-26, 4-55, 4-56, 4-64, 4-65, 4-66, 4-67, 4-68, 4-70, 4-71, 4-77, 4-78, 4-82, 4-86, 4-87, 4-89, 4-94, 4-97, 5-3, 5-11, 5-13, 5-48, 5-50, 5-51, 5-52, 5-53, 6-50, 6-51, 6-52, 6-53, 6-56, B-11, B-13, B-17, B-21, E-16, E-18, E-21, E-24, F-1, F-2, F-3, F-5, F-6, F-8, F-12

#### E

Earthquake, xxx, xliii, xliv, liv, 1-10, 2-11, 3-15, 4-69, 4-71, 4-72, 4-73, 4-76, 4-77, 4-79, 4-81, 4-82, 5-53, B-9, B-10, B-14, B-15, B-16, B-26, E-1, F-12, F-13, G-1

Index

Effluent, xxxvii, xxxviii, xlix, lix, 2-3, 2-29, 3-17, 3-38, 3-39, 4-5, 4-23, 4-27, 4-29, 4-31, 4-32, 4-33, 4-34, 4-35, 4-38, 4-39, 4-41, 4-42, 4-97, 5-11, 5-28, 6-56, B-17, B-18, E-6, E-7, E-13, E-17, E-18, E-23, E-24, E-25

Electromagnetic field, lxv, 3-22, 4-31, 6-53 Endangered species, xxx, 3-28, 4-3, 5-5 Entrainment, 4-35, 4-36, 4-37, 4-38, 4-44, 6-34, 6-35

Environmental justice, xxxi, xxxii, xxxiv, xliv, xlvi, lv, lvi, 3-8, 3-9, 3-10, 3-11, 3-42, 3-43, 3-47, 4-9, 4-10, 4-11, 4-12, 4-14, 4-2 90, 4-93, 4-97, 4-98, 4-101, 5-10, 5-11, 5-12, 5-13, 5-54, 5-55, 5-57, 5-60, 6-16, 6-18, 6-58, 6-59, 6-64, 8-2, 8-3, 8-4, 8-7, 8-12, 9-2, 9-3, 9-4

Environmental Protection Agency, xxvii, xli, li, lviii, lxv, 1-10, 1-11, 1-26, 1-29, 3-8, 3-12, 3-13, 3-14, 3-15, 3-16, 3-17, 3-19, 3-32, 3-35, 3-38, 3-42, 3-43, 3-44, 4-9, 4-19, 4-26, 4-30, 4-36, 4-39, 4-51, 4-52, 4-57, 4-93, 4-95, 5-16, 5-19, 5-38, 5-39, 5-40, 5-58, 6-1, 6-22, 6-40, 6-42, 6-59, 6-61, 8-12, C-2, E-7, E-8, E-15, E-16, E-17, E-18, E-23

Essential Fish Habitat, xxxix, xl, lxv, 3-28, 3-29, 4-43, 4-44, 4-45, 4-46, 5-31, 5-32, 5-33

Evacuation, B-11, F-3, F-4, F-5, F-6, F-7, F-8

### 1 **F**

Findings, iii, lxv, 1-2, 1-6, 1-7, 1-21, 1-23, 1-25, 1-30, 2-9, 2-18, 3-43, 3-45, 4-45, 4-72, 4-73, 4-81, 4-88, 4-89, 4-99, 5-6, 5-25, 5-32, 5-33, 5-54, 6-59, 6-60, 7-6, 7-9, 7-11, 7-15, 8-1, B-1, B-8, H-8

Fish and Wildlife Service, xxxix, xl, lxvi, 3-21, 3-28, 3-29, 3-44, 4-43, 4-44, 4-46, 4-

95, 5-30, 5-31, 5-32, 5-33, 5-58, 6-32, 6-35, 6-36

Flood, xliii, 4-69, 4-71, 4-73, 4-75, 4-76, 4-77, 4-79, 4-82, 4-83, 4-96, 4-102, 5-5, B-14, E-13

Frequency-weighted consequence, F-9 Fuel cycle, 1-18, 1-23, 2-18, 3-38, 3-40, 6-22, 6-46, 6-52, 6-55

Fukushima, 1-10, 2-11, 2-12, 2-32, 4-73, 4-80, 4-101, B-10, B-15, B-16, B-20, B-24, F-11, F-12, F-14, F-15

### G

Greenhouse gases, xxxi, xxxii, xxxvi, xlvii, xlviii, lxvi, 3-11, 3-12, 3-43, 3-47, 3-48, 4-15, 4-18, 4-19, 4-20, 4-75, 4-95, 4-101, 5-18, 5-19, 5-20, 5-58, 5-60, 6-21, 6-22, 6-59, 6-61, 6-64, 8-10

Groundwater, xxxi, xxxii, xxxvii, xliv, xlix, lv, lvi, lviii, lix, 2-27, 3-11, 3-16, 3-17, 3-18, 3-19, 3-21, 3-47, 3-48, 4-10, 4-20, 4-22, 4-23, 4-25, 4-26, 4-27, 4-28, 4-65, 4-81, 4-90, 4-100, 5-23, 5-24, 5-25, 5-27, 5-55, 6-28, 6-29, 6-30, 6-31, 6-58, 8-2, 8-3, 8-5, 9-2, 9-4, B-17, B-25, B-26, E-1, E-5, E-6, E-7, E-8, E-9, E-10, E-11, E-12, E-13, E-14, E-15, E-16, E-17, E-18, E-19, E-20, E-21, E-22, E-23, E-24, E-25

### Н

Hardened onsite storage, xxvi
Hazardous waste, xxxii, xxxiii, xli, 3-35, 3-36, 3-42, 4-55, 4-57, 5-43, 6-46
High-level waste, lxvi, 1-9, 1-29, B-25
Human health, xxxi, xxxiv, xxxv, 3-8, 3-9, 3-10, 3-11, 3-35, 4-9, 4-10, 4-11, 4-12, 4-13, 4-14, 4-67, 4-75, 5-10, 5-11, 5-50, 5-51, 5-52, 6-16, 6-17, 6-18, 6-53, 8-2, 8-7, 8-8, F-3

Index

1 I

Impingement, 4-35, 4-36, 4-37, 4-38, 4-44, 6-34, 6-35

Institutional control, xxviii, 1-14, 1-15, 1-29, 1-31

Interim storage, xxviii, 2-3, 2-18, B-4

2 **L** 

Land use, xxxi, xxxii, xxxiv, xliv, xlvi, xlix, lv, lvi, lxi, 1-16, 2-7, 3-1, 3-3, 3-20, 3-24, 3-44, 4-3, 4-4, 4-5, 4-6, 4-11, 4-90, 5-5, 5-6, 5-7, 5-8, 5-10, 5-12, 5-28, 5-55, 6-10, 6-11, 6-12, 6-58, 8-2, 8-3, 8-4, 8-8, 9-2, 9-5, F-7

License renewal, xxiii, xxiv, xxx, xxxi, xxxvii, xxxviii, lix, 1-3, 1-6, 1-11, 1-20, 1-22, 1-23, 1-31, 2-26, 2-32, 3-1, 3-2, 3-5, 3-11, 3-12, 3-14, 3-15, 3-19, 3-21, 3-22, 3-25, 3-28, 3-31, 3-33, 3-36, 3-46, 3-48, 4-2, 4-3, 4-15, 4-25, 4-29, 4-30, 4-31, 4-32, 4-35, 4-36, 4-37, 4-38, 4-39, 4-40, 4-41, 4-47, 4-48, 4-51, 4-53, 4-55, 4-56, 4-57, 4-59, 4-62, 4-65, 4-66, 4-81, 4-98, 4-99, 4-100, 4-102, 5-13, 5-34, 5-36, 5-44, 5-60, 6-4, 6-6, 6-13, 6-17, 6-25, 6-47, 6-49, 6-51, 6-52, 6-63, 6-64, 6-65, 7-2, 7-4, 7-5, 7-6, 7-7, 7-9, 7-11, 7-17, B-7, B-12, B-14, B-19, C-1, C-2, E-5, E-22, E-26, F-10, F-12, F-15, F-16, H-1, H-3, H-4, H-5, H-7, H-8

License Renewal GEIS, xxiv, xxxi, xxxvii, xxxviii, lix, 1-11, 1-23, 3-1, 3-2, 3-12, 3-4, 3-15, 3-19, 3-21, 3-22, 3-25, 3-28, 3-31, 3-36, 4-3, 4-15, 4-25, 4-29, 4-30, 4-31, 4-32, 4-35, 4-36, 4-37, 4-38, 4-39, 4-40, 4-41, 4-47, 4-51, 4-53, 4-55, 4-56, 4-57, 4-62, 4-65, 4-66, 4-81, 6-4, 6-13, 6-17, 6-47, 6-49, 6-51, 6-52, 7-5, F-10, F-12 License termination, 1-24, 1-30, 6-24, E-8, E-24

Low-level waste, xli, xlii, xlv, lii, liii, lv, lxvi, 1-17, 1-25, 3-33, 3-34, 3-35, 4-55, 4-56, 4-57, 4-58, 4-59, 4-60, 4-61, 4-62, 4-63, 4-64, 4-91, 5-42, 5-43, 5-44, 5-48, 5-49, 5-56, 6-11, 6-45, 6-46, 6-47, 6-48, 6-49, 6-51, 8-3, 8-4

M

3

Mitigation, xxxix, I, Iix, 3-12, 3-19, 4-36, 4-43, 4-44, 4-45, 4-46, 4-48, 4-85, 5-15, 5-25, 5-29, 5-30, 5-31, 5-32, 5-34, 5-40, 6-11, 6-19, 6-24, 6-26, 6-27, 6-29, 6-32, 6-35, 6-36, 6-38, 6-41, 6-46, 6-48, 6-49, E-9, E-24, F-11, F-12, F-16

Mixed oxide fuel, xxix, lxvi, 2-8

Mixed waste, xxxii, xxxiii, xli, xlii, xlv, lii, liii, lv, 3-35, 4-55, 4-56, 4-57, 4-59, 4-60, 4-91, 5-42, 5-43, 5-44, 5-56, 6-45, 6-46, 6-47, 6-48, 6-49, 8-3, 8-4

Monitoring, xxix, xxxiv, xxxv, xxxvi, xxxvii, xxxix, xlvii, lviii, lxvii, 2-3, 2-14, 2-25, 2-26, 2-28, 2-29, 3-11, 3-14, 3-17, 3-19, 3-38, 4-3, 4-4, 4-5, 4-7, 4-10, 4-11, 4-12, 4-13, 4-14, 4-15, 4-16, 4-20, 4-21, 4-23, 4-26, 4-27, 4-30, 4-32, 4-36, 4-42, 4-43, 4-46, 4-49, 4-50, 4-51, 4-52, 4-53, 4-58, 4-59, 4-65, 4-72, 4-73, 5-3, 5-4, 5-11, 5-13, 5-14, 5-16, 5-28, 5-30, 5-31, 5-38, 5-39, 5-42, 5-51, 6-54, B-7, B-17, B-18, B-20, B-25, E-4, E-5, E-6, E-7, E-9, E-10, E-15, E-16, E-18, E-20, E-21

N

National Ambient Air Quality Standards, Ixvi, 3-13, 3-14, 3-44, 5-14, 5-15

National Environmental Policy Act, iii, xix, xxi, xxiii, xxiv, xxvi, xxix, xxx, xl, lxii, lxvi, 1-1, 1-3, 1-4, 1-5, 1-6, 1-7, 1-8, 1-11, 1-16, 1-17, 1-19, 1-20, 1-21, 1-23, 1-26, 1-29, 3-8, 3-9, 3-10, 3-31, 3-43, 3-45, 4-2,

Index

4-9, 4-11, 4-12, 4-17, 4-47, 4-49, 4-84, 4-96, 5-11, 5-13, 5-32, 5-33, 5-34, 5-36, 5-58, 6-1, 6-4, 6-16, 6-18, 6-39, 6-60, 6-61, 7-2, 7-6, 7-7, 7-8, 7-9, 7-10, 7-11, 7-12, 7-16, 8-1, 8-5, 8-8, 8-9, 8-10, 8-11, 8-12, 9-2, 9-3, G-2

National Historical Preservation Act, xxxi, xxxiii, xl, li, lxvi, 3-30, 3-31, 3-32, 3-45, 4-2, 4-13, 4-47, 4-48, 4-49, 4-50, 4-96, 5-33, 5-34, 5-35, 5-36, 5-37, 5-58, 6-38, 6-39

National Marine Fisheries Service, xxxix, xl, lxvi, 3-28, 3-29, 4-43, 4-44, 4-45, 4-46, 4-95, 5-30, 5-31, 5-32, 5-33, 5-58, 6-32, 6-35, 6-36

National Pollution Discharge Elimination System, Ixvi, 3-16, 3-17, 3-36, 4-21, 4-22, 4-26, 4-30, 4-33, 4-39, 4-41, 4-42, 5-22, 5-29, 6-27, 6-29, 6-32, 6-35

Native American, 2-4, 3-3, 3-6, 3-11, 3-30, 4-10, 6-10, C-2

Natural phenomena, xliii, liv, 3-12, 3-15, 4-18, 4-67, 4-69, 4-71, 4-73, 4-75, 4-76, 4-77, 4-78, 5-18, 5-53, 6-55

No-action alternative, iii, xxi, xxv, lvii, lx, 1-6, 1-7, 1-15, 4-67, 7-1, 7-7, 7-8, 7-9, 7-10, 7-11, 7-12, 7-13, 7-14, 7-15, 8-10, 8-11 3

#### 1 **0**

Occupational Safety and Health Administration, Ixvi, 3-32, 3-41, 4-66, 4-67, 5-51, 6-54, 6-55

#### 2 **P**

Population (population density), xxi, xxxi, xxxii, xxxiii, xxxiv, xxxv, xlvii, lvi, lix, 2-4, 3-6, 3-7, 3-8, 3-9, 3-10, 3-11, 3-26, 3-30, 3-32, 3-37, 3-40, 3-42, 3-44, 3-45, 3-48, 4-7, 4-8, 4-9, 4-10, 4-11, 4-12, 4-13, 4-14, 4-36, 4-37, 4-38, 4-40, 4-45, 4-89, 4-93,

5-2, 5-8, 5-9, 5-10, 5-11, 5-12, 5-13, 5-14, 5-31, 5-32, 5-33, 5-40, 6-6, 6-7, 6-13, 6-16, 6-17, 6-18, 6-35, 6-43, 6-50, 6-53, 6-65, 8-1, 8-7, 8-8, 8-12, E-13, F-2, F-3, F-4, F-6, F-7, F-8, F-9, F-10, F-12

Postulated accident, xliii, liv, 3-15, 4-67, 4-76, 4-82, 5-52, 5-54, 6-55, 6-56, 6-57, B-11

Pressurized water reactor, xxi, lxvi, lxvii, 2-2, 2-3, 2-4, 2-5, 2-6, 2-7, 2-8, 2-16, 2-17, 3-3, 3-34, 4-2, 4-23, 4-70, 4-74, 4-97, 6-47, 7-4, B-9, B-10, B-23, B-26, E-1, E-2, E-3, E-17, E-19, E-24, F-10, F-11, F-13, F-16, G-1, G-3, G-4, G-5, G-6, G-7, G-8, G-9, G-10, G-11, G-12, G-13

Private Fuel Storage Facility, xlv, lxvi, 2-1, 2-17, 2-27, 2-32, 4-9, 5-1, 5-2, 5-5, 5-6, 5-7, 5-8, 5-9, 5-12, 5-13, 5-14, 5-15, 5-16, 5-18, 5-20, 5-22, 5-23, 5-24, 5-25, 5-26, 5-27, 5-29, 5-34, 5-35, 5-37, 5-38, 5-39, 5-40, 5-41, 5-42, 5-43, 5-44, 5-45, 5-46, 5-47, 5-48, 5-50, 5-51, 5-53, 5-54, 5-58, 5-59, 5-60, 6-9, 6-15, 6-20, 6-27, 6-30, 6-33, 6-36, 6-41, 6-44, 6-52, 6-54, 7-6, 7-17, B-14, B-26, G-12, G-13, G-15

#### R

Radionuclide, Iviii, 2-24, 3-19, 3-21, 3-36, 4-20, 4-22, 4-25, 4-26, 4-30, 4-31, 4-35, 4-40, 4-65, 4-78, 6-30, 9-3, B-15, B-18, E-6, E-7, E-8, E-9, E-10, E-11, E-12, E-15, E-16, E-17, E-18, E-20, E-22, E-23, F-3, F-9 Remediation, E-6, E-7, E-8, E-15, E-16, E-21, E-23, E-24

Repackaging, xxviii, xxxviii, xli, xliii, xlvi, 2-19, 2-21, 2-27, 2-28, 4-5, 4-6, 4-16, 4-33, 4-34, 4-58, 4-59, 4-60, 4-63, 4-64, 4-67, 4-77, 5-7, 5-17, 5-20, 5-25, 5-27, 5-43, 5-44, 5-49, 5-52, 8-8, B-13, B-15, B-20

#### Index

Repository (geologic), iii, xxiii, xxiv, xxvii, xxx, xlvi, xlvii, I, Ixi, Ixii, 1-1, 1-2, 1-3, 1-4, 1-9, 1-11, 1-13, 1-14, 1-20, 1-24, 1-25, 1-26, 1-29, 1-30, 2-14, 2-18, 2-26, 2-27, 2-29, 2-32, 4-1, 4-2, 4-5, 4-6, 4-9, 4-14, 4-17, 4-20, 4-21, 4-24, 4-28, 4-50, 4-53, 4-54, 4-61, 4-64, 4-67, 4-94, 5-3, 5-4, 5-5, 5-7, 5-8, 5-10, 5-14, 5-17, 5-19, 5-20, 5-22, 5-24, 5-25, 5-28, 5-30, 5-33, 5-41, 5-44, 5-45, 5-50, 5-52, 5-57, 5-58, 5-59, 6-9, 6-10, 6-14, 6-19, 6-20, 6-27, 6-29, 6-32, 6-35, 6-41, 6-42, 6-47, 6-48, 6-51, 6-52, 6-54, 6-60, 8-6, 8-9, B-1, B-2, B-3, B-4, B-5, B-6, B-7, B-20, B-22, B-23, B-25, B-26, E-1

Reprocessing, xxv, 1-24, 1-25, 2-1, 2-10, 2-11, 4-2, 5-45, E-4

Risk, xxx, xlii, xliv, liv, lix, 1-1, 1-3, 1-20, 1-24, 2-12, 2-19, 3-8, 3-9, 3-11, 3-12, 3-38, 3-41, 4-26, 4-61, 4-66, 4-67, 4-68, 4-69, 4-70, 4-72, 4-73, 4-74, 4-76, 4-78, 4-79, 4-80, 4-82, 4-83, 4-84, 4-86, 4-87, 4-89, 4-90, 4-96, 4-97, 4-99, 4-100, 5-47, 5-48, 5-51, 5-54, 5-60, 6-16, 6-17, 6-22, 6-50, 6-52, 6-55, 6-56, 6-57, 6-62, 6-65, B-7, B-9, B-10, B-11, B-14, B-15, B-25, F-1, F-2, F-3, F-4, F-6, F-7, F-8, F-9, F-10, F-11, F-12, F-13, F-14, F-15

Rulemaking, 1-iv, xxiii, xxiv, xxv, xxvi, xxvii, lvii, lviii, lxiii, lxiv, 1-1, 1-2, 1-3, 1-9, 1-23, 1-27, 1-28, 1-30, 1-31, 2-11, 3-10, 3-31, 4-47, 4-86, 4-93, 5-33, 7-2, 7-7, 7-9, 7-10, 7-12, 7-14, 8-11, B-5, B-6, B-8, C-2, C-4, C-5, C-6, C-7, C-8, E-1, E-8, E-24, F-1, F-10, F-14, H-1, H-6, H-7

### S

1

Safety, xxiii, xxx, xlii, xliii, xliv, liii, liv, lix, lxv, lxvi, 1-1, 1-9, 1-14, 1-15, 1-26, 2-2, 2-4, 2-11, 2-12, 2-14, 2-19, 2-21, 2-24, 2-25, 2-

26, 2-28, 2-30, 2-31, 2-32, 2-33, 3-6, 3-7, 3-13, 3-15, 3-38, 3-41, 3-42, 3-44, 3-46, 3-48, 4-2, 4-4, 4-47, 4-48, 4-61, 4-63, 4-64, 4-66, 4-67, 4-68, 4-69, 4-70, 4-71, 4-72, 4-73, 4-74, 4-75, 4-76, 4-77, 4-79, 4-80, 4-83, 4-86, 4-87, 4-88, 4-90, 4-94, 4-95, 4-96, 4-99, 4-100, 4-102, 5-1, 5-34, 5-48, 5-49, 5-51, 5-53, 5-56, 5-57, 5-58, 6-14, 6-56, 6-57, 6-59, 6-60, 7-3, 7-17, 9-1, 9-2, B-2, B-3, B-4, B-6, B-7, B-9, B-10, B-11, B-12, B-13, B-14, B-15, B-16, B-17, B-19, B-20, B-21, B-23, B-25, B-26, E-4, E-12, E-15, E-22, E-23, E-24, F-6, F-10, F-13, F-14, F-15, F-16, G-1, G-2, G-14

Scoping, iii, xxvi, xxvii, lxi, lxii, 1-8, 1-10, 1-25, 1-31, 6-1, 8-12, 8-13, 9-4, 9-5, A-1, A-2, C-1, C-2, C-3, C-4, C-5, C-7, C-8

Seismic, 2-12, 3-15, 4-71, 4-72, 4-80, 4-81, 4-99, 4-100, 4-101, B-9, B-11, B-16, E-20, E-21, F-3, F-5, F-7, F-9, F-13, F-15

Severe accidents, xxx, xliii, xliv, 2-33, 3-37, 4-67, 4-68, 4-69, 4-79, 4-80, 4-81, 4-82, 4-83, 4-85, 6-55, 6-56, 6-57, B-11, F-3, F-6, F-7, F-8, F-9, F-13, F-15

Socioeconomic, xxxi, xxxii, xxxiv, xliv, xlvi, lv, lvi, lx, 3-4, 3-5, 4-6, 4-7, 4-9, 4-10, 4-11, 4-12, 4-90, 5-3, 5-8, 5-10, 5-11, 5-12, 5-54, 5-55, 6-12, 6-13, 6-14, 6-15, 6-16, 6-18, 6-58, 8-2, 8-3, 8-4, 8-7, 9-2, 9-3, 9-4 Solid waste, lx, 3-35, 3-36, 5-44, 6-46, 6-61, 8-6, 8-7, 9-3, 9-4, E-7, E-25

Spent fuel pool fires, xxiv, xxx, xliv, lviii, lix, lxii, 1-3, 1-25, 2-8, 4-81, 4-86, 9-2, 9-4, B-11, F-1, F-2, F-3, F-4, F-5, F-6, F-7, F-8, F-9, F-10, F-11, F-12, F-13, F-14

Spent fuel pool leaks, xxiii, xxxvii, xlii, lviii, lix, lxii, 1-3, 1-25, 3-19, 4-20, 4-23, 4-26, 4-65, 9-2, 9-3, 9-5, B-17, B-18, B-20, E-1, E-7, E-8, E-9, E-10, E-11, E-12, E-13, E-14, E-15, E-16, E-17, E-18, E-19, E-20, E-21, E-23, E-24, E-25

Index

Stormwater, xlviii, I, 3-17, 3-36, 4-21, 4-22,<sub>2</sub> 4-23, 4-27, 4-33, 4-41, 4-42, 5-5, 5-22, 5-28, 5-29, 6-27, 6-32, 6-35

Surface water, xxxi, xxxii, xxxvii, xliv, xlviii, lv, lvi, lviii, 3-11, 3-16, 3-17, 4-10, 4-22, 4-23, 4-24, 4-25, 4-29, 4-30, 4-37, 4-39, 4-90, 5-22, 5-23, 5-24, 5-25, 5-27, 5-55, 6-324, 6-25, 6-26, 6-27, 6-28, 6-29, 6-31, 6-34, 6-58, 8-2, 8-3, 8-5, 9-2, 9-5, E-1, E-13, E-15, E-17, E-18, E-19

### 1 **T**

Tax, xxxi, xxxii, xxxiv, lx, 3-4, 3-6, 3-7, 3-43, 3-48, 4-6, 4-7, 4-8, 4-9, 5-9, 5-10, 5-11, 5-54, 6-13, 6-14, 6-15, 6-17, 8-7

Terrorism, xliv, xlv, liv, lv, 4-3, 4-84, 4-86, 4-90, 4-91, 5-54, 5-56, 8-3, 8-4, B-16, B-21

Thermal impacts, xxxviii, 4-35, 4-38, 4-39, 4-40, 4-41, 4-44

Threatened species, xxxix, 3-28

Tornado, xliii, liv, 3-12, 4-68, 4-71, 4-74, 4-4 76, 4-77, 4-79, 4-80, 4-81, 4-83, 4-96, 4-99, 5-53, 6-55, F-7, G-2

Transmission lines, 2-2, 2-3, 3-1, 3-15, 3-21, 3-22, 4-15, 4-31, 5-3, 5-6, 6-6, 6-11, 6-32, 6-38, 6-43, 6-54

Tribal, xxvi, 3-8, 3-13, 3-14, 3-32, 4-9, 4-48, 5-2, 5-34, 5-35, A-1, C-1, C-2, C-4

Tritium, xxxi, xxxvii, lix, 3-19, 3-21, 4-20, 4-78, E-8, E-12, E-18, E-20, E-21, E-22, E-24

#### U

Uranium, xxiv, xxix, xlv, lxvi, lxx, 1-17, 1-23, 2-6, 2-7, 2-8, 2-9, 2-10, 2-25, 3-38, 3-39, 6-6, 6-46, 6-52, 6-61, 7-4, B-8, B-12, F-14

### W

Waste Confidence, iii, xix, xxiii, xxiv, xxv, xxvi, xxvii, xxviii, lviii, lx, lxi, lxii, lxiii, 1-1, 1-2, 1-3, 1-4, 1-6, 1-10, 1-11, 1-22, 1-23, 1-25, 1-28, 1-31, 2-1, 3-1, 3-10, 3-31, 4-1, 4-11, 4-47, 4-84, 4-93, 5-1, 5-11, 6-1, 7-1, 7-2, 7-3, 7-6, 7-7, 7-8, 7-17, 8-2, 8-13, 9-1, 9-2, A-1, A-2, B-1, B-2, B-5, B-6, B-8, B-10, B-22, C-1, C-2, C-3, C-4, C-5, C-6, C-7, C-8, E-1, E-8, F-1, H-1, H-5

Wetlands, xxxi, xxxiii, xlix, 3-2, 3-20, 3-21, 3-24, 3-44, 4-33, 5-26, 5-27, 6-11, 6-31, 6-32

### Y

Yucca Mountain, 1-15, 1-16, 1-20, 1-29, 1-30, 2-32, 4-67, 4-94, 5-19, 5-57, 5-58, 5-59, 6-20, 6-42, 6-48, 6-60, B-3, B-22, B-23, B-25, B-26, C-2

Yucca Mountain EIS, 5-19, 6-20, 6-42

# Appendix A Scoping Comments

### **Appendix A**

### **Scoping Comments**

- 1 In this appendix, the U.S. Nuclear Regulatory Commission (NRC) incorporates, by reference,
- 2 the "Waste Confidence Generic Environmental Impact Statement Scoping Process Summary
- 3 Report" (Scoping Summary Report), which was prepared by the NRC in response to comments
- 4 received on the scope of the environmental review. The NRC issued the Scoping Summary
- 5 Report on March 4, 2013.
- 6 The Scoping Summary Report is available for public inspection in the NRC Public Document
- 7 Room, located at One White Flint North, 11555 Rockville Pike, Rockville, Maryland, 20852 or
- 8 from the NRC's Agencywide Documents Access and Management System (ADAMS). The
- 9 ADAMS Public Electronic Reading Room is accessible at <a href="http://www.nrc.gov/reading">http://www.nrc.gov/reading</a>
- 10 <u>rm/adams/web-based.html</u>. The Scoping Summary Report is listed under Accession No.
- 11 ML13060A128. Persons who do not have access to ADAMS or who encounter problems in
- 12 accessing the documents located in ADAMS should contact the NRC's Public Document Room
- reference staff by telephone at 1-800-397-4209 or 301-415-4737 or by e-mail at pdr@nrc.gov.
- 14 On October 25, 2012, the NRC published in the Federal Register a Notice of Intent to prepare
- an environmental impact statement and conduct scoping, "Consideration of Environmental
- 16 Impacts of Temporary Storage of Spent Fuel After Cessation of Reactor Operation"
- 17 (77 FR 65137). The notice described the NRC's intent to prepare a Waste Confidence Generic
- 18 Environmental Impact Statement (GEIS) and conduct webcast public scoping meetings and
- 19 webinars and requested comments on the scope of the Waste Confidence GEIS. Through the
- 20 notice, the NRC invited Federal, Tribal, State, and local governments; organizations; and
- 21 members of the public to provide comments on the scope of the GEIS no later than
- 22 January 2, 2013.
- 23 During the 70-day scoping period, the NRC held two public webcast scoping meetings and two
- 24 scoping webinars. The meetings and webinars each began with a slide presentation by NRC,
- 25 which was followed by a question-and-answer period and a block of time dedicated to listening
- 26 to and transcribing public scoping comments. The NRC considered all comments received
- 27 during the scoping meetings and webinars and all written comments submitted in-person at the
- 28 November 14, 2012 afternoon meeting. Appendix C provides the ADAMS accession numbers
- 29 for the meeting summaries and transcripts.
- 30 In addition, the NRC received hundreds of written comment letters through mail, fax, and
- 31 www.Regulations.gov (Docket ID NRC-2012-0246) during the comment period. Comments

#### Appendix A

- 1 received after the January 2, 2013 closing date were considered where practicable. The NRC
- 2 reviewed and considered written comments together with the comments received during the
- 3 public meetings and webinars. Individual comments each received a unique comment
- 4 identification code, to ensure that each comment could be tracked, and received a response.
- 5 Comments were consolidated and categorized according to subject matter or topic. The
- 6 Scoping Summary Report contains the NRC responses to these grouped comments.
- 7 Separately, the NRC published a document containing the text of the comments, "Scoping
- 8 Comments on the Waste Confidence Generic Environmental Impact Statement," which is
- 9 located in ADAMS under Accession No. ML13060A130. This document contains a table that
- 10 identifies comments made in each category and provides those comment excerpts organized by
- 11 comment category.
- 12 As a result of the scoping process, the NRC identified and eliminated peripheral issues that will
- 13 not be covered in the Waste Confidence GEIS. The Scoping Summary Report provides
- 14 responses that either discuss why particular topics or concerns are outside the scope of the
- 15 GEIS or indicates concerns or topics that are in scope and will be evaluated in the GEIS.
- 16 Further detail regarding scoping, public comments received, and the NRC's responses can be
- 17 found in the full text of the Scoping Summary Report. Comments received on the draft GEIS
- will be included in Appendix D of the final GEIS.

## **Appendix B**

Technical Feasibility of Continued Storage and Repository Availability

## **Appendix B**

# Technical Feasibility of Continued Storage and Repository Availability

#### 1 B.1 Introduction

- 2 In this Waste Confidence Generic Environmental Impact Statement (draft GEIS), the NRC
- 3 addresses the environmental impacts of continuing to store spent nuclear fuel (spent fuel) at a
- 4 reactor site or at an away-from-reactor storage facility, after the end of a reactor's licensed life
- 5 for operation until final disposition in a geologic repository ("continued storage"). This draft
- 6 GEIS, if adopted, would provide a regulatory basis for the U.S. Nuclear Regulatory
- 7 Commission's (NRC's) proposed amendment to Part 10 of the Code of Federal Regulations
- 8 (CFR) 51.23. Historically, the Waste Confidence decision contained five "findings" that
- 9 addressed technical feasibility of a mined geologic repository, the degree of assurance that
- 10 disposal would be available by a certain time, and the degree of assurance that spent fuel and
- 11 high-level waste could be managed safely without significant environmental impacts for a
- 12 certain period beyond the expiration of plants' operating licenses. Preparation of and reliance
- upon a GEIS is a fundamental departure from the approach used in past Waste Confidence
- 14 proceedings. This draft GEIS acknowledges the uncertainties in the Commission's prediction of
- 15 repository availability and provides an environmental analysis of any reasonably foreseeable
- 16 timeframes. To this end the draft GEIS considers a number of possible timeframes for
- 17 repository availability, including the impacts from never having a repository.
- 18 The NRC's underlying conclusions regarding the technical feasibility for continued storage and
- 19 repository availability, based on the best available information, continue to undergird its
- 20 environmental analyses. These underlying conclusions, which are relevant to an analysis of the
- 21 potential environmental impacts assessed in this draft GEIS, are discussed as two broad issues
- 22 in this appendix: the NRC's technical information as to the availability of a repository for
- 23 disposal of spent fuel generated in a power reactor (Section B.2) and the technical feasibility of
- safe storage of spent fuel in an at-reactor or away-from-reactor storage facility until sufficient
- 25 repository capacity becomes available (Section B.3). These two broad issues were addressed
- 26 in the five findings contained in earlier versions of the Waste Confidence decision. The same
- 27 issues will be addressed in this appendix, but the information is presented under these two
- 28 broad topic areas rather than "five findings."

Appendix B

12

# B.2 Repository Capacity will be Available to Dispose of Spent Fuel

- 3 The NRC must answer two questions to determine whether sufficient repository capacity will be
- 4 available to dispose of spent fuel at the end of the short-term storage timeframe: whether a
- 5 repository is technically feasible and, if so, how long will it take to site, license, construct, and
- 6 open a repository. "Technical feasibility" simply means whether a geologic repository is
- 7 technically possible using existing technology (i.e., without any fundamental breakthroughs in
- 8 science and technology). If technically feasible, then the question becomes what is a
- 9 reasonable timeframe for the siting, licensing, construction, and opening of a geologic
- 10 repository. Both of these questions are discussed in detail below in Sections B.2.1 (Technical
- 11 Feasibility of a Repository) and B.2.2 (Availability of Repository Capacity).

#### B.2.1 Technical Feasibility of a Repository

- 13 Historically, the Commission has consistently determined that current knowledge and
- technology support the technical feasibility of deep geologic disposal. In its original 1984 Waste
- 15 Confidence decision, the NRC stated that "[t]he Commission finds that safe disposal of [high-
- level radioactive waste and spent nuclear fuel] is technically *possible* and that it is achievable
- using existing technology" (49 FR 34658) (emphasis added). The Commission then stated:
- 18 "Although a repository has not yet been constructed and its safety and environmental
- 19 acceptability demonstrated, no fundamental breakthrough in science or technology is needed to
- 20 implement a successful waste disposal program." Though the Commission has revisited its
- 21 Waste Confidence decision since 1984, this focal point whether a fundamental breakthrough
- 22 in science or technology is needed continues to guide the Commission's consideration of the
- 23 feasibility of commercial nuclear waste disposal. Since 1984, the technical feasibility of a
- 24 geological repository has moved significantly beyond a theoretical concept.
- 25 Today, the consensus within the scientific and technical community engaged in nuclear waste
- 26 management is that safe geologic disposal is achievable with currently available technology
- 27 (see, e.g., Blue Ribbon Commission on America's Nuclear Future 2012, Section 4.3). Currently,
- 28 25 countries, including the United States, are considering disposal of spent or reprocessed
- 29 nuclear fuel in deep geologic repositories. Repository programs in other countries, which
- 30 continue to provide additional information useful to the U.S. program, are actively considering
- 31 crystalline rock, clay, and salt formations as repository host media (IAEA 2005). Many of these
- 32 programs have researched these geologic media for several decades.
- 33 Ongoing research in both the United States and other countries supports a conclusion that
- 34 geological disposal remains viable and that acceptable sites can be identified. Despite decades
- of research into various geological media, no insurmountable technical or scientific problem has
- 36 emerged to challenge the idea that safe disposal of spent fuel and high-level radioactive waste
- 37 can be achieved in a mined geologic repository. Over the past two decades, significant

Appendix B

progress has been made in the scientific understanding and technological development needed for geologic disposal. A number of reports, including the following examples, document the experience gained at an international level on geological disposal:

4

5

6

7

8

9

10 11

13

14

17

18

19

20 21

22

23

24

25

26

27

28

29

30

31

32 33

34

35 36

37

38

- "Geological Repository Systems for Safe Disposal of Spent Nuclear Fuels and Radioactive Wastes" (Ahn and Apted 2010)
- "Scientific and Technical Basis for the Geologic Disposal of Radioactive Wastes, Technical Reports Series No. 413" (IAEA 2003a)
- "Lessons Learned from Ten Performance Assessment Studies" (Nuclear Energy Agency 1997)
- "Radioactive Waste Management Studies and Trends, IAEA/WMDB/ST/4" (IAEA 2005)
- "The Use of Scientific and Technical Results from Underground Research Laboratory
   Investigations for the Geologic Disposal of Radioactive Waste" (IAEA 2001)
  - "Joint Convention on Safety of Spent Fuel Management and on Safety of Radioactive Waste Management, INFCIRC/546" (IAEA 1997)

In the United States, the recent report by the Blue Ribbon Commission on America's Nuclear Future (Blue Ribbon Commission 2012) supported geologic disposal by concluding that:

"geologic disposal in a mined repository is the most promising and technically accepted option available for safely isolating high-level nuclear wastes for very long periods of time. This view is supported by decades of expert judgment and by a broad international consensus. All other countries with spent fuel and high-level waste disposal programs are pursuing geologic disposal. The United States has many geologic media that are technically suitable for a repository."

In addition, support for the feasibility of geologic disposal can be drawn from experience gained from the review of the U.S. Department of Energy's (DOE's) Yucca Mountain, Nevada, license application (DOE 2008). On June 3, 2008, the DOE submitted an application for a construction authorization to the NRC, and on September 8, 2008, the NRC notified DOE that it found the application acceptable for docketing (73 FR 53284) and began its review. Although DOE subsequently filed a motion with an NRC Atomic Safety and Licensing Board seeking permission to withdraw the license application for a high-level nuclear waste repository at Yucca Mountain (NRC 2010a), the NRC's review continued until September 2011. The NRC's review did not identify any issues that would challenge the feasibility of geological disposal. This conclusion is reflected in two technical review documents: NUREG-2108, "Technical Evaluation Report on the Content of the U.S. Department of Energy Yucca Mountain Repository License Application - Preclosure Volume: Repository Safety Before Permanent Closure" (NRC 2011a) and NUREG-2107, "Technical Evaluation Report on the Content of the U.S. Department of Energy's (DOE's) Yucca Mountain Repository License Application" (NRC 2011b). These documents contain the NRC technical reviews of the DOE license application for Yucca Mountain in the areas of safety before and after permanent closure.

#### Appendix B

- 1 The technical feasibility of a deep geologic repository is further supported by current DOE
- 2 defense-related activities. The DOE sited and constructed, and since March 1999 has been
- 3 operating a deep geologic repository for defense-related transuranic radioactive wastes near
- 4 Carlsbad, New Mexico. This Waste Isolation Pilot Plant is located in the Chihuahauan Desert of
- 5 southeastern New Mexico, approximately 42 km (26 mi) east of Carlsbad. The facility is used to
- 6 store transuranic waste from nuclear weapons research and testing operations from past
- 7 defense activities. Project facilities include mined disposal rooms 655 m (2,150 ft) underground.
- 8 Recently, in January 2013, the DOE released "Strategy for the Management and Disposal of
- 9 Used Nuclear Fuel and High-Level Radioactive Waste," a response to the Blue Ribbon
- 10 Commission on America's Nuclear Future's report (DOE 2013). In this strategy document, DOE
- presents a framework for "moving toward a sustainable program to deploy an integrated system
- 12 capable of transporting, storing, and disposing of used nuclear fuel and high-level radioactive
- waste from civilian nuclear power generation..." (DOE 2013). This new DOE strategy includes
- 14 a nuclear waste-management system consisting of a pilot interim storage facility, a larger full-
- scale interim storage facility, and a geologic repository. U.S. policy remains that geologic
- disposal is the appropriate long-term solution for disposition of spent fuel and high-level
- 17 radioactive waste.
- 18 Finally, the activities of European countries support the technical feasibility of a deep geologic
- 19 repository. In late 2012, a Finish nuclear-waste-management company (Posiva) submitted a
- 20 construction licence application for a geological repository for spent fuel to Finland's Radiation
- and Nuclear Safety Authority, and in spring 2011, Swedish nuclear authorities accepted an
- 22 application from the Swedish Nuclear Fuel and Waste Management Company for permission to
- build a repository for spent fuel. Based on the national and international information and
- 24 experience with geological disposal, the NRC concludes that a geologic repository continues to
- 25 be technically feasible.

#### 26 B.2.2 Availability of Repository Capacity

- 27 Given the international consensus that geologic repositories are technically feasible,
- 28 international experience is also relevant in determining the timeframe to successfully site,
- 29 license, construct, and open a repository. Of the 24 countries, other than the United States,
- 30 considering disposal of spent or reprocessed nuclear fuel in deep geologic repositories, 10 have
- 31 established target dates for the availability of a repository. The majority of the 14 countries with
- 32 no established target date for repository availability rely on centralized interim storage, which
- 33 may include a protracted period of at-reactor storage before shipment to a centralized facility.

<sup>&</sup>lt;sup>1</sup> The three countries with target dates that plan direct disposal of spent fuel are: Czech Republic (2050), Finland (2020), and Sweden (2025). The seven countries with target dates for disposal of reprocessed spent fuel and high-level radioactive waste are: Belgium (2035), China (2050), France (2025), Germany (2025), Japan (2030s), Netherlands (2103), and Switzerland (2042).

- 1 The process of consensus building, by which time is taken to build support from potential host
- 2 communities, is most evident from repository-development programs in Finland and Sweden. In
- 3 Finland, preliminary site investigations started in 1986 and detailed characterizations of four
- 4 locations were performed between 1993 and 2000. In 2001, the Finnish Parliament ratified the
- 5 Government's decision to proceed with a repository project at a chosen site only after the
- 6 1999 approval by the municipal council of the host community. In December 2012, Posiva
- 7 submitted a construction license application for a final repository that will hold spent fuel from
- 8 Finland's nuclear reactors (Posiva 2011). Finland expects this facility to begin receipt of spent
- 9 fuel for disposal in 2020, 34 years after the start of preliminary site investigations.
- 10 Between 1993 and 2000, Sweden conducted feasibility studies in eight municipalities. One site
- was found technically unsuitable and two sites were eliminated by municipal referenda. Three of
- the remaining five sites were selected for detailed site investigations. Municipalities adjacent to
- two of these sites agreed to be potential hosts and one refused. Since 2007, detailed site
- 14 investigations have been conducted for the sites located in the Oesthammer and Oskarshamn
- municipalities, both of which already host nuclear power stations. On June 3, 2009, the Swedish
- 16 Nuclear Fuel and Waste Management Company selected the Forsmark Site located in the
- 17 Oesthammer municipality for the Swedish spent fuel repository. The Swedish Nuclear Fuel and
- 18 Waste Management Company submitted a license application in spring 2011. A government
- decision is expected in 2015. If Swedish authorities authorize construction, the repository could
- 20 be available for disposal around 2025, about 30 years after feasibility studies began.
- 21 In the United States, the Blue Ribbon Commission on America's Nuclear Future recommended
- 22 "prompt efforts to develop one or more geologic disposal facilities" (Blue Ribbon Commission
- 23 2012). In response, the DOE (2013) stated that the "goal is to have a repository sited by 2026;
- the site characterized, and the repository designed and licensed by 2042; and the repository
- constructed and its operations started by 2048." Consistent with the discussion in the 2010
- Waste Confidence rulemaking (75 FR 81037) and subsequent events, the NRC continues to
- believe that 25 to 35 years is a reasonable period for repository development (e.g., candidate
- 28 site selection and characterization, final site selection, licensing review, and initial construction
- 29 for acceptance of waste).
- 30 Another important consideration is that broader institutional issues affect the time it will take to
- 31 implement geologic disposal. International and domestic experience have made it clear that
- 32 technical knowledge and experience alone are not sufficient to bring about the broad social and
- 33 political acceptance needed to construct a repository. The time needed to develop a societal
- and political consensus for a repository could add to the time to site and license a repository or
- 35 overlap it to some degree.
- 36 Inasmuch as the availability of a repository can be substantially affected by whatever process is
- 37 employed to achieve a national consensus on repository site selection, this draft GEIS offers
- 38 three alternative timeframes for continued storage that reflect significant differences in the

#### Appendix B

- 1 availability of the repository. The short-term timeframe considered in this draft GEIS assumes a
- 2 repository is available 60 years after the end of a reactor's licensed life for operation. The long-
- 3 term storage timeframe assumes a repository is not available for an additional 100 years
- 4 beyond the short-term storage timeframe, which means a repository would be available
- 5 160 years after the end of a reactor's licensed life for operation. In recognition of the uncertainty
- 6 in reaching a national consensus on repository site selection, the third timeframe assumes that
- 7 a repository never becomes available and the spent fuel needs to be stored indefinitely.
- 8 In the 2010 Waste Confidence decision, the Commission assessed the length of time that would
- 9 be needed to site, license, construct, and open a repository. This analysis moved away from
- the Commission's historical practice of specifying a "target date," and instead concluded that a
- 11 repository would be available "when necessary." The Commission's reluctance to select a
- 12 target date was not indicative of an inability to predict the length of the process for siting,
- 13 constructing, licensing, and opening a repository, but rather that identification of a specific year
- 14 as a starting point was uncertain. Based on experience in licensing similarly complex facilities
- in the United States and national and international experience with repositories already in
- 16 progress, the NRC concludes the time period needed to develop a repository is approximately
- 17 25 to 35 years.

18

35

### B.3 Technical Feasibility of Safe Storage

- 19 Spent fuel removed from a reactor is initially placed in a spent fuel pool for cooling. After
- 20 several years (about 5 years for low-burnup fuel and up to 20 years for high-burnup fuel), the
- 21 spent fuel is sufficiently cooled that it can be placed in dry cask storage assuming current
- 22 storage configurations and heat loads. After the end of a reactor's licensed life for operations,
- 23 spent fuel is stored in onsite spent fuel pools or in an at-reactor or away-from-reactor dry cask
- 24 storage systems.
- In its initial Waste Confidence decision in 1984, the Commission found that spent fuel can be
- 26 stored safely and without significant environmental impacts for at least 30 years beyond the
- 27 expiration of a reactor's licensed life for operation (49 FR 34658). This conclusion focuses on
- 28 whether reactor licensees can safely store their spent fuel in the period between the cessation
- of reactor operations and the availability of repository capacity for their fuel. In 1990, the
- 30 Commission reaffirmed its conclusion and further determined that if a reactor's operating license
- 31 were renewed, storage would be safe and without significant environmental impacts for at least
- 32 30 years beyond a reactor's licensed life for operations for a total of at least 100 years
- 33 (55 FR 38474). In both its 1984 and 1990 rulemaking, the Commission looked at four broad
- issues in assessing the technical feasibility of storage:
  - 1. the long-term integrity of spent fuel under water pool storage conditions
- 36 2. the structure and component safety for extended facility operation for storage of spent fuel in37 water pools

Appendix B

- 1 3. the safety of dry storage
- 4. the potential risks of accidents and acts of sabotage at spent fuel storage facilities (49 FR 34658; 55 FR 38472; 75 FR 81037)
- 4 The Commission found that spent fuel would be managed safely because, under either a
- 5 possession-only 10 CFR Part 50 license or a 10 CFR Part 72 license, the utility would remain
- 6 under the NRC's regulatory control and, thus, NRC inspections and oversight of storage
- 7 facilities would continue (49 FR 34658; 55 FR 38472). In 1990, when extended storage at the
- 8 reactor site seemed more probable, the Commission noted that 10 CFR Part 72 allowed for
- 9 license renewals and that the NRC was considering issuance of a general 10 CFR Part 72
- 10 license under which spent fuel could be stored in NRC-certified casks (55 FR 38472). The
- 11 Commission reasoned that these regulations would provide additional NRC supervision of spent
- 12 fuel management.
- 13 Continued storage of spent fuel at at-reactor or away-from-reactor sites will be necessary until a
- 14 repository is available for permanent disposal. The storage of spent fuel in any combination of
- 15 storage (spent fuel pools or dry casks) will continue as a licensed activity under regulatory
- 16 controls and oversight. Nonetheless, the conclusions reached by the NRC in the draft GEIS
- 17 regarding the technical feasibility of continued storage do not rely solely on NRC's regulatory
- 18 framework governing these activities. Rather, these conclusions are also based on NRC's
- 19 experience with the actual storage of spent fuel under this regulatory framework and the
- 20 continued application of proven fuel-storage methodologies. Continued safe storage of spent
- 21 fuel requires both the technical feasibility of storage methods and a regulatory framework that
- 22 provides for monitoring and oversight to address the potential for evolving issues. The technical
- 23 feasibility of wet storage in spent fuel pools and dry casks are discussed separately in
- 24 Sections B.3.1 and B.3.2. The regulatory framework applicable to both wet and dry storage is
- 25 discussed in Section B.3.3.

#### 26 B.3.1 Technical Feasibility of Wet Storage

- 27 The technical feasibility of continued storage in spent fuel pools is supported by a number of
- 28 technical considerations. First, the integrity of spent fuel and cladding (e.g., structurally sound
- 29 such that the spent fuel can be handled by normal means) within the benign environment of the
- 30 spent fuel pool's controlled water chemistry is supported by operational experience and a
- 31 number of scientific studies, some of which are summarized below. Further, the spent fuel
- 32 pool's robust structural design protects against a range of natural and human-induced
- 33 challenges, which are discussed in detail in the following sections and in the body of the draft
- 34 GEIS.

#### Appendix B

1

#### **B.3.1.1** Integrity of Spent Fuel and Cladding in Spent Fuel Pools

- 2 In 1984, the NRC provided information supporting the low degradation rates of spent fuel in
- 3 spent fuel pools based on national and international storage experience, which at that time
- 4 totaled 18 years of experience with zirconium-clad fuel<sup>2</sup> and 12 years of experience with
- 5 stainless-steel-clad fuel (49 FR 34658). Examples of the cited information are:
- In "Behavior of Spent Nuclear Fuel in Water Pool Storage," Johnson (1977) reported on corrosion studies of irradiated fuel at 20 reactor pools in the United States, finding no detectable degradation of zirconium cladding.
- At the American Nuclear Society's Executive Conference on Spent Fuel Policy and its
   Implications, presented in Buford, Georgia, April 2 to 5, 1978, Johnson, Jr. (1978) presented
   "Utility Spent Fuel Storage Experience," which reported that no degradation has been
   observed in commercial power reactor fuel stored in onsite pools in the United States and
   that extrapolation of corrosion data suggests that less than a tenth of a percent of the
   thickness of the zirconium clad would be corroded after 100 years.
- 15 3. In "The Long-Term Storage of Irradiated CANDU Fuel Under Water," Walker (1979)
   16 concluded that "50 to 100 years under water should not significantly affect their [spent fuel bundles] integrity."
- Almost 30 years of additional experience has been gained since the publication of the first
  Waste Confidence rulemaking in 1984, during which time the technical basis for very slow
  degradation rates of spent fuel in spent fuel pools has continued to grow. Examples of this
  additional experience include the following:
  - 1. In "Durability of Spent Nuclear Fuels and Facility Components in Wet Storage," the IAEA (1998) summarized the durability of materials in wet storage, stating: "The zirconium alloys represent a class of materials that is highly resistant to degradation in wet storage, including some experience in aggressive waters. The only adverse experience involves Zircaloy clad metallic uranium where mechanical damage to the cladding was a prominent factor during reactor discharge, exposing the uranium metal fuel to aqueous corrosion. Otherwise, the database for the zirconium alloys supports a judgment of satisfactory wet storage in the time frame of 50 to 100 years or more."
  - 2. In "Spent Fuel Performance Assessment and Research: Final Report of a Co-Ordinated Research Project on Spent Fuel Performance Assessment and Research (SPAR) 1997–2001," the IAEA (2003b), while discussing spent fuel storage experience reported on a detailed review of the degradation mechanisms of spent fuel cladding under wet storage and stated that "wet storage of spent fuel only appears to be limited by adverse pool chemistry or the deterioration of the fuel storage pool structure."

.

22

23

24

25

26

27

28 29

30

31

32 33

34

35

<sup>&</sup>lt;sup>2</sup> In 1984, only two commercial light water reactor nuclear power plants used stainless-steel-clad fuel, whereas most used zirconium-clad fuel (49 FR 34658).

Appendix B

- 3. In "Understanding and Managing Ageing of Materials in Spent Fuel Storage Facilities," the IAEA (2006) reported that "[O]ver more than 40 years of experience with several million LWR rods, power reactor fuel with zirconium allow alloy cladding has had an excellent durability in wet storage" (IAEA 2006). The IAEA went on to state that "[D]estructive and non-destructive examinations of fuel rods, visual evidence and coupon studies [IAEA 2006; pp. 11, 13, 54–58] all support resistance to aqueous corrosion. There have been no reports of fission gas evolution, indicative of cladding failure in wet storage. Rod consolidation campaigns have been conducted without any indication of storage induced degradation. There is a sufficient database to indicate that wet storage of fuel with Zirconium-zirconium alloy cladding can be extended for at least several decades."
- 11 Based on available information and operational experience, degradation of the fuel cladding 12 occurs very slowly over time in the spent fuel pool environment. Degradation of the spent fuel 13 should be minimal over the short-term storage timeframe. Thus, it is expected that only routine 14 maintenance will be needed over the short-term storage timeframe. In the draft GEIS, the NRC 15 assumes that the spent fuel pool will be decommissioned before the end of the short-term 16 storage timeframe; however, the NRC is not aware of any information that would call into 17 question the technical feasibility of continued safe storage of spent fuel in spent fuel pools 18 beyond the short-term storage timeframe.

#### 19 B.3.1.2 Robust Structural Design of Spent Fuel Pools

20 As described in Section 2.1.2.1 of the draft GEIS, spent fuel pools are massive, seismically-21 designed structures that are constructed from thick, reinforced concrete walls and slabs that 22 vary between 0.7 and 3 m (2 and 10 ft) thick. All spent fuel pools currently in operation are lined with stainless-steel liners that vary in thickness from 6 to 13 mm (0.25 to 0.5 in.).3 Per 23 24 NUREG-1738 (NRC 2001), "Technical Study of Spent Fuel Pool Accident Risk at 25 Decommissioning Nuclear Power Plants," spent fuel pool structures are designed to be 26 seismically robust (i.e., it is expected that a seismic event with peak spectral acceleration 27 several times larger than the safe shutdown earthquake would be required to produce 28 catastrophic failure of the structure). Further, the NRC (2001) in evaluating the seismic risk to 29 spent fuel pools states that "In boiling-water reactor (BWR) plants, the pool structures are located in the reactor building at an elevation several stories above the ground. In pressurized-30 31 water reactor (PWR) plants, the [spent fuel pool] structures are outside the containment 32 structure and supported on the ground or partially embedded in the ground. The location and 33 supporting arrangement of the pool structures affect their capacity to withstand seismic ground 34 motion beyond their design basis. The dimensions of the pool structure are generally derived

\_

1

2

3

4

5

6

7

8

9

10

<sup>&</sup>lt;sup>3</sup> The sole exceptions are Dresden Unit 1 and Indian Point Unit 1, which have no liner plates. Both plants were permanently shut down more than 20 years ago and no safety-significant degradation of their concrete pool structures has been reported. At present, no spent fuel remains in either reactor's spent fuel pool.

- 1 from radiation shielding considerations rather than seismic demand needs. Spent fuel
- 2 structures at nuclear power plants are able to withstand loads substantially beyond those for
- 3 which they were designed."
- 4 In its initial Waste Confidence decision, the Commission found that the risks of major accidents
- 5 at spent fuel pools resulting in offsite consequences were remote because of the secure and
- 6 stable character of the spent fuel in the storage pool environment and the absence of reactive
- 7 phenomena that might result in dispersal of radioactive material. The Commission noted that
- 8 storage pools and independent spent fuel storage installations (ISFSIs) are designed to safely
- 9 withstand accidents caused by either natural or man-made phenomena (49 FR 34658). By
- 10 1990, the NRC had spent several years studying the potential for a catastrophic loss of reactor
- spent fuel pool water, which could cause a fuel fire in a dry pool. The NRC concluded that,
- because of the large inherent safety margins in the design and construction of a spent fuel pool,
- 13 no action was needed to further reduce the risk (55 FR 38472). On March 11, 2011, an
- earthquake and subsequent tsunami resulted in significant damage to the nuclear facilities at
- 15 Fukushima Dai-ichi. Subsequent analysis and inspections performed by Tokyo Electric Power
- 16 Company personnel determined that the spent fuel pool water levels did not drop below the top
- of fuel in any spent fuel pool and that no significant fuel damage occurred (INPO 2011).
- Appendix F contains further discussion of the Fukushima event with respect to spent fuel pools.
- 19 The NRC has continued its examination of spent fuel pool storage to ensure that adequate
- 20 safety is maintained and that there are no adverse environmental effects from the storage of
- 21 spent fuel in spent fuel pools. The Office of Nuclear Reactor Regulation and the former Office
- for Analysis and Evaluation of Operational Data independently evaluated the safety of spent fuel
- pool storage, and the results of these evaluations were documented in a pair of memoranda to
- the Commission. The first memorandum "Resolution of Spent Fuel Storage Pool Action Plan
- 25 Issues," (NRC 1996a) was dated July 26, 1996. The second memorandum "Assessment of
- 26 Spent Fuel Pool Cooling," (NRC 1996b) was dated October 3, 1996 and later published as
- 27 NUREG-1275, Vol. 12, "Operating Experience Feedback Report: Assessment of Spent Fuel
- 28 Cooling" (NRC 1997a). As a result of these studies, the NRC and industry identified a number
- of follow-up activities, which are described by the NRC in a memorandum to the Commission
- 30 dated September 30, 1997, "Follow-up Activities on the Spent Fuel Pool Action Plan," (NRC
- 31 1997b). These evaluations subsequently became part of the investigation of Generic Safety
- 32 Issue 173, "Spent Fuel Pool Storage Safety," which found that the relative risk posed by loss of
- 33 spent fuel cooling is low compared with the risk of events not involving the spent fuel pool.
- 34 The safety and environmental effects of spent fuel pool storage were also addressed in
- 35 conjunction with regulatory assessments of permanently shutdown nuclear plants and
- decommissioning nuclear power plants. NUREG/CR-6451, "A Safety and Regulatory
- 37 Assessment of Generic BWR and PWR Permanently Shutdown Nuclear Power Plants" (Travis
- et al. 1997), addressed the appropriateness of regulations (e.g., requirements for emergency

Appendix B

- 1 planning and insurance) associated with spent fuel pool storage. The study also provided
- 2 reasonably bounding estimates for offsite consequences for the most severe accidents, which
- 3 would involve draining of the spent fuel pool (e.g., complete draining of the spent fuel pool
- 4 occurs 12 days after shutdown of the reactor).
- 5 In 2001, the NRC issued NUREG-1738 (NRC 2001), "Technical Study of Spent Fuel Pool
- 6 Accident Risk at Decommissioning Nuclear Power Plants," which found that a postulated
- 7 accident causing zirconium cladding fires could result in unacceptable offsite doses.
- 8 Appendix F of this draft GEIS presents some results from the NRC (2001), including the largest
- 9 number of early fatalities calculated (i.e., 191). The large number of calculated fatalities was
- due, in part, to conservative assumptions for the ruthenium release (i.e., the release fraction is
- for a volatile fission product in an oxidic [rather than metallic] form), time of the accident (i.e.,
- 12 30 days after shutdown of the reactor), and late evacuation of the public. More realistic
- assumptions (e.g., low ruthenium release, event occurs one year after shutdown), reduce the
- largest number of early fatalities to approximately two (NRC 2001). Although early fatalities are
- unacceptable, the likelihood for such an accident to occur was estimated to be less than three
- 16 chances in one million (NRC 2001). The NRC (2001) further states that "[T]he risk at
- 17 decommissioning plants is low and well within the Commission's safety goals. The risk is low
- 18 because of the very low likelihood of a zirconium fire even though the consequences from a
- 19 zirconium fire could be serious." In arriving at this conclusion, the NRC (2001) considered a
- 20 wide range of initiating events, including but not limited to, events that might lead to rapid loss of
- 21 pool water (e.g., seismic events, cask drop, aircraft impact, and missiles generated by
- 22 tornados). The low probability for these varied events to initiate a rapid loss of water from the
- 23 pool is a direct result of the robustness of the structural design of the spent fuel pool.
- 24 Spent fuel pools are massive, structures constructed from thick, reinforced concrete walls and
- slabs designed to be seismically robust. Thus, the likelihood of major accidents at spent fuel
- 26 pools resulting in offsite consequences are is very remote. In particular, Appendix F determined
- that the environmental impacts from spent fuel pool fires are SMALL during the short-term
- 28 storage timeframe based on the low risk of a spent fuel pool fire. The NRC is not aware of any
- 29 additional studies that would cause it to question the low risk of spent fuel pool accidents and
- 30 thereby question the technical feasibility of continued safe storage of spent fuel in spent fuel
- 31 pools for the short-term timeframe considered in the draft GEIS.

#### B.3.2 Technical Feasibility of Dry Cask Storage

- The technical feasibility of dry cask storage is supported by years of experience and technical
- 34 studies and NRC reviews that examined and confirmed the integrity of spent fuel and cladding
- 35 under the controlled and benign environment within dry cask storage systems. The technical
- 36 feasibility of these systems is further supported by the robustness of the structural design of the
- 37 dry cask storage system against a variety of challenges both natural and human-induced.
- 38 Those features are discussed in more detail below.

32

Appendix B

1

#### B.3.2.1 Low Degradation Rates of Spent Fuel in Dry Cask Storage

- 2 In the United States, spent fuel has been safely stored in dry casks for more than 25 years. In
- 3 1986, Virginia Power received a license for an at-reactor dry storage facility located at Surry
- 4 Nuclear Power Plant. Today, 69 independent spent fuel storage installations (ISFSIs) are
- 5 licensed to operate in the United States, which represents, at the beginning of 2012,
- 6 1,700 loaded dry casks in 34 states (see Section 2.1.2 in the draft GEIS for further details). As
- 7 with wet storage, the overall experience with dry cask storage of similar fuel types, including the
- 8 cladding, has been similar—slow degradation. In addition, spent fuel is cooled for a lengthy
- 9 period in a spent fuel pool before being transferred into dry cask storage. NRC guidance
- 10 regarding dry cask storage recommends a maximum cladding temperature of 400°C and a dry,
- 11 inert atmosphere to reduce the potential for significant degradation (NRC 2010b). Recent
- 12 studies, including the following, have confirmed dry cask storage reliability:
- 13 1. A dry cask storage characterization project (Bare et al. 2001) examined and tested a dry 14 cask storage system, the CASTOR V/21, and found "there was no evidence of cask, 15 shielding, or fuel rod degradation during long-term (14 years) storage that would affect cask performance or fuel integrity." The project examined zirconium-clad fuel applicable for spent 16 17 fuel with a burnup of 35 GWd/MTU. A subsequent study (Einziger et al. 2003), which 18 examined spent fuel from the Bare et al. 2001 project, suggests that the spent fuel cladding 19 could remain a viable barrier to fission product release during extended storage up to 20 100 years in a dry cask environment.
- 2. The International Atomic Energy Agency (IAEA 2006) status report entitled 'Understanding and Managing Ageing of Materials in Spent fuel Storage Facilities' stated "[P]ower reactor fuel with zirconium alloy cladding has been placed into dry storage in approximately a dozen countries. The technical basis for satisfactory dry storage of fuel clad with zirconium alloys includes hot cell tests on single rods, whole assembly tests, demonstrations using casks loaded with irradiated fuel assemblies and theoretical analysis."
- The Electric Power Research Institute (EPRI 1998) evaluated the data needs for long-term storage and reported that during normal storage of low burnup spent fuel, "the lower radiation fields and estimated temperatures of 100–125°C after 20 years favor acceptable fuel behavior for extended storage."
- 31 Current-design of low-burnup light water reactor uranium-oxide-based fuel and fuel from a high-
- 32 temperature gas-cooled reactor have been successfully stored in dry storage facilities for over
- 33 20 years. The NRC allows for a license renewal for up to a 40-year term, subject to certain
- 34 requirements (e.g., an aging management program for management of issues associated with
- 35 aging that could adversely affect structures, systems, and components important to safety
- 36 [10 CFR 72.42]). Although the current record for dry cask storage supports the technical
- 37 feasibility of continued safe storage, the NRC constantly works to investigate and monitor the

Appendix B

- 1 behavior of spent fuel storage systems to identify any unexpected and deleterious safety
- 2 conditions before there are adverse impacts (NRC 2013).
- 3 For example, the NRC is aware of concerns regarding potential detrimental effects of hydride
- 4 reorientation on cladding behavior (e.g., reduced ductility). Reduced ductility, which makes the
- 5 cladding more brittle, increases the difficulty of keeping spent fuel assemblies intact during
- 6 handling and transportation. Research performed in Japan and the United States (Billone et al.
- 7 2013) indicated that: (1) hydrides could reorient at a significantly lower stress than previously
- 8 believed and (2) high-burnup fuel could exhibit a higher ductile-to-brittle transition temperature
- 9 due to the presence of radial hydrides. This phenomenon could influence the approach used for
- 10 repackaging spent fuel but the NRC is not aware of information that would require it to conclude
- that high-burnup fuel would need to be repackaged during the short-term timeframe defined in
- 12 the draft GEIS. Should spent fuel cladding be more brittle, greater care could be required
- during handling operations, regardless of when repackaging would occur, to limit the potential
- 14 for damage to spent fuel assemblies that could affect easy retrievability of the spent fuel and
- 15 complicate repackaging operations.
- 16 Based on available information and operational experience, degradation of the spent fuel
- 17 should be minimal over the short-term storage timeframe if conditions inside the canister are
- 18 appropriately maintained (e.g., consistent with the technical specifications for storage). Thus, it
- 19 is expected that only routine maintenance will be needed over the short-term storage timeframe.
- 20 Repackaging of spent fuel may be needed if storage continues beyond the short-term storage
- 21 timeframe. In the draft GEIS, the NRC conservatively assumes that the dry casks
- would need to be replaced if storage continues beyond the short-term storage timeframe.
- 23 The NRC assumes replacement of dry casks after 100 years of service life, even though studies
- 24 and experience to date do not preclude a longer service life. Accidents associated with
- 25 repackaging spent fuel are evaluated in Section 4.18 and the environmental impacts are SMALL
- 26 because the accident consequences would not exceed the NRC accident dose standard
- 27 contained in 10 CFR 72.106. The NRC is not aware of any additional studies that would cause
- 28 it to question the technical feasibility of continued safe storage of spent fuel in dry casks for the
- 29 timeframes considered in the draft GEIS. The NRC continues to evaluate aging management
- 30 programs and to monitor dry cask storage so that it can update its service life assumptions as
- 31 necessary and consider any circumstances that might require repackaging spent fuel earlier
- 32 than anticipated.

33

#### B.3.2.2 Robust Design of Dry Cask Storage Systems

- 34 Dry cask storage systems are passive systems (i.e., relying on natural air circulation for cooling)
- 35 that are inherently robust, massive, and highly resistant to damage. To date, the NRC and
- 36 licensee experience with ISFSIs and cask certification indicates that spent fuel can be safely
- 37 and effectively stored using passive dry cask storage technology. There have not been any
- 38 safety issues with dry cask storage.

#### Appendix B

- 1 In addition, the NRC's technical review supporting issuance of Materials License
- 2 No. SNM-2513 for the Private Fuel Storage, LLC (PFS) facility has confirmed the technical
- 3 feasibility of continuing storage at an away-from-reactor ISFSI under 10 CFR Part 72. While
- 4 issues extraneous to safety and protection of the environment prevented the licensee from
- 5 going forward with the project, 4 the NRC's extensive review of safety and environmental issues
- 6 associated with construction and operation of the PFS facility provides further information
- 7 supporting the technical feasibility that spent fuel can be safely stored at an away-from-reactor
- 8 ISFSI for long periods following storage at a reactor site (i.e., in a spent fuel pool or at-reactor
- 9 ISFSI).
- 10 The NRC has renewed three specific ISFSI licenses for an extended 40-year period under
- exemptions granted from 10 CFR Part 72, which originally provided for 20-year renewals.
- 12 The NRC published a final rule on February 16, 2011, to clarify the processes for the renewal
- of ISFSIs operated under the general license provisions of 10 CFR Part 72, for renewal of the
- 14 Certificate of Compliance for dry cask storage systems, and for extending the license and
- 15 renewal terms to 40 years (76 FR 8872). In these cases, the NRC's technical review has
- 16 encompassed the applicant's evaluation of aging effects on the structures, systems, and
- 17 components important to safety, supplemented by a licensee's aging management program.
- 18 These comprehensive reviews support the technical feasibility of continued safe storage of
- 19 spent fuel in these ISFSIs and thus reaffirm the technical feasibility of safe, interim dry storage
- 20 for an extended period. While these license renewal cases address storage at an ISFSI for a
- 21 period of up to 80 years (i.e., up to 40-year initial license, plus 40-year renewal), studies
- 22 performed to date (e.g., Einziger 2003; EPRI 2002; 55 FR 38472) have not identified any issues
- that would call into question the technical feasibility of long-term use of dry storage for low-
- 24 burnup spent fuel.
- In 2007, the NRC published a pilot probabilistic risk assessment methodology (NRC 2007) that
- 26 identified the dominant contributors to risk associated with a welded-canister dry-spent-fuel-
- 27 storage system at a specific boiling water reactor site. The NRC study developed and assessed
- a comprehensive list of initiating events, including dropping the cask during handling and
- 29 external events during onsite storage (e.g., earthquakes, floods, high winds, lightning strikes,
- 30 accidental aircraft crashes, and pipeline explosions) and reported that the analysis indicates that
- 31 the overall risk of dry cask storage was found to be extremely low. (The NRC determined that
- 32 the estimated aggregate risk is an individual probability of a latent cancer fatality of 1.8×10<sup>-12</sup>
- 33 during the period encompassing the initial cask loading and first year of service and 3.2×10<sup>-14</sup>
- per year during subsequent years of storage [NRC 2007]).

Draft NUREG-2157

<sup>&</sup>lt;sup>4</sup> As a result of legal challenges involving issues outside of the NRC's jurisdiction, the proposed PFS ISFSI has not been constructed. On December 20, 2012, PFS submitted a request to the NRC to terminate its license (Private Fuel Storage 2012).

Appendix B

- 1 Several characteristics of dry cask storage contribute to the low risk determined by the NRC
- 2 study. First, these systems are passive. Second, they rely on natural air circulation for cooling.
- 3 Third, they are made up of inherently robust, massive concrete and steel structures that are
- 4 highly resistant to damage. The robustness of these dry cask storage systems have been
- 5 tested by significant challenges (e.g., the August 23, 2011 Mineral, Virginia earthquake that
- 6 affected the North Anna Nuclear power plant and the March 11, 2011 earthquake and
- 7 subsequent tsunami that damaged the Fukushima Dai-ichi nuclear power plant). Neither event
- 8 resulted in significant damage to or the release of radionuclides from the dry cask storage
- 9 containers<sup>5</sup> (VEPCO 2011; INPO 2011).
- 10 Thus, technical studies and practical operating experience to date confirm the physical integrity
- of dry cask storage structures and thereby demonstrate the technical feasibility of continued
- safe storage of spent fuel in dry cask storage systems for the time periods considered in the
- 13 draft GEIS. Further, it is expected that only routine maintenance will be needed over the
- 14 short-term storage timeframe. Repackaging of spent fuel may be needed if storage continues
- 15 beyond the short-term storage timeframe. In the draft GEIS, the NRC conservatively assumes
- that the dry casks would need to be replaced if storage continues beyond the short-term storage
- 17 timeframe. The NRC assumes replacement of dry casks after 100 years of service life, even
- 18 though studies and experience to date do not preclude a longer service life. Environmental
- impacts of accidents associated with repackaging spent fuel are evaluated in Section 4.18 and
- 20 found to be SMALL. The NRC is not aware of any additional studies that would cause it to
- 21 question the technical feasibility of continued safe storage of spent fuel in dry casks for the
- 22 timeframes considered in the draft GEIS. The NRC continues to evaluate aging management
- programs and monitor dry cask storage so that it can update its service life assumptions as
- 24 necessary and consider any circumstances that might require repackaging of spent fuel earlier
- than anticipated.

26

#### **B.3.3** Regulatory Oversight of Wet and Dry Spent Fuel Storage

- 27 A strong regulatory framework that includes both regulatory oversight and licensee compliance
- 28 is important to the continued safe storage of spent fuel. As part of its oversight, the NRC can
- 29 issue orders and new or amended regulations to address emerging issues that could impact the
- 30 safe storage of spent fuel. This section provides a discussion of how the NRC's regulatory
- 31 program has addressed potential safety and security concerns and routine operations.
- 32 Significantly, the draft GEIS relies strictly upon the current regulatory regime to support its
- environmental impact conclusions. Nonetheless, the NRC's upgrade of safety, environmental,
- 34 and security requirements following historic events such as the September 11, 2001 terrorist
- attacks, and the more recent March 11, 2011 earthquake and subsequent tsunami that crippled
- 36 the Fukushima Dai-ichi nuclear power plant demonstrate the NRC's capability for prompt and

<sup>&</sup>lt;sup>5</sup> Dry casks at the Fukushima Dai-ichi nuclear power plant are stored in a shared dry cask storage building.

#### Appendix B

- 1 vigorous response to new developments that warrant increased regulatory attention. Thus, the
- 2 vitality and evolution of the NRC's regulatory requirements support a reasonable conclusion that
- 3 continued storage, even over extended periods of time beyond those regarded as most likely,
- 4 will continue to be safe with the same or fewer environmental impacts.

#### 5 B.3.3.1 Regulatory Actions for Routine Operations, Accidents, and Terrorist Activity

- 6 As part of its oversight, the NRC can issue orders and new or amended regulations to address
- 7 emerging issues that could impact the safe storage of spent fuel. For example, following the
- 8 terrorist attacks of September 11, 2001, the NRC undertook an extensive reexamination of
- 9 spent fuel safety and security issues. In 2002, the NRC issued orders to licensees that required
- 10 power reactors in decommissioning, spent fuel pools, and ISFSIs to enhance security and
- improve their capabilities to respond to, and mitigate the consequences of, a terrorist attack.
- 12 For example, these orders required additional security measures, including increased patrols,
- 13 augmented security forces and capabilities, and more restrictive site-access controls to reduce
- the likelihood of a successful terrorist attack. In 2007, the NRC issued a final rule revising the
- 15 Design Basis Threat (a design basis threat provides a general description of the attributes of
- 16 potential adversaries who might attempt to commit radiological sabotage or theft or diversion
- against which licensee's physical protection systems must defend with high assurance), which
- 18 also increased the security requirements for power reactors and their spent fuel pools
- 19 (72 FR 12705). More recently, in 2009, the NRC issued a final rule to further improve security
- 20 measures at nuclear power reactors, including at spent fuel pools (74 FR 13926). This rule
- 21 includes improvements to security measures, such as enhancements to the cyber security plan,
- facilitation of consistent application of preparatory actions with respect to air attacks, integration
- of the access authorization and security program requirements, and additional requirements for
- 24 unarmed security personnel to ensure these personnel meet the minimum physical
- 25 requirements commensurate with their duties.
- 26 Section 4.19 of the draft GEIS describes the environmental impacts of potential acts of
- 27 sabotage or terrorism involving the continued storage of spent fuel. This section acknowledges
- 28 that as the immediate hazard posed by the high radiation levels of spent fuel diminishes over
- 29 time, depending on burnup, so does the deterrent to handling by unauthorized persons. The
- 30 NRC will consider this type of information in evaluating whether additional security requirements
- 31 are warranted in the future. Additional security requirements may be necessary in the future,
- 32 should spent nuclear fuel remain in storage for a substantial period of time. If necessary, the
- 33 NRC will issue orders or enhance its regulatory requirements for ISFSI security, as appropriate,
- 34 to ensure adequate protection of public health and safety and the common defense and
- 35 security.
- 36 Other examples of the NRC's oversight are the additional requirements that the NRC has
- 37 already imposed or is considering in response to the March 11, 2011 earthquake and
- 38 subsequent tsunami that resulted in extensive damage to the six-unit Fukushima Dai-ichi

Appendix B

- 1 nuclear power plant in Japan. On March 12, 2012, the NRC issued multiple orders and a
- 2 request for information to all of its nuclear power plant licensees. A request for information was
- 3 also issued to all licensees to determine whether nuclear plant licenses should be modified,
- 4 suspended, or revoked. The purpose of the request for information was to re-evaluate seismic
- 5 and flooding hazards at operating reactor sites and to determine whether appropriate staffing
- 6 and communication can be relied upon to coordinate event response during a prolonged station
- 7 blackout event, as was experienced at Fukushima Dai-ichi. Section 4.18 and Appendix F
- 8 provide further details regarding the NRC's orders and requests for information in response to
- 9 the Fukushima event.
- Another aspect of the NRC's regulatory program for continuing storage, at reactors and other
- 11 licensed facilities involves generic communications. Generic communications include, but are
- 12 not limited to, generic letters, bulletins, information notices, safeguards advisories, and
- 13 regulatory issue summaries. Generic letters request licensee actions or information to address
- 14 issues regarding emergent or routine matters of safety, security, safeguards, or environmental
- 15 significance. Bulletins request licensee actions or information to address significant issues
- regarding matters of safety, security, safeguards, or environmental significance that have great
- 17 urgency. Information notices are used to communicate operating or analytical experience to the
- 18 nuclear industry. The industry is expected to review the information for applicability and
- 19 consider appropriate actions to avoid similar problems. Regulatory issue summaries are used
- 20 to communicate and clarify the NRC's technical or policy positions on regulatory matters.
- 21 For example, Information Notice 2012–20 (NRC 2012b) informed licensees about the potential
- 22 for chloride-induced stress corrosion cracking of austenitic stainless steel and maintenance of
- 23 dry cask storage system canisters. Although an immediate safety concern did not exist, the
- NRC alerted its licensees and certificate holders that the monitoring program needs to address
- 25 this concern as part of an aging management program so that appropriate actions (e.g.,
- 26 maintenance) would be taken before there were any impacts.

#### 27 B.3.3.2 Regulatory Oversight of Spent Fuel Pool Leaks

- 28 Spent fuel pool design and operational control requirements contained in NRC regulations make
- 29 it unlikely that a leak will remain undetected long enough to result in public health and safety or
- 30 environmental concerns. Long-standing and bedrock design requirements include but are not
- 31 limited to general design criteria in 10 CFR Part 50, Appendix A that focus on fuel storage and
- 32 handling and radioactivity control (e.g., General Design Criterion 61). Operational controls
- 33 include requirements for control of effluents and release of radioactive materials such as dose
- 34 limits found in 10 CFR 20.1301 and design objectives found in 10 CFR Part 50, Appendix I.
- 35 There are also requirements that are new or have been recently updated in response to recent
- operational experience and related studies by NRC task forces. For example, a 2006 report by
- 37 NRC's Liquid Radioactive Release Lessons Learned Task Force made 26 specific

#### Appendix B

6

7

8

9

10

11

12

13

14

15

16

17

18

19

20

21

22

- 1 recommendations for improvements to NRC regulatory programs (NRC 2006). In 2010, the
- 2 NRC Groundwater Task Force reevaluated the recommendations of the 2006 task force
- 3 (NRC 2010c). A review of the Groundwater Task Force recommendations by NRC senior
- 4 management concluded that further action was warranted (NRC 2011c). These studies have
- 5 influenced specific changes to NRC requirements and guidance. For example:
  - In June 2008, the NRC issued Regulatory Guide 4.21, "Minimization of Contamination and Radioactive Waste Generation: Life-Cycle Planning" (NRC 2008). The purpose of this regulatory guide is to present guidance that will assist applicants covered by 10 CFR 20.1406, "Minimization of contamination," in effectively implementing this licensing requirement.
    - A 2009 revision to Regulatory Guide 4.1 (NRC 2009) provides guidance to licensees for detecting, evaluating, and monitoring releases from operating facilities via unmonitored pathways; to ensure consistency with current industry standards and commercially available radiation detection methodology; to clarify when a licensee's radiological effluent and environmental monitoring programs should be expanded based on data or environmental conditions; and to ensure that leaks and spills are detected before radionuclides migrate offsite via an unmonitored pathway.
  - On July 17, 2011, the NRC promulgated its Decommissioning Planning Rule, which added 10 CFR 20.1406(c) and modified 10 CFR 20.1501(a) and (b) (76 FR 35512). This rule requires all licensees to establish operational practices to minimize site contamination and perform reasonable subsurface radiological surveys, and sets forth new financial assurance requirements.
- In December 2012, the NRC published Regulatory Guide 4.22, "Decommissioning Planning During Operations," which provides methods acceptable to the NRC to use in implementing portions of the Decommissioning Planning Rule (NRC 2012c).
- 26 Appendix E provides additional details on spent fuel pool operations, including monitoring.
- 27 The draft GEIS provides a detailed description and evaluation of the historical data on spent fuel
- 28 pool leakage of water and the offsite environmental impacts that may occur during the period of
- 29 continued storage (Appendix E). In particular, Appendix E determined the impact to public
- 30 health from spent fuel pool leakage would be SMALL.

#### 31 B.3.3.3 Dry Cask Storage

- While the NRC has established the necessary regulatory framework for continued safe spent
- 33 fuel management, reactor and ISFSI licensees have acted prudently to safely manage their
- 34 spent fuel. In the late 1970s and early 1980s, the need for alternative storage began to grow as
- 35 spent fuel pools at many nuclear reactors began to fill up. Spent fuel pool re-racking, fuel-pin
- 36 consolidation, and onsite dry cask storage have been successfully employed to increase onsite

Appendix B

- 1 storage capacity. In addition, licensees considered dry cask storage as an option to increase
- 2 spent fuel storage capacity. As discussed above, there are currently 69 licensed ISFSIs. The
- 3 NRC is successfully regulating six fully decommissioned reactor sites that contain ISFSIs
- 4 licensed under either the general or specific license provisions of 10 CFR Part 72. Four of the
- 5 decommissioned reactor sites continue to hold 10 CFR Part 50 licenses and consist only of an
- 6 ISFSI under the 10 CFR Part 72 general license provisions. The other two fully
- 7 decommissioned reactor sites (Trojan and Ft. St. Vrain) have a specific license under 10 CFR
- 8 Part 72.7
- 9 After the end of the reactor's licensed life for operation, the licensee would continue to store
- 10 spent fuel onsite under either a possession-only 10 CFR Part 50 or Part 52 license or a 10 CFR
- 11 Part 72 license. During this time, the licensee would remain under the NRC's regulatory control
- 12 and NRC inspections and oversight of storage facilities would continue. The NRC monitors the
- 13 performance of ISFSIs (at both decommissioned and shutdown reactor sites and operating
- 14 reactor sites) by conducting periodic inspections. When conducting inspections at these ISFSIs,
- NRC inspectors follow the guidance in NRC Inspection Manual Chapter 2690 (NRC 2012a).
- 16 "Inspection Program for Dry Storage of Spent Reactor Fuel at Independent Spent Fuel Storage
- 17 Installations and for 10 CFR Part 71 Transportation Packages."
- 18 The current regulatory framework for storage of spent fuel allows for multiple license renewals,
- 19 subject to aging management analysis and planning. In early 2011, the Commission published
- 20 a final rule that amended 10 CFR Part 72 to increase the initial and renewal terms for specific
- 21 ISFSI licenses from "not to exceed 20 years" to "not to exceed 40 years" (76 FR 8872). The
- 22 Commission concluded that, with appropriate aging management and maintenance programs,
- 23 license terms not to exceed 40 years are reasonable and adequately protect public health and
- 24 safety. An applicant for a storage license renewal must provide appropriate technical bases for
- 25 identifying and addressing aging-related effects and develop specific aging management plans
- to justify extended operations of ISFSIs. The regulatory framework for storage is supported by
- 27 well-developed regulatory guidance; voluntary domestic and international consensus standards;
- 28 research and analytical studies; and processes for implementing licensing reviews, inspection
- 29 programs, and enforcement oversight.

#### B.3.3.4 Summary of Information on Regulatory Oversight

- 31 The NRC will continue its regulatory control and oversight of spent fuel storage at both
- 32 operating and decommissioned reactor sites through both specific and general 10 CFR Part 72

30

<sup>&</sup>lt;sup>6</sup> These reactor sites include Maine Yankee, Yankee Rowe, Connecticut Yankee (also known as Haddam Neck), and Big Rock Point.

<sup>&</sup>lt;sup>7</sup> There are several additional sites with specific Part 72 ISFSI licenses that are in the process of decommissioning (e.g., Humbolt Bay and Rancho Seco). In addition, several shutdown reactors that are not yet decommissioned have ISFSIs under a general license (e.g., La Crosse and San Onofre 1).

#### Appendix B

14

- 1 licenses. Decades of operating experience and ongoing NRC inspections demonstrate that
- 2 these reactor and ISFSI licensees continue to meet their obligation to safely store spent fuel in
- 3 accordance with the requirements of 10 CFR Part 50 and Part 72. If the NRC were to find
- 4 noncompliance with these requirements or otherwise identify a concern with the safe storage of
- 5 the spent fuel, the NRC would evaluate the issue and take whatever action or change in its
- 6 regulatory program is necessary to protect the public health and safety and the environment.
- 7 As noted in the preceding paragraphs, licensees have continued to develop and successfully
- 8 use onsite spent fuel-storage capacity in the form of spent fuel pool and dry cask storage in a
- 9 safe and environmentally sound fashion. Based on the preceding discussion, the NRC believes
- that for the storage timeframes considered in the draft GEIS, regulatory oversight will continue
- in a manner consistent with NRC's regulatory actions and oversight in place today to provide for
- 12 continued storage of spent fuel in a safe manner until sufficient repository capacity is available
- for the safe disposal of all spent fuel.

#### B.3.4 Summary of Technical Feasibility of Continued Storage

- 15 Storage of spent fuel will be necessary until a repository is available for permanent disposal. It
- is reasonable to assume that the storage of spent fuel in any combination of storage in spent
- 17 fuel pools or dry casks will continue as a licensed activity under regulatory controls and
- oversight. Licensees have continued to develop and successfully use onsite spent nuclear fuel
- 19 storage capacity in the form of spent fuel pool and dry cask storage in a safe and
- 20 environmentally sound fashion. As discussed above, technical understanding and operational
- 21 experience continues to support the technical feasibility of safe storage of spent fuel in spent
- 22 fuel pools and in dry casks over long periods of time (e.g., slow degradation of spent fuel during
- 23 storage in spent fuel pools and dry casks; engineered features of storage pools and dry casks to
- 24 safely withstand accidents caused by either natural or man-made phenomena). In addition,
- regulatory oversight has been shown to enhance safety designs and operations as concerns
- and information evolve over time (e.g., safety enhancements made after the September 11,
- 27 2001 terrorist attacks and the March 11, 2011 Fukushima Dai-ichi disaster and actions to
- 28 address spent fuel pool leaks as discussed in Appendix E of this draft GEIS).
- 29 Based on the technical information and the national and international experience with wet and
- 30 dry storage of spent fuel, the NRC concludes it is technically feasible to safely store spent fuel in
- 31 either wet or dry storage for the short-term storage timeframe with only routine maintenance
- 32 (i.e., no large-scale replacement of spent fuel pools or dry cask storage systems).
- 33 In the draft GEIS, the NRC assumes that after the short-term storage timeframe, spent nuclear
- 34 fuel is stored in dry casks. If necessary, there is no technical reason that spent fuel cannot be
- 35 safely stored in dry casks beyond the short-term storage timeframe. As discussed in this
- 36 appendix, the degradation rates of spent fuel are low under dry storage conditions and the
- 37 probability of accidents with large consequences are very low. Storage of spent fuel beyond the

Appendix B

- 1 short-term storage timeframe would continue under an approved aging management program to
- 2 ensure that monitoring and maintenance are adequately performed. Repackaging of spent fuel
- 3 may be needed if storage continues beyond the short-term storage timeframe. In the draft
- 4 GEIS, the NRC conservatively assumes that the dry casks would need to be replaced if storage
- 5 continues beyond the short-term storage timeframe. The NRC assumes replacement of dry
- 6 casks after 100 years of service life, even though studies and experience to date do not
- 7 preclude a longer service life. Accidents associated with repackaging spent fuel are evaluated
- 8 in Section 4.18 and the environmental impacts are SMALL because the accident consequences
- 9 would not exceed the NRC accident dose standard contained in 10 CFR 72.106. The NRC
- 10 concludes it is technically feasible to continue to store spent fuel beyond the short-term storage
- 11 timeframe, which may include activities to repackage spent fuel. The NRC continues to
- 12 evaluate aging management programs and monitor dry cask storage and will update its service
- 13 life assumptions as necessary and consider any circumstances that might require repackaging
- 14 of spent fuel earlier than anticipated.
- 15 Section 4.19 of the draft GEIS describes the environmental impacts of potential acts of
- 16 sabotage or terrorism involving the continued storage of spent fuel. This section acknowledges
- 17 that as the immediate hazard posed by the high radiation levels of spent fuel diminishes over
- 18 time so does the deterrent to handling by unauthorized persons. The BRC report noted that
- 19 "over long time periods (perhaps a century or more, depending on burnup and the level of
- 20 radiation that is deemed to provide adequate self-protection), the fuel could become more
- 21 susceptible to possible theft or diversion (although other safeguards would remain in place).
- 22 This in turn could change the security requirements for older spent fuel. Extending storage to
- 23 timeframes of more than a century could thus require increasingly demanding and expensive
- 24 security protections at storage sites." Therefore, additional security requirements may be
- 25 necessary in the future, should spent nuclear fuel remain in storage for a substantial period of
- 26 time. If necessary, the NRC will issue orders or enhance its regulatory requirements for ISFSI
- 27 security, as appropriate, to provide adequate protection of public health and safety and the
- 28 common defense and security.

#### **B.4 References**

- 30 10 CFR Part 20. Code of Federal Regulations, Title 10, Energy, Part 20, "Standards for
- 31 Protection against Radiation." Washington, D.C.
- 32 10 CFR Part 50. Code of Federal Regulations, Title 10, Energy, Part 50, "Domestic Licensing of
- 33 Production and Utilization Facilities." Washington, D.C.
- 34 10 CFR Part 51. Code of Federal Regulations, Title 10, Energy, Part 51, "Environmental
- 35 Protection Regulations for Domestic Licensing and Related Regulatory Functions."
- 36 Washington, D.C.

29

- 1 10 CFR Part 52. Code of Federal Regulations, Title 10, Energy, Part 52, "Licenses,
- 2 Certifications, and Approvals for Nuclear Power Plants." Washington, D.C.
- 3 10 CFR Part 71. Code of Federal Regulations, Title 10, Energy, Part 71, "Packaging and
- 4 Transportation of Radioactive Material." Washington, D.C.
- 5 10 CFR Part 72. Code of Federal Regulations, Title 10, Energy, Part 72, "Licensing
- 6 Requirements for the Independent Storage of Spent Nuclear Fuel, High-Level Radioactive
- 7 Waste, and Reactor-Related Greater than Class C Waste." Washington, D.C.
- 8 49 FR 34658. August 31, 1984. "10 CFR Parts 50 and 51." Federal Register, U.S. Nuclear
- 9 Regulatory Commission, Washington, D.C.
- 10 55 FR 38472. September 18, 1990. "10 CFR 51, Waste Confidence Decision Review."
- 11 Federal Register, U.S. Nuclear Regulatory Commission, Washington, D.C.
- 12 72 FR 12705. March 19, 2007. "Design Basis Threat." Federal Register, U.S. Nuclear
- 13 Regulatory Commission, Washington, D.C.73 FR 53284. September 15, 2008. "Department of
- 14 Energy; Notice of Acceptance for Docketing of a License Application for Authority To Construct
- 15 a Geologic Repository at a Geologic Repository Operations Area at Yucca Mountain, NV."
- 16 Federal Register. U.S. Nuclear Regulatory Commission, Washington, D.C.
- 17 74 FR 13926. March 27, 2009. "Power Reactor Security Requirements; Supplemental
- 18 Proposed Rule." Federal Register, U.S. Nuclear Regulatory Commission, Washington, D.C.
- 19 Accession No. ML080570264.
- 20 75 FR 81037. December 23, 2010. "Waste Confidence Decision Update." Federal Register.
- 21 U.S. Nuclear Regulatory Commission, Washington, D.C. Accession No. ML12088A302.
- 22 76 FR 8872. February 16, 2011. "License and Certificate of Compliance Terms." Federal
- 23 Register. U.S. Nuclear Regulatory Commission, Washington, D.C.
- 24 76 FR 35512. June 17, 2011. "Decommissioning Planning," Federal Register, U.S. Nuclear
- 25 Regulatory Commission, Washington, D.C.
- 26 Ahn, J. and M.J. Apted (eds.). 2010. Geological Repository Systems for Safe Disposal of
- 27 Spent Nuclear Fuels and Radioactive Wastes. Woodhead Publishing Series in Energy.
- 28 Number 9, Oxford, England.
- 29 Bare, W.C. and L.D. Torgerson. 2001. Dry Cask Storage Characterization Project-Phase 1:
- 30 CASTOR V/21 Cask Opening and Examination. NUREG/CR-6745. Idaho National Engineering
- and Environmental Laboratory, Idaho Falls, Idaho. Accession No. ML013020363.

- 1 Billone, M.C., T.A. Burtseva, and R.E. Einziger. 2013. "Ductile-to-Brittle Transition
- 2 Temperature for High-Burnup Cladding Alloys Exposed to Simulated Drying-Storage
- 3 Conditions." Journal of Nuclear Materials 433(1–3):431–448. Available at
- 4 <a href="http://www.sciencedirect.com/science/article/pii/S0022311512005181">http://www.sciencedirect.com/science/article/pii/S0022311512005181</a>.
- 5 Blue Ribbon Commission (Blue Ribbon Commission on America's Nuclear Future). 2012.
- 6 "Report to the Secretary of Energy." U.S. Department of Energy, Washington, D.C. Accession
- 7 No. ML120970375.
- 8 DOE (U.S. Department of Energy). 2008. Yucca Mountain Repository License Application
- 9 Rev. 0. DOE/RW-0573. Washington, D.C. Accession No. ML081560400.
- 10 DOE (U.S. Department of Energy). 2013. Strategy for the Management and Disposal of Used
- 11 Nuclear Fuel and High-Level Radioactive Waste. Washington, D.C. Accession
- 12 No. ML13011A138.
- 13 Einziger, R.E., H. Tsai, M.C. Billone, and B.A. Hilton. 2003. Examination of Spent PWR Fuel
- 14 Rods after 15 Years in Dry Storage. NUREG/CR-6831. Argonne National Laboratory-West,
- 15 Argonne, Illinois. Accession No. ML032731021.
- 16 EPRI (Electric Power Research Institute). 1998. Data Needs for Long-Term Dry Storage of
- 17 LWR Fuel. Report TR-108757, Palo Alto, California.
- 18 EPRI (Electric Power Research Institute). 2002. Technical Bases for Extended Dry Storage of
- 19 Spent Nuclear Fuel. Report 1003416, Palo Alto, California.
- 20 IAEA (International Atomic Energy Agency). 1997. Joint Convention on Safety of Spent Fuel
- 21 Management and on Safety of Radioactive Waste Management. INFCIRC/546, Vienna,
- 22 Austria. Available at <a href="http://www.iaea.org/Publications/Documents/Infcircs/1997/infcirc546.pdf">http://www.iaea.org/Publications/Documents/Infcircs/1997/infcirc546.pdf</a>.
- 23 IAEA (International Atomic Energy Agency). 1998. Durability of Spent Nuclear Fuels and
- 24 Facility Components in Wet Storage. IAEA-TECDOC-1012, Vienna, Austria. Available at
- 25 <a href="http://www-pub.iaea.org/MTCD/publications/PDF/te">http://www-pub.iaea.org/MTCD/publications/PDF/te</a> 1012 prn.pdf.
- 26 IAEA (International Atomic Energy Agency). 2001. The Use of Scientific and Technical Results
- 27 from Underground Research Laboratory Investigations for the Geologic Disposal of Radioactive
- 28 Waste. IAEA-TECDOC-1243, Vienna, Austria. Available at http://www-
- 29 pub.iaea.org/MTCD/Publications/PDF/te 1243 prn.pdf.
- 30 IAEA (International Atomic Energy Agency). 2003a. Scientific and Technical Basis for the
- 31 Geologic Disposal of Radioactive Wastes. Technical Reports Series No. 413, Vienna, Austria.
- 32 Available at http://www-pub.iaea.org/MTCD/publications/PDF/TRS413\_web.pdf.

- 1 IAEA (International Atomic Energy Agency). 2003b. Spent Fuel Performance Assessment and
- 2 Research: Final Report of a Co-Ordinated Research Project on Spent Fuel Performance
- 3 Assessment and Research (SPAR) 1997–2001. IAEA-TECDOC-1343, Vienna, Austria.
- 4 Available at <a href="http://www-pub.iaea.org/MTCD/Publications/PDF/TE">http://www-pub.iaea.org/MTCD/Publications/PDF/TE</a> 1343 web.pdf.
- 5 IAEA (International Atomic Energy Agency). 2005. Radioactive Waste Management Studies
- 6 and Trends. IAEA/WMDB/ST/4, Vienna, Austria. Available at http://www-
- 7 pub.iaea.org/MTCD/publications/PDF/WMDB-ST-4.pdf.
- 8 IAEA (International Atomic Energy Agency). 2006. Understanding and Managing Ageing of
- 9 Materials in Spent Fuel Storage Facilities. Technical Reports Series No. 443, Vienna Austria.
- 10 Available at http://www-pub.iaea.org/MTCD/Publications/PDF/TRS443\_web.pdf.
- 11 INPO (Institute of Nuclear Power Operations). November 2011. Special Report on the Nuclear
- 12 Accident at the Fukushima Dai-ichi Nuclear Power Station. INPO 11–005, Revision 0, Atlanta,
- 13 Georgia.
- 14 Johnson, A.B. 1977. "Behavior of Spent Nuclear Fuel in Water Pool Storage." BNWL-2256,
- 15 Battelle-Pacific Northwest Laboratories, Richland, Washington. Available at
- 16 <a href="http://www.ntis.gov/search/product.aspx?ABBR=BNWL2256">http://www.ntis.gov/search/product.aspx?ABBR=BNWL2256</a>.
- Johnson Jr., A.B. 1978. "Utility Spent Fuel Storage Experience." PNL-SA-6863, presented at
- the American Nuclear Society's Executive Conference on Spent Fuel Policy and its Implications;
- 19 Buford, Georgia: April 2–5, 1978. Executive Conference Proceedings.
- 20 NEA (Nuclear Energy Agency). 1997. Lessons Learnt from Ten Performance Assessment
- 21 Studies. Organization for Economic Cooperation and Development, Paris, France. Available at
- 22 <a href="http://www.oecd-nea.org/rwm/reports/1997/ipag.pdf">http://www.oecd-nea.org/rwm/reports/1997/ipag.pdf</a>.
- 23 NRC (U.S. Nuclear Regulatory Commission). 1996a. Memorandum from J.M. Taylor to NRC
- 24 dated July 26, 1996, regarding "Resolution of Spent Fuel Storage Pool Action Plan Issues."
- 25 Washington, D.C. Accession No. ML003706364.
- 26 NRC (U.S. Nuclear Regulatory Commission). 1996b. Memorandum from J.M. Taylor to NRC
- 27 dated October 3, 1996, regarding "Assessment of Spent Fuel Cooling." Washington, D.C.
- 28 Accession No. ML003706381.
- 29 NRC (U.S. Nuclear Regulatory Commission). 1997a. Operating Experience Feedback Report:
- 30 Assessment of Spent Fuel Cooling. NUREG-1275, Volume 12, Washington, D.C. Accession
- 31 No. ML010670175.

- 1 NRC (U.S. Nuclear Regulatory Commission). 1997b. Memorandum from L.J. Callan to NRC
- 2 dated September 30, 1997, regarding "Followup Activities on the Spent Fuel Pool Action Plan."
- 3 Washington, D.C. Accession No. ML003706412.
- 4 NRC (U.S. Nuclear Regulatory Commission). 2001. Technical Study of Spent Fuel Pool
- 5 Accident Risk at Decommissioning Nuclear Power Plants. NUREG-1738, Washington, D.C.
- 6 Accession No. ML010430066.
- 7 NRC (U.S. Nuclear Regulatory Commission). 2006. Liquid Radioactive Release Lessons
- 8 Learned Task Force Final Report. Washington, D.C. Accession No. ML062650312.
- 9 NRC (U.S. Nuclear Regulatory Commission). 2007. A Pilot Probabilistic Risk Assessment of a
- 10 Dry Cask Storage System at a Nuclear Power Plant. NUREG-1864, Washington, D.C.
- 11 Accession No. ML071340012.
- 12 NRC (U.S. Nuclear Regulatory Commission). 2008. Minimization of Contamination and
- 13 Radioactive Waste Generation: Life-Cycle Planning. Regulatory Guide 4.21, Washington, D.C.
- 14 Accession No. ML080500187.
- 15 NRC (U.S. Nuclear Regulatory Commission). 2009. "Radiological Environmental Monitoring
- 16 For Nuclear Power Plants." Revision 2, Regulatory Guide 4.1, Washington, D.C. Accession
- 17 No. ML091310141.
- 18 NRC (U.S. Nuclear Regulatory Commission). 2010a. U.S. Department of Energy's Motion to
- 19 Withdraw [Yucca Mountain]. ASLBP No. 09–892–HLW–CAB04., Washington, D.C. Accession
- 20 No. ML100621397.
- 21 NRC (U.S. Nuclear Regulatory Commission). 2010b. Standard Review Plan for Spent Fuel Dry
- 22 Storage Systems at a General License Facility. NUREG-1536, Revision 1, Washington, D.C.
- 23 Accession No. ML101040620.
- 24 NRC (U.S. Nuclear Regulatory Commission). 2010c. Groundwater Task Force Final Report.
- 25 Washington, D.C. Accession No. ML101740509.
- 26 NRC (U.S. Nuclear Regulatory Commission). 2011a. Technical Evaluation Report on the
- 27 Content of the U.S. Department of Energy's Yucca Mountain Repository License Application—
- 28 Preclosure Volume: Repository Safety Before Permanent Closure. NUREG-2108,
- 29 Washington, D.C. Accession No. ML11250A093.

- 1 NRC (U.S. Nuclear Regulatory Commission). 2011b. Technical Evaluation Report on the
- 2 Content of the U.S. Department of Energy's Yucca Mountain Repository License Application—
- 3 Postclosure Volume: Repository Safety After Permanent Closure. NUREG-2107,
- 4 Washington, D.C. Accession No. ML11223A273.
- 5 NRC (U.S. Nuclear Regulatory Commission). 2011c. Senior Management Review of Overall
- 6 Regulatory Approach to Groundwater Protection. Washington, D.C. SECY-11-0019,
- 7 Washington, D.C. Accession No. ML12338A692.
- 8 NRC (U.S. Nuclear Regulatory Commission). 2012a. Potential Chloride-Induced Stress
- 9 Corrosion Cracking of Austenitic Stainless Steel and Maintenance of Dry Cask Storage System
- 10 Canisters. IN 2012–20, Washington, D.C. Accession No. ML12319A440.
- 11 NRC (U.S. Nuclear Regulatory Commission). 2012b. Decommissioning Planning During
- 12 Operations. Regulatory Guide 4.22, Washington, D.C. Accession No. ML12158A361.
- 13 PFS (Private Fuel Storage LLC). 2012. Letter from R.M. Palmberg to NRC dated December
- 14 20, 2012, regarding "Termination of NRC License No. SNM-2513 for Private Fuel Storage LLC."
- 15 La Crosse, Wisconsin. Accession No. ML12356A063.
- 16 NRC (U.S. Nuclear Regulatory Commission). 2012c. "Inspection Program for Dry Storage of
- 17 Spent Reactor Fuel at Independent Spent Fuel Storage Installations and for 10 CFR Part 71
- 18 Transportation Packages." Chapter 2690 in NRC Inspection Manual. Washington, D.C.
- 19 Accession No. ML120390415.
- 20 NRC (U.S. Nuclear Regulatory Commission). 2013. Use of a Demonstration Program as
- 21 Confirmation of Integrity for Continued Storage of High Burnup Fuel Beyond 20 Years. Interim
- 22 Staff Guidance-24, Revision 0, Washington, D.C. Accession No. ML13056A516.
- 23 Posiva. 2011. Final Disposal of Spent Nuclear Fuel in Olkiluoto. Olkiluoto, Finland. Available
- 24 at http://www.posiva.fi/files/1960/Posiva yleisesite 2011 EN.pdf.
- 25 Travis, R.J., R.E. Davis, E.J. Grove, and M.A. Azarm. 1997. Safety and Regulatory
- 26 Assessment of Generic BWR and PWR Permanently Shutdown Nuclear Power Plants.
- 27 NUREG/CR-6451 Brookhaven National Laboratory, Washington, D.C. Available at
- 28 http://www.osti.gov/bridge/servlets/purl/510336-qmwPBP/webviewable/510336.pdf.
- 29 VEPCO (Virginia Electric and Power Company). 2011. Virginia Electric and Power Company
- 30 (Dominion) North Anna Power Station Units 1 and 2 North Anna Independent Spent Fuel
- 31 Storage Installation Summary Report of August 23, 2011 Earthquake Response and Restart
- 32 Readiness Determination Plan. Richmond, Virginia. Accession No. ML11262A151.

- 1 Walker, J.F. 1979. Long-Term Storage of Irradiated CANDU Fuel Under Water. Whiteshell
- 2 Nuclear Research Establishment, Pinawa, Manitoba. Available at
- 3 http://www.ntis.gov/search/product.aspx?ABBR=N7932999.

# Appendix C Outreach and Correspondence

## **Appendix C**

## **Outreach and Correspondence**

- 1 This appendix provides a description of outreach activities and agencies and groups that the
- 2 U.S. Nuclear Regulatory Commission (NRC) contacted during the preparation of this draft
- 3 Waste Confidence Generic Environmental Impact Statement (draft GEIS), and a listing of
- 4 correspondence related to the NRC's environmental review. The NRC did not identify any
- 5 cooperating agencies for the Waste Confidence environmental review or receive any formal
- 6 requests for cooperating agency status.

#### 7 C.1 Outreach

- 8 The NRC staff has conducted extensive outreach efforts during the preparation of this draft
- 9 GEIS.
- 10 WCOUTREACH E-mail: The NRC staff uses an e-mail account, WCOutreach@nrc.gov, to
- 11 distribute information to subscribers regarding Waste Confidence. Through this e-mail account,
- 12 the NRC staff provides periodic updates on activities, links to new information published in the
- 13 NRC's Agencywide Document Access and Management Systems (ADAMS), and links to
- 14 information on the NRC website. On October 25, 2012, when the NRC staff e-mailed the
- 15 scoping notice to subscribers, the NRC's <a href="https://www.wcc.gov">WCOutreach@nrc.gov</a> e-mail distribution list consisted
- of approximately 1,050 individuals, including individuals who expressed interest in previous
- 17 spent nuclear fuel (spent fuel) studies and efforts; members of the public on mailing lists for new
- 18 reactor and license renewal environmental reviews; representatives from Federal, Tribal, State,
- 19 and local governments; and representatives from industry and public advocacy groups and
- 20 environmental organizations. In the months following publication of the draft GEIS scoping
- 21 notice, the e-mail distribution list has grown to approximately 3,200 subscribers.
- 22 **Public Meetings and Webinars**: During the 70-day scoping comment period, the NRC
- 23 conducted two webcast public scoping meetings and two webinars. The meetings and webinars
- each began with a slide presentation by NRC staff, which was followed by a question-and-
- answer period and a block of time dedicated to listening to and transcribing public scoping
- 26 comments. Notices for the public meetings were e-mailed, posted on the NRC website, and
- 27 advertised by the NRC's Office of Public Affairs.

#### Appendix C

- 1 NRC Website: The NRC maintains a Waste Confidence Directorate webpage at
- 2 www.nrc.gov/waste/spent-fuel-storage/wcd.html. The NRC regularly updates the website,
- 3 which contains a specific section titled "Public Involvement in Waste Confidence," with related
- 4 documents, new information, and frequently asked questions.
- 5 Monthly Status Update Public Teleconferences: In the months following closure of the
- 6 scoping period and leading up to publication of the draft GEIS, the NRC staff held monthly
- 7 public status teleconferences to provide an update on activities related to the Waste Confidence
- 8 rulemaking and draft GEIS. These were Category 3 meetings where the public was invited to
- 9 attend via telephone and ask questions of the NRC staff. Transcripts and summaries of the
- 10 teleconferences are posted to the Waste Confidence Directorate "Public Involvement in Waste
- 11 Confidence" webpage.
- 12 **Tribal Contact**: With assistance from the NRC's Office of Federal and State Materials and
- 13 Environmental Management Programs, the scoping notice was mailed and e-mailed, when
- 14 possible, to all Federally recognized Native American Tribes (1) located within 50 mi of a
- 15 nuclear power plant, (2) registered with the NRC for advance notification of shipments of
- irradiated reactor fuel and nuclear waste under Title 10 of the Code of Federal Regulations
- 17 (CFR) Parts 71 and 73; or (3) previously expressing interest in the NRC's Yucca Mountain
- 18 application activities (see ADAMS Accession No. ML12311A464 for an example of the tribal
- 19 outreach letter that transmitted the scoping notice and the tribal distribution list). Approximately
- 20 100 Tribes were mailed a copy of the Waste Confidence scoping notice. In addition, the NRC
- 21 corresponded with the Northern Chumash Tribal Council (recognized by the state of California)
- 22 and the Santa Ynez Band of Chumash Indians (Federally recognized), which are both located
- 23 near the Diablo Canyon Nuclear Plant.
- 24 The NRC also initiated government-to-government consultation with the Prairie Island Indian
- 25 Community. The Prairie Island Indian reservation is located adjacent to the Prairie Island
- 26 Nuclear Generating Plant in Welch, Minnesota. A government-to-government meeting was held
- 27 between the NRC and Tribal representatives on June 13, 2013, on the Prairie Island
- 28 Reservation. The NRC continues government-to-governmental consultation with the Prairie
- 29 Island Indian Community Tribal Council as the Waste Confidence review proceeds.
- 30 State Contact: NRC's Office of Federal and State Materials and Environmental Management
- 31 Programs provided the scoping notice to state liaison officers in all agreement and
- 32 nonagreement states and provided monthly notification of the public status teleconferences.
- 33 U.S. Environmental Protection Agency (EPA) Contact: The NRC met with representatives of
- the EPA on November 5, 2012. The purpose of the meeting was to provide historical
- 35 information on the Waste Confidence rule, to discuss the status of the Waste Confidence
- 36 environmental review and rulemaking, to discuss how the NRC was conducting new reactor and
- 37 license renewal reviews in the interim while Waste Confidence was addressed, and to receive

Appendix C

- 1 advice on the NRC's approach. The EPA provided comments on the scope of the Waste
- 2 Confidence GEIS (Accession No. ML13028A469) and the NRC continues to consult with the
- 3 EPA as the Waste Confidence review proceeds.

## C.2 Correspondence

4

- 5 This section contains a chronological listing of correspondence related to the NRC's
- 6 environmental review in preparation of this draft GEIS. The documents listed below can be
- 7 found online through ADAMS at <a href="http://www.nrc.gov/reading-rm/adams.html">http://www.nrc.gov/reading-rm/adams.html</a>. The ADAMS
- 8 accession numbers for each document are included below.

9 10 11	October 24, 2012	NRC to Hold Public Scoping Meetings for Waste Confidence Environmental Study Nov. 14 in Rockville, MD. Press Release No. 12-119. Accession No. ML12298A295.
12 13 14	October 25, 2012	Federal Register Notice of Intent to Prepare an Environmental Impact Statement and Notice of Public Meetings. 77 FR 65137. Accession No. ML12312A178.
15 16 17	October 25, 2012	E-mail from <a href="https://www.wcc.gov">WCOutreach@nrc.gov</a> , Federal Register notice (77 FRN 65137) for Waste Confidence EIS and Scoping. Accession No. ML13120A477.
18 19	October 31, 2012	Forthcoming Waste Confidence Scoping Meetings for the Environmental Impact Statement (November 14, 2012). Accession No. ML12306A224.
20 21 22 23	October 31, 2012	Notification of the Scoping Process for the Environmental Impact Statement for the Waste Confidence Decision and Rule Update and Notice of Public Meetings and Webinars (FSME–12–085). Accession No. ML12293A107.
24 25	November 6, 2012	E-mail from <a href="https://www.wcc.gov">wcc.gov</a> , Link to Meeting Notice for Nov. 14 Waste Confidence Scoping Meetings. Accession No. ML13120A483.
26 27 28	November 8, 2012	E-mail from <a href="WCOutreach@nrc.gov">WCOutreach@nrc.gov</a> , Federal Register notice (77 FRN 65137) for Waste Confidence EIS and Scoping and Nov. 14 Public Meeting Notice. Accession No. ML13120A481.
29 30 31	November 8, 2012	Letter to NRC Commissioners, from G. Fettus, M. Goldstein, and D. Curran, Notice of Intent to Prepare Waste Confidence EIS. Accession No. ML12314A345.

## Appendix C

1 2 3	November 13, 2012	Letter to NRC Commissioners, from D. Brancato, Riverkeeper, Waste Confidence Scoping Meetings and Opportunity to Comment. Accession No. ML13184A154.
4 5	November 13, 2012	E-mail from <a href="https://www.wcc.gov">WCOutreach@nrc.gov</a> , Direct Comment Link and Waste Confidence Scoping Meeting Slides. Accession No. ML13120A478.
6 7 8	November 21, 2012	Forthcoming Webinars for the Environmental Impact Statement to Support an Updated Waste Confidence Decision and Rule (December 5 and 6, 2012). Accession No. ML12326A911.
9 10	November 27, 2012	E-mail from <a href="https://www.wccommons.com/WCOutreach@nrc.gov">WCOutreach@nrc.gov</a> , Upcoming December 5 and 6 Waste Confidence Webinars. Accession No. ML13120A479.
11 12 13	November 28, 2012	Letter to NRC Commissioners, from F. Collins, Tribal Administrator, Northern Chumash Tribal Council, Notice of Intent to Prepare Waste Confidence EIS. Accession No. ML13184A149.
14 15 16 17	December 5, 2012	Letter to G. Fettus, M. Goldstein, and D. Curran, Harmon, Curran, Spielberg & Eisenberg, L.L.P., from A. Macfarlane, Chairman, NRC, regarding the Waste Confidence Scoping Process. Accession No. ML12319A309. (Identical letters sent to G. Fettus and M. Goldstein.)
18 19 20	December 6, 2012	Summary of Public Scoping Meetings for Environmental Impact Statement to Support Waste Confidence Rulemaking (November 14, 2012). Accession No. ML12339A281.
21 22 23	December 26, 2012	Summary of Public Scoping Webinars for the Environmental Impact Statement to Support the Waste Confidence Rulemaking (December 5 and 6, 2012). Accession No. ML12356A293.
24 25	December 31, 2012	E-mail from <a href="https://www.wcc.gov">WCOutreach@nrc.gov</a> , Waste Confidence Scoping Meeting Summaries and Transcripts. Accession No. ML13120A480.
26 27 28	December 31, 2012	Notice of Forthcoming Public Teleconference to Discuss Status of Waste Confidence Environmental Impact Statement and Rulemaking (January 16, 2013). Accession No. ML12366A201.
29 30 31 32	January 2, 2013	Letter to F. Collins, Tribal Administrator, Northern Chumash Tribal Council, from K. McConnell, Director, Waste Confidence Directorate, NRC, regarding the Waste Confidence Scoping Process. Accession No. ML13002A221.

## Appendix C

1 2 3	January 6, 2013	Letter to NRC Commissioners, from S. Cohen, Government and Legal Specialist, Santa Ynez Band of Chumash Indians, Notice of Intent to Prepare Waste Confidence EIS. Accession No. ML130500419.
4 5	January 9, 2013	E-mail from WCOutreach@nrc.gov, Waste Confidence Monthly Public Teleconferences. Accession No. ML13120A484.
6 7 8 9	January 11, 2013	Letter to S. Cohen, Government and Legal Specialist, Santa Ynez Band of Chumash Indians, from K. McConnell, Director, Waste Confidence Directorate, NRC, regarding the Waste Confidence Scoping Process. Accession No. ML13011A015.
10 11 12	January 11, 2013	Notice of Forthcoming Public Teleconference to Discuss Status of Waste Confidence Environmental Impact Statement and Rulemaking (FSME–13–003). Accession No. ML13011A150.
13 14 15	January 31, 2013	Summary of Public Teleconference to Discuss Status of Waste Confidence Environmental Impact Statement and Rulemaking (January 16, 2013). Accession No. ML13032A100.
16 17 18	January 31, 2013	Notice of Forthcoming Public Teleconference to Discuss Status of Waste Confidence Environmental Impact Statement and Rulemaking (February 20, 2013). Accession No. ML13031A063.
19 20 21	February 5, 2013	Notice of Forthcoming Public Teleconference to Discuss Status of Waste Confidence Environmental Impact Statement and Rulemaking (FSME-13–016). Accession No. ML13032A152.
22 23 24	February 5, 2013	E-mail from WCOutreach@nrc.gov, Waste Confidence teleconference meeting summary, transcript and upcoming meeting. Accession No. ML13120A475.
25 26 27	March 1, 2013	Summary of Public Teleconference to Discuss Status of Waste Confidence Environmental Impact Statement and Rulemaking (February 20, 2013). Accession No. ML13060A105.
28 29	March 4, 2013	Summary Report for the Waste Confidence Generic Environmental Impact Statement Scoping Process. Accession No. ML13060A136.
30 31 32	March 5, 2013	E-mail from WCOutreach@nrc.gov, Waste Confidence scoping summary report and upcoming teleconference information. Accession No. ML13120A476.

## Appendix C

1 2 3	March 5, 2013	Notice of Forthcoming Public Teleconference to Discuss Status of Waste Confidence Generic Environmental Impact Statement and Rulemaking (March 20, 2013). Accession No. ML13063A465.
4 5 6 7	March 8, 2013	Letter to K. McConnell and A. Imboden, Waste Confidence Directorate, NRC, from D. Brancato, Riverkeeper, NRC Waste Confidence Update – Request for Public Meeting. Accession No. ML13107B448ML13102A054.
8 9 10	March 8, 2013	Notice of Forthcoming Public Teleconference to Discuss Status of Waste Confidence Environmental Impact Statement and Rulemaking (FSME-13-024). Accession No. ML13063A491.
11 12 13	March 28, 2013	Notice of Forthcoming Public Teleconference to Discuss Status of Waste Confidence Generic Environmental Impact Statement and Rulemaking (April 17, 2013). Accession No. ML13087A363.
14 15 16	April 5, 2013	Summary of Public Teleconference to Discuss Status of Waste Confidence Environmental Impact Statement and Rulemaking (March 20, 2013). Accession No. ML13095A362.
17 18 19	April 5, 2013	Notice of Forthcoming Public Teleconference to Discuss Status of Waste Confidence Environmental Impact Statement and Rulemaking (FSME-13–034). Accession No. ML13091A344.
20 21 22	April 11, 2013	E-mail from WCOutreach@nrc.gov, Upcoming April public teleconference and March meeting summary and transcript. Accession No. ML13120A482.
23 24 25	May 2, 2013	Summary of Public Teleconference to Discuss Status of Waste Confidence Environmental Impact Statement and Rulemaking (April 17, 2013). Accession No. ML13122A097.
26 27 28	May 6, 2013	Notice of Forthcoming Public Teleconference to Discuss Status of Waste Confidence Generic Environmental Impact Statement and Rulemaking (May 29, 2013). Accession No. ML13127A380.
29 30 31	May 8, 2013	E-mail from WCOutreach@nrc.gov, Waste Confidence April 17 meeting summary and transcript, and May 29 meeting notice. Accession No. ML13128A508.

Draft NUREG-2157 C-6 September 2013

#### Appendix C

1 2 3	May 14, 2013	Notice of Forthcoming Public Teleconference to Discuss Status of Waste Confidence Generic Environmental Impact Statement and Rulemaking (FSME-13-044). Accession No. ML13133A072.
4 5 6	May 14, 2013	Letter to D. Brancato, Riverkeeper, from K. McConnell, NRC, regarding NRC Waste Confidence Update – Request for Public Meeting. Accession No. ML13126A214.
7 8 9 10	May 23, 2013	Letter to NRC Commissioners, from K. Landis-Marinello, Assistant Attorney General, State of Vermont, States' Petition for Review of NRC Staff Scoping Decision, Spent Fuel Storage EIS (RIN 3150-AJ20; NRC-2012-0246). Accession No. ML13149A446.
11 12 13 14 15	May 24, 2013	Letter to A. Vietti-Cook, Secretary of the Commission, NRC, from K. Landis-Marinello, Assistant Attorney General, State of Vermont, Distributing States' Petition for Review of NRC Staff Scoping Decision; Spent Fuel Storage EIS (RIN 3150-AJ20; NRC-2012-0246). Accession No. ML13149A446.
16 17 18	May 30, 2013	Notice of Forthcoming Public Teleconference to Discuss Status of Waste Confidence Generic Environmental Impact Statement and Rulemaking (June 19, 2013). Accession No. ML13150A263.
19 20 21	June 4, 2013	Notice of Forthcoming Public Teleconference to Discuss Status of Waste Confidence Generic Environmental Impact Statement and Rulemaking (FSME-13-053). Accession No. ML13154A434.
22 23 24	June 6, 2013	Summary of Public Teleconference to Discuss Status of Waste Confidence Generic Environmental Impact Statement and Rulemaking (May 29, 2013). Accession No. ML13158A024.
25 26 27	June 13, 2013	E-mail from WCOutreach@nrc.gov, Waste Confidence June 19 <sup>th</sup> status teleconferencing notice, and May 29 <sup>th</sup> meeting summary and transcript. Accession No. ML13171A353.
28 29	June 24, 2013	E-mail from WCOutreach@nrc.gov, Waste Confidence Commission review draft documents now available. Accession No. ML13175A390.
30 31 32	July 17, 2013	E-mail from <a href="WCOutreach@nrc.gov">WCOutreach@nrc.gov</a> , Waste Confidence June 19 <sup>th</sup> Status Teleconference Meeting Summary and Transcript. Accession No. ML13219A201.

## Appendix C

1 2 3	July 23, 2013	Notice of Forthcoming Public Teleconference to Discuss Status of Waste Confidence Generic Environmental Impact Statement and Rulemaking (August 14, 2013). Accession No. ML13205A393.
4 5 6 7	July 23, 2013	Letter to W. Sorrell, Attorney General, State of Vermont, from Allison M. Macfarlane, Chairman, NRC, regarding the Petition for Review of Staff Scoping Decision. Accession No. ML13204A315. (Identical letters sent to D. Springer, G. Jepsen, M. Coakley, and E. Schneiderman.)
8 9 10	July 31, 2013	Notice of Forthcoming Public Teleconference to Discuss Status of Waste Confidence Generic Environmental Impact Statement and Rulemaking (FSME-13-075). Accession No. ML13211A429.
11 12 13	August 5, 2013	E-mail from <a href="https://www.wcc.gov">wcc.gov</a> , Commission Approves Publication of Proposed Waste Confidence Rule and Draft Generic EIS. Accession No. ML13219A211.

Draft NUREG-2157 C-8 September 2013

# Appendix D Draft GEIS Comments and Responses

# **Appendix D**

# **Draft GEIS Comments and Responses**

- 1 This appendix is intentionally left blank. This appendix will summarize the comments and
- 2 responses received on the draft Generic Environmental Impact Statement (GEIS) and proposed
- 3 rule.
- 4 Comments and responses on the draft GEIS and proposed rule will be contained in a separate
- 5 document that will be issued with and referenced in the final GEIS and Federal Register notice
- 6 for the final rule.

# Appendix E Analysis of Spent Fuel Pool Leaks

## Appendix E

## **Analysis of Spent Fuel Pool Leaks**

- 1 This appendix describes the environmental impacts of spent fuel pool leaks that may occur
- 2 during the short-term storage timeframe (defined in Chapter 1 as the first 60 years after the end
- 3 of a reactor's licensed life for operation). For the analysis presented in this appendix, the
- 4 U.S. Nuclear Regulatory Commission (NRC) assumes that spent nuclear fuel (spent fuel) is
- 5 removed from the pool within 60 years of the end of the reactor's licensed life for operation.
- 6 Once removed from the spent fuel pool, the spent fuel will be transferred to dry casks for
- 7 storage in an independent spent fuel storage installation or shipment to a repository.
- 8 As described in Section E.2, this appendix evaluates the potential offsite (i.e., outside the
- 9 owner-controlled area) environmental impacts of spent fuel pool leaks. The environmental
- 10 consequences of accidents, (e.g., cask drops) and natural events (e.g., earthquakes) that
- damage the spent fuel pool structure and result in a catastrophic loss of water volume in the
- spent fuel pool are discussed in Section 4.18.
- 13 Section E.1 provides a historical overview of information pertaining to spent fuel pool leaks.
- 14 including information on spent fuel pool designs, operation, and the history of spent fuel pool
- 15 leaks at commercial nuclear power plants. Section E.2 describes the potential offsite
- 16 environmental impacts of spent fuel pool leaks to groundwater, surface water, soils, and public
- 17 health. Section E.3 presents historical data on spent fuel pool leaks.

#### 18 E.1 Background

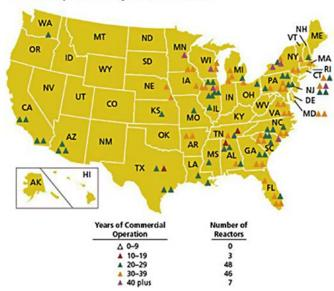
- 19 As of March 2013, there are 104 commercial nuclear reactors licensed to operate in the
- 20 United States. These reactors are located at 65 sites in 31 states (Figure E-1). Of these
- 21 104 reactors, 69 are pressurized water reactors and 35 are boiling water reactors. Because
- 22 some of these reactors share spent fuel pools, there are 59 pressurized water reactor and
- 23 35 boiling water reactor spent fuel pools.

September 2013 E-1 Draft NUREG–2157

<sup>&</sup>lt;sup>1</sup> Historically, the NRC has devoted considerable attention to the topic of this appendix, reflected in the detailed analyses and studies discussed in the appendix. In light of the historic interest of the public in this issue, as evidenced by comments in NRC's Waste Confidence rulemaking, as well as related litigation, this appendix provides a more detailed discussion of referenced materials and studies that underlie the analysis of spent fuel pool leaks in the body of this draft generic environmental impact statement (draft GEIS).

#### Appendix E

#### U.S. Commercial Nuclear Power Reactors— Years of Operation by the End of 2010



**Figure E-1**. Locations of U.S. Nuclear Power Plants. Symbols indicate the years of operation as of the end of 2010 (NRC 2012a).

#### E.1.1 Spent Fuel Pools

1 2

3

4

5 6

7

8

9 10

11 12

13

14 15

16

17

18

19

20

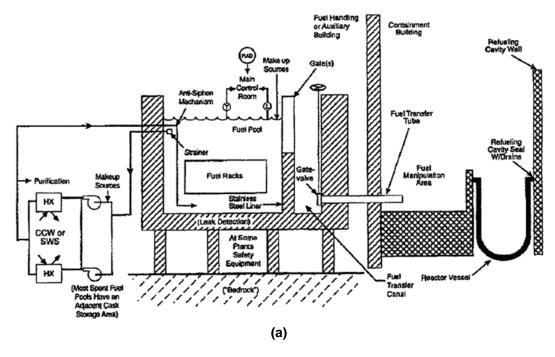
21

22

23

Figure E-2 shows diagrams of generic pressurized water reactor and boiling water reactor spent fuel pools. In general, spent fuel pools for boiling water reactor plants are elevated structures within the containment building and are filled with demineralized water. Spent fuel pools at pressurized water reactors are generally located in an auxiliary building adjacent to the reactor building and contain borated water (e.g., 2,200 to 2,400 ppm boron, pH ~4.8). A typical spent fuel pool for a pressurized water reactor is about 12 m [40 ft] deep and 12 m [40 ft] or more in each horizontal direction (Copinger et al. 2012). Water is maintained at a minimum depth of at least 6 m [20 ft] above the spent fuel bundles to ensure sufficient shielding of the spent fuel bundles. Water levels are maintained by periodically adding water to the pool to compensate for evaporation. Typically, the reinforced concrete walls are between 0.7 and 3 m [2 and 10 ft] thick and the inside surfaces are lined by welded stainless-steel plates to form a leak-tight barrier. These plates are generally about 6 to 13 mm [0.25 to 0.5 in.] thick and joined by fullpenetration seam welds. The liner plates may also be plug welded between the seams to studs embedded in the concrete. In addition, all licensees actively monitor spent fuel pools for leakage, either directly though leak-detection systems or through various procedural controls. Leak-detection systems typically consist of several channels installed over the seams formed when spent fuel pool liner plates are welded together. These channels often can be monitored individually and are designed so leaked water empties into drains where it can be monitored and returned to either sumps or other cleanup or collection systems (NRC 1997a).

Appendix E



From RIHR
System

Anti-Siphon
Make up
Sources

Gates

Cavity
Seal

Cav

**Figure E-2**. Generic Layouts of Spent Fuel Pools and Transfer Systems for (a) Pressurized Water Reactors and (b) Boiling Water Reactors (NRC 1997a)

1

3 4

5

6

September 2013

#### Appendix E

- 1 In addition, spent fuel pools are serviced by spent fuel pool cooling and purification systems.
- 2 These systems provide cooling to the spent fuel in the pool, provide makeup water to the pool,
- 3 maintain water chemistry, and remove fission products from the spent fuel pool water.
- 4 There is also one standalone spent fuel pool facility in the United States, the GE-Hitachi Nuclear
- 5 Energy Americas, LLC, Morris wet storage facility (GEH Morris) in Morris, Illinois (DOE 2003).
- 6 Though GEH Morris was originally designed as a commercial reprocessing facility, only the
- 7 storage facility was completed and remains in operation. GEH Morris currently holds
- 8 3217 spent fuel assemblies from commercial nuclear power plants. These spent fuel
- 9 assemblies are stored in two pools. As with spent fuel pools at nuclear power plants, the GEH
- 10 Morris spent fuel pools are stainless-steel-lined reinforced concrete structures with leak-
- 11 detection systems (GE 2004).

#### 12 Spent Fuel Pool Maintenance

- 13 Even though the reactor is no longer operating during the short-term storage timeframe, a
- 14 licensee is still bound by the terms and conditions of its operating license until the license is
- terminated. As a result, the NRC assumes that spent fuel pool maintenance requirements that
- are in place during the operating period of the reactor will remain in place during the short-term
- 17 timeframe, and will stay in place even if the license is modified during the short-term timeframe.
- 18 The safety of spent fuel storage is established for each facility through a safety analysis report
- 19 prepared by the licensee to support its application for an operating license and reviewed by the
- 20 NRC. Each safety analysis report includes a number of operational conditions and limitations
- 21 important to safe spent fuel storage. These conditions and limitations are subject to regulations
- 22 that restrict the changes that can be implemented without prior NRC approval. Among these
- 23 regulations are requirements to implement managerial and administrative controls to ensure
- 24 safe operation through implementation of the facility's quality assurance program (Title 10 of the
- 25 Code of Federal Regulations [CFR] 50.54(a)) and requirements for licensees to obtain a license
- amendment prior to implementing changes to the facility or facility procedures that do not meet
- 27 certain criteria (10 CFR 50.59). In addition to these regulations, administrative technical
- 28 specifications for nuclear power plants typically include a requirement to establish, implement,
- and maintain a broad range of procedures for safe operation of the facility. The design basis of
- 30 the various facility structures, systems, and components and the licensee's NRC-approved
- 31 quality assurance program, change control processes, and plant procedures ensure that the
- 32 facility structures, systems, and components will operate and be maintained within established
- 33 safety parameters to accomplish their functions during normal operating as well as accident
- 34 conditions.
- 35 Licensees are required to monitor the performance and condition of structures, systems, and
- 36 components important to safety (10 CFR 50.65). Monitoring the structures, systems, and
- 37 components provides reasonable assurance that the structures, systems, and components are

Appendix E

- 1 capable of fulfilling their intended functions. Often referred to as the "Maintenance Rule,"
- 2 10 CFR 50.65 further requires the licensee to take appropriate corrective action when the
- 3 performance or condition of a structure, system, or component important to safety does not
- 4 conform to established performance criteria. The main objective of the Maintenance Rule is to
- 5 monitor the overall continuing effectiveness of maintenance programs used by the licensees to
- 6 ensure that safety-related (and certain nonsafety-related) structures, systems, and components
- 7 are capable of performing their intended functions. All nuclear power plants have specific aging
- 8 management programs to inspect, monitor, detect, and trend the aging of spent fuel structure
- 9 concrete, liner plate and structural steel that support different commodities. The aging
- 10 management program also include an acceptance criteria that can be used to evaluate the
- inspection results and determine if the spent fuel pool structure can perform its intended
- 12 function or if corrective action is needed. The inspections are performed periodically at a
- 13 frequency of 5 to 10 years.
- 14 For nuclear power plants that have undergone license renewal, the existing aging management
- program for the spent fuel pool concrete structure and liner plate is enhanced to monitor
- 16 leakage from the spent fuel pool. The enhancement requires monitoring to ensure that leak
- 17 chase channels embedded in the concrete as a part of the liner plate are open, unclogged, and
- allow free flow of water from the spent fuel pool liner plate. This leaked water is then collected,
- analyzed, treated, and disposed of properly. This approach ensures that the water from the
- spent fuel pool does not leak to the environment through cracks in the concrete. These
- 21 inspections and monitoring activities help ensure that issues associated with aging of spent fuel
- 22 pools will be identified and addressed in a timely manner, decreasing the likelihood that a spent
- 23 fuel pool would develop a long-term, undetected leak due to aging-related degradation
- 24 mechanisms.

25

26

# E.1.2 Groundwater Monitoring and Licensee Response to Leaks at Nuclear Power Plants

- 27 This section describes the NRC's requirements for groundwater monitoring and the nuclear
- 28 industry's implementation of groundwater monitoring at nuclear power plant sites.
- 29 On June 17, 2011, the NRC issued its Decommissioning Planning Rule (76 FR 35512). The
- 30 purpose of this rule, which amended regulations at 10 CFR Parts 20, 30, 40, 50, 70, and 72, is
- 31 to "improve decommissioning planning and thereby reduce the likelihood that facilities under its
- 32 jurisdiction will become legacy sites" (76 FR 35512). A legacy site is one with complex issues
- that is in a decommissioning status and whose owner cannot complete the decommissioning
- work for technical or financial reasons (76 FR 35512). The Decommissioning Planning Rule,
- 35 through amended regulations at 10 CFR 20.1406 and 20.1501, requires licensees of operating
- 36 facilities to "minimize the introduction of significant residual radioactivity into the site, including
- 37 the subsurface, and to perform radiological surveys to identify the extent of significant residual
- 38 radioactivity at their sites, including the subsurface" (NRC 2012b). For nuclear power plants

- 1 licensed before August 20, 1997, which includes all currently operating reactors, the NRC has
- 2 found that, in general, groundwater monitoring conducted in accordance with the Groundwater
- 3 Protection Initiative developed by the Nuclear Energy Institute, a nuclear industry consortium, is
- 4 adequate to comply with these regulations (NRC 2012b). However, licensees may choose to
- 5 develop groundwater-monitoring programs with additional elements than those recommended
- 6 by the Groundwater Protection Initiative. For nuclear power plants licensed after August 20,
- 7 1997, licensees are subject to the additional requirements of 10 CFR 20.1406(a)-(b), of which
- 8 "monitoring and routine surveillance programs are an important part of minimizing potential
- 9 contamination" (NRC 2008).
- 10 The Nuclear Energy Institute developed its Groundwater Protection Initiative in 2006 in
- 11 response to leaks containing radioactive material at several plants. The Initiative is described in
- 12 NEI 07–07, "Industry Ground Water Protection Initiative Final Guidance Document" (NEI
- 13 2007). All power reactor licensees have committed to follow the initiative, which identifies
- 14 actions to improve licensee response to inadvertent releases, including releases from spent fuel
- pools that may result in low, but detectible, levels of plant-related radioactive materials in
- subsurface soils and water. The Initiative identifies the actions licensees are expected to take,
- including the development of written groundwater protection programs, improved stakeholder
- 18 communications, and program oversight. An important objective of the initiative is to detect
- 19 leaks well before radionuclide concentrations approach regulatory limits for radioactive releases.
- 20 The Initiative also addresses detection and remediation of leaks. The Electric Power Research
- 21 Institute, another industry organization, has published guidance to licensees on the design and
- 22 implementation of a groundwater-monitoring program (EPRI 2008).
- 23 As part of these efforts, the nuclear power industry has committed to improving communication
- 24 with external stakeholders, including members of the public as well as local, State, and Federal
- 25 government officials. This includes: (i) periodic briefings on their site-specific groundwater
- 26 protection programs; (ii) prompt notice to the cognizable authorities whenever significant onsite
- 27 spills or leaks into groundwater occur or onsite or offsite monitoring results exceed monitoring
- 28 standards; (iii) a written 30-day report to the NRC for any monitoring result for onsite
- 29 groundwater that is, or may be used as, a source of drinking water that exceeds monitoring
- 30 criteria; and (iv) an annual radiological environmental operating report or the annual radioactive
- 31 effluent release report that documents onsite groundwater sample results and a description of
- 32 any significant onsite leaks or spills into groundwater (NEI 2007).
- 33 Licensees might perform additional site-specific monitoring and reporting, based on State or
- 34 local requirements, or agreements between the licensee and other interested parties. For
- example, as part of its settlement of spent fuel pool issues raised by parties to the Indian Point
- 36 Units 2 and 3 relicensing proceeding, the licensee committed to publish the results of
- groundwater monitoring at Indian Point on a quarterly basis to a publicly available website, and
- to conduct additional fish sampling in accordance with its monitoring plan (Entergy 2012).

Appendix E

- 1 In April 2011, the NRC evaluated industry performance in "Summary of Results from
- 2 Completion of NRC's Temporary Instruction on Groundwater Protection, TI–2515/173 Industry
- 3 Groundwater Protection Initiative" (NRC 2011b). This report was based on inspections
- 4 conducted between August 2008 and August 2010 at all nuclear power plant sites. The report
- 5 found that groundwater-monitoring programs had been implemented at virtually all nuclear
- 6 power plant sites, and that licensees achieved an aggregate 95 percent completion of the
- 7 NEI 07-07 Hydrology and Geology, and Site Assessment objectives. For the onsite
- 8 groundwater monitoring objective, the completion rate was 92 percent (NRC 2011b). The NRC
- 9 continues to monitor the implementation and maintenance of licensees' groundwater monitoring
- 10 programs through the reactor oversight process.
- 11 Licensee responses to leaks are dictated by the requirements of various NRC regulations. In
- 12 Regulatory Guide (RG) 1.21, "Measuring, Evaluating, and Reporting Radioactive Material in
- 13 Liquid and Gaseous Effluents and Solid Waste," the NRC provides guidance to licensees on
- 14 actions that could be taken to respond to, among other things, unplanned, abnormal releases
- 15 (e.g., leaks). When an unplanned release occurs at a nuclear power plant, the licensee should
- identify the area as an "impacted area" for decommissioning planning purposes (NRC 2009).
- 17 Further, the licensee should assess the release for reporting it in its annual radioactive effluent
- 18 release report. Specifically, the location and estimated volume of the release should be
- recorded to identify the extent of the impacted area and predicted size or extent of the
- 20 contaminant plume (NRC 2009). For leaks to groundwater, licensees should develop a site
- 21 conceptual model, using standards such as American National Standards Institute/American
- 22 Nuclear Society (ANSI/ANS) report 2.17–2010, "Evaluation of Subsurface Radionuclide
- 23 Transport at Commercial Nuclear Power Plants" to characterize, model, and monitor
- 24 groundwater flow and radionuclide transport (NRC 2009). This conceptual and subsequent
- 25 numerical model would be used as the basis for estimating the dispersion of radionuclide
- 26 releases to groundwater. The monitoring program would confirm whether remediation programs
- 27 are effective in precluding offsite impacts to groundwater resources.

#### 28 E.1.3 Remediation Techniques

- 29 While the NRC does not require a specific approach to remediate radioactive contamination of
- 30 groundwater that may result from spent fuel pool leakage, various technologies are currently
- 31 available to remediate the contaminated groundwater. Licensees decide whether and how to
- 32 remediate a radioactive release to groundwater based on a variety of circumstances, including
- 33 the source and magnitude of the contamination events; the local and regional groundwater
- 34 systems (as reflected in the site conceptual model); the NRC's regulatory requirements (e.g.,
- 35 the radiological criteria for license termination in 10 CFR Part 20, Subpart E); and other Federal,
- 36 State and local requirements (e.g., U.S. Environmental Protection Agency (EPA) drinking-water
- 37 standards).

#### Appendix E

- 1 As described in Ferry et al. (1999) groundwater contamination can be limited and mitigated
- 2 through hydraulic isolation and capture, using groundwater extraction methods such as low-
- 3 discharge pumping wells and interceptor trenches or a funnel and gate system for near-surface
- 4 plumes. The extracted groundwater can be treated to remove highly absorptive radionuclides
- 5 (e.g., strontium-90 and cesium-137) using appropriate separation technologies (e.g., ion-
- 6 exchange systems). However, tritium cannot be absorbed in those systems.
- 7 Various separation technologies can be applied to remove contaminants from the extracted
- 8 groundwater. For radioisotopes of elements such as barium, cesium, cobalt, iodide,
- 9 manganese, plutonium, and strontium, various treatment technologies are commonly used in
- 10 the chemical- and wastewater-treatment industries. Most of these technologies can be broadly
- 11 classified into two groups, depending on the reaction mechanism involved (i.e., precipitation or
- 12 sorption [including ion exchange]) (IAEA 1999).
- 13 Using remediation techniques to reduce tritium concentrations to levels below concentrations
- 14 exceeding EPA drinking-water standards is more difficult than for other groundwater
- 15 contaminants because tritium cannot be chemically absorbed. In general, the method used to
- 16 remediate tritium is monitored natural attenuation with selective groundwater extraction for high-
- 17 concentration areas. Nevertheless, treatment technologies that have potential application for
- 18 reducing very high tritium levels in groundwater include water distillation, combined electrolysis
- and catalytic exchange, bithermal hydrogen-water process, girdler sulfide process, palladium
- 20 membrane reactor, and the GE-Hitachi Nuclear Energy integrated systems (Geniesse and
- 21 Stegen 2009).

#### 22 E.2 Environmental Impacts of Spent Fuel Pool Leaks

- 23 This section addresses the environmental impacts of spent fuel pool leaks that might occur
- 24 during the short-term storage timeframe. The NRC's Decommissioning Planning Rule,
- 25 discussed in Section E.1.2, requires licensees to identify the extent of significant residual
- 26 radioactivity at their sites, including the subsurface (NRC 2012b). Any significant radioactivity
- 27 identified by licensees must be addressed during the decommissioning process to meet the
- 28 license-termination requirements of 10 CFR Part 20, Subpart E. As a result, spent fuel pool
- 29 leaks that result in contamination that remains onsite are addressed as part of the
- 30 decommissioning and license-termination processes, and are outside the scope of this draft
- 31 Waste Confidence Generic Environmental Impact Statement (draft GEIS). The environmental
- 32 impacts resulting from both normal operations and accidents during decommissioning activities
- 33 and all onsite or offsite residual radioactive material that may remain after license termination
- 34 are addressed in "Generic Environmental Impact Statement on Decommissioning of Nuclear
- 35 Facilities" (NRC 2002) and "Generic Environmental Impact Statement in Support of Rulemaking
- on Radiological Criteria for License Termination of NRC-Licensed Nuclear Facilities" (NRC
- 37 1997b), respectively.

Appendix E

#### 1 E.2.1 Factors that Influence the Impacts of Spent Fuel Pool Leaks

- 2 A combination of factors minimize the likelihood that a spent fuel pool leak occurring during the
- 3 short-term storage timeframe will result in noticeable offsite environmental impacts. The
- 4 combination of spent fuel pool design and maintenance; operational practices (e.g., spent fuel
- 5 pool leakage monitoring and groundwater monitoring), site hydrogeological characteristics; and
- 6 radionuclide-transport properties together make the likelihood very low that an undetected leak
- 7 from the spent fuel pool will migrate offsite. Some of these factors, plus NRC oversight and
- 8 regulatory controls, will ensure that licensees act to identify and diminish potential
- 9 consequences, should a leak that results in an offsite release occur.

#### 10 E.2.1.1 Spent Fuel Pool Design, Operation and Monitoring

- 11 As noted below in Section E.3, spent fuel pool leaks have been detected at 13 nuclear power
- plant sites. Spent fuel pool leaks, while unpredictable, seldom occur due to stringent design
- 13 features and operational controls. As discussed, all operating spent fuel pools are lined with
- 14 stainless-steel liners that form a leak-tight barrier between the water in the pool and the
- 15 concrete walls of the pool. In addition, all licensees actively monitor for leaks from spent fuel
- pools and will continue to do so throughout the short-term storage timeframe. In most cases,
- 17 the combination of the spent fuel pool liner and leakage monitoring prevent spent fuel pool
- water from leaking, undetected, into the environment. Further, as described in Section E.1.1,
- 19 the licensee is required to continuously ensure the integrity of the spent fuel pool liner and
- structure by maintaining a low-corrosive environment in the spent fuel pool water through proper
- 21 water chemistry control.
- 22 Nonetheless, relatively small cracks can occur in the stainless-steel liner due to intergranular
- 23 stress-corrosion cracking and crevice corrosion of the stainless-steel liner, seam or plug weld
- 24 defects, or damage to the liner, resulting in leakage from the spent fuel pool (Copinger et al.
- 25 2012). For spent fuel pools with leakage-collection systems installed, these systems could
- 26 become clogged or obstructed, which could cause the water to back up in the space between
- 27 the liner and concrete. Spent fuel pool water that bypasses the collection system can migrate
- through construction joints and cracks in the concrete due to shrinkage, creep, or alkali silica
- 29 reaction, resulting in release of contaminated water outside the pool. Whether resulting from
- 30 leakage through the liner or clogging in the leakage-collection system, spent fuel pool leaks are
- 31 uncommon and unpredictable. However, knowledge and techniques gained from earlier
- 32 industry and NRC studies of spent fuel pool leaks should result in heightened awareness of
- 33 leaks and earlier detection and mitigation.
- 34 Significant short-term water loss from a spent fuel pool is likely to be identified due to licensee
- 35 monitoring of spent fuel pool water levels. Furthermore, because of NRC requirements to
- 36 identify and minimize contamination (see Section E.1.2), licensees would likely identify and
- 37 mitigate, if necessary, the impacts from any significant short-term water loss before noticeable

#### Appendix E

- 1 offsite environmental impacts would occur. As a result, this evaluation considers a long-term,
- 2 low-volume undetected leak from a spent fuel pool as the most probable scenario where spent
- 3 fuel pool leakage would lead to an offsite environmental impact. To go undetected, a leak
- 4 would need to be less than the fluctuations in water level of a spent fuel pool lost to evaporation.
- 5 This is so because the spent fuel pool water level is constantly measured by instrumentation
- 6 and monitored routinely by the reactor operators. Also, licensees must perform routine
- 7 inspections of leak-detection systems and physically inspect the spent fuel pool area for
- 8 leakage.
- 9 Based on operational experience, the model leak used for analysis here is assumed to
- 10 correspond to a leak rate of approximately 380 L/day [100 gpd] (NRC 2004). In analyzing the
- impacts of a spent fuel pool leak, the NRC assumed a leak rate similar to the rate of water lost
- due to evaporation, which would effectively double the makeup rate to the spent fuel pool. A
- 13 leak of this magnitude would likely be identified in an expeditious manner because of licensee
- 14 monitoring and surveillance.
- 15 In addition to spent fuel pool design and operational controls, licensees are required, as
- described in Section E.1.2, to perform groundwater monitoring at nuclear power plant sites,
- 17 which makes it unlikely that leakage from the spent fuel pool would remain undetected long
- 18 enough for any contamination to migrate offsite. In addition, a groundwater-monitoring program
- 19 based on a site characterization that conforms to standards (e.g., ANSI/ANS 2.17–2010) and a
- configuration of monitoring wells that takes into account the most likely leakage pathway (i.e.,
- 21 the spent fuel pool) would further reduce the likelihood that a leak would remain undetected long
- 22 enough for contamination to migrate offsite.

#### 23 E.2.1.2 Radionuclides in Spent Fuel Pools and Radionuclide Transport

- 24 Impacts from spent fuel pool leakage occur from radionuclide contaminants present in spent fuel
- 25 pool water. The sources of radionuclide contaminants in spent fuel pool water are activation
- products and fission products. Activation products are elements formed from the neutron
- 27 bombardment of a stable element and fission products are elements formed as a byproduct of a
- 28 nuclear reaction and radioactive decay of other fission products. The sources of activation
- 29 products are corrosion and wear deposits (including corrosion films on the fuel bundle surfaces).
- 30 Fission products come from bundles with rods that failed in-reactor or from intact bundles that
- adsorbed circulating fission products (Johnson 1977).
- 32 Table E-1 lists radionuclides of concern expected to be present in the spent fuel pool water.
- 33 The initial concentration column represents the concentration of radionuclides assumed to be
- present at the start of the short-term storage timeframe. The final concentration column
- 35 represents those radionuclides at the end of the short-term storage timeframe, assuming only
- 36 radioactive decay. Actual concentrations would vary based on the efficiency of the spent fuel
- 37 pool purification system and the integrity of the spent fuel assemblies stored in the pool.

Appendix E

- 1 Because of radioactive decay and the spent fuel pool purification system, spent fuel pool leaks
- 2 that occur later in the short-term storage timeframe will likely have less impact on onsite soil and
- 3 groundwater quality due to the lower concentration of radionuclides present in the leaked spent
- 4 fuel pool water.

5

7

8

14

17

18

19

20

21

22

23

24

25

Table E-1. Spent Fuel Pool Radionuclides of Concern

Nuclide	Half-Life <sup>(a)</sup>	Initial Concentration (micro Curies per milliliter) <sup>(b)</sup>	Final Concentration (micro Curies per milliliter)
Co-58	72 days	$3.5 \times 10^{-4}$	_
Co-60	5.3 years	$8.0 \times 10^{-4}$	$3.1 \times 10^{-7}$
Cs-134	2.1 years	$8.6 \times 10^{-4}$	_
Cs-137	30 years	$1.3 \times 10^{-3}$	$3.3 \times 10^{-4}$
H-3	12.3 years	$2.9 \times 10^{-2}$	$1.0 \times 10^{-3}$
Sr-90	28.8 years	$5.9 \times 10^{-6}$	$1.4 \times 10^{-6}$
Johnson (1977).			

(b) NRC (2006b).

6 As discussed in the preceding section, spent fuel pool water with radioactive contaminants

could leak through small, intergranular stress-corrosion or crevice-corrosion cracks in the

stainless-steel liner into the space between the liner and the concrete. Because concrete has a

9 very low permeability, it serves as an additional barrier between leaked spent fuel pool water

10 and the environment. However, contaminated water could migrate to the environment through

11 construction joints and cracks in the concrete if the water backs up in the space between the

12 liner and concrete and a sufficient hydraulic head is developed. As radionuclides migrate

13 through the concrete structure, their concentrations in the leaked water and the volume released

to the environment could be reduced by sorption onto the concrete material. Sorption, a

15 process by which a substance in solution attaches onto a solid material, can retard the

16 movement of radionuclides and thus reduce radionuclide concentrations in the leaked water.

Spent fuel pool water will likely leave the concrete structure at or near the ground surface and above the local unconfined water table. The initial migration of radionuclides from the spent fuel pool leak is usually vertically downward through the vadose zone, i.e., the surrounding and underlying unsaturated soil, backfill, or other near-surface, disturbed materials. However, the direction, rate, and volume of the leaked spent fuel pool water migration in the vadose zone is influenced by the zone's ambient water content, the moisture and pressure gradients within the material, and the associated volume of the liquid released that may cause local saturation (or perching of the released fluid) due to the material's inability to transmit water at the rate released (i.e., insufficient permeability).

E-11 September 2013 Draft NUREG-2157

#### Appendix E

- 1 If a sufficient leak volume is released or the unsaturated material underlying the pool has
- 2 hydrologic conditions to transmit the leaked water, the soil "wetting event" associated with the
- 3 spent fuel pool leak can cause vertical radionuclide migration to reach an underlying shallow
- 4 water table or unconfined aquifer (i.e., a saturated hydrogeological unit) and thus contaminate
- 5 the aquifer. The rate of water movement would depend on the existing water content of the
- 6 porous media and the permeability (an intrinsic property of the porous media related to pore
- 7 sizes). For low water contents, the rate of water movement downwards would be slow.
- 8 Consequently, it is possible that the water would initially be contained within the site area, but if
- 9 the leak continues to be undetected, it will flow downwards in the direction of the aquifer. Once
- 10 in the aquifer, the travel time to the environment outside the controlled boundary would depend
- upon the hydraulic gradient, the hydraulic properties of the aguifer, and the distance to the site
- 12 boundary.
- 13 Various hydrologic and chemical processes could reduce the environmental impacts of
- 14 radionuclides associated with leaked spent fuel pool water. As the contaminant plume evolves,
- 15 the radionuclide concentrations may continue to decrease due to mixing, dilution, and
- 16 radioactive decay. Different radioisotopes decay at different rates depending on their half-lives
- 17 (see Table E-1). In addition, adsorption of radionuclides onto the aquifer matrix material may
- 18 significantly delay the transport of radionuclides in the subsurface environment and keep
- 19 radionuclide concentrations at low levels in groundwater. Further, adsorption may retard the
- 20 movement of radionuclides because radionuclide mass is adsorbed on solid surfaces and
- 21 becomes unavailable for transport by water. Although desorption of radionuclides from the
- 22 aguifer matrix material back into the groundwater may eventually occur, concentrations will be
- 23 much less than if no sorption occurred. Different radionuclides have different degrees of
- 24 adsorptive interaction with geologic media due to the geologic materials and water chemistry.
- 25 Some radionuclides (e.g., tritium) do not adsorb onto soil and bedrock and, therefore, move
- 26 generally at the same rate and direction as groundwater. Other radionuclides (e.g.,
- 27 strontium-90 and cesium-137) strongly adsorb onto geologic media and, thus, move much
- 28 slower than the groundwater velocity and at reduced concentrations compared to the source of
- 29 a leak. The degree of radionuclide adsorption and retardation depends on the properties of the
- 30 geologic media (e.g., mineralogy, reactive surface area, and presence of organic matter) and
- 31 groundwater chemistry (e.g., pH, oxidation-reduction potential, and complexing ion
- 32 concentration).

33

#### E.2.1.3 Influence of Site Hydrological Conditions

- 34 Although it is unlikely that a leak from a spent fuel pool of sufficient magnitude and duration
- would go undetected long enough to result in offsite consequences, other factors act to mitigate
- 36 any potential impacts should the unexpected occur. In particular, characteristics of ground
- 37 water flow and transport of radionuclides in ground water would limit the amount of radioactivity
- 38 that would travel offsite and reduce its concentration. A review of Final Safety Analysis Reports

- 1 for existing and proposed nuclear power plants, licensee Radioactive Effluent and
- 2 Environmental Reports, and other relevant reports indicates that nuclear power plants have
- 3 certain common hydrologic characteristics such as being located near large bodies of water and
- 4 being sited in areas where the presence of a vadose zone would tend to reduce the amount of
- 5 radioactive material leaving the site and lessen the concentration. Because of the siting criteria
- of 10 CFR Part 100 spent fuel pools are often located, and will continue to be located in areas
- 7 with certain similar hydrologic characteristics.
- 8 By their nature, nuclear power plants require large volumes of water to provide cooling to plant
- 9 systems. As a result, nuclear power plants, which include spent fuel pools, are typically located
- 10 adjacent to, or near, large surface waterbodies (e.g., rivers, lakes, and oceans). Regional
- 11 groundwater flow in the vicinity of most spent fuel pools, particularly shallow water table or
- 12 unconfined aquifer flow, is toward these large surface waterbodies. Localized water table flow
- around spent fuel pools can be influenced by a variety of physical features and hydrological
- 14 conditions. Subsurface features (e.g., basements) or surface features (e.g., buildings and
- 15 paved areas) can result in localized disturbances to shallow groundwater flow directions and
- velocities. In addition, short-term (transient) factors (e.g., droughts, floods, and daily tidal
- influences) can induce a temporary change in shallow groundwater flow directions and rates.
- Nevertheless, despite these localized or short-term effects, the NRC's assessment of hydrologic
- 19 conditions at existing nuclear power plant sites indicates that the water table aquifers at these
- sites typically have a predominantly horizontal flow component with ultimate discharge into an
- 21 adjacent or nearby large waterbody.
- 22 Because most nuclear power plants are located at sites where the shallow unconfined
- groundwater at the site flows into the nearby surface waterbody, leaked water from the spent
- 4 fuel pool at these sites would travel towards, and ultimately discharge into, the nearby surface
- 25 waterbody. This travel time is often significant due to the fact that the typical spent fuel pool
- 26 location adjacent to or in the vicinity of a large surface waterbody coincides with a relatively flat
- 27 (i.e., small) hydraulic gradient in the shallow water table. The long travel times produced from a
- 28 flat hydraulic gradient allow significant radiological decay of spent fuel pool leak-related
- 29 radiological constituents resulting in reduced concentrations in the shallow water table.
- 30 Nevertheless, even if one ignores the reduction in leak-related radiological constituent
- 31 concentrations due to radiological decay, by volume, the largest undetectable spent fuel pool
- 32 leak (approximately 380 L/day [100 gal/day]) is orders-of-magnitude less than flow rates or
- 33 volumes of surface waterbodies typically located near nuclear power plant sites.
- 34 Given the need to locate nuclear power plants near large surface waterbodies, the fact that
- reactors are typically sited in areas of lower population density, and the often large size of the
- 36 licensee-controlled area surrounding the spent fuel pool and entire facility, it is unlikely to have
- 37 groundwater users located between the spent fuel pool and the nearest receiving surface
- waterbody (i.e., it is unlikely to have groundwater users downgradient of the spent fuel pool, but

#### Appendix E

- 1 upgradient of the surface waterbody). As a result, it is unlikely that local groundwater users
- 2 would be situated in the downgradient path of a spent fuel pool related groundwater plume.
- 3 Moreover, due to the large size of the licensee-controlled area and the typical upgradient
- 4 location of local groundwater users with respect to the spent fuel pool, it is not expected that
- 5 local groundwater pumping will have a significant influence on shallow groundwater flow
- 6 conditions near the spent fuel pools (i.e., capture the spent fuel pool related plume due to
- 7 pumping). Consequently, for nuclear power plant sites with typical hydrological conditions, it is
- 8 unlikely that any shallow water table aquifer users in the vicinity of the nuclear power plant
- 9 would be affected by water leaked from a spent fuel pool. Rather, for spent fuel pools located at
- 10 sites with these typical characteristics, the environmental impacts of spent fuel pool leakage
- would result from the discharge of contamination to the surface waterbody.
- 12 In many cases, groundwater users located outside the licensee-controlled area surrounding
- spent fuel pool locations use deeper confined aquifers (i.e., deeper aquifers separated from the
- shallow water table by one or more horizontally continuous low-permeability layers). Potable
- 15 water supply wells are often intentionally placed in deeper aquifer units because of the
- sensitivity of shallow water table aquifers to surficial sources of contamination (e.g., septic
- 17 systems) and the impacts to shallow water supplies from climate variability. In addition, as with
- the shallow groundwater users discussed above, the fact that licensees typically maintain
- 19 control of large areas of land surrounding the plant (i.e., large distance between spent fuel pool
- 20 and local groundwater users) makes it highly unlikely that local groundwater pumping in the
- 21 deeper confined aquifer would significantly influence shallow aquifer horizontal or vertical
- 22 gradients at the spent fuel pool location. Moreover, it would be improbable for local deep
- 23 aquifer potable wells to capture spent fuel pool affected groundwater from a shallow unconfined
- 24 aquifer separated from the deeper system by a low-permeability confining layer.
- 25 Consequently, for nuclear power plant sites that exhibit the hydrologic conditions discussed
- 26 above, the offsite environmental impacts would be minimal because groundwater contamination
- 27 would likely stay onsite where the licensees would be required to address any residual
- 28 contamination as part of the license-termination process. Alternatively, if discharged to a large
- 29 waterbody, as discussed in Section E.2.2.2, dilution would reduce concentrations below
- 30 analytical detection limits.
- 31 For spent fuel pools located at sites with hydrological conditions different from those described
- 32 above, a leak from a spent fuel pool has the potential to affect nearby groundwater users.
- 33 These potential impacts are discussed in Section E.2.2.1.

#### 34 E.2.2 Analysis of the Impacts of Spent Fuel Pool Leaks

- 35 Systems or structures can experience undetected radioactive leaks over a prolonged period and
- those that are buried or in contact with soil (e.g., spent fuel pools) are particularly susceptible to
- 37 undetected leakage (NRC 2006b). An important conclusion of the NRC Lessons Learned Task

Draft NUREG-2157 E-14 September 2013

Appendix E

- 1 Force report (see Section E.3.1) is that the near-term health of the offsite public was not
- 2 impacted by inadvertent liquid releases to the environment that have occurred due to previous
- 3 spent fuel pool leaks at U.S. nuclear facilities (NRC 2006b). As a result, environmental impacts
- 4 from past leaks to groundwater have been minimal. Further, a senior management review of
- 5 the NRC Groundwater Task Force (see Section E.3.1) concurred with the Groundwater Task
- 6 Force's conclusion that the NRC is accomplishing its stated mission of protecting public health,
- 7 safety, and the environment through its response to groundwater leaks and spills, consistent
- 8 with its regulatory framework (NRC 2011a). This protection will continue through the short-term
- 9 timeframe and will likely continue to be strengthened based on operating experience.
- 10 In the unlikely event of offsite migration, offsite physical resources that might be adversely
- affected by spent fuel pool leaks are groundwater, surface water, and soils. Potential public
- 12 health impacts through these affected resources must also be considered. As described in
- 13 Sections E.2.1.1–E.2.1.3, a variety of factors work together to make it unlikely that a leak from a
- 14 spent fuel pool would result in offsite consequences. These include design and operational
- 15 controls for the spent fuel pool, which should result in the detection and resolution of a leak
- 16 before it develops sufficient volume to migrate offsite; radionuclide-transport properties, which
- 17 would result in lower contaminant concentrations in the leak volume; and site hydrological
- 18 characteristics, which lessen the likelihood that a leak would migrate offsite. As discussed in
- 19 Section E.1.3, various remediation strategies can be employed in the event of a leak; however,
- 20 the decision about whether and how to remediate a radioactive release to groundwater is based
- 21 on a variety of circumstances including, but not limited to, the magnitude of the contamination,
- 22 the NRC's regulatory requirements (e.g., the radiological criteria for license termination
- 23 described in 10 CFR Part 20, Subpart E), and other Federal, State and local requirements (e.g.,
- 24 EPA drinking-water requirements).

#### 25 E.2.2.1 Groundwater

- 26 Historically, radiological contamination from spent fuel pool leaks has remained onsite within
- each licensee's owner-controlled area or travelled to a nearby surface waterbody (see
- 28 Section E.3). Because these leaks have remained onsite or were discharged to large surface
- 29 waterbodies, where significant dilution occurred, there have been no impacts to any offsite
- 30 groundwater wells used as a potable resource. As described in Section E.2.1.3, this is mainly
- 31 because the duration or volume of water leaked from the spent fuel pool was insufficient to
- 32 result in elevated radionuclide concentrations away from the source or that the spent fuel pools
- 33 are sited in areas where the hydrologic conditions impede the flow of leaked water away from
- 34 the source (e.g., flat hydraulic gradient) or direct flow to the nearby surface waterbody where
- 35 dilution occurs.
- In the short-term timeframe, spent fuel pool design (stainless-steel liners and leakage-collection
- 37 systems) and operational controls (monitoring and surveillance of spent fuel pool water levels)
- make it unlikely that a leak will remain undetected long enough to exceed any regulatory

#### Appendix E

requirement (e.g., the NRC dose limit or EPA-mandated Maximum Contaminant Level) in the offsite environment. In addition, onsite groundwater monitoring required to comply with 10 CFR 20.1501 provides added protection with respect to identifying a spent fuel pool leak and, if necessary, isolating and remediating contaminated groundwater onsite. Besides these measures, the hydrologic characteristics associated with typical nuclear power plant settings (see Section E.2.1.3)—such as their location near large waterbodies (due to cooling requirements), shallow water table flow direction toward these waterbodies, flat hydraulic gradients in the shallow water tables, large distance to local groundwater users, and the likelihood that local groundwater usage is in deeper confined aquifers—would act to impede the offsite migration of future spent fuel pool leakage. Finally, current and future spent fuel pool sites are required to have routine environmental monitoring programs in place that should take samples at offsite groundwater sources (e.g., potable or irrigation) in areas where the hydraulic gradient or recharge properties are suitable for contamination (NRC 1991a,b). Further, any detection of onsite contamination would likely result in additional monitoring, including additional sampling of any nearby private wells, as part of an expanded environmental monitoring program. With these measures and characteristics in place, it is improbable that offsite migration of spent fuel pool leaks will occur or go undetected.

In the very unlikely event that a leak goes undetected and the resulting groundwater plume reaches the offsite environment, it is possible that the leak could be of a sufficient enough magnitude and duration that contamination of a groundwater source above a regulatory limit (i.e., a Maximum Contaminant Level for one or more radionuclide) could occur. As a result, the NRC acknowledges that the radiological impacts to groundwater quality resulting from a spent fuel pool leak during the short-term timeframe would be SMALL to MODERATE. But, Bbecause of the relatively small size of the maximum assumed leak rate, the impacts to groundwater would be highly localized and would not be expected to impact regional groundwater resources. If contamination from a spent fuel pool leak were to exceed a Maximum Contaminant Level for one or more radionuclides at a groundwater source that currently supplies water to public water supplies or that has the potential to supply a public water supply (including private wells), the EPA could take emergency action under the Safe Drinking Water Act (EPA 1991). Emergency actions include, but are not limited to, providing alternative water supplies, public notification of potentially affected users, and remediation of the contamination (EPA 1991).

The impacts of a spent fuel pool leak on offsite groundwater depend on many factors, including the volume and rate of water released from the spent fuel pool, the radionuclide content and concentration and water chemistry of the spent fuel pool water, the direction of groundwater flow, the distance to an offsite groundwater receptor, the velocity or transport rates of radionuclides through the subsurface, and radioactive decay rates. However, as discussed previously, it is unlikely that a leak of sufficient quantity and duration could occur without detection, or that such a leak would not be impeded by the hydrologic characteristics typical at spent fuel pool locations. Therefore, based on the low probability of a leak with sufficient

Appendix E

- 1 quantity and duration to reach offsite locations, the detection and monitoring mechanisms
- 2 available to licensees and the NRC, and the hydrologic characteristics at typical spent fuel pool
- 3 sites, the NRC concludes that the radiological impacts to groundwater quality resulting from a
- 4 spent fuel pool leak during short-term timeframe would be SMALL.

#### 5 E.2.2.2 Surface Water

25

26

- 6 Spent fuel pool leaks can result in discharges of radionuclides to offsite surface waters. The
- 7 concentrations of radionuclides in offsite surface waters will depend on the rate of release from
- 8 the spent fuel pool, the direction and rate of groundwater flow, the distance to nearby offsite
- 9 surface waters toward which groundwater flows, the velocity or transport rates of radionuclides
- through the subsurface, and radioactive decay rates. For a given rate of release, the
- 11 concentrations of radionuclides and, consequently, the presence of radionuclides in surface
- water would be dependent on the duration of the spent fuel pool leak.
- However, because surface waterbodies in the vicinity of nuclear power plants (e.g., oceans,
- lakes, rivers, or large man-made cooling-water impoundments) are large enough to meet
- 15 reactor cooling requirements, a large volume of surface water is usually available, which would
- 16 dilute any groundwater contaminants that flow into them. This dilution ensures that
- 17 radionuclides present in groundwater with concentrations exceeding the Maximum Contaminant
- 18 Level for that radionuclide are diluted well below EPA safe drinking-water limits.
- 19 To illustrate the low releases that would be associated with leaked spent fuel pool water, the
- 20 NRC estimated the annual discharge rate associated with a leakage of 380 L/day [100 gpd] of
- 21 radionuclides in spent fuel pool water at concentrations shown in Table E-1. These values can
- 22 be compared in Table E-2 below to the annual liquid effluent discharges in 2008 for boiling
- water reactors and pressurized water reactors (NRC 2010b). Values for strontium-90 are not
- reported in the NRC annual effluent discharge report.

**Table E-2**. Comparison of Radionuclides Released From a Spent Fuel Pool Leak to Radionuclides Discharged During Normal Operations

Radionuclide	Spent Fuel Pool Leakage, Ci/yr	Boiling Water Reactor Effluent Range, Ci/yr	Pressurized Water Reactor Effluent Range, Ci/yr
Co-58	$4.8 \times 10^{-4}$	$1.50 \times 10^{-5}$ to $6.97 \times 10^{-3}$	$6.51 \times 10^{-5}$ to $8.29 \times 10^{-3}$
Co-60	$1.1 \times 10^{-3}$	$3.35 \times 10^{-5}$ to $7.66 \times 10^{-2}$	$1.11 \times 10^{-4}$ to $4.84 \times 10^{-3}$
Cs-134	$1.2 \times 10^{-3}$	$2.19 \times 10^{-5}$ to $3.37 \times 10^{-4}$	$7.00 \times 10^{-8}$ to $4.48 \times 10^{-4}$
Cs-137	$1.8 \times 10^{-3}$	$1.91 \times 10^{-6}$ to $1.95 \times 10^{-3}$	$1.13 \times 10^{-6}$ to $1.37 \times 10^{-3}$
H-3	$4.0 \times 10^{-2}$	$1.13 \times 10^{-3}$ to $1.27 \times 10^{2}$	$1.59 \times 10^2$ to $1.66 \times 10^3$

#### Appendix E

- 1 As shown in Table E-2, even in the highly unlikely event that undetected spent fuel pool leakage
- 2 flowed continuously (24 hours per day, 365 days per year) and unimpeded to local surface
- 3 waters, the quantities of radioactive material discharged to nearby surface waters would be
- 4 comparable to values associated with permitted, treated effluent discharges from operating
- 5 nuclear power plants.
- 6 Based on these considerations, the NRC concludes that the impact of spent fuel pool leaks on
- 7 surface water would be SMALL.

#### 8 **E.2.2.3 Soils**

- 9 Spent fuel pool leaks could result in radiological contamination of offsite soils. The degree of
- offsite soil contamination will depend on the rate of release from the spent fuel pool, direction of
- 11 groundwater flow, the distance to offsite locations, the velocity or transport rates of
- 12 radionuclides through soils, and radioactive decay rates. For a given rate of release, the soil
- 13 radionuclide concentrations and mass of soil contaminated would be dependent on the duration
- 14 of the spent fuel pool leak.
- 15 As noted in Section E.2.1.2, the degree to which offsite surface soils could become
- 16 contaminated as a result of spent fuel pool leaks depends on the mobility of radionuclides in the
- onsite soil. Most radionuclides, other than tritium, that are present in detectable concentrations
- 18 in spent fuel pools (e.g., isotopes of cesium and strontium) are absorbed to soil and thus move
- 19 at a fraction of local groundwater velocities toward offsite locations. As a result, the presence of
- tritium in onsite groundwater-monitoring wells is usually the first indication that a spent fuel pool
- 21 is leaking.
- 22 As stated above in Section E.2.2.1, tritium in groundwater is likely to be observed as part of a
- 23 licensee's radiological environmental monitoring program and corrective action would be taken
- 24 consistent with Federal and State requirements. In addition, most radionuclides move at a
- 25 much slower rate and are much more likely to be absorbed to the concrete structures of the
- 26 spent fuel building and the soil surrounding the leak location. As a result, most soil
- 27 contamination from spent fuel pool leaks would be expected to remain onsite and, therefore,
- 28 offsite soil contamination is unlikely to occur. Therefore, the NRC concludes that the
- 29 environmental impact of spent fuel pool leaks to offsite soils would be SMALL.

#### 30 E.2.2.4 Public Health

- 31 For the purposes of assessing radiological impacts, environmental impacts are considered to be
- 32 SMALL if releases and doses do not exceed permissible levels set by the NRC and the EPA.
- 33 Therefore, the impact to public health would be SMALL if the spent fuel pool leakage was
- 34 detected and remediated before regulatory limits for drinking water (e.g., EPA Maximum
- 35 Contaminant Level) or effluent discharges (NRC dose limits in 10 CFR Part 50, Appendix I)

Appendix E

- 1 were exceeded. As described above, should a pool leak continue undetected for a long period,
- 2 a highly localized exceedance of groundwater protection limits could occur. Public health
- 3 concerns related to groundwater contamination would be limited to private wells nearest the
- 4 site. Surface water and aquifers will not be significantly affected for the reasons discussed in
- 5 Sections E.2.2.1 and E.2.2.2. In the event of uncontrolled and undetected discharges
- 6 associated with long-term spent fuel pool leaks to nearby surface waters, the annual discharge
- 7 would be comparable to normal discharges associated with operating reactors, and would likely
- 8 remain below limits in 10 CFR Part 50, Appendix I. In the very unlikely event that a pool leak
- 9 remained undetected for a long period, public health regulatory limits (i.e., EPA drinking-water
- 10 standards) could be exceeded, and, therefore, the NRC has determined that public health
- 11 impacts could be SMALL to MODERATE in such circumstances. However, as discussed in
- 12 Section E.2.2.1, it is unlikely that a leak of sufficient quantity and duration could occur without
- detection or that such a leak would not be impeded by the hydrologic characteristics typical of
- 14 spent fuel pool locations. Therefore, based on the low probability of a leak affecting offsite
- 15 groundwater sources, the NRC concludes that impacts to public health resulting from a spent
- 16 fuel pool leak during short-term timeframe would be SMALL.

#### 17 **E.2.2.5 Summary**

- 18 Table E-3 summarizes the NRC impact determinations for the resource areas discussed in
- 19 Sections E.2.2.1 through E.2.2.4.

#### 20 **Table E-3**. Summary of Environmental Impacts of Spent Fuel Pool Leakage

Resource Area	Impact Determination
Groundwater	SMALL
Surface Water	SMALL
Soils	SMALL
Public Health	SMALL

### 21 E.3 Historical Data on Spent Fuel Pool Leakage

- 22 Although the evaluation of spent fuel pool leaks in Section E.2 focuses on the potential impacts
- 23 of leaks during short-term storage timeframe, it is helpful to review the historical occurrences of
- 24 spent fuel pool leaks. A review of past spent fuel pool leakage events helps to establish a
- 25 baseline for the analysis of future impacts and provide context to those impacts. Available data
- 26 and information indicate that spent fuel pool leakage has occurred at the 13 sites listed in
- 27 Table E-4 (NRC 2006b, 2010c; NRC 2010d; Copinger et al. 2012). Spent fuel pool leakage at
- 28 boiling water reactor plants has been identified primarily through leak-detection systems. Spent
- 29 fuel pool leakage at pressurized water reactor plants has been detected in the leak-chase
- 30 system (channels installed behind spent fuel pool liner welds); as seepage associated with
- 31 concrete cracks; by the presence of white deposits on structures (boric acid precipitate); by the

#### Appendix E

- 1 presence of moisture in the seismic gap between the fuel-handling building and auxiliary
- 2 building; by the presence of abnormally high levels of tritium in groundwater (i.e., above normal
- 3 background levels of approximately 200 pCi/L and by contamination of protective clothing)
- 4 (Copinger et al. 2012).

5

**Table E-4**. Occurrence of Spent Fuel Pool Leakage at U.S. Nuclear Power Plants

	Date(s) of Leak	Radioactive Liquid Released	
Site	Discovery	to Environment?	Radionuclides Detected
Hatch	December 1986	Yes	Tritium
Indian Point (Units 1 and 2)	August 2005; Unit 1 leakage predates August 2005	1 leakage predates	
Palo Verde (Unit 1)	July 2005	Yes	Tritium, cobalt-60, antimony- 125, and cesium-137
Salem (Units 1 and 2)	September 2002 (Unit 1) 2010 (Unit 2)	Yes	Tritium
San Onofre (Unit 1)	1986	Yes <sup>(a)</sup>	Tritium, cesium-137
Seabrook	June 1999	Yes	Tritium
Watts Bar (Unit 1)	August 2002	Yes	Tritium and mixed fission products
Crystal River (Unit 3)	2009	$No^{(b)}$	<del>_</del>
Davis-Besse (Unit 1)	2000	$No^{(b)}$	<del>_</del>
Diablo Canyon (Units 1 and 2)	2010	No <sup>(b)</sup>	_
Duane Arnold	1994	$No^{(b)}$	<del>_</del>
Hope Creek	2009	$No^{(b)}$	<del>_</del>
Kewaunee	2007	No <sup>(c)</sup>	_

Sources: NRC 2006b; NRC 2010c; NRC 2010d; Copinger et al. 2012

- (a) Contaminated groundwater was discovered during the decommissioning of San Onofre Unit 1. The source of the contaminated water was not clearly identified, but was suspected to have originated from any of three sources, one of which was leakage from the spent fuel pool that occurred from <del>19861989</del>-1986 to 1989 (NRC 2010d). Environmental monitoring performed by the licensee subsequent to the leak did not identify radionuclides in the environment attributable to San Onofre (SCE 1995).
- (b) Leaked spent fuel pool water was contained within spent fuel pool leakage-collection system.
- (c) White boric acid deposits, possibly boric acid, observed on the wall and ceiling of the waste drumming room adjacent to the spent fuel pool.
- 6 At several of the sites listed in Table E-4, namely Indian Point (Units 1 and 2), Palo Verde
- 7 (Unit 1), Salem (Units 1 and 2), Seabrook, and Watts Bar, spent fuel pool leakage has resulted
- 8 in inadvertent liquid radioactive releases to the environment. Releases that were known to have
- 9 occurred to the environment from spent fuel pool leakage prior to 2006 were examined by the
- 10 NRC Liquid Radioactive Release Lessons Learned Task Force as part of its review of historical
- 11 information on abnormal, unplanned, unmonitored releases of radioactive liquids into the

Appendix E

- 1 environment from nuclear power plants (NRC 2006b). The NRC Groundwater Task Force
- 2 (NRC 2010c) reviewed data on releases to groundwater that occurred subsequent to the
- 3 publication of the Lessons Learned Task Force report. A more recent study identified other
- 4 nuclear power facilities that have experienced spent fuel pool leakage, including Crystal River
- 5 Unit 3, Davis-Besse Unit 1, Diablo Canyon Units 1 and 2, Duane Arnold, Hope Creek, and
- 6 Kewaunee (Copinger et al. 2012). For those facilities, with the exception of Kewaunee, the
- 7 leakage was contained within the spent fuel pool leakage-collection system.
- 8 Table E-5 lists the maximum tritium contamination detected onsite and at offsite locations from
- 9 the spent fuel pool leakage events. The table shows that contamination had not migrated offsite
- 10 at the time the data were collected. None of the spent fuel pool leakage events listed in Table E-
- 11 5 are known to have resulted in contamination of drinking water.

**Table E-5**. Dose from Inadvertent Releases of Radioactive Liquids from Nuclear Power Plant Spent Fuel Pools

Site	Maximum Tritium Contamination (pCi/L) Detected Within the Site Boundary	Maximum Water Contamination (pCi/L) at Offsite Locations	Receptor and Pathways	Yearly Dose (mrem)
Hatch	(a)	None detected at offsite water sources; long-term monitoring in place	<del>Negligible</del> NA	<del>Negligible</del> NA
Indian Point <sup>(b)</sup>	200,000 for tritium (100 for nickel-63 50 for strontium-90)	Approximation made in dose calculations	MEI <sup>(bc)</sup>	0.0021 <sup>(d)</sup>
Salem	15,000,000 <sup>(ee)</sup>	None detected	NA	NA
Seabrook	750,000	Groundwater plume has not migrated offsite	<del>Negligible</del> NA	<del>Negligible</del> NA
Watts Bar	30,000	Groundwater plume has not migrated offsite	<del>Negligible</del> NA	<del>Negligible</del> NA

Source: NRC 2013

12

13

NA = Not applicable because water contamination was not detected at offsite locations.

<sup>(</sup>a) (a) Approximately 124,000 gallons of liquid containing 0.2 Ci of tritium and 0.373 Ci of mixed fission products were released to a swamp which is located in the owner-controlled area. No public dose is calculated for releases to owner-controlled area.

<sup>(</sup>b) Source: Entergy 20056

<sup>(</sup>bc) MEI = Maximally exposed individual: A hypothetical individual who, because of proximity, activities, or living habits, could potentially receive the maximum possible dose of radiation or of a hazardous chemical from a given event or process.

<sup>(</sup>ed) Total body dose was calculated based on the assumption that all onsite groundwater discharged directly to the Hudson River (Entergy 20056). The calculated dose represents 0.0021% of the NRC's radiation dose limit to individual members of the public, as defined in 10 CFR Part 20.

<sup>(</sup>e) Maximum tritium level in sample of groundwater near the seismic gap; extensive groundwater remediation program in place.

#### Appendix E

#### 1 NRC Groundwater Task Forces

- 2 In 2006, the NRC chartered an in-house Lessons Learned Task Force to conduct a systematic
- 3 lessons-learned review of unplanned, unmonitored releases of radioactive liquids into the
- 4 environment from nuclear plants, which included inadvertent releases from spent fuel pools as
- 5 well as other plant systems. The Lessons Learned Task Force reviewed industry experience,
- 6 associated public health impacts (if any) of the radioactive liquid releases into the environment,
- 7 the NRC regulatory framework, related NRC inspection and enforcement programs, industry
- 8 reporting requirements, past industry actions following significant inadvertent releases,
- 9 international perspectives (principally from the Canadian experiences with tritium releases), and
- 10 NRC communications with members of the public. In its final report (NRC 2006b), the Lessons
- 11 Learned Task Force made 26 recommendations that generally addressed enhanced regulations
- or regulatory guidance for unplanned, unmonitored releases; additional reviews in the areas of
- decommissioning funding and license renewal; and enhanced public communications.
- 14 The most significant conclusion of the Lessons Learned Task Force was with respect to public
- 15 health impacts. Although a number of industry events have caused radioactive liquid releases
- to the environment in an unplanned and unmonitored manner, based on the available data, the
- 17 task force did not find any instance where the radioactive liquid releases affected the health of
- 18 the public (NRC 2006b).
- 19 In 2010, following further inadvertent, abnormal releases of radionuclides to the environment
- 20 from nuclear power plant operations, the NRC established a second task force, referred to as
- 21 the NRC Groundwater Task Force. The job of the Groundwater Task Force was to reevaluate
- 22 the recommendations in the Lessons Learned Task Force final report; review NRC staff actions
- 23 to address the issue of leaks from buried piping at nuclear power plants; and review the actions
- 24 taken in response to more recent releases of tritium from systems other than those associated
- with spent fuel pools into groundwater at nuclear facilities. The scope of the Groundwater Task
- 26 Force work included industry experience; health impacts; the regulatory framework; NRC
- 27 inspections and analyses; enforcement and reporting aspects; industry actions; international
- 28 perspectives; and communications with external stakeholders. After completing its review, the
- 29 Groundwater Task Force determined that the NRC is accomplishing its stated mission of
- 30 protecting public health, safety, and the environment through its response to groundwater leaks
- and spills. The Groundwater Task Force concluded that within the current regulatory structure,
- 32 NRC is correctly applying requirements and properly characterizing the relevant issues (NRC
- 33 2010c).

34

#### E.4 References

- 35 10 CFR Part 20. Code of Federal Regulations, Title 10, Energy, Part 20, "Standards for
- 36 Protection Against Radiation." Washington, D.C.

Appendix E

- 1 10 CFR Part 50. Code of Federal Regulations, Title 10, Energy, Part 50, "Domestic Licensing of
- 2 Production and Utilization Facilities." Washington, D.C.
- 3 10 CFR Part 100. Code of Federal Regulations, Title 10, Energy, Part 100, "Reactor Site
- 4 Criteria." Washington, D.C.
- 5 76 FR 35512. June 17, 2011. "Decommissioning Planning," Federal Register, U.S. Nuclear
- 6 Regulatory Commission, Washington, D.C.
- 7 ANSI/ANS (American National Standards Institute/American Nuclear Society). 2010. Draft
- 8 Evaluation of Subsurface Radionuclide Transport at Commercial Nuclear Power Plants.
- 9 ANSI/ANS-2.17-2010, La Grange Park, Illinois. Accession No. ML101310455.
- 10 Copinger, D.A., C.B. Oland, and D.J. Naus. 2012. Summary of Aging Effects and Their
- 11 Management in Reactor Spent Fuel Pools, Refueling Cavities, Tori, and Safety-Related
- 12 Concrete Structures. NUREG/CR-7111, Oak Ridge National Laboratory, Oak Ridge,
- 13 Tennessee. Accession No. ML12047A184.
- 14 DOE (U.S. Department of Energy). 2003. National Report Joint Convention on the Safety of
- 15 Spent Fuel Management and on the Safety of Radioactive Waste Management.
- 16 DOE/EM–0654, Washington, D.C. Available at
- 17 http://energy.gov/sites/prod/files/1st%20US%20JC%20report.pdf.

18

- 19 Entergy Nuclear Operations, Inc. (Entergy). 2006. 2005 Annual Radioactive Effluent Release
- 20 Report. Buchanan, NY. Accession No. ML061240373.
- 21 Entergy Nuclear Operations, Inc. (Entergy). 2012. Joint Motion for Approval of Settlement
- 22 Agreement and Dismissal of Consolidated Contention Riverkeeper EC-3 and Clearwater EC-1
- 23 (Spent Fuel Pool Leaks). Washington, D.C. Accession No. ML12286A178.
- 24 EPA (U.S. Environmental Protection Agency). 1991. Final Guidance on Emergency Authority
- 25 Under Section 1431 of the Safe Drinking Water Act. WSG 68, Washington, D.C. Available at
- 26 <a href="http://www.epa.gov/safewater/wsg/wsg">http://www.epa.gov/safewater/wsg/wsg</a> 68.pdf.
- 27 EPRI (Electric Power Research Institute). 2008. Groundwater Protection Guidelines for
- 28 Nuclear Power Plants. 1016099, Palo Alto, California. Accession No. ML091170595.
- 29 EPRI (Electric Power Research Institute). 2011. Groundwater and Soil Remediation Guidelines
- 30 for Nuclear Power Plants. 1023464, Palo Alto, California.

- 1 Ferry, L., R. Ferry, W. Isherwood, R. Woodward, T. Carlsen, Z. Demir, R. Qadir, and M. Dresen.
- 2 1999. Final Site-Wide Feasibility Study for Lawrence Livermore National Laboratory Site 300.
- 3 UCRL-AR-132609, Lawrence Livermore National Laboratory, Livermore, California.
- 4 GE (General Electric Company). 2004. Morris Operation Consolidated Safety Analysis Report.
- 5 NEDO-21326D11, Morris, Illinois. Accession No. ML080220416.
- 6 Geniesse, D.J. and G.E. Stegen. 2009. 2009 Evaluation of Tritium Removal and Mitigation
- 7 Technologies for Wastewater Treatment. DOE/RL-2009-18, Richland, Washington.
- 8 IAEA (International Atomic Energy Agency). 1999. Technical Options for the Remediation of
- 9 Contaminated Groundwater. IAEA-TECDOC-1088, Vienna, Austria.
- 10 Johnson, A., Jr. 1977. Behavior of Spent Nuclear Fuel in Water Pool Storage. BNWL-2256,
- 11 Battelle–Pacific Northwest Laboratories, Richland, Washington.
- 12 NEI (Nuclear Energy Institute). 2007. Industry Ground Water Protection Initiative—Final
- 13 Guidance Document. NEI 07-07, Washington, D.C. Accession No. ML072600295.
- 14 NRC (U.S. Nuclear Regulatory Commission). 1991a. Offsite Dose Calculation Manual
- 15 Guidance: Standard Radiological Effluent Controls for Pressurized Water Reactors. Generic
- Letter 89–01, Supplement No. 1, NUREG–1301, Washington, D.C. Accession No.
- 17 ML091050061.
- 18 NRC (U.S. Nuclear Regulatory Commission). 1991b. Offsite Dose Calculation Manual
- 19 Guidance: Standard Radiological Effluent Controls for Boiling Water Reactors. Generic
- 20 Letter 89–01, Supplement No. 1, NUREG-1302, Washington, D.C. Accession
- 21 No. ML031290469.
- 22 NRC (U.S. Nuclear Regulatory Commission). 1997a. Operating Experience Feedback Report:
- 23 Assessment of Spent Fuel Cooling. NUREG-1275, Volume 12, Washington, D.C. Accession
- 24 No. ML010670175.
- 25 NRC (U.S. Nuclear Regulatory Commission). 1997b. Generic Environmental Impact Statement
- 26 in Support of Rulemaking on Radiological Criteria for License Termination of NRC-Licensed
- 27 Nuclear Facilities. NUREG-1496, Washington, D.C. Accession Nos. ML042310492,
- 28 ML042320379, and ML042330385.
- 29 NRC (U.S. Nuclear Regulatory Commission). 2002. Generic Environmental Impact Statement
- 30 on Decommissioning of Nuclear Facilities. NUREG-0586, Supplement 1, Nuclear Regulatory
- 31 Commission, Washington, D.C. Accession Nos. ML023500395, ML023500310, and
- 32 ML023500322.

- 1 NRC (U.S. Nuclear Regulatory Commission). 2004. Spent Fuel Pool Leakage to Onsite
- 2 Groundwater. Information Notice 2004–05. Washington, D.C. Accession No. ML040580454.
- 3 NRC (U.S. Nuclear Regulatory Commission). 2006a. Indian Point Nuclear Generating Unit 2 -
- 4 NRC Special Inspection Report No. 05000247/2005011. Washington D.C. Accession
- 5 No. ML060750842.
- 6 NRC (U.S. Nuclear Regulatory Commission). 2006b. Liquid Radioactive Release Lessons
- 7 Learned Task Force Final Report. Washington, D.C. Accession No. ML062650312.
- 8 NRC (U.S. Nuclear Regulatory Commission). 2008. Minimization of Contamination and
- 9 Radioactive Waste Generation: Life-Cycle Planning. Regulatory Guide 4.21, Washington, D.C.
- 10 Accession No. ML080500187.
- 11 NRC (U.S. Nuclear Regulatory Commission). 2009. Measuring, Evaluating, and Reporting
- 12 Radioactive Material in Liquid and Gaseous Effluents and Solid Waste. Regulatory Guide 1.21,
- 13 Revision 2, Washington, D.C. Accession No. ML091170109.
- 14 NRC (U.S. Nuclear Regulatory Commission). 2010a. Generic Aging Lessons Learned (GALL)
- 15 Report. NUREG-1801, Revision 2, Washington, D.C. Accession No. ML103490041.
- 16 NRC (U.S. Nuclear Regulatory Commission). 2010b. Radioactive Effluents from Nuclear
- 17 Power Plants, Annual Report 2008. Washington, D.C. Accession No. ML103620452.
- 18 NRC (U.S. Nuclear Regulatory Commission). 2010c. Groundwater Task Force Final Report.
- 19 Washington, D.C. Accession No. ML101740509.
- 20 NRC (U.S. Nuclear Regulatory Commission). 2010d. Response to Questions Concerning
- 21 Spent Fuel Pool Leakage at the San Onofre Nuclear Generating Station, Unit 1. Arlington,
- 22 Texas. Accession No. ML101400386.
- 23 NRC (U.S. Nuclear Regulatory Commission). 2011a. Memorandum from R.L. Conaster to
- 24 U.S. Shoop dated April 1, 2011, regarding "Summary of Results from Completion of NRC's
- 25 Temporary Instruction on Groundwater Protection, TI–2515/173, "Industry Groundwater
- 26 Protection Initiative." Washington, D.C. Accession No. ML11088A047.
- 27 NRC (U.S. Nuclear Regulatory Commission). 2011b. Senior Management Review of Overall
- 28 Regulatory Approach to Groundwater Protection. Washington, D.C. SECY-11-0019,
- 29 Washington, D.C. Accession No. ML12338A692.
- 30 NRC (U.S. Nuclear Regulatory Commission), 2012a. "Map of Power Reactors Sites."
- 31 Washington, D.C. Available at <a href="http://www.nrc.gov/reactors/operating/map-power-reactors.html">http://www.nrc.gov/reactors/operating/map-power-reactors.html</a>.

- 1 NRC (U.S. Nuclear Regulatory Commission). 2012b. *Decommissioning Planning During*
- 2 Operations. Regulatory Guide 4.22, Washington, D.C. Accession No. ML12158A361.
- 3 NRC (U.S. Nuclear Regulatory Commission). 2013. Generic Environmental Impact Statement
- 4 for License Renewal of Nuclear Plants. NUREG-1437, Volume 1, Revision 1,
- 5 Washington, D.C. Accession No. ML13107A023.
- 6 SCE (Southern California Edison Company). 1995. SONGS Unit 1 Spent Fuel Pool Liner Plate
- 7 Evaluation. San Clemente, California. Accession No. 9503200118.

# Appendix F Spent Fuel Pool Fires

#### Appendix F

#### **Spent Fuel Pool Fires**

- 1 This appendix examines the environmental impacts of a spent fuel pool fire during the short-
- 2 term storage timeframe. The environmental impacts of spent fuel pool fires described in this
- 3 appendix support the U.S. Nuclear Regulatory Commission's (NRC's) generic determination of
- 4 the environmental impacts of spent fuel pool fires and their risk, as described in Section 4.18.2.1
- of this draft Waste Confidence Generic Environmental Impact Statement (draft GEIS).<sup>2</sup> The
- 6 NRC has conducted extensive evaluations of the risk and impacts of spent fuel pool fires. While
- 7 initial studies were concerned with spent fuel pool fire risk during the operating life of a reactor,
- 8 a risk study completed in 2001 examined the risk of a spent fuel pool fire during the reactor
- 9 decommissioning period (NRC 2001). The analysis in this appendix shows that the probability-
- weighted impacts, or risk, from a spent fuel pool fire for the short-term storage timeframe are
- 11 SMALL because, while the consequences from a spent fuel pool fire could be significant and
- destabilizing, the probability of such an event is extremely remote. The NRC's probability-
- weighted impact analysis is presented in the following sections.

#### 14 F.1 Introduction

- 15 The probability of spent fuel pool accidents is the sum of initiating event frequencies that can
- 16 lead to a spent fuel pool fire, and represents the NRC's best forward-looking judgment
- 17 concerning spent fuel pool fire risk during the short-term storage timeframe. The potential
- 18 consequences are considered in light of these probabilities and expressed in several different
- 19 measures of impacts (e.g., collective radioactive dose to the public and economic
- 20 consequences).
- 21 As detailed in the following sections, the impacts from a spent fuel pool fire are expressed in
- 22 terms of both the consequence that would occur if the accident occurred and as a probability-
- 23 weighted consequence. The probability-weighted consequence, also known as risk, is a

<sup>&</sup>lt;sup>1</sup> As discussed in Section 1.8, the NRC assumes that all spent nuclear fuel (spent fuel) is removed from the pools and placed in dry-cask storage by the end of the short-term storage timeframe. This appendix, therefore, does not analyze the impacts of a spent fuel pool fire after the short-term storage timeframe because a spent fuel pool will not be used to store spent fuel after that time.

<sup>&</sup>lt;sup>2</sup> Historically, the NRC has devoted considerable attention to the topic of this appendix, reflected in the detailed analyses and studies discussed in the appendix. In light of the historic interest of the public in this issue, as evidenced by comments in NRC's Waste Confidence rulemaking, as well as related litigation, this appendix provides a more detailed discussion of referenced materials and studies that underlie the analyses of spent fuel pool fires in the body of this draft GEIS.

#### Appendix F

- 1 quantitative measure of the severity of the accident that accounts for the likelihood of its
- 2 occurrence. The probability-weighted consequence is computed by multiplying a consequence,
- 3 such as cumulative dose, cost to the local economy, or area of land contamination, by the
- 4 probability of the accident's occurrence. In the following analyses, the NRC first provides a
- 5 discussion of the consequences of a spent fuel pool fire. The NRC then determines the risk of a
- 6 spent fuel pool fire by looking at the probability of this type of event during the short-term
- 7 storage timeframe and multiplying the probability by the consequences. The probability-
- 8 weighted consequences provide the expected environmental impacts of the continued storage
- 9 of spent fuel during the short-term storage timeframe.
- 10 A significant portion of the NRC's analysis for spent fuel pool fires during the short-term storage
- 11 timeframe is derived from NUREG-1738, "Technical Study of Spent Nuclear Fuel Pool Accident
- 12 Risk at Decommissioning Nuclear Power Plants" (NRC 2001). This study represents the NRC's
- current judgment as to the expected impacts from a spent fuel pool fire during the short-term
- 14 storage timeframe.

#### F.2 Environmental Impacts of Spent Fuel Pool Fires

- 16 In the event of an accident that leads to a loss of water in a spent fuel pool (via rapid drainage
- or extended boiling), without successful efforts to replenish the lost water, spent fuel
- 18 temperatures could increase significantly. If cooling of the spent fuel were not reestablished,
- the fuel could heat up to temperatures on the order of 1,000°C (1,832°F). At this temperature,
- the spent fuel's zirconium cladding would begin to react with steam or air in a highly exothermic
- 21 chemical reaction called a runaway zirconium oxidation reaction or autocatalytic ignition. This
- 22 accident scenario is often referred to as a "spent fuel pool zirconium fire." Radioactive aerosols
- 23 and vapors released from the damaged spent fuel could be carried throughout the spent fuel
- 24 pool building and into the surrounding environment. This release could lead to exposures of the
- 25 surrounding population and contamination of property (e.g., land or structures) in the vicinity of
- 26 the site.

- 27 Under certain conditions, the high temperature runaway zirconium oxidation reaction occurring
- in one part of the pool could also spread to other spent fuel in the pool. The proximity of fuel
- 29 assemblies to one another, combined with the effects of radioactive heat transfer when these
- 30 assemblies are at very high temperatures, could allow the runaway oxidation reaction to spread
- 31 from spent fuel with high decay heat to spent fuel with lower decay heat that would otherwise
- 32 not have begun burning.
- 33 A spent fuel pool accident could develop into a spent fuel pool fire in a number of ways. As the
- 34 NRC first determined in 1975, spent fuel pool accidents can arise from either the loss of spent
- 35 fuel pool cooling, drainage of the spent fuel pool, or the dropping of heavy items into the spent
- 36 fuel pool (NRC 1975). Since that time, the NRC has refined its analysis and has looked at
- 37 various ways that these events could occur. For example, in 1989 the NRC conducted a study

Appendix F

- 1 that assessed various accident sequences including spent fuel pool failure due to wind-driven
- 2 missiles, aircraft crashes, heavy-load drop, seal failure, inadvertent draining, loss-of-cooling,
- 3 and seismic events (NRC 1989).
- 4 The NRC has also assessed the probability that these various events could occur. For
- 5 example, in its earliest study, the NRC determined that the probability of the drainage of the
- 6 spent fuel pool was much less than a loss-of-cooling event for the reactor because accidental
- 7 drainage of the spent fuel pool requires multiple simultaneous failures (NRC 1975). Further, in
- 8 1989 the NRC quantified the probabilities of various accident initiating events and assessed the
- 9 health and economic consequences of a spent fuel pool accident (NRC 1989).
- 10 Finally, as discussed in more detail below, the NRC confirmed that the overall risks associated
- 11 with these types of accidents remain low because the spent fuel pool loss-of-cooling event
- 12 probability is low (NRC 2001). As discussed in more detail below, since the NRC completed
- this study in 2001, the NRC has continued to implement regulations and orders that further
- 14 reduce the likelihood of a spent fuel pool fire. These additional reductions in the likelihood of a
- 15 spent fuel pool fire mean that the risks are lower now than those NRC reported in its 2001
- study. Further, no new information has emerged that would cause the NRC to question the
- 17 results of this study.

#### F.2.1 Consequences of a Spent Fuel Pool Fire

- 19 The release of radionuclides into the environment resulting from a spent fuel pool fire can lead
- to severe consequences, both in terms of direct human health impacts (e.g., early fatalities or
- 21 latent cancer fatalities) and economic damages arising from the actions taken to avoid human
- 22 exposures (e.g., evacuation and relocation costs, costs for cleanup of contaminated land, and
- the loss of economic value associated with land that cannot be used following a severe
- 24 accident). These consequences do not consider the probability that an accident will occur.
- 25 Possible initiating events and the probability that these events could occur are discussed in
- 26 Section F.2.2. The following discussion and Table F-1 examine the consequences of a spent
- 27 fuel pool fire.
- 28 In NUREG-1738 and Table F-1, source terms for high ruthenium (Ru) and low Ru are
- 29 expressed as ranges. For example, the total collective dose for the high Ru source term ranges
- from  $1.34 \times 10^5$  to  $2.37 \times 10^5$  person-Sv.<sup>3</sup>. The ranges in Table F-1 are mean values of
- 31 consequences of a spent fuel pool fire in which the NRC assumed a late evacuation of

32

<sup>&</sup>lt;sup>3</sup> A person-sievert (person-Sv) is a unit of collective dose. Collective dose is the sum of individual radiation doses received by a population. The incidence of health effects will vary from no observable health effects in large numbers of exposed individuals that receive low doses to observable health effects in small numbers of exposed individuals that receive large doses. Population health effects from spent fuel fires, including early fatalities and latent cancer fatalities, are summarized in Table F-1.

#### Appendix F

- 1 95 percent of the population inside the 16-km (10-mi) emergency planning zone around Surry
- 2 Power Station (Surry). The late evacuation assumption means that evacuation is started, but
- 3 not completed before the release begins. The low value corresponds to a fire that occurs
- 4 10 years after shutdown, at which time radioactive decay has reduced the amount of radioactive
- 5 material that could be released. The high value corresponds to a fire that occurs within 30 days
- 6 after shutdown.

Table F-1. Spent Fuel Pool Accident Probability and Consequences(a)

		Individual R	isk per Event	_			Total
	Accident Frequency (per year) <sup>(b)</sup>	Early Fatality (1 mi) <sup>(bc)</sup>	Latent Fatality (10 mi) <sup>(bc)</sup>	Total person-Sv per Event	Collective Early Fatality per Event (10 mi) <sup>(bc)</sup>	Latent Fatality <sup>(cd)</sup> (0–500 mi)	Onsite and Offsite Economic (million \$ per event)
NUREG-1738 (high Ru)	$5.8 \times 10^{-7\text{(de)}}$ to $2.4 \times 10^{-6\text{(ef)}}$	$4.68 \times 10^{-3}$ to $4.43 \times 10^{-2}$	$6.39 \times 10^{-2}$ to $8.49 \times 10^{-2}$	$1.34 \times 10^5$ to $2.37 \times 10^5$ $(50 \text{ mi})^{(bc)}$	<1 (0.360) to 191	-	-
NUREG-1738 (low Ru)	$5.8 \times 10^{-7(\text{de})}$ to $2.4 \times 10^{-6(\text{ef})}$	$1.63 \times 10^{-3}$ to $1.27 \times 10^{-2}$	$1.29 \times 10^{-2}$ to $1.88 \times 10^{-2}$	$4.72 \times 10^4$ to $5.58 \times 10^4$ $(50 \text{ mi})^{(bc)}$	<1 to 2	20,000– 27,000	-
NUREG-1353	$2.0 \times 10^{-6}$	-	-	$2.6 \times 10^5$ (50 mi) <sup>(gf)</sup>	-		55,700 <sup>(g,hh,i)</sup>
NUREG/ BR-0184	-	-	-	2.6 × 10 <sup>5</sup> (50 mi) <sup>(ij)</sup>	-		57,800 <sup>(h,kg,j)</sup>

- (a) All values are approximate.
- (b) A value of 5.8 x 10<sup>-7</sup> is scientific notation for a value that can also be expressed as 0.00000058. This value means that the probability of the accident occurring in any year is one chance in 1,700,000 (or one chance in 1/0.00000058).
- (c) Consequence values were obtained from NUREG-1738 (NRC 2001, Tables 2 and 3 of Appendix 4B). [Note: Similar values appear in NUREG-1738 (NRC 2001, Tables 3.7-1 and 3.7-2), but were incorrectly reporting values from Appendix 4B.]
- (ed) Consequence values were obtained from NUREG-1738 (NRC 2001, Appendix 4) -and reflect a range of results from the seven cases evaluated.
- (de) Electric Power Research Institute data from NUREG-1738 (NRC 2001).
- (ef) Lawrence Livermore National Laboratory data in NUREG-1738 (NRC 2001).
- (fg) Case 2 values were obtained from NUREG-1353 (NRC 1989, Table 4.8.3). Case 2 assumed the entire spent fuel pool inventory was released.
- (gh) Values adjusted to 2010 dollars using the Consumer Price Index Inflation Calculator.
- (hi) Values were obtained from NUREG-1353 (30,200 Million \$ in 1988 dollars; excludes replacement power costs) (NRC 1989, Tables 5.1.1 and 5.1.2).
- (ii) Values were obtained from NUREG/BR-0184 (NRC 1997, Table C.101).
- (kj) Values were obtained from NUREG/BR-0184 (26,400 Million \$ in 1983 dollars; excludes replacement power costs) (NRC 1997, Table C.95 and C.101).
- 8 As discussed below, the assumptions described above are conservative assumptions of the
- 9 consequences of the spent fuel pool fire. These conservative assumptions further reduce the
- 10 likelihood that the actual consequences would be as high as indicated in Table F-1. For
- 11 example, the low Ru results from the 2001 study more realistically represent the anticipated
- 12 consequences of even a high-volatility Ru spent fuel pool fire sequence. The 95 percent

Appendix F

- 1 evacuation estimate is less than the NRC's best estimate of actual evacuation of 99.5 percent,
- 2 of the populace from the 16-km (10-mi) emergency planning zone, which was used by the NRC
- 3 in its "2012 NRC State-of-the-Art Reactor Consequence Analyses Report for Surry" (NRC 1990,
- 4 2012). However, in
- 5 NUREG-1738 the NRC used a value of 95 percent in sensitivity studies to address concerns
- 6 that the fraction of the public that does not evacuate could be higher. "Late evacuation" is a
- 7 reasonable assumption for decay times of less than about 2 years, for which the time-to-release
- 8 could be less than 10 hours. However, the time-to-release (following the initiating event) will be
- 9 longer than 10 hours after the spent fuel has cooled at least 2 years, and early evacuation, in
- which evacuation is completed before the release begins, would be increasingly more likely as
- the decay time increases. Early evacuation results in lower public doses because more people
- will evacuate before release occurs. Finally, the main contributors to the likelihood of
- uncovering the spent fuel are seismic events and cask drop. These events are no more or less
- 14 likely to occur in any particular time interval during continued storage. Therefore, the probability
- of these initiating events occurring within the first 30 days after shutdown, is an order of
- 16 magnitude less, as compared to the per year probability during the 60-year short-term storage
- 17 timeframe.
- 18 The low Ru and high Ru values shown in Table F-1 refer to two different source terms used in
- 19 NUREG-1738. The low Ru source term is based on release fractions for chemical element
- 20 groups that are discussed in NUREG-1465, "Accident Source Terms for Light-Water Nuclear
- 21 Power Plants" (NRC 1995). In NUREG-1738, NRC considered whether the Ru group and fuel
- 22 fines component of the NUREG-1465 release fractions were too low. The fuel fines component
- 23 of the source term, comprised of small particles of spent fuel, is represented by the element
- 24 groups for cerium and lanthanum. In NUREG-1738, the NRC also analyzed a high Ru source
- 25 term. The high Ru source term uses the same NUREG-1465 release fractions for all chemical
- 26 element groups except those for Ru, lanthanum, and cerium. The higher release fraction for Ru
- 27 in the high Ru source term is the same fraction as those used for volatile fission products like
- 28 isotopes of iodine and cesium. As stated in NUREG-1738, the higher release fractions for
- 29 lanthanum and cerium in the high Ru source term are based on a 1995 study of the Chernobyl
- 30 accident.
- 31 As described in NUREG-1738, Ru in a steam environment has a very low vapor pressure that
- 32 tends to limit its release (NRC 2001). For spent fuel pool accidents involving rapid drain-down
- of the pool, and thus primarily an air environment during fuel heat up, the volatility of Ru might
- be much higher. Recent modeling suggests that Ru release in an air environment would in fact
- 35 be much higher than in a steam environment, but still several orders of magnitude below the
- 36 release fractions used for the high Ru release in the 2001 study (Gauntt 2010). For this reason,
- 37 the low Ru results from the 2001 study are more representative of the anticipated
- 38 consequences of even a high-volatility Ru spent fuel pool fire sequence.

#### Appendix F

- 1 The NRC assesses the consequences of a spent fuel pool fire and other severe accidents in
- 2 terms of health impacts and economic damages. The health impacts from spent fuel pool fires
- 3 are measured through both individual impacts at select locations, and overall population
- 4 consequences. Health impacts include the early fatality risk to an individual within 1.6 km (1 mi)
- of the plant and the latent fatality risk to an individual within 16 km (10 mi) of the plant. These
- 6 health impacts represent possible exposures and consequences to the population near a
- 7 nuclear facility. Early fatalities are the number of fatalities expected to occur within a few weeks
- 8 or months of the accident for the individuals exposed to large doses of radiation. Latent
- 9 fatalities are the number of fatalities that occur over the lifetime of the exposed individuals.4
- 10 Other health impacts that the NRC considers include collective dose to the public within 80 km
- 11 (50 mi) of the plant, and the collective latent fatalities within 800 km (500 mi) of the plant (NRC
- 12 2001). The collective dose is the dose received by the total population living within a specific
- distance from the facility, including return dose and the dose to workers during decontamination
- of contaminated land; this value depends upon the site-specific population within a specific
- 15 distance of the plant. In Table F-1, health effects taken from NUREG-1738 are based on a
- 16 postulated spent fuel pool fire at Surry. A similar case reported in NUREG-1353 and
- 17 NUREG/BR-0184 involved 3.5 cores of spent fuel from the R.E. Ginna nuclear power plant and
- a 80-km (50-mi) average population density of 330 people/km² (860 people/mi²), (based on the
- 19 population around the Zion nuclear power plant in Illinois) (NRC 1989, 1997). In general, health
- 20 impacts could be higher than the values reported in these studies if the amount of spent fuel
- 21 involved in a fire (and, thus, the amount of radioactive material that could be released) was
- higher than assumed in these studies or the total population and population density were higher.
- Health impacts can also be affected by protective action guidelines, or the radiation dose levels
- 24 above which emergency response officials will recommend protective actions like evacuation or
- sheltering. Higher protective action guidelines could increase public doses by allowing people
- to remain in affected locations longer. Different types of radioactive material can also change
- to remain in affected locations longer. Different types of radioactive material carraiso change
- 27 health impacts. For example, early fatalities would likely be caused by short-lived radioactive
- 28 material that is present in operating reactors. Once spent fuel has been removed from a reactor
- and stored in the spent fuel pool, short-lived radioactive material will decay to such low levels
- 30 that accidents would result in fewer early fatalities in the surrounding population.
- 31 The NRC also analyzes consequences in terms of the economic consequences arising from the
- 32 actions taken to avoid human exposure. The economic consequences identified in Table F-1
- 33 take into account various costs, including offsite and onsite property damage resulting from the
- 34 release of radioactive material and the resulting land contamination. Offsite property damage

<sup>&</sup>lt;sup>4</sup> As discussed in the NUREG–1738, the use of the Surry site means that the accident consequences could be greater at higher population sites, but the quantitative health objectives used in NUREG–1738 for comparisons to the Commission's Safety Goals represent the risk to the average individual within 1.6 km (1 mi) and 16 km (10 mi) of the plant. That risk should be relatively insensitive to the site-specific population around a plant (NRC 2001).

Appendix F

- 1 includes evacuation costs, relocation costs for displaced persons, property decontamination
- 2 costs, loss of use of contaminated property through interdiction, crop, and milk losses. The
- 3 onsite property damage costs include onsite cleanup and decontamination, repair of the spent
- 4 fuel pool, and removal of fuel. The total onsite and offsite economic damage values were
- 5 estimated to be between 55.7 and 57.8 billion dollars per event (NRC 1989, 1997), when
- 6 adjusted to 2010 dollars. As with health impacts, the economic impacts would vary for different
- 7 facilities. For example, higher total population or population density could result in higher
- 8 relocation costs, and land use (e.g., whether land is used as farmland or not) could also
- 9 impact decontamination and condemnation costs.
- 10 Although discussed in more detail in the next section, Table F-1 also includes probability and
- 11 consequence values for a spent fuel pool fire (NRC 1989, 1997, 2001). As shown in Table F-1,
- 12 the zirconium cladding fire probability in the 1989 regulatory analysis was calculated as
- 13  $2 \times 10^{-6}$ /yr, which is almost identical to the 2.4  $\times$  10<sup>-6</sup>/yr probability from the 2001 study (NRC
- 14 2001) that the NRC is using for this appendix.

#### 15 F.2.2 Probability-Weighted Consequences of a Spent Fuel Pool Fire

- As discussed in Section 4.18.2.1, with respect to severe (or, beyond-design-basis) accidents,
- 17 the consequences of a severe accident, should one occur, would be significant and
- destabilizing. The impact determinations for these accidents, however, are made with
- 19 consideration of the low probability of these events. The environmental impact determination
- 20 with respect to severe accidents, therefore, is based on the risk, which the NRC defines as the
- 21 product of the probability and the consequences of an accident. This means that a high-
- 22 consequence, low-probability event, like a severe accident, could still result in a small impact
- 23 determination, if the risk is sufficiently low.
- The NRC has considered a number of initiating events that could lead to a spent fuel pool fire.
- 25 These events include loss of offsite power, internal fires, loss of pool cooling, loss-of-coolant
- 26 inventory, seismic event, cask drop, aircraft crash, and a tornado missile (NRC 2001). These
- 27 initiating events are discussed in more detail below and, as supplemented by the overall
- 28 discussion of accidents in Section 4.18 of this draft GEIS, provide the range of credible initiating
- 29 events for spent fuel pool fires.
- The main contributors to the frequency of loss-of-coolant in the pool and exposure of the spent
- 31 fuel to air are seismic events and cask drop (NRC 2001). As shown in Table F-1, for the
- 32 credible initiating events considered, the NRC has determined that the frequency of fuel being
- 33 uncovered could be between  $5.8 \times 10^{-7}$  and  $2.4 \times 10^{-6}$  per year depending upon the seismic
- hazard assessment (NRC 2001). Seismic risk, in general, is discussed in more detail in
- 35 Section 4.18.

#### Appendix F

- 1 The source term used in this draft GEIS is derived from the source term used in NUREG-1738.
- 2 It includes both the final core off-load and the previous 10 refueling outage off-loads (NRC
- 3 2001). The NRC estimated this to be roughly 3.5 core loads in the spent fuel pool, based on an
- 4 adjusted inventory for the Millstone 1 nuclear power plant that accounted for larger reactors and
- 5 the fact that NUREG-1738 was limited to spent fuel pool accidents during decommissioning
- 6 (NRC 2001). In addition, the NRC considered a range of times in which the event could occur
- 7 after shutdown, including 30 days, 90 days, 2 years, 5 years, and 10 years after final shutdown
- 8 (NRC 2001).

17

- 9 As shown in Table F-1, the most severe spent fuel pool fire consequences would occur within
- 10 30 days after a final reactor shutdown in conjunction with a late or delayed evacuation of the
- 11 affected area. The late evacuation impacts results in more severe consequences than those for
- 12 an early evacuation because a late evacuation means that even fewer people will have
- 13 evacuated when the release of radioactive material begins. Further, the values shown in
- 14 Table F-1 are conditional consequences, based on an assumption that a severe accident occurs
- without consideration of the remote probability of an accident. Probability-weighted
- 16 consequences are shown in Table F-2 and discussed in Section F.2.2.

**Table F-2**. Comparison of Frequency-Weighted Consequences from Reactor Accidents and Spent Fuel Pool Fires

	Individ	ual Risk		ion Risk		
Accident Type	Early Fatalities (within 1 mi) (Ryr <sup>-1</sup> )	Latent Fatalities (within 10 mi) (Ryr <sup>-1</sup> )	Collective Dose (person-Sv Ryr <sup>-1</sup> )	Early Fatalities (Ryr <sup>-1</sup> )	Latent Fatalities (Ryr <sup>-1</sup> )	Economic Damage (\$ Ryr <sup>-1</sup> ) <sup>(a)</sup>
Severe Reactor Accident <sup>(b)</sup>	1.5 × 10 <sup>-8</sup>	1.5 × 10 <sup>-9</sup>	0.06	$2.0 \times 10^{-6}$	5.2 × 10 <sup>-3</sup>	1.1 × 10 <sup>5(c)</sup>
Spent Fuel Pool Fire <sup>(d)</sup>	$3.3 \times 10^{-9}$ to $2.5 \times 10^{-8}$	$2.6 \times 10^{-8}$ to $3.8 \times 10^{-8}$	0.09 to 0.11	$1.6 \times 10^{-7}$ to $4.4 \times 10^{-6}$	$4.4 \times 10^{-3}$ to $4.9 \times 10^{-3(e)}$	$1.0 \times 10^{5(f)}$ to $1.1 \times 10^{5(g)}$

- (a) Values adjusted to 2010 dollars using the Consumer Price Index Inflation Calculator.
- (b) From NUREG-1150 for Surry Power Station (NRC 1990), except for economic damage (see Note (c)).
- (c) From NUREG-1437, Supplement 6, Surry Power Station Units 1 and 2 (NRC 2002), without public exposure costs.
- (d) From NUREG–1738 (NRC 2001, Figures 3.7-3, 3.7-4, 3.7-7, and 3.7-8), except population latent fatality and economic damage risks.
- (e) From NUREG-1738, (NRC 2001, Tables A4-7 through A4-9), which reflect a range of the 3 Surry cases evaluated, for distances up to 160 km (100 mi), and between 30 days and 1 year decay time prior to the accident. Event frequency is 2 × 10<sup>-6</sup> Ryr<sup>-1</sup> (NRC 2001).
- (f) NUREG/BR-0184 (NRC 1997, Tables C.95 and C.101), without replacement power costs.
- (g) From NUREG-1353 (NRC 1989, Tables 4.8.3, 5.1.1, and 5.1.2), without replacement power costs.

Appendix F

- 1 As the fuel continues to age after reactor shutdown, it will become less hazardous due to
- 2 radioactive decay and the reduction of the heat generated by the spent fuel. Thus, both the
- 3 consequences and risk predicted by the analysis will continue to decrease in comparison to the
- 4 values in Table F-1 through the short-term storage timeframe because the fuel would have been
- 5 cooling in the spent fuel pool for a longer period of time and would have a smaller source term
- 6 (less radionuclide inventory) due to decay.
- 7 In NUREG-1738, the NRC determined that the probability-weighted consequences of a spent
- fuel pool accident, including a spent fuel pool fire, could be comparable to the probability-8
- 9 weighted consequences of a severe reactor accident (NRC 2001).5 Therefore, the NRC has
- 10 decided to include a comparison of the frequency-weighted consequences of a severe reactor
- 11 accident to the frequency-weighted consequences of a spent fuel pool fire to provide a more
- 12 complete picture of the overall risks of a spent fuel pool fire. As discussed above, the
- 13 frequency-weighted consequences, or the risk, of a spent fuel pool fire represent the NRC's
- 14 determination of the environmental impacts of this event.
- 15 Table F-2 provides the probability-weighted consequences (risk) resulting from a spent fuel pool
- 16 fire. This table demonstrates that the probability-weighted consequences of a spent fuel pool
- 17 fire are comparable to those for severe reactor accidents.
- 18 With the exception of the economic damage risk figures for spent fuel pool fire, all of the risk
- 19 values in Table F-2 are for Surry. Economic damage risk figures for spent fuel pool fires are not
- available for Surry; thus, this draft GEIS uses available economic damage risk figures that are 20
- 21 as similar as possible. A similar case studied previously by NRC involved 3.5 cores of spent
- 22 fuel from the R.E. Ginna nuclear power plant and a 80-km (50-mi) average population density of
- 23 330 people/km<sup>2</sup> (860 people/mi<sup>2</sup>), which is based on the population around the Zion plant in
- 24 Illinois (NRC 1989). Given that the analysis in this draft GEIS is concerned with spent fuel pool
- 25 fires at nuclear power plants that have permanently ceased operations, the economic damage
- 26 risk figures for spent fuel pool fires presented in Table F-2 do not include replacement power
- 27 costs. The costs considered include those for onsite cleanup, repair and disposal of wastes, 28 and offsite economic damage (e.g., relocation of people and property decontamination).
- 29 The NRC is using the results for Surry because there are few stations for which quantitative risk
- 30 values are available for both an onsite reactor accident and a spent fuel pool fire. The NRC

<sup>&</sup>lt;sup>5</sup> The seismic risk analysis performed in NUREG-1738 was based on site-specific seismic hazard estimates for nuclear power plants in the central and eastern United States found in NUREG-1488, "Revised Livermore Seismic Hazard Estimates for 69 Nuclear Power Plant Sites East of the Rocky Mountains" (NRC 1994). As such, nuclear power plants in the western United States, such as Diablo Canyon, San Onofre, and Columbia, were not specifically considered in this study. Nothing in NUREG-1738, or the NRC's reliance on it here, undermines the NRC's determination that the impacts of a severe accident in a spent fuel pool will be comparable to severe reactor accidents for all facilities.

#### Appendix F

- believes that a comparison of severe reactor accidents and spent fuel pool fires for Surry is
   appropriate for this generic analysis because of the following:
  - Each of the two pressurized water reactor units at Surry generate approximately the same levels of thermal and electric power as the reference facility described elsewhere in this draft GEIS (838 MW(e) versus the reference value of 1,000 MW(e)), and the shared Surry spent fuel pool is licensed to store 1,044 spent fuel assemblies—the equivalent of about 4.6 full reactor cores, or about 520 MTU—which is approximately the pool capacity used elsewhere in this draft GEIS (520 MTU versus the reference value of 700 MTU). The NRC has determined that the differences between the Surry and the reference facility values are not significant for this impact analysis and, as noted above, the impacts can be scaled appropriately for any particular facility's surrounding population and source term characteristics.
  - The consequences of a severe reactor accident will change in direct proportion to the reactor's power level. Likewise, the consequences of a spent fuel pool fire will change in direct proportion to the amount of spent fuel stored in the pool. In the case of Surry, both the reactor power level and the spent fuel pool licensed capacity are both about the same proportion lower than the reference facility described in Chapter 2 of the GEIS. As a result, the ratio of severe reactor accident risk to spent fuel pool fire risk is likely to be similar for the reference reactor described in Chapter 2.
  - The risk values in Table F-2 include individual risks and population risks. The individual risk values for both severe reactor accidents and spent fuel pool fires are comparable to each other and both lower than the NRC's Quantitative Health Objectives contained in its Safety Goal Policy Statement (51 FR 30028) for both individual early fatality risk (5 × 10<sup>-7</sup> Ryr<sup>-1</sup>) and individual latent fatality risk (2 × 10<sup>-6</sup> Ryr<sup>-1</sup>) (NRC 2001). As stated above, the population risk values for the two accident types are comparable. The public exposure costs are not included in the severe reactor accident economic cost-risk figures because the spent fuel pool fire economic damage risk from the reports cited did not include public exposure costs.
  - This analysis shows that the probability-weighted consequences for a spent fuel pool fire, as analyzed in NUREG–1738, are comparable to the probability-weighted consequences for severe power reactor accidents analyzed in the 1996 and 2013 License Renewal GEIS (NRC 1996, 2013). Not only are spent fuel pool probability-weighted consequences comparable, but NUREG–1738 contains several built-in conservative assumptions. For example, NUREG–1738 assumed that the zirconium fuel cladding would start to burn and was nonrecoverable as soon as the water level in the spent fuel pool fell to within 0.9 m (3 ft) of the top of the fuel assemblies (NRC 2001). However, a 2008 Denial of Petition for Rulemaking (73 FR 46204) analysis shows that there would be significant time between the initiating event and the spent fuel assemblies

Appendix F

- 1 becoming partially or completely uncovered. Thus, more time would be available for operator
- 2 intervention, which would lower the probability of a drain-down event leading to a spent fuel
- 3 pool fire.
- 4 In addition, NUREG-1738 concluded that it would take more than 4 days for a pressurized
- 5 water reactor and more than 6 days for a boiling water reactor (assuming a 60 day decay time
- 6 for the fuel) for the water to reach within 0.9 m (3 ft) of the top of the fuel assemblies due to
- 7 heating, boiling, and evaporation of the spent fuel pool water. However, if a 2 year decay time
- 8 for the spent nuclear fuel were assumed, then the time for the water to reach within 0.9 m (3 ft)
- 9 of the top of the fuel assemblies would be more than 11 days for a pressurized water reactor
- and more than 14 days for a boiling water reactor. Based on significant time between the
- initiating event and the spent fuel assemblies becoming partially or completely uncovered the
- 12 licensees and State and Federal authorities would have time to take mitigating action to prevent
- a spent fuel pool fire. In addition, air-cooling of spent fuel would be sufficient to prevent spent
- 14 fuel pool zirconium fires at a point much earlier following fuel offload from the reactor than was
- 15 considered in the 2001 study (73 FR 46204).
- 16 Since the publication of NUREG-1738, the NRC has required licensees to undertake additional
- 17 actions to further reduce the probability of a spent fuel pool fire. These additional actions
- 18 resulted from insights following the September 11, 2001 terrorist attack and the March 11, 2011
- 19 Fukushima Dai-ichi accident.
- 20 Following the September 11, 2001 attack, the NRC took several actions to further reduce the
- 21 probability of a spent fuel pool fire. In the wake of the attacks, the NRC issued orders to
- 22 licensees that implemented additional security measures, including increased patrols.
- 23 augmented security forces and capabilities, and more restrictive site-access controls to reduce
- the likelihood of an accident, including a spent fuel pool accident, resulting from a terrorist-
- 25 initiated event. In addition, the NRC amended Title 10 of the Code of Federal Regulations
- 26 50.54(hh)(2) to require licensees to implement other mitigating measures to maintain or restore
- 27 spent fuel pool cooling capability in the event of loss of large areas of the plant due to fires or
- 28 explosions, which further decreases the probability of a spent fuel pool fire (58 FR 13926).
- 29 Further, other organizations, such as Sandia National Laboratory, have confirmed the
- 30 effectiveness of the additional mitigation strategies to maintain spent fuel cooling in the event
- 31 the pool is drained and its initial water inventory is reduced or lost entirely (73 FR 46204).
- 32 Generic strategies for spent fuel pool cooling are further discussed in a publication prepared by
- 33 the Nuclear Energy Institute, a nuclear industry policy group, in NEI-06-12, Revision 2 (NEI
- 34 2006), which has been endorsed by the NRC. As a result of these additional actions, NRC has
- 35 concluded that the probability of an initiating event leading to a spent fuel pool fire is less likely
- than analyzed in the NUREG-1738 and previous studies (73 FR 46204). As a result, the
- 37 analysis provided in Table F-2, based upon NUREG-1738, is a conservative estimate of spent
- 38 fuel pool risk.

#### Appendix F

- 1 The NRC conducted additional evaluations to assess its regulatory framework in response to
- 2 the March 2011 Fukushima Dai-ichi events. On March 11, 2011, a massive earthquake off the
- 3 east coast of Honshu, Japan, produced a devastating tsunami that struck the coastal town of
- 4 Fukushima. The six-unit Fukushima Dai-ichi nuclear power plant was most directly affected by
- 5 these events. Damage to the systems and structures of the reactor building resulted in the
- 6 release of radioactive material to the surrounding environment. While this accident led to a
- 7 substantial release of radioactive material, the fuel stored in the spent fuel pools was not
- 8 uncovered and the event did not lead to a spent fuel pool fire. Information on the event
- 9 indicates that spent fuel pool cooling was lost for all spent fuel pools following the loss of offsite
- 10 power (INPO 2011). But subsequent analyses and inspections confirmed that the spent fuel
- pool water levels did not drop below the top of the fuel in any of the spent fuel pools and no
- 12 significant damage occurred to the fuel in the pools. These events demonstrate that, even
- 13 without spent fuel cooling for multiple days, the pools were able to maintain cooling
- 14 (INPO 2012).
- 15 In response to the earthquake, tsunami, and resulting reactor accidents at Fukushima Dai-ichi,
- 16 the Commission directed the staff to convene an agency task force of senior leaders and
- 17 experts to conduct a methodical and systematic review of the relevant NRC regulatory
- 18 requirements, programs, and processes, including their implementation, and to recommend
- 19 whether the agency should make near-term improvements to its regulatory system. As part of
- 20 the short-term review, this Near-Term Task Force concluded that some additional improvements
- to spent fuel pool storage and other structures, systems, and components would be beneficial.
- 22 In NRC Order EA-12-049, the NRC required licensees to implement mitigating strategies to
- ensure that spent fuel pool cooling can be accomplished through alternative means to prevent
- 4 fuel damage (NRC 2012a). In addition, in NRC Order EA-12-051, the NRC determined that
- 25 commercial power reactor licensees must have a reliable means to remotely monitor a wide-
- 26 range of spent fuel pool levels to support effective prioritization of event mitigation and recovery
- 27 actions in the event of a beyond-design-basis external event (NRC 2012b). These measures
- 28 further reduce the probability of a spent fuel pool fire, and thus further increase the
- 29 conservatism of NUREG-1738.

#### F.2.3 Conclusion

- In summary, the conservative estimates that the NRC is using to assess spent fuel pool fire
- 32 accidents, based upon NUREG-1738 and other analyses, results in probability-weighted
- population doses and economic consequences that are comparable to the values calculated for
- a reactor accident, as estimated in the 1996 and 2013 License Renewal GEIS (NRC 1996,
- 35 2013). Further, mitigation measures implemented by licensees as a result of NRC orders and
- 36 regulations adopted since NUREG-1738 have further lowered the probability and risk of a spent
- 37 fuel pool fire. As a result, the NRC finds that the environmental impacts from spent fuel pool
- 38 fires are SMALL during the short-term storage timeframe.

Appendix F

#### F.3 References

1

#### 2 F.3.1 Summary of Major Studies Considered in this Appendix

- 3 One of the earlier spent fuel pool accident studies considered by the NRC was "Reactor Safety
- 4 Study: An Assessment of Accident Risks in U.S. Commercial Nuclear Power Plants" (NRC
- 5 1975). The Reactor Safety Study provides a systematic quantification of commercial nuclear
- 6 reactor accident probabilities. Appendix I of the Reactor Safety Study covers various accidents,
- 7 including spent fuel storage pool accidents. The Reactor Safety Study states that spent fuel
- 8 pool accidents can arise from either loss of spent fuel pool cooling, drainage of the spent fuel
- 9 pool, or dropping of heavy items into the spent fuel pool. The Reactor Safety Study also
- 10 indicates that the probability of spent fuel damage from a spent fuel pool loss-of-cooling event is
- 11 small at less than 0.1 events per year. The Reactor Safety Study used this information to
- 12 estimate the probability of fuel damage due to loss of pool cooling. This study examined
- drainage of the spent fuel pool and concluded that the probability of drainage is much lower
- 14 than for a loss-of-cooling event because drainage would require multiple failures to occur
- 15 simultaneously. In addition to loss-of-cooling accidents, the Reactor Safety Study examined
- mechanical failure, both for dropping a cask into the spent fuel pool or due to an earthquake.
- 17 This study concluded that the risks for a spent fuel pool accident were orders of magnitude
- 18 below those involving the reactor core because of the robust design of the spent fuel pool.
- 19 In 1989, NRC completed a generic analysis of potential accidents in spent fuel pools,
- 20 "Regulatory Analysis for the Resolution of Generic Issue 82, 'Beyond Design Basis Accidents in
- 21 Spent Fuel Pools" (NRC 1989). This analysis reexamined spent fuel pool fires because
- 22 1) spent fuel pool storage had been expanded, including use of high-density storage racks and
- 23 2) new research had provided evidence of the possibility of fire propagation between
- 24 assemblies in an air-cooled environment. This generic analysis examined the various spent fuel
- 25 pool and spent fuel storage rack designs. NRC used this information to assess various accident
- 26 sequences, including failure due to missiles, aircraft crashes, heavy-load drop, seal failure,
- 27 inadvertent draining, loss-of-cooling, and seismic events. NRC quantified the probabilities of
- 28 these initiation events and assessed both the health and economic consequences.
- 29 The safety and environmental effects of spent fuel pool storage were further addressed in
- 30 conjunction with regulatory assessments of permanently shutdown nuclear plants and
- 31 decommissioning nuclear power plants. NUREG/CR-6451, "A Safety and Regulatory
- 32 Assessment of Generic BWR and PWR Permanently Shutdown Nuclear Power Plants" (Travis
- 33 et al. 1997), addressed the appropriateness of regulations (e.g., requirements for emergency
- 34 planning and insurance) associated with spent fuel pool storage. The study also provided
- 35 bounding estimates for offsite consequences for the most severe accidents, which would involve
- 36 draining of the spent fuel pool (e.g., complete draining of the spent fuel pool occurs 12 days
- 37 after shutdown of the reactor).

#### Appendix F

- 1 In 2001, NRC published the results of its technical study on spent fuel pool accident risk at
- 2 decommissioning nuclear power plants. This study, NUREG-1738, "Technical Study of Spent
- 3 Nuclear Fuel Pool Accident Risk at Decommissioning Nuclear Power Plants," also examined
- 4 spent fuel pool zirconium fires (NRC 2001). The NRC's analyses showed that, although the
- 5 consequences for a spent fuel pool fire could be high, the risk (probability-weighted
- 6 consequence) would be low because the loss-of-coolant event frequency is low. The NRC's
- analysis was based on a spent fuel pool at a decommissioning nuclear power plant, but
- 8 included times shortly after plant shutdown. Therefore, the study included analysis of accident
- 9 conditions for spent fuel that had various amounts of decay heat. The risk analyses included
- sensitivity studies to evaluate scenarios in which members of the public residing near the plant
- 11 did not evacuate as promptly as expected, given emergency preparedness requirements. This
- analysis assumed a spent fuel pool inventory equivalent to 3.5 reactor cores, a much more
- densely packed pool than assumed by the 1975 Reactor Safety Study. Further, NUREG-1738
- included core loads with an average fuel burnup of 60 gigawatt-days/metric ton uranium, which
- is consistent with high-burnup fuel. This study represents the NRC's current judgment as to the
- 16 expected impacts from a spent fuel pool fire during the short-term storage timeframe.

#### 17 F.3.2 List of References

- 18 10 CFR Part 50. Code of Federal Regulations, Title 10, Energy, Part 50, "Domestic Licensing of
- 19 Production and Utilization Facilities." Washington, D.C.
- 20 51 FR 30028. August 4, 1986. "Safety Goals for the Operations of Nuclear Power Plants;
- 21 Policy Statement, Republication." Federal Register. U.S. Nuclear Regulatory Commission,
- 22 Washington, D.C.
- 23 58 FR 13926. March 27, 2009. "Power Reactor Security Requirements." Federal Register.
- 24 U.S. Nuclear Regulatory Commission, Washington, D.C.
- 25 73 FR 46204. August 8, 2008. "The Attorney General of Commonwealth of Massachusetts,
- 26 The Attorney General of California; Denial of Petitions for Rulemaking." Federal Register.
- 27 U.S. Nuclear Regulatory Commission, Washington, D.C.
- 28 Gauntt, R.O. 2010. MELCOR 1.8.5 Modeling Aspects of Fission Product Release, Transport
- 29 and Deposition. Sandia Report, SAND2010–1635. Available at
- 30 <a href="http://prod.sandia.gov/techlib/access-control.cgi/2010/101635.pdf">http://prod.sandia.gov/techlib/access-control.cgi/2010/101635.pdf</a>.
- 31 INPO (Institute of Nuclear Power Operations). 2011. Special Report on the Nuclear Accident at
- 32 the Fukushima Dai-ichi Nuclear Power Station. INPO-11-005, Revision 0, Atlanta, Georgia.

Appendix F

- 1 INPO (Institute of Nuclear Power Operations). 2012. Lessons Learned from the Nuclear
- 2 Accident at the Fukushima Dai-ichi Nuclear Power Station. INPO-11-005 Addendum,
- 3 Revision 0, Atlanta, Georgia.
- 4 NEI (Nuclear Energy Institute). 2006. B.5.b Phase 2 & 3 Submittal Guideline. NEI-06-12.
- 5 Revision 2, Walnut Creek, California. Accession No. ML070090060.
- 6 NRC (U.S. Nuclear Regulatory Commission). 1975. Reactor Safety Study: An Assessment of
- 7 Accident Risks in U.S. Commercial Nuclear Power Plants. NUREG-75/014 (WASH-1400),
- 8 Washington, D.C. Accession No. ML083570090.
- 9 NRC (U.S. Nuclear Regulatory Commission). 1989. Regulatory Analysis for the Resolution of
- 10 Generic Issue 82, "Beyond Design Basis Accidents in Spent Fuel Pools." NUREG-1353,
- 11 Washington, D.C. Accession No. ML082330232.
- 12 NRC (U.S. Nuclear Regulatory Commission). 1990. Severe Accident Risks: An Assessment
- 13 for Five U.S. Nuclear Power Plants. NUREG-1150, Volume 1, Washington, D.C. Accession
- 14 No. ML120960691.
- 15 NRC (U.S. Nuclear Regulatory Commission). 1994. Revised Livermore Seismic Hazard
- 16 Estimates for Sixty-Nine Nuclear Power Plant Sites East of the Rocky Mountains.
- 17 NUREG-1488, Washington, D.C. Accession No. ML052640591.
- 18 NRC (U.S. Nuclear Regulatory Commission). 1995. Accident Source Terms for Light-Water
- 19 Nuclear Power Plants. NUREG-1465, Washington, D.C. Accession No. ML041040063.
- 20 NRC (U.S. Nuclear Regulatory Commission). 1996. Generic Environmental Impact Statement
- 21 for License Renewal of Nuclear Plants. NUREG-1437, Washington, D.C. Available at
- 22 <a href="http://www.nrc.gov/reading-rm/doc-collections/nuregs/staff/sr1437/">http://www.nrc.gov/reading-rm/doc-collections/nuregs/staff/sr1437/</a>.
- 23 NRC (U.S. Nuclear Regulatory Commission). 1997. Regulatory Analysis Technical Evaluation
- 24 Handbook. NUREG/BR-0184, Washington, D.C. Accession No. ML050190193.
- 25 NRC (U.S. Nuclear Regulatory Commission). 2001. Technical Study of Spent Nuclear Fuel
- 26 Pool Accident Risk at Decommissioning Nuclear Power Plants. NUREG-1738, Washington,
- 27 D.C. Accession No. ML010430066.
- 28 NRC (U.S. Nuclear Regulatory Commission). 2002. Generic Environmental Impact Statement
- 29 for License Renewal of Nuclear Plants, Supplement 6. Regarding Surry Power Station, Units 1
- 30 and 2. NUREG-1437, Supplement 6, Washington, D.C. Accession No. ML023380748.

#### Appendix F

- 1 NRC (U.S. Nuclear Regulatory Commission). 2012a. Issuance of Order to Modify Licenses
- 2 with Regard to Requirement for Mitigation Strategies for Beyond-Design-Basis External Events.
- 3 EA-12-049, Washington, D.C. Accession No. ML12054A735.
- 4 NRC (U.S. Nuclear Regulatory Commission). 2012b. Issuance of Order to Modify Licenses
- 5 with Regard to Reliable Spent Fuel Pool Instrumentation. EA-12-051, NRC-2012-051,
- 6 Washington, D.C. Accession No. ML12056A044.
- 7 NRC (U.S. Nuclear Regulatory Commission). 2013. Generic Environmental Impact Statement
- 8 for License Renewal of Nuclear Plants. NUREG-1437, Revision 1, Washington, D.C.
- 9 Accession No. ML13107A023.
- 10 Travis, R.J., R.E. Davis, E.J. Grove, and M.A. Azarm. 1997. Safety and Regulatory
- 11 Assessment of Generic BWR and PWR Permanently Shutdown Nuclear Power Plants.
- 12 NUREG/CR-6451 Brookhaven National Laboratory, Washington, D.C. Available at
- 13 http://www.osti.gov/bridge/servlets/purl/510336-gmwPBP/webviewable/510336.pdf.

# Appendix G Spent Fuel Storage Facilities

#### **Appendix G**

#### **Spent Fuel Storage Facilities**

- 1 This appendix provides summary information concerning spent nuclear fuel (spent fuel) pools
- 2 and independent spent fuel storage installations (ISFSIs) located at operating commercial
- 3 power reactors and decommissioned reactor sites.
- 4 Table G-1 through Table G-3 provide information about spent fuel pools. Specifically, Table G-1
- 5 lists operating reactors and the capacities of their spent fuel pools. Capacities at single-unit
- 6 pressurized water reactor (PWR) power plants range from 544 assemblies at the H.B. Robinson
- 7 Steam Electric Plant, Unit 2 to 2,363 assemblies at the Callaway Plant and the Wolf Creek
- 8 Generating Station. At boiling water reactor (BWR) power plants, spent fuel pool capacities
- 9 range from 1,803 assemblies at the Brunswick Steam Electric Generating plant to 4,608
- 10 assemblies at Fermi, Unit 2.
- 11 Table G-2 indicates the capacity of spent fuel pools for newly licensed power reactors, namely
- 12 Vogtle Units 3 and 4 and Virgil C. Summer Units 2 and 3. The capacity of each of the four pools
- is 889 assemblies. Table G-3 provides the capacity of spent fuel pools for decommissioning
- 14 reactors. Presently, only three decommissioning reactors at two sites have spent fuel stored in
- pools. These are Millstone Unit 1 (pool capacity of 2,959 assemblies) and Zion Station Units 2
- and 3 (shared pool capacity of 3,012 assemblies).
- 17 Table G-4 and Table G-5 provide information about the ISFSIs with general and specific
- 18 licenses under Title 10 of the Code of Federal Regulations (CFR) Part 72, respectively. The
- 19 ISFSIs are located at operating and decommissioning reactor sites. There are 54 generally
- 20 licensed ISFSIs and 15 specifically licensed ISFSIs. Two of the specifically licensed ISFSIs
- 21 (i.e., Private Fuel Storage and the Idaho Spent Fuel Facility) were never constructed. All ISFSIs
- 22 are dry storage facilities except for the facility at the General Electric-Hitachi Morris Operation
- 23 Facility (GEH Morris) site, which is a wet storage facility.

24

- 25 A general license authorizes a nuclear power plant licensee to store spent fuel in the
- 26 U.S. Nuclear Regulatory Commission- (NRC)-approved casks at a site licensed to operate a
- 27 power reactor under 10 CFR Part 50. An NRC-approved cask is one that has undergone a
- 28 technical review of its safety aspects and has been found to be adequate to store spent fuel at a
- 29 site that meets all of the NRC's requirements in 10 CFR Part 72. A licensee is required to
- 30 perform an evaluation of its site to demonstrate that the site is adequate for storing spent fuel in
- 31 dry casks. This evaluation must show that the cask Certificate of Compliance conditions and
- 32 technical specifications can be met and must include an analysis of earthquake events and

September 2013 G-1 Draft NUREG–2157

#### Appendix G

- 1 tornado missiles. In addition, the licensee must review its security program, emergency plan,
- 2 quality assurance program, training program, and radiation protection program, and make any
- 3 changes necessary to incorporate the ISFSI at the reactor site. Requirements for the general
- 4 license are described in Subpart K of 10 CFR Part 72.
- 5 Under a site-specific license, an applicant submits a license application to NRC. The NRC
- 6 performs a technical review of all the safety aspects of the proposed ISFSI and an
- 7 environmental review in compliance with the National Environmental Policy Act. If the
- 8 application is approved, the NRC issues a license that is valid for up to 40 years. A spent fuel
- 9 storage license contains technical requirements and operating conditions (i.e., fuel
- 10 specifications, cask leak testing, surveillance, and other requirements) for the ISFSI and
- specifies what the licensee is authorized to store at the site. Requirements for the site-specific
- 12 license are described in Subparts A through I of 10 CFR Part 72.

 Table G-1.
 Capacity of Spent Fuel Pools for Operating Nuclear Power Reactors

Operating Reactors	Reactor Type	Core Size (assemblies)	Commercial Operation Start Date	Pool Capacity (assemblies)	Pool Capacity <sup>(a)</sup> (cores)	Estimated Pool Capacity <sup>(b)</sup> (MTU)
Arkansas Nuclear One, Unit 1	PWR	177	12/19/1974	968	4.5	484.0
Arkansas Nuclear One, Unit 2	PWR	177	3/26/1980	988	4.6	494.0
Beaver Valley Power Station, Unit 1	PWR	157	10/1/1976	1,627	9.4	813.5
Beaver Valley Power Station, Unit 2	PWR	157	11/17/1987	1,690	9.8	845.0
Braidwood Station, Unit 1	PWR	193	7/29/1988	2,984	13.5	1,492.0
Braidwood Station, Unit 2	PWR	193	10/17/1988	See above	(pool shared w	ith Unit 1)
Browns Ferry Nuclear Plant, Unit 1	BWR	764	8/1/1974	3,471	3.5	645.6
Browns Ferry Nuclear Plant, Unit 2	BWR	764	3/1/1975	3,471	3.5	645.6
Browns Ferry Nuclear Plant, Unit 3	BWR	764	3/1/1977	3,471	3.5	645.6
Brunswick Steam Electric Plant, Unit 1 <sup>(c,f)</sup>	BWR	560	3/18/1977	1,803	2.2	335.4
Brunswick Steam Electric Plant, Unit 2 <sup>(d,f)</sup>	BWR	560	11/3/1975	1,839	2.3	342.1
Byron Station, Unit 1	PWR	193	9/16/1985	2,984	13.5	1,492.0
Byron Station, Unit 2	PWR	193	8/2/1987	See above	(pool shared w	ith Unit 1)
Callaway Plant	PWR	193	12/19/1984	2,363	11.2	1,181.5
Calvert Cliffs Nuclear Power Plant, Unit 1	PWR	217	5/8/1975	1,830	6.4	915.0
Calvert Cliffs Nuclear Power Plant, Unit 2	PWR	217	4/1/1977	See above	(pool shared v	ith Unit 1)
Catawba Nuclear Station, Unit 1	PWR	193	6/29/1985	1,421	6.4	710.5
Catawba Nuclear Station, Unit 2	PWR	193	8/19/1986	1,421	6.4	710.5
Clinton Power Station, Unit 1	BWR	624	11/24/1987	3,796	5.1	706.1
Columbia Generating Station, Unit 2	BWR	764	12/13/1984	2,658	2.5	494.4
Comanche Peak Steam Electric Station, Unit 1	PWR	193	8/13/1990	3,373	15.5	1,686.5
Comanche Peak Steam Electric Station, Unit 2	PWR	193	8/3/1993	See above	(pool shared w	vith Unit 1)

 Table G-1.
 Capacity of Spent Fuel Pools for Operating Nuclear Power Reactors (cont'd)

Operating Reactors	Reactor Type	Core Size (assemblies)	Commercial Operation Start Date	Pool Capacity (assemblies)	Pool Capacity <sup>(a)</sup> (cores)	Estimated Pool Capacity <sup>(b)</sup> (MTU)
Cooper Nuclear Station	BWR	548	7/1/1974	2,651	3.8	493.1
Crystal River Nuclear Generating Plant, Unit 3 <sup>(e)</sup>	PWR	177	3/13/1977	1,474	7.3	737.0
Davis-Besse Nuclear Power Station, Unit 1	PWR	177	7/31/1978	1,624	8.2	812.0
Diablo Canyon Nuclear Power Plant, Unit 1	PWR	193	5/7/1985	1,324	5.9	662.0
Diablo Canyon Nuclear Power Plant, Unit 2	PWR	193	3/13/1986	1,324	5.9	662.0
Donald C. Cook Nuclear Power Plant, Unit 1	PWR	193	8/28/1975	3,613	16.7	1,806.5
Donald C. Cook Nuclear Power Plant, Unit 2	PWR	193	7/1/1978	See above	(pool shared v	vith Unit 1)
Dresden Nuclear Power Station, Unit 2	BWR	724	6/9/1970	3,537	3.9	657.9
Dresden Nuclear Power Station, Unit 3	BWR	724	11/16/1971	3,537	3.9	657.9
Duane Arnold Energy Center	BWR	368	2/1/1975	3,152	7.6	586.3
Edwin I. Hatch Nuclear Plant, Unit 1	BWR	560	12/31/1975	3,349	5.0	622.9
Edwin I. Hatch Nuclear Plant, Unit 2	BWR	560	9/5/1979	2,933	4.2	545.5
Fermi, Unit 2	BWR	764	1/23/1988	4,608	5.0	857.1
Fort Calhoun Station, Unit 1	PWR	133	9/26/1973	1,083	7.1	541.5
Grand Gulf Nuclear Station, Unit 1	BWR	800	7/1/1985	4,348	4.4	808.7
H. B. Robinson Steam Electric Plant, Unit 2 <sup>(f)</sup>	PWR	157	3/7/1971	544	2.5	272.0
Hope Creek Generating Station, Unit 1	BWR	764	12/20/1986	4,006	4.2	745.1
Indian Point Nuclear Generating, Unit 2	PWR	193	8/1/1974	1,374	6.1	687.0
Indian Point Nuclear Generating, Unit 3	PWR	193	8/30/1976	1,345	6.0	672.5
James A. FitzPatrick Nuclear Power Plant	BWR	560	7/28/1975	3,239	4.8	602.5
Joseph M. Farley Nuclear Plant, Unit 1	PWR	157	12/1/1977	1,407	8.0	703.5
Joseph M. Farley Nuclear Plant, Unit 2	PWR	157	7/30/1981	1,407	8.0	703.5
Kewaunee Power Station <sup>(g)</sup>	PWR	121	6/16/1974	1,205	9.0	602.5
LaSalle County Station, Unit 1	BWR	764	1/1/1984	3,986	4.2	741.4
LaSalle County Station, Unit 2	BWR	764	10/19/1984	4,078	4.3	758.5
Limerick Generating Station, Unit 1w	BWR	764	2/1/1986	4,117	4.4	765.8

Table G-1. Capacity of Spent Fuel Pools for Operating Nuclear Power Reactors (cont'd)

Operating Reactors	Reactor Type	Core Size (assemblies)	Commercial Operation Start Date	Pool Capacity (assemblies)	Pool Capacity <sup>(a)</sup> (cores)	Estimated Pool Capacity <sup>(b)</sup> (MTU)
imerick Generating Station, Unit 2	BWR	764	1/8/1990	4,117	4.4	765.8
AcGuire Nuclear Station, Unit 1	PWR	193	12/1/1981	1,463	6.6	731.5
AcGuire Nuclear Station, Unit 2	PWR	193	3/1/1984	1,463	6.6	731.5
Aillstone Power Station, Unit 2	PWR	217	12/26/1975	1,346	5.2	673.0
Millstone Power Station, Unit 3	PWR	193	4/23/1986	1,860	8.6	930.0
Monticello Nuclear Generating Plant, Unit 1	BWR	484	6/30/1971	2,301	3.8	428.0
line Mile Point Nuclear Station, Unit 1	BWR	532	12/1/1969	4,086	6.7	760.0
line Mile Point Nuclear Station, Unit 2	BWR	764	3/11/1988	4,049	4.3	753.1
North Anna Power Station, Unit 1	PWR	157	6/6/1978	1,737	9.1	868.5
North Anna Power Station, Unit 2	PWR	157	12/14/1980	See above	(pool shared v	vith Unit 1)
Oconee Nuclear Station, Unit 1	PWR	177	7/15/1973	1,312	5.4	656.0
Oconee Nuclear Station, Unit 2	PWR	177	9/9/1974	See above	(pool shared v	vith Unit 1)
Oconee Nuclear Station, Unit 3	PWR	177	12/16/1974	825	3.7	412.5
Dyster Creek Nuclear Generating Station, Unit 1	BWR	560	12/1/1969	3,035	4.4	564.5
Palisades Nuclear Plant	PWR	204	12/31/1971	892	3.4	446.0
Palo Verde Nuclear Generating Station, Unit 1	PWR	241	1/28/1986	1,329	4.5	664.5
Palo Verde Nuclear Generating Station, Unit 2	PWR	241	9/19/1986	1,329	4.5	664.5
Palo Verde Nuclear Generating Station, Unit 3	PWR	241	1/8/1988	1,329	4.5	664.5
Peach Bottom Atomic Power Station, Unit 2	BWR	764	7/5/1974	3,819	4.0	710.3
Peach Bottom Atomic Power Station, Unit 3	BWR	764	12/23/1974	3,819	4.0	710.3
Perry Nuclear Power Plant, Unit 1	BWR	748	11/18/1987	4,020	4.4	747.7
Pilgrim Nuclear Power Station	BWR	580	12/1/1972	3,859	5.7	717.8
Point Beach Nuclear Plant, Unit 1	PWR	121	12/21/1970	1,502	10.4	751.0
Point Beach Nuclear Plant, Unit 2	PWR	121	10/1/1972	See above	(pool shared v	vith Unit 1)
Prairie Island Nuclear Generating Plant, Unit 1	PWR	121	12/16/1973	1,386	9.5	693.0
Prairie Island Nuclear Generating Plant, Unit 2	PWR	121	12/21/1974	See above	(pool shared v	vith Unit 1)
Quad Cities Nuclear Power Station, Unit 1	BWR	724	2/18/1973	3,657	4.1	680.2

 Table G-1.
 Capacity of Spent Fuel Pools for Operating Nuclear Power Reactors (cont'd)

Operating Reactors	Reactor Type	Core Size (assemblies)	Commercial Operation Start Date	Pool Capacity (assemblies)	Pool Capacity <sup>(a)</sup> (cores)	Estimated Pool Capacity <sup>(b)</sup> (MTU)
Quad Cities Nuclear Power Station, Unit 2	BWR	724	3/10/1973	3,897	4.4	724.8
River Bend Station, Unit 1	BWR	624	6/16/1986	3,104	4.0	577.3
R.E. Ginna Nuclear Power Plant	PWR	121	7/1/1970	1,321	9.9	660.5
St. Lucie Plant, Unit 1	PWR	217	12/21/1976	1,706	6.9	853.0
St. Lucie Plant, Unit 2	PWR	217	8/8/1983	1,716	6.9	858.0
Salem Nuclear Generating Station, Unit 1	PWR	193	6/30/1977	1,632	7.5	816.0
Salem Nuclear Generating Station, Unit 2	PWR	193	10/13/1981	1,632	7.5	816.0
San Onofre Nuclear Generating Station, Unit 2	PWR	217	8/8/1983	1,542	6.1	771.0
San Onofre Nuclear Generating Station, Unit 3	PWR	217	4/1/1984	1,542	6.1	771.0
Seabrook Station, Unit 1	PWR	193	8/19/1990	1,236	5.4	618.0
Sequoyah Nuclear Plant, Unit 1	PWR	193	7/1/1981	2,091	9.8	1,045.5
Sequoyah Nuclear Plant, Unit 2	PWR	193	6/1/1982	2,091	9.8	1,045.5
Shearon Harris Nuclear Power Plant, Unit 1 <sup>(h)</sup>	PWR	157	5/2/1987	1,128	6.2	564.0
South Texas Project, Unit 1	PWR	193	8/25/1988	1,969	9.2	984.5
South Texas Project, Unit 2	PWR	193	6/19/1989	1,969	9.2	984.5
Surry Nuclear Power Station, Unit 1	PWR	157	12/22/1972	1,044	4.6	522.0
Surry Nuclear Power Station, Unit 2	PWR	157	5/1/1973	See above	(pool shared v	vith Unit 1)
Susquehanna Steam Electric Station, Unit 1	BWR	764	6/8/1983	2,840	2.7	528.2
Susquehanna Steam Electric Station, Unit 2	BWR	764	2/12/1985	2,840	2.7	528.2
Three Mile Island Nuclear Station, Unit 1	PWR	177	9/2/1974	1,062	5.0	531.0
Turkey Point Nuclear Generating, Unit 3	PWR	157	12/14/1972	1,535	8.8	767.5
Turkey Point Nuclear Generating, Unit 4	PWR	157	9/7/1973	1,535	8.8	767.5
Vermont Yankee Nuclear Power Plant, Unit 1	BWR	368	11/30/1972	3,353	8.1	623.7
Virgil C. Summer Nuclear Station, Unit 1	PWR	157	1/1/1984	1,712	9.9	856.0
Vogtle Electric Generating Plant, Unit 1	PWR	193	6/1/1987	1,476	6.6	738.0
Vogtle Electric Generating Plant, Unit 2	PWR	193	5/20/1989	2,098	9.9	1,049.0

Table G-1. Capacity of Spent Fuel Pools for Operating Nuclear Power Reactors (cont'd)

Operating Reactors	Reactor Type	Core Size (assemblies)	Commercial Operation Start Date	Pool Capacity (assemblies)	Pool Capacity <sup>(a)</sup> (cores)	Estimated Pool Capacity <sup>(b)</sup> (MTU)
Waterford Steam Electric Station, Unit 3	PWR	217	9/24/1985	1,849	7.5	924.5
Watts Bar Nuclear Plant, Unit 1	PWR	193	5/27/1996	1,386	6.2	693.0
Wolf Creek Generating Station, Unit 1	PWR	193	9/3/1985	2,363	11.2	1,181.5

Sources: Reactor operating licenses, available through the NRC's website at <a href="http://www.nrc.gov/reactors/operating/list-power-reactor-units.html">http://www.nrc.gov/reactors/operating/list-power-reactor-units.html</a> (NRC 2013a).

- (a) Represents capacity with full core offload maintained; pool capacity (cores) is derived by subtracting one core's worth of assemblies from Pool capacity (assemblies) and then dividing that number by core size (assemblies).
- (b) Pool capacity (MTU) is derived by multiplying 500 kg (or 0.5 metric ton) per assembly for a PWR or 186 kg (0.186 metric ton) per assembly for a BWR by the number of assemblies in pool capacity.
- (c) Plus 160 PWR assemblies.
- (d) Plus 144 PWR assemblies.
- (e) Duke Energy has certified that Crystal River Unit 3 power operations have ceased and the fuel has been removed from the reactor (Duke 2013).
- (f) Brunswick and Robinson shipped to Shearon Harris.
- (g) Dominion Energy Kewaunee has certified that power operations will permanently cease on May 7, 2013 (Dominion 2013).
- (h) Plus 363 + 2178 BWR assemblies from Brunswick.

Table G-2. Capacity of Spent Fuel Pools for Newly Licensed Power Reactors

Operating Reactors	Reactor Type	Core Size (assemblies)	Commercial Operation Start Date	Pool Capacity (assemblies)	Pool Capacity <sup>(a)</sup> (cores)	Estimated Pool Capacity <sup>(b)</sup> (MTU)
Vogtle Electric Generating Plant, Unit 3	PWR	157	future	889	4.7	444.5
Vogtle Electric Generating Plant, Unit 4	PWR	157	future	889	4.7	444.5
Virgil C. Summer Nuclear Station, Unit 2	PWR	157	future	889	4.7	444.5
Virgil C. Summer Nuclear Station, Unit 3	PWR	157	future	889	4.7	444.5

Sources: Combined operating licenses, available through the NRC's website at <a href="http://www.nrc.gov/reactors/new-reactors/col/vogtle.html">http://www.nrc.gov/reactors/new-reactors/col/vogtle.html</a> (Vogtle) and <a href="http://www.nrc.gov/reactors/new-reactors/col/summer.html">http://www.nrc.gov/reactors/new-reactors/col/summer.html</a> (Summer) (NRC 2013b).

- (a) Represents capacity with full core offload maintained; pool capacity (cores) is derived by subtracting one core's worth of assemblies from pool capacity (assemblies) and then dividing that number by core size (assemblies).
- (b) Pool capacity (MTU) is derived by multiplying 500 kg (or 0.5 metric ton) per assembly (assumed for PWR) by the number of assemblies in pool capacity (889).

2 2

Table G-3. Capacity of In-Use Spent Fuel Pools for Decommissioning Facilities

Operating Reactors	Reactor Type	Core Size (assemblies)	Commercial Operation Start Date	Pool Capacity (assemblies)	Pool Capacity <sup>(a)</sup> (cores)	Est. Pool Capacity <sup>(b)</sup> (MTU)
Millstone 1	BWR	580	12/28/1970	2959	4.1	550.4
Zion 1	PWR	193	10/19/1973	3012	14.6	1506.0
Zion 2	PWR	193	11/14/1973	See above	(pool shared wit	th Unit 1)

Sources: <a href="http://www.nrc.gov/info-finder/decommissioning/power-reactor/millstone-unit-1.html">http://www.nrc.gov/info-finder/decommissioning/power-reactor/millstone-unit-1.html</a> (NRC 2013c); Dominion 2011 (for Millstone); Commonwealth Edison 1993, 1998 (for Zion).

- (a) Represents capacity with full core offload maintained; pool capacity (cores) is derived by subtracting one core's worth of assemblies from pool capacity (assemblies) and then dividing that number by core size (assemblies).
- (b) Pool capacity (MTU) is derived by multiplying 500 kg (or 0.5 metric ton) per assembly for a PWR *or* 186 kg (0.186 metric ton) per assembly for a BWR by the number of assemblies in pool capacity.

Table G-4. ISFSIs with General Licenses under Part 72

Reactor Site	Reactor Type	Initial Storage Date	Vendor	System Design
Arkansas Nuclear One	PWR	12/17/1996	BNG Fuel Solutions	VSC-24
Arkansas Nuclear One	PWR	12/17/1996	Holtec International	HI-STORM
Big Rock Point	BWR	11/18/2002	<b>BNG Fuel Solutions</b>	W-150
Braidwood	PWR	11/23/2011	Holtec International	HI-STORM 100
Brunswick <sup>(a)</sup>	BWR	10/28/2010	Transnuclear, Inc.	NUHOMS
Browns Ferry	BWR	8/21/2005	Holtec International	HI-STORM 100S
Byron	PWR	9/9/2010	Holtec International	HI-STORM 100
Catawba	PWR	7/30/2007	NAC International, Inc.	NAC-UMS
Columbia Generating Station	BWR	9/2/2002	Holtec International	HI-STORM 100
Comanche Peak	PWR	2/28/2012	Holtec International	HI-STORM 100
Cook	PWR	8/1/2012	Holtec International	HI-STORM 100S
Cooper	BWR	10/21/2010	Transnuclear, Inc.	NUHOMS
Davis-Besse	PWR	1/1/1996	Transnuclear, Inc.	NUHOMS
Dresden	BWR	7/10/2000	Holtec International	HI-STAR 100
Dresden	BWR	7/10/2000	Holtec International	HI-STORM 100
Duane Arnold	BWR	9/1/2003	Transnuclear, Inc.	NUHOMS
Fort Calhoun	PWR	7/29/2006	Transnuclear, Inc.	NUHOMS
Ginna <sup>(a)</sup>	PWR	8/23/2010	Transnuclear, Inc.	NUHOMS
Grand Gulf	BWR	11/18/2006	Holtec International	HI-STORM 100S
Haddam Neck		5/21/2004	NAC International, Inc.	NAC-MPC
Hatch	BWR	7/6/2000	Holtec International	HI-STAR 100
Hatch	BWR	7/6/2000	Holtec International	HI-STORM 100
H.B. Robinson	PWR	9/6/2005	Transnuclear, Inc.	NUHOMS
Hope Creek	BWR	11/10/2006	Holtec International	HI-STORM 100
Indian Point	PWR	1/11/2008	Holtec International	HI-STORM 100
James A. FitzPatrick	BWR	4/25/2002	Holtec International	HI-STORM 100
Joseph M. Farley	PWR	8/25/2005	Holtec International.	HI-STORM 100
Kewaunee	PWR	9/11/2009	Transnuclear, Inc.	NUHOMS
La Crosse <sup>(a)</sup>	BWR	7/12/2012	NAC International, Inc.	NAC-MPC

Table G-4. ISFSIs with General Licenses under Part 72 (cont'd)

Reactor Site	Reactor Type	Initial Storage Date	Vendor	System Design
LaSalle	BWR	11/1/2010	Holtec International	HI-STORM 100
Limerick	BWR	8/1/2008	Transnuclear, Inc.	NUHOMS
Maine Yankee	PWR	8/24/2002	NAC International, Inc.	NAC-UMS
McGuire	PWR	2/1/2001	Transnuclear, Inc.	NAC-UMS
McGuire	PWR	2/1/2001	Transnuclear, Inc.	TN Metal Casks
Millstone	PWR	2/15/2005	Transnuclear, Inc.	NUHOMS
Monticello	BWR	9/17/2008	Transnuclear, Inc.	NUHOMS
Nine Mile Point	BWR	9/8/2012	Transnuclear, Inc.	NUHOMS
North Anna	PWR	3/10/2008	Transnuclear, Inc.	TN Metal Casks
Oconee	PWR	3/5/1999	Transnuclear, Inc.	NUHOMS
Oyster Creek	BWR	4/11/2002	Transnuclear, Inc.	NUHOMS
Palisades	PWR	5/11/1993	<b>BNG Fuel Solutions</b>	VSC-24
Palisades	PWR	5/11/1993	Transnuclear, Inc.	NUHOMS
Palo Verde	PWR	3/15/2003	NAC International, Inc.	NAC-UMS
Peach Bottom	BWR	6/12/2000	Transnuclear, Inc.	TN Metal Casks
Perry <sup>(a)</sup>	BWR	9/29/2012	Holtec International	HI-STORM 100S
Point Beach	PWR	5/26/1996	<b>BNG Fuel Solutions</b>	VSC-24
Point Beach	PWR	5/26/1996	Transnuclear, Inc.	NUHOMS
Quad Cities	BWR	12/2/2005	Holtec International	HI-STORM 100S
River Bend	BWR	12/29/2005	Holtec International	HI-STORM 100S
St. Lucie	PWR	3/14/2008	Transnuclear, Inc.	NUHOMS-HD
Salem	PWR	11/10/2006	Holtec International	HI-STORM 100
San Onofre	PWR	10/3/2003	Transnuclear, Inc.	NUHOMS
Seabrook	PWR	8/7/2008	Transnuclear, Inc.	NUHOMS-HD
Sequoyah	PWR	7/13/2004	Holtec International	HI-STORM 10
Surry	PWR	8/6/2007	Transnuclear, Inc.	NUHOMS-HD
Susquehanna	BWR	10/18/1999	Transnuclear, Inc.	NUHOMS
Susquehanna	BWR	10/18/1999	Transnuclear, Inc.	NUHOMS
Turkey Point ISFSI	PWR	7/29/2010	Transnuclear, Inc.	NUHOMS-HD

Table G-4. ISFSIs with General Licenses under Part 72 (cont'd)

Reactor Site	Reactor Type	Initial Storage Date	Vendor	System Design
Vermont Yankee	BWR	5/25/2008	Transnuclear, Inc.	HI-STORM 100
Waterford Steam Electric Station	PWR	11/8/2011	Holtec International	HI-STORM 100
Yankee Rowe	PWR	6/26/2002	NAC International, Inc.	NAC-MPC

Sources: NRC 2012; Ux Consulting 2013

(a) Initial storage dates for Brunswick, Ginna, La Crosse, and Perry obtained from licensee letters: see FirstEnergy 2012 (for Perry); Ginna 2010 (for Ginna); Dairyland 2012 (for La Crosse); and Progress Energy 2010 (for Brunswick).

 Table G-5.
 ISFSIs with Specific Licenses under Part 72

Reactor	Reactor Type	Specific License No.	Initial License Start Date	Initial License Expiration Date	Renewed License Expiration Date	Vendor	System Design
Calvert Cliffs	PWR	SNM-2505	11/25/1992	2012	2052	Transnuclear, Inc.	NUHOMS
Diablo Canyon	PWR	SNM-2511	3/22/2004	2024	NA	Holtec International	HI-STORM 100
Fort St. Vrain	HTGR	SNM-2504	11/4/1991	2011	2031	FW Energy Applications, Inc. or DOE	Foster Wheeler
H.B. Robinson 2		SNM-2502	8/13/1986	2006	2046	Transnuclear, Inc.	NUHOMS
Humboldt Bay	BWR	SNM-2514	11/30/2005	2025	NA	Holtec International	HI-STORM 100HB
Idaho National Laboratory TMI-2 Fuel Debris	NA	SNM-2508	3/19/1999	2019	NA	Transnuclear, Inc.	NUHOMS
Idaho Spent Fuel Facility <sup>(a)</sup>	NA	SNM-2512	11/30/2004	2024	NA	Foster Wheeler Environmental Corp.	Concrete Vault
Morris Operation (GE Hitachi)	NA	SNM-2500	5/4/1982	2002	2022	NA	Wet storage
North Anna 1,2	PWR	SNM-2507	6/30/1998	2018	NA	Transnuclear, Inc.	NUHOMS-HD
Oconee 1,2,3	PWR		1/29/1990	2010	2050	Transnuclear, Inc.	NUHOMS
Prairie Island	PWR	SNM-2506	10/19/1993	2013	2053	Transnuclear, Inc.	TN Metal Casks
Private Fuel Storage Facility <sup>(a)</sup>	NA	SNM-2513	2/21/2006	2026	NA	Holtec International	HI-STORM 100
Rancho Seco	PWR	SNM-2510	6/30/2000	2020	NA	Transnuclear, Inc.	NUHOMS
Surry	PWR	SNM-2501	7/2/1986	2006	2046	General Nuclear	Castor
Surry	PWR	SNM-2501	7/2/1986	2006	2046	NAC International, Inc.	NAC-I28

Table G-5. ISFSIs with Specific Licenses under Part 72 (cont'd)

Reactor	Reactor Type	Specific License No.	Initial License Start Date	Initial License Expiration Date	Renewed License Expiration Date	Vendor	System Design
Surry	PWR	SNM-2501	7/2/1986	2006	2046	Transnuclear, Inc.	NUHOMS
Surry	PWR	SNM-2501	7/2/1986	2006	2046	Westinghouse, Inc.	MC-10
Trojan	PWR	SNM-2509	3/31/1999	2019	NA	Holtec International	HI-STORM 100 or TranStor Cask

Sources: NRC 2012; Ux Consulting 2013; some information for Idaho National Laboratory TMI-2, the Private Fuel Storage facility, and Morris Operation obtained from additional sources: see DOE 2007 (for Idaho TMI-2 facility), NRC 2006 (for Private Fuel Storage), and NRC 2004 (for Morris).

(a) Facility was licensed but never constructed. In December, 2012, Private Fuel Storage requested termination of its license (PFS 2012). HTGR = high-temperature gas-cooled reactor.

NA = Not applicable.

#### Appendix G

#### 1 References

- 2 10 CFR Part 50. Code of Federal Regulations, Title 10, Energy, Part 50, "Domestic Licensing of
- 3 Production and Utilization Facilities." Washington, D.C.
- 4 10 CFR Part 72. Code of Federal Regulations, Title 10, Energy, Part 72, "Licensing
- 5 Requirements for the Independent Storage of Spent Nuclear Fuel, High-Level Radioactive
- 6 Waste, and Reactor-Related Greater than Class C Waste." Washington, D.C.
- 7 CENG. 2010. Letter from T.L. Harding to NRC dated September 16, 2010, regarding "General
- 8 License 30-day Cask Registration Notification." Ontario, New York. Accession
- 9 No. ML102670066.
- 10 Commonwealth Edison. 1993. Zion Station Updated Final Safety Analysis Report, Volume 3,
- 11 Chicago, Illinois. Accession No. ML081370016.
- 12 Commonwealth Edison. 1998. Letter from R.S. Starkey to NRC dated November 10, 1998,
- 13 regarding "Submittal of Defueled Safety Analysis Report." Chicago, Illinois. Accession
- 14 No. ML12300A258.
- Dairyland (Dairyland Power Cooperative). 2012. Letter from J.B. McRill to NRC dated July 12,
- 16 2012, regarding "Registration of Spent Fuel Dry Storage Cask in Use." LAC-14245, Genoa,
- 17 Wisconsin. Accession No. ML12199A069.
- 18 DOE (U.S. Department of Energy). 2007. Letter from B.J. Davis to NRC dated March 15, 2007,
- 19 regarding "Submittal of Three Mile Island Unit 2 Independent Spent Fuel Storage Installation
- 20 (TMI-2 ISFSI) Update Reports (Docket 72-20)." EM-FMDP-07-008, Idaho Falls, Idaho.
- 21 Accession No. ML070820547.
- 22 Dominion (Dominion Energy Kewaunee, Inc.). 2013. Letter from D.G. Stoddard to NRC dated
- 23 February 25, 2013, regarding "Certification of Permanent Cessation of Power Operations."
- Serial No. 13–107, Glen Allen, Virginia. Accession No.ML13058A065.
- 25 Dominion (Dominion Nuclear Connecticut, Inc.). 2011. Millstone Power Station Unit 1 Defueled
- 26 Safety Analysis Report. Revision 8.0, Waterford, Connecticut. Accession No.ML11231A618.
- 27 Duke (Duke Energy). 2013. Letter from J.A. Franke to NRC dated February 20, 2013,
- 28 regarding "Crystal River Unit 3 Certification of Permanent Cessation of Power Operations and
- 29 that Fuel Has Been Permanently Removed from the Reactor." 3F0213–07, Crystal River,
- 30 Florida. Accession No. ML13056A005.

Appendix G

- 1 FirstEnergy (First Energy Nuclear Operating Company). 2012. Letter from H.D. Hanson, Jr. to
- 2 NRC dated October 23, 2012, regarding "Spent Fuel Storage Cask Registration." L-12-383,
- 3 Perry, Ohio. Accession No. ML12310A088.
- 4 NRC (U.S. Nuclear Regulatory Commission). 2004. Letter from J. Monninger to J.E. Ellis dated
- 5 December 21, 2004, regarding "Issuance of Renewed Materials License No. SNM–2500, Morris
- 6 Operation Independent Spent Fuel Storage Operation." TAC No. L23091, Washington, D.C.
- 7 Accession No. ML043630433 (package).
- 8 NRC (U.S. Nuclear Regulatory Commission). 2006. Letter from W.H. Ruland to J.D. Parkyn
- 9 dated February 21, 2006, regarding "Issuance of Materials License No. SNM-2513 for the
- 10 Private Fuel Storage Facility (TAC No. L23821)." Washington, D.C. Accession
- 11 No. ML060450350 (package).
- 12 NRC (U.S. Nuclear Regulatory Commission). 2012. Information Digest, 2012–2013.
- NUREG-1350, Volume 24, Washington, D.C. Available at <a href="http://www.nrc.gov/reading-rm/doc-">http://www.nrc.gov/reading-rm/doc-</a>
- 14 collections/nuregs/staff/sr1350/.
- 15 NRC (U.S. Nuclear Regulatory Commission). 2013a. "Operating Reactors." Washington, D.C.
- 16 Available at <a href="http://www.nrc.gov/reactors/operating.html">http://www.nrc.gov/reactors/operating.html</a>.
- 17 NRC (U.S. Nuclear Regulatory Commission). 2013b. "Combined License Applications for New
- 18 Reactors." Washington, D.C. Available at http://www.nrc.gov/reactors/new-reactors/col.html.
- 19 NRC (U.S. Nuclear Regulatory Commission). 2013c. "Power Reactor Sites Undergoing
- 20 Decommissioning." Washington, D.C. Available at http://www.nrc.gov/info-
- 21 finder/decommissioning/.
- 22 PFS (Private Fuel Storage, LLC). 2012. Letter from R.M. Palmberg to NRC dated December
- 23 20, 2012, regarding "Termination of NRC License No. SNM-2513 for Private Fuel Storage
- 24 LLC." La Crosse, Wisconsin. Accession No. ML12356A063.
- 25 Progress Energy. 2010. Letter from P.N. Mentel to NRC dated November 18, 2010, regarding
- 26 "Registration and Use of Casks to Store Spent Fuel and System Thermal Performance
- 27 Assessment." BSEP 10-0135, Southport, North Carolina. Accession No. ML103330167.
- 28 Ux Consulting Company, LLC (UXC). 2013. "Over 1700 Dry Storage Systems Deployed in the
- 29 US." StoreFUEL 14(173):14–173. Bethesda, Maryland.

# Appendix H Estimated Costs of Alternatives

## **Appendix H**

#### **Estimated Costs of Alternatives**

- 1 This appendix provides the cost information upon which the U.S. Nuclear Regulatory
- 2 Commission bases the cost portion of its costs and benefits analysis in Chapter 7 of this
- 3 draft Waste Confidence Generic Environmental Impact Statement (draft GEIS). Tables H-1
- 4 through H-3 provide the estimated costs of site-specific licensing reviews for new reactors,
- 5 reactor license renewals, and independent spent fuel storage installations (ISFSI), respectively.
- 6 Table H-4 provides estimated costs for generic elements of the alternatives, including costs for
- 7 development of the draft GEIS, rulemaking, and a policy statement, as applicable. Finally,
- 8 Table H-5 provides the total estimated costs for all alternatives.

9

September 2013 H-1 Draft NUREG–2157

Table H-1. Estimated Site-Specific Costs for New Reactor Reviews

	Cost per Activity <sup>(a)</sup>	NRC Cost	Licensee Cost <sup>(b)</sup>	Total Cost <sup>(c)</sup>	
	First review	\$1,670,000	\$1,670,000	\$3,350,000	
	Existing review with supplement	\$1,000,000	\$1,000,000	\$2,000,000	
	Existing review without supplement	\$51,900	\$51,900	\$104,000	
	New review	\$51,900	\$51,900	\$104,000	
	Title 10 of the Code of Federal Regulations (CFR) Part 50 review with supplement	\$242,000	\$242,000	\$484,000	
Year	Activity <sup>(d)</sup>	Number	Constant 2013	3% Discount	7% Discount
2015	First review	1	\$3,350,000	\$3,160,000	\$2,930,000
2015	Existing review with supplement	2	\$4,010,000	\$3,780,000	\$3,500,000
2015	10 CFR Part 50 review with supplement	1	\$484,000	\$457,000	\$423,000
2016	Existing review with supplement	3	\$6,010,000	\$5,500,000	\$4,910,000
2017	Existing review without supplement	2	\$208,000	\$184,000	\$158,000
2018	New review	2	\$208,000	\$179,000	\$148,000
Sum <sup>(c)</sup>			\$14,300,000	\$13,300,000	\$12,100,000

- (a) As described in Chapter 7, the NRC estimates that the first site-specific review of continued storage in a new reactor environmental impact statement (EIS) would require approximately 3.9 full-time equivalents (FTE) for NRC and \$1 million in contractor support. The NRC estimates that subsequent site-specific reviews that require supplementation of existing EISs require approximate 2.9 FTE for NRC and \$500,000 in contract support. The NRC estimates that new-reactor reviews that do not require supplementation will require 0.3 FTE, or \$51,900. The NRC estimates that a review of the environmental impacts of continued storage for a new operating license under 10 CFR Part 50 will require 1.4 FTE.
- (b) The NRC assumes that licensees incur costs that are equal to those incurred by the NRC, so the total cost is double the NRC's costs.
- (c) Because of rounding, some costs may not appear to sum correctly.
- (d) The NRC assumes that Levy, South Texas Project (Units 3 and 4), Comanche Peak (Units 3 and 4), Calvert Cliffs, Fermi (Unit 3), and Lee EISs all will require supplementation. One of these reviews will be the first review, and the others are labeled as existing reviews with supplements. Watts Bar 2 is the 10 CFR Part 50 review with supplementation. The NRC assumes that North Anna and Turkey Point will not require supplementation as the NRC will not publish a final EIS by the end of fiscal year 2014; these two reviews are the existing reviews without supplements. Bell Bend and the PSE&G Power, LLC/PSE&G Nuclear, LLC Early Site Permit are treated as new reviews because the NRC is not likely to issue a draft EIS by the end of fiscal year 2014; the NRC assumes that the environmental impacts of continued storage will be addressed within a normal review schedule for those projects.

Table H-2. Estimated Site-Specific Costs for Reactor License Renewals

	Cost per Activity <sup>(a)</sup>	NRC Cost	Licensee Cost <sup>(b)</sup>	Total Cost <sup>(c)</sup>	
	First review	\$433,000	\$433,000	\$865,000	
	Existing review with supplement	\$242,000	\$242,000	\$484,000	
	Existing review without supplement	\$190,000	\$190,000	\$381,000	
	New or subsequent renewal review	\$51,900	\$51,900	\$104,000	
Year	Activity <sup>(d)</sup>	Number	Constant 2013	3% Discount	7% Discount
2015	First review	1	\$865,000	\$815,000	\$756,000
2015	Existing review with supplement	2	\$969,000	\$913,000	\$846,000
2016	Existing review with supplement	4	\$1,940,000	\$1,770,000	\$1,580,000
2017	Existing review without supplement	3	\$1,140,000	\$1,010,000	\$871,000
2017	Renewal review	1	\$104,000	\$92,200	\$79,200
2017	Subsequent renewal	1	\$104,000	\$92,200	\$79,200
2018	Renewal review	4	\$415,000	\$358,000	\$296,000
2018	Subsequent renewal	1	\$104,000	\$89,500	\$74,000
2019	Renewal review	3	\$311,000	\$261,000	\$207,000
2019	Subsequent renewal	1	\$104,000	\$86,900	\$69,100
2020	Renewal review	2	\$208,000	\$169,000	\$129,000
2020	Subsequent renewal	1	\$104,000	\$84,400	\$64,600
2021	Subsequent renewal	1	\$104,000	\$81,900	\$60,400
2022	Subsequent renewal	1	\$104,000	\$79,600	\$56,500
2023	Subsequent renewal	1	\$104,000	\$77,200	\$52,800
2024	Subsequent renewal	1	\$104,000	\$75,000	\$49,300
2025	Subsequent renewal	1	\$104,000	\$72,800	\$46,100
2026	Subsequent renewal	1	\$104,000	\$70,700	\$43,100
2027	Subsequent renewal	1	\$104,000	\$68,600	\$40,300
2028	Subsequent renewal	1	\$104,000	\$66,600	\$37,600
	-				

Table H-2. Estimated Site-Specific Costs for Reactor License Renewals (cont'd)

Year	Activity <sup>(d)</sup>	Number	Constant 2013	3% Discount	7% Discount
2029	Subsequent renewal	1	\$104,000	\$64,700	\$35,200
2030	Subsequent renewal	1	\$104,000	\$62,800	\$32,900
2031	Subsequent renewal	1	\$104,000	\$61,000	\$30,700
2032	Subsequent renewal	1	\$104,000	\$59,200	\$28,700
2033	Subsequent renewal	1	\$104,000	\$57,500	\$26,800
2034	Subsequent renewal	1	\$104,000	\$55,800	\$25,100
2035	Subsequent renewal	1	\$104,000	\$54,200	\$23,400
2036	Subsequent renewal	1	\$104,000	\$52,600	\$21,900
2037	Initial or subsequent renewal	1	\$104,000	\$51,000	\$20,500
2038	Initial or subsequent renewal	1	\$104,000	\$49,600	\$19,100
2039	Initial or subsequent renewal	1	\$104,000	\$48,100	\$17,900
2040	Initial or subsequent renewal	1	\$104,000	\$46,700	\$16,700
2041	Initial or subsequent renewal	1	\$104,000	\$45,400	\$15,600
2042	Initial or subsequent renewal	1	\$104,000	\$44,000	\$14,600
2043	Initial or subsequent renewal	1	\$104,000	\$42,800	\$13,600
2044	Initial or subsequent renewal	1	\$104,000	\$41,500	\$12,700
Sum <sup>(c)</sup>	·		\$8,860,000	\$7,180,000	\$5,790,000

- (a) As described in Chapter 7, the NRC assumes that the first review would require an estimated 2.5 FTE, or \$433,000. The NRC further assumes that some reviews would require supplementation of existing EISs, and these reviews would require approximately 1.4 FTE, or \$242,000. Reviews that do not require supplementation would require approximately 1.1 FTE, or \$190,000. Reviews of future applications (those that have not yet been submitted) would require approximately 0.3 FTE, or \$51,900.
- (b) The NRC assumes that licensees incur costs that are equal to those incurred by the NRC, so the total cost is double the NRC's costs.
- (c) Due to rounding, some costs may not appear to sum correctly.
- (d) The NRC assumes that South Texas Project (Units 1 and 2), Grand Gulf, Callaway, Limerick, Davis-Besse, Seabrook, and Indian Point would require supplementation given current project schedules. One of these reviews would be the first review. The NRC assumes that Sequoyah, Byron, and Braidwood will be existing reviews that do not require supplements by the end of fiscal year 2014. Diablo Canyon, Waterford, Fermi (Unit 2), Riverbend, La Salle, Perry, Clinton, two facilities in the STARS (Strategic Teaming and Resource Sharing) Alliance, and Watts Bar 1 are labeled as new license renewal reviews because the NRC will be able to address the environmental impacts of continued storage within the normal review schedule for those projects. The NRC has not identified specific plants that will seek subsequent license renewals, but estimates that half of the existing reactor fleet will do so.

Table H-3. Estimated Site-Specific Costs for ISFSI Licensing

	Cost per Activity <sup>(a)</sup>	NRC Cost	Licensee Cost <sup>(b)</sup>	Total Cost <sup>(c)</sup>	
	First renewal review	\$86,500	\$86,500	\$173,000	
	Renewal review	\$43,300	\$43,300	\$86,500	
Year	Activity <sup>(d)</sup>	Number	Constant 2013	3% Discount	7% Discount
2015	First renewal review	2	\$346,000	\$326,000	\$302,000
2018	Renewal review	1	\$86,500	\$74,600	\$61,700
2019	Renewal review	2	\$173,000	\$145,000	\$115,000
2020	Renewal review	1	\$86,500	\$70,300	\$53,900
2022	Renewal review	1	\$86,500	\$66,300	\$47,100
2024	Renewal review	1	\$86,500	\$62,500	\$41,100
2025	Renewal review	1	\$86,500	\$60,700	\$38,400
2026	Renewal review	2	\$173,000	\$118,000	\$71,800
2032	Renewal review	1	\$86,500	\$49,300	\$23,900
Sum <sup>(c)</sup>			\$1,210,000	\$973,000	\$755,000

- (a) As discussed in Chapter 7, the NRC estimates that approximately 0.5 FTE, or \$86,500, would be necessary to support site-specific consideration of Waste Confidence matters in the first two ISFSI Environmental Assessments, both of which are currently under review. The NRC estimates that later ISFSI Environmental Assessments will require 0.25 FTE, or \$43,300.
- (b) The NRC assumes that licensees incur costs that are equal to those incurred by the NRC, so the total cost is double the NRC's costs.
- (c) Due to rounding, some costs may not appear to sum correctly.
- (d) Activity dates are based on license expiration dates. Currently, two site-specific ISFSI license renewal applications, Calvert Cliffs and Prairie Island, are docketed at the NRC. Therefore, the NRC assumes that these reviews will be the first reviews. Other site-specific ISFSI licenses that will expire during the 30-year analysis period are North Anna (2018), Three Mile Island Unit 2 (2019), Trojan (2019), Rancho Seco (2020), GE Morris (2022), Diablo Canyon (2024), Idaho Spent Fuel Facility (calendar year 2024, but fiscal year 2025), Humboldt Bay (calendar year 2025, but fiscal year 2026), Private Fuel Storage (2026), and Fort St. Vrain (calendar 2031, but fiscal 2032). Other facilities with site-specific ISFSIs do not require renewal by 2044. See Appendix G for more information on ISFSIs.

#### Appendix H

1

Table H-4. Estimated Costs of Generic Elements(a)

GEIS Development (applies to all alternatives except No Action)							
	FTE <sup>(b)</sup>	Contractor	Total				
Annual Cost	20	\$3,000,000	\$6,460,000				
Year <sup>(c)</sup>	Constant 2013	3% Discount	7% Discount				
2013	\$6,460,000	\$6,460,000	\$6,460,000				
2014	\$6,460,000	\$6,270,000	\$6,040,000				
Sum <sup>(d)</sup>	\$12,900,000	\$12,700,000	\$12,500,000				
Rulemaking (applies to the Proposed Action)							
	FTE <sup>(b)</sup>	Contractor	Total				
Annual Cost	3	\$0	\$519,000				
Year <sup>(c)</sup>	Constant	3% Discount	7% Discount				
2013	\$519,000	\$519,000	\$519,000				
2014	\$519,000	\$504,000	\$485,000				
Sum <sup>(d)</sup>	\$1,040,000	\$1,020,000	\$1,000,000				
Policy Statement (Applies to t	he Policy Statemen	t alternative)					
	FTE <sup>(b)</sup>	Contractor	Total				
Annual Cost	2	\$0	\$260,000				
Year <sup>(c)</sup>	Constant	3% Discount	7% Discount				
2013	\$260,000	\$260,000	\$260,000				
2014	\$260,000	\$252,000	\$243,000				
Sum <sup>(d)</sup>	\$519,000	\$511,000	\$502,000				

<sup>(</sup>a) Generic elements are those portions of the alternatives that are not directly attributable to any site-specific review.

<sup>(</sup>b) One FTE costs \$173,000.

<sup>(</sup>c) The NRC assumes that the effort necessary to develop generic elements occurs during fiscal years 2013 and 2014.

<sup>(</sup>d) Due to rounding, some costs may not appear to sum correctly.

Appendix H

Table H-5. Total Estimated Costs of Alternatives

	Constant 2013	3% Discount	7% Discount	
New reactor reviews	\$14,300,000	\$13,300,000	\$12,100,000	
Reactor license renewal	\$8,860,000	\$7,180,000	\$5,790,000	
ISFSI licensing	\$1,210,000	\$973,000	\$755,000	
Total Cost <sup>(a)</sup>	\$24,300,000	\$21,400,000	\$18,600,000	
Proposed Action (no site-spe	ecific reviews)			
	Constant 2013	3% Discount	7% Discount	
GEIS	\$12,900,000	\$12,700,000	\$12,500,000	
Rulemaking	\$1,040,000	\$1,020,000	\$1,000,000	
Total Cost <sup>(a)</sup>	\$14,000,000	\$13,800,000	\$13,500,000	
GEIS-Only Alternative (site-s	pecific reviews; pos	sible cost savings	s)	
With No Cost Savings(b)	Constant 2013	3% Discount	7% Discount	
New reactor reviews	\$14,300,000	\$13,300,000	\$12,100,000	
Reactor license renewal	\$8,860,000	\$7,180,000	\$5,790,000	
ISFSI licensing	\$1,210,000	\$973,000	\$755,000	
GEIS development	\$12,900,000	\$12,700,000	\$12,500,000	
Total Cost <sup>(a)</sup>	\$37,300,000	\$34,100,000	\$31,100,000	
With 50% Cost Savings(b)	Constant 2013	3% Discount	7% Discount	
New reactor reviews	\$7,180,000	\$6,670,000	\$6,070,000	
Reactor license renewal	\$4,430,000	\$3,590,000	\$2,900,000	
ISFSI licensing	\$606,000	\$486,000	\$378,000	
GEIS development	\$12,900,000	\$12,700,000	\$12,500,000	
Total Cost <sup>(a)</sup>	\$25,100,000	\$23,400,000	\$21,800,000	
Policy Statement Alternative	(site-specific review	s; possible cost s	avings)	
With No Cost Savings(b)	Constant 2013	3% Discount	7% Discount	
New reactor reviews	\$14,300,000	\$13,300,000	\$12,100,000	
Reactor license renewal	\$8,860,000	\$7,180,000	\$5,790,000	
ISFSI licensing	\$1,210,000	\$973,000	\$755,000	
GEIS development	\$12,900,000	\$12,700,000	\$12,500,000	
Policy statement	\$519,000	\$511,000	\$502,000	
Total Cost <sup>(a)</sup>	\$37,800,000	\$34,600,000	\$31,600,000	

#### Appendix H

1

**Table H-5**. Total Estimated Costs of Alternatives (cont'd)

Policy Statement Alternative, cont'd							
50% Cost Savings(b)	Constant 2013	3% Discount	7% Discount				
New reactor reviews	\$7,130,000	\$6,630,000	\$6,030,000				
Reactor license renewal	\$4,430,000	\$3,590,000	\$2,900,000				
ISFSI licensing	\$606,000	\$486,000	\$378,000				
GEIS development	\$12,900,000	\$12,700,000	\$12,500,000				
Policy statement	\$519,000	\$511,000	\$502,000				
Total Cost <sup>(a)</sup>	\$25,100,000	\$23,400,000	\$21,800,000				

<sup>(</sup>a) Due to rounding, some costs may not appear to sum correctly.

#### 2 References

- 3 10 CFR Part 50. Code of Federal Regulations, Title 10, Energy, Part 50, "Domestic Licensing of
- 4 Production and Utilization Facilities."
- 5 10 CFR Part 52. Code of Federal Regulations, Title 10, Energy, Part 52, "Licenses,
- 6 Certifications, and Approvals for Nuclear Power Plants."
- 7 10 CFR Part 72. Code of Federal Regulations, Title 10, Energy, Part 72, "Licensing
- 8 Requirements for the Independent Storage of Spent Nuclear Fuel, High-Level Radioactive
- 9 Waste, and Reactor-Related Greater than Class C Waste."
- 10 Office of Management and Budget (OMB). 2003. Circular A-4: Regulatory Analysis.
- 11 NRC000060, Washington, D.C. Accession No. ML11231A834.

<sup>(</sup>b) The NRC estimates that staff and applicants may reduce their efforts by as much as 50% compared to the No-Action alternative in both the GEIS-only and Policy Statement alternatives. While effort will vary in each review, the reliance on the GEIS (and policy statement) to address generic issues related to continued storage will entirely resolve concerns for some issues, while other issues may require additional effort in resolving comments, addressing site-specific litigation, or establishing that the GEIS findings are applicable to a specific licensing proceeding.