



# Criticality Analysis of Assembly Misload in a PWR Burnup Credit Cask

# AVAILABILITY OF REFERENCE MATERIALS IN NRC PUBLICATIONS

#### **NRC Reference Material**

As of November 1999, you may electronically access NUREG-series publications and other NRC records at NRC's Public Electronic Reading Room at <a href="http://www.nrc.gov/reading-rm.html">http://www.nrc.gov/reading-rm.html</a>. Publicly released records include, to name a few, NUREG-series publications; Federal Register notices; applicant, licensee, and vendor documents and correspondence; NRC correspondence and internal memoranda; bulletins and information notices; inspection and investigative reports; licensee event reports; and Commission papers and their attachments.

NRC publications in the NUREG series, NRC regulations, and *Title 10, Energy*, in the Code of *Federal Regulations* may also be purchased from one of these two sources.

 The Superintendent of Documents U.S. Government Printing Office Mail Stop SSOP Washington, DC 20402–0001 Internet: bookstore.gpo.gov Telephone: 202-512-1800 Fax: 202-512-2250

 The National Technical Information Service Springfield, VA 22161–0002 www.ntis.gov 1–800–553–6847 or, locally, 703–605–6000

A single copy of each NRC draft report for comment is available free, to the extent of supply, upon written request as follows:

Address: U.S. Nuclear Regulatory Commission

Office of Administration

Mail, Distribution and Messenger Team

Washington, DC 20555-0001

E-mail: DISTRIBUTION@nrc.gov

Facsimile: 301-415-2289

Some publications in the NUREG series that are posted at NRC's Web site address <a href="http://www.nrc.gov/reading-rm/doc-collections/nuregs">http://www.nrc.gov/reading-rm/doc-collections/nuregs</a> are updated periodically and may differ from the last printed version. Although references to material found on a Web site bear the date the material was accessed, the material available on the date cited may subsequently be removed from the site.

#### Non-NRC Reference Material

Documents available from public and special technical libraries include all open literature items, such as books, journal articles, and transactions, *Federal Register* notices, Federal and State legislation, and congressional reports. Such documents as theses, dissertations, foreign reports and translations, and non-NRC conference proceedings may be purchased from their sponsoring organization.

Copies of industry codes and standards used in a substantive manner in the NRC regulatory process are maintained at—

The NRC Technical Library Two White Flint North 11545 Rockville Pike Rockville, MD 20852–2738

These standards are available in the library for reference use by the public. Codes and standards are usually copyrighted and may be purchased from the originating organization or, if they are American National Standards, from—

American National Standards Institute 11 West 42<sup>nd</sup> Street New York, NY 10036–8002 www.ansi.org 212–642–4900

Legally binding regulatory requirements are stated only in laws; NRC regulations; licenses, including technical specifications; or orders, not in NUREG-series publications. The views expressed in contractor-prepared publications in this series are not necessarily those of the NRC.

The NUREG series comprises (1) technical and administrative reports and books prepared by the staff (NUREG–XXXX) or agency contractors (NUREG/CR–XXXX), (2) proceedings of conferences (NUREG/CP–XXXX), (3) reports resulting from international agreements (NUREG/IA–XXXX), (4) brochures (NUREG/BR–XXXXX), and (5) compilations of legal decisions and orders of the Commission and Atomic and Safety Licensing Boards and of Directors' decisions under Section 2.206 of NRC's regulations (NUREG–0750).

**DISCLAIMER:** This report was prepared as an account of work sponsored by an agency of the U.S. Government. Neither the U.S. Government nor any agency thereof, nor any employee, makes any warranty, expressed or implied, or assumes any legal liability or responsibility for any third party's use, or the results of such use, of any information, apparatus, product, or process disclosed in this publication, or represents that its use by such third party would not infringe privately owned rights.





# Criticality Analysis of Assembly Misload in a PWR Burnup Credit Cask

Manuscript Completed: May 2004 Date Published: January 2008

Prepared by J.C. Wagner

Oak Ridge National Laboratory Managed by UT-Batelle, LLC P.O. Box 2008 Oak Ridge, TN 37831-6170

D. Barto, NRC Project Manager

NRC Job Code B0009

. . . . 

### **ABSTRACT**

The Interim Staff Guidance on burnup credit (ISG-8) for spent fuel in storage and transportation casks, issued by the Nuclear Regulatory Commission's Spent Fuel Project Office, recommends a burnup measurement for each assembly to confirm the reactor record and compliance with the assembly burnup value used for loading acceptance. This recommendation is intended to prevent unauthorized loading (misloading) of assemblies due to inaccuracies in reactor burnup records and/or improper assembly identification, thereby ensuring that the appropriate subcritical margin is maintained. This report presents a computational criticality safety analysis of the consequences of misloading fuel assemblies in a highcapacity cask that relies on burnup credit for criticality safety. The purpose of this report is to provide a quantitative understanding of the effects of fuel misloading events on safety margins. A wide variety of fuel-misloading configurations are investigated and results are provided for informational purposes. This report does not address the likelihood of occurrence for any of the misload configurations considered. For representative, qualified burnup-enrichment combinations, with and without fission products included, misloading two assemblies that are underburned by 75% results in an increase in  $k_{eff}$  of 0.025-0.045, while misloading four assemblies that are underburned by 50% also results in an increase in  $k_{eff}$  of 0.025-0.045. For the cask and conditions considered, a reduction in burnup of 20% in all assemblies results in an increase in  $k_{eff}$  of less than 0.035. Misloading a single fresh assembly with 3, 4, or 5 wt%  $^{235}$ U enrichment results in an increase in  $k_{eff}$  of  $\sim$ 0.02, 0.04, or 0.06, respectively. The report concludes with a summary of these and other important findings, as well as a discussion of relevant issues that should be considered when assessing the appropriate role of burnup measurements.

Generic Communication Containing No Information Collections:

This Generic Letter (Bulletin, RIS, etc.) does not contain any information collections and, therefore, is not subject to the requirements of the Paperwork Reduction Act of 1995 (44 U.S.C. 3501 et seq.).

		•				
			•		•	
						•
					•	
		,				•
		•	•		. •	
			•			
			•			
				•		
	·					
			•	•		
	٠					
	•					
		•	•			
				•	•	
					•	
•						
•						
						•
			•			
	·			,		
						·
		• .		·		


# **CONTENTS**

	Page
ABSTRACT	
LIST OF FIGURES	vii
LIST OF TABLES	ix
ACKNOWLEDGEMENTS	<b>x</b> i
ABBREVIATIONS	xiii
1 INTRODUCTION	1
2 EFFECT OF MISLOAD ON REACTIVITY	3
2.1 COMPUTATIONAL METHODS AND MODELS	3
2.2 ANALYSIS AND RESULTS	7
2.2.1 Misloading Conditions Involving Underburned Fuel	8
2.2.2 Misloading Conditions Involving Fresh Fuel	14
3 DISCUSSION AND CONCLUSIONS	21
4 RECOMMENDATIONS	23
REFERENCES	25

,	
·	

# LIST OF FIGURES

		rage
Figure 1	Radial cross section of one quarter of the KENO V.a model of the GBC-32 cask	5
Figure 2	Cross-sectional view of assembly cell in KENO V.a model of the GBC-32 cask	5
Figure 3	Illustration of the misloaded assembly positions (indicated by an "X") within the GBC-32 cask that were assumed for this analysis	6
Figure 4	Loading curves for the two sets of nuclides considered.	8
Figure 5	Δk effect as a function of the number of misloaded assemblies for various cases involving underburned fuel, using the Set 1 nuclides	10
Figure 6	Δk effect as a function of the percentage of required burnup for cases involving 1-4 misloaded assemblies, using the Set 1 nuclides	11
Figure 7	Δk effect as a function of the number of misloaded assemblies for various cases involving underburned fuel, using the Set 2 nuclides	12
Figure 8	Δk effect as a function of the percentage of required burnup for cases involving 1–4 misloaded assemblies, using the Set 2 nuclides	13
Figure 9	Δk effect as a function of the percentage of required burnup for cases involving a systematic error in burnup for all 32 assemblies	14
Figure 10	Δk effect as a function of the number of misloaded assemblies for various cases involving fresh fuel, using the Set 1 nuclides	16
Figure 11	Δk effect as a function of enrichment for cases involving 1–4 misloaded fresh fuel assemblies, using the Set 1 nuclides.	17
Figure 12	Δk effect as a function of the number of misloaded assemblies for various cases involving fresh fuel, using the Set 2 nuclides.	18
Figure 13	Δk effect as a function of enrichment for cases involving 1–4 misloaded fresh fuel assemblies, using the Set 2 nuclides	19
Figure 14	Δk effect of misloading a single fresh assembly with 5 wt% <sup>235</sup> U enrichment in different locations within the GBC-32 cask. The results correspond to the burnup-enrichment combination of 45 GWd/MTU and 3.66 wt% <sup>235</sup> U and the Set 1 nuclides	20



# LIST OF TABLES

		<u>Page</u>
Table 1	Summary of parameters used for the depletion calculations	3
Table 2	Nuclide sets used for the analysis	7
Table 3	Reference burnup and enrichment combinations used for evaluating the effects of assembly misloading events	8



### **ACKNOWLEDGEMENTS**

The author is grateful to the staff of the U.S. Nuclear Regulatory Commission (NRC) Division of Spent Fuel Storage and Transport for their support of this work and their direction and review. In particular, gratitude is expressed to C. J. Withee of the NRC for his review and thoughtful comments and suggestions. Appreciation is also expressed to the Oak Ridge National Laboratory (ORNL) reviewers of this document, C. V. Parks and S. M. Bowman. The careful formatting of this document by A. F. Rice is also appreciated.

				·						
			•							
									•	
			•	·.						
					٠			٠		
			•					•		
			· ·							
•						×	·			
		•								
			,			. •	•			
					÷				•	
						,				
	•									
									. •	

## **ABBREVIATIONS**

BAA burnable absorbers assemblies

BPRs burnable poison rods

GBC-32 generic 32 PWR-assembly

ISG-8 Interim Staff Guidance on burnup credit

ORNL Oak Ridge National Laboratory

PWR pressurized water reactor

SNF spent nuclear fuel

WE Westinghouse Electric

								•	•
				,					
				*			•		
				•					
	•								
									•
									,
			•						
									•
					*				
					•				
			•						
						•			
					•				
•									
		•		•					
						•			
								•	
									·
								•	
		4							
					•				
								`	
							•		·

#### 1 INTRODUCTION

The reduction in reactivity that occurs with fuel burnup is due to the change in concentration (net reduction) of fissile nuclides and the production of actinide and fission-product neutron absorbers. The concept of taking credit for the reduction in reactivity due to fuel burnup in a criticality safety evaluation is commonly referred to as burnup credit. The final product of a burnup-credit safety evaluation is a loading curve, which specifies loading criteria in terms of the minimum required assembly burnup as a function of initial assembly enrichment. A loading curve represents combinations of burnup and initial enrichment that correspond to a limiting value of the effective neutron multiplication factor  $(k_{eff})$  for a given configuration (e.g., a cask). Assemblies with insufficient burnup, as compared with the loading curve, are not acceptable for loading.

The Nuclear Regulatory Commission (NRC) Spent Fuel Project Office has issued Interim Staff Guidance<sup>1</sup> on burnup credit (ISG-8) for pressurized water reactor (PWR) spent nuclear fuel (SNF) in dry storage and transportation casks. This guidance recommends a measurement of assembly burnup for each assembly to confirm the reactor record and the assembly burnup value used for loading acceptance. This recommendation is intended to prevent unauthorized loading (misloading) of assemblies due to inaccuracies in reactor burnup records and/or improper assembly identification, thereby ensuring that the appropriate subcritical margin is maintained. The purpose of this report is to provide a better understanding of the effects of fuel-misloading events on criticality safety margins, which could aid in assessing the appropriate role for burnup measurements.

Misloading of an underburned fuel assembly causes an increase in reactivity. The extent of the increase is dependent on several factors, but is dominated by the amount by which the actual assembly burnup is less than the minimum burnup value for loading acceptance and the position of the assembly. Using a full cask model of a relevant high-capacity cask design, burnup-credit analyses are presented to investigate the effect of misloading both underburned (burnup below the minimum burnup value for loading acceptance) and fresh fuel assemblies. The analysis considers two representative burnup points on cask loading curves developed with and without the principal fission products present and includes an investigation of (1) the effect of misloading conditions involving underburned fuel (burnup values that are 90, 80, 50, 25, 10, and 0% of the minimum value required by the loading curve); (2) the effect of misloading conditions involving fresh fuel (2, 3, 4, and 5 wt% <sup>235</sup>U); and (3) for each scenario, the effect of misloading multiple (1, 2, 3, and 4) assemblies. The investigation of misloading underburned fuel assembly burnup, while the investigation of misloading events involving inaccurate reactor records for assembly burnup, while the investigation of misloading fresh fuel with different enrichment values provides estimates for worst-case misloading events, potentially due to improper assembly identification. However, quantification of the probability of such misloading events is beyond the scope of this report.

Note that the analyses presented in this report may not be applicable to high-leakage cask designs like truck casks. Also, misloading events involving assemblies with more reactive axial burnup profiles than assumed in the safety analysis are not addressed in this study, but have been considered elsewhere. The potential impact of such misloading events may be mitigated by careful selection of bounding axial burnup profiles for the safety analysis.

. ( . . . . . 

#### 2 EFFECT OF MISLOAD ON REACTIVITY

#### 2.1 COMPUTATIONAL METHODS AND MODELS

The computational methods necessary for this analysis include codes for depletion and criticality simulation. The recently developed STARBUCS sequence, which automates burnup-credit analyses by coupling depletion and criticality modules of SCALE, as used for this analysis. In particular, STARBUCS couples the following SCALE code modules to achieve the automation: ARP, ORIGEN-S, CSASI, WAX, and KENO. The ARP code prepares cross sections for each burnup step based on interpolation for fuel enrichment and midcycle burnup from a user-supplied ARP library that contains problem-dependent cross sections. For this analysis, problem-specific ARP libraries were generated with the SAS2H sequence of SCALE. All SAS2H calculations utilized the SCALE 44-group (ENDF/B-V) library. The depletion calculations were performed using the operational parameters summarized in Table 1, which result in a conservative prediction of  $k_{eff}$  (i.e.,  $k_{eff}$  is overestimated with respect to typical SNF parameters). The sensitivity of  $k_{eff}$  to variations in these parameters is discussed in Refs. 5 and 6.

Table 1 Summary of parameters used for the depletion calculations

Parameter	Value/Representation				
Fuel temperature (K)	1100				
Moderator temperature (K)	610				
Clad temperature (K)	620				
Power density (MW/MTU)	60				
Moderator boron concentration (ppm)	1000				
Burnable poison rods (BPRs)	Maximum number (24) of Westinghouse Electric (WE) burnable absorbers assemblies (BAA) rods present during the entire depletion.*				

<sup>\*</sup> J. C. Wagner and C. V. Parks, *Parametric Study of the Effect of Burnable Poison Rods for PWR Burnup Credit*, NUREG/CR-6761 (ORNL/TM-2000/373), U.S. Nuclear Regulatory Commission, Oak Ridge National Laboratory, March 2002.

Using an ARP-generated cross-section library, ORIGEN-S performs the depletion calculations to generate fuel compositions for the burnup and decay time associated with each axial fuel region. Subsequently, the CSASI module is called to automate resonance self-shielding and prepare macroscopic fuel cross sections for each axial region. Finally, the STARBUCS module executes the three-dimensional (3-D) KENO V.a Monte Carlo criticality code using the generated axially varying macroscopic cross-section library. To ensure proper convergence and reduce statistical uncertainty, the KENO V.a calculations simulated 1100 generations, with 2000 neutron histories per generation, and skipped the first 100 generations before averaging; thus, each calculated  $k_{\it eff}$  value is based on 2 million neutron histories. The criticality calculations utilized the SCALE 238-group cross-section library, which is primarily based on ENDF/B-V data.

The determination of burnup-enrichment combinations for a burnup-credit loading curve requires a series of depletion and criticality (STARBUCS) calculations associated with an iterative search and/or interpolation. This process is automated via an iterative search capability<sup>7</sup> that allows repeated STARBUCS calculations to be performed, using a least-squares analysis of the results to automatically adjust enrichment until a desired  $k_{eff}$  value is obtained within a desired tolerance for a user-supplied series of burnup steps. For this work, loading curves were generated for a target  $k_{eff}$  value of 0.940 and a convergence criterion of  $\pm 0.002$ . Thus, the loading curves shown in this report correspond to  $k_{eff} = 0.940$  with a tolerance band of  $\pm 0.002$ . Selected burnup-enrichment combinations from the loading curves were used as reference conditions for the investigation of assembly misloading events.

A generic 32 PWR-assembly (GBC-32) cask<sup>8</sup> was used for this analysis. The GBC-32 design was previously developed to provide a reference cask configuration that is representative of typical high-capacity rail casks being considered by industry, and thus is considered to be a relevant and appropriate configuration for the analyses presented in this report. The boron loading in the Boral panels in the GBC-32 cask model is 0.0225 g <sup>10</sup>B/cm<sup>2</sup>. Detailed specifications for the GBC-32 cask are provided in Ref. 8. In all cases considered for this analysis, the GBC-32 cask is assumed to be fully flooded with full-density water.

The reference fuel design used in the GBC-32 cask is the WE 17 × 17 fuel assembly; dimensional specifications are available in Ref. 8. With the exception of the misloaded assemblies for the various misloading configurations considered, all of the assemblies in the cask model are the same (i.e., the same initial enrichment, burnup, and cooling time). For all assemblies in all cases, WE 17 × 17 fuel and a cooling period of 5 years are assumed. Cross-sectional views of the reference computational model (i.e., without any misloaded assemblies present), as generated by KENO V.a, are shown in Figures 1 and 2. Consistent with the specification in Ref. 8, the model represents the active fuel length as 18 equally spaced axial regions to enable representation of the variation in axial composition due to burnup. Although the axial burnup profile is known to be dependent on total accumulated burnup, a single axial burnup profile was used throughout this analysis. The bounding axial burnup suggested in Ref. 9 for PWR fuel with assembly-averaged discharge burnup greater than 30 GWd/MTU was used throughout this study. Because the effect of horizontal variations in burnup has been shown to be small, 6 and thus is not expected to influence the findings of this study, uniform horizontal burnup was assumed.

As mentioned, misloading of an underburned fuel assembly causes an increase in reactivity. The exact magnitude of the increase may be dependent on several factors, including cask design, assembly design, assembly irradiation conditions, post-irradiation cooling time, assembly enrichment, assembly burnup, and assembly position within the cask. However, the magnitude of the increase is dominated by the amount by which the actual assembly burnup is less than the minimum burnup value for loading acceptance and the position of the assembly within the cask. Therefore, a variety of cases involving misloading of underburned assemblies, including cases involving misloading of assemblies with no burnup (i.e., with fresh fuel), are considered. For all cases involving misloading, the misloaded assemblies are assumed to be in the central position(s) to provide a bounding estimate of the effect. Figure 3 illustrates the misloaded assembly positions within the GBC-32 cask that were assumed for this analysis. To evaluate the potential dependency on the nuclides included in the criticality analysis, separate calculations were performed with the following sets of nuclides: (1) the principal actinides and (2) the principal actinides and fission products. The actinide and fission product nuclides considered are listed in Table 1 and are consistent with those identified in Ref. 10 as being the most important for criticality calculations. For all other potentially dependent factors, representative conditions were assumed (i.e., a representative high-capacity cask design, representative burnup credit depletion conditions, representative fuel assembly specifications, and a 5-year cooling time).

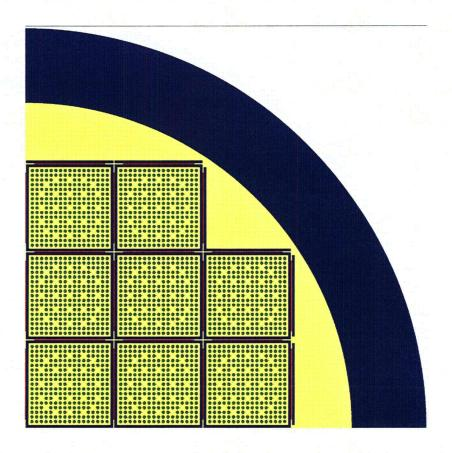


Figure 1. Radial cross section of one quarter of the KENO V.a model of the GBC-32 cask.

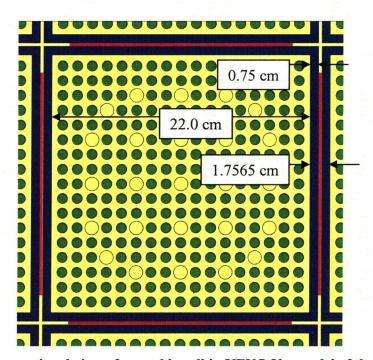


Figure 2. Cross-sectional view of assembly cell in KENO V.a model of the GBC-32 cask.

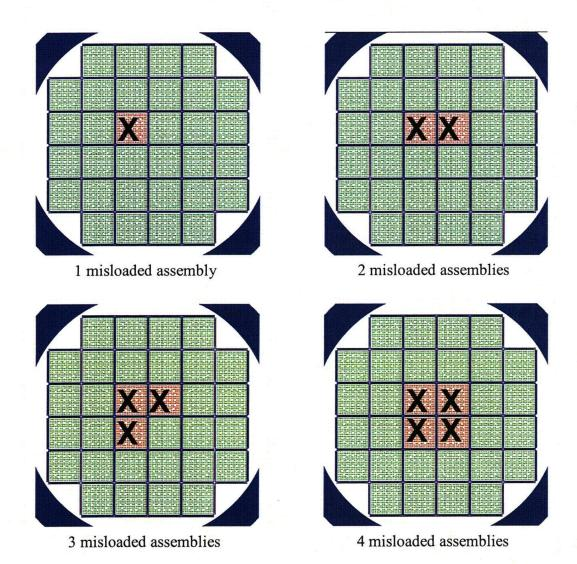


Figure 3. Illustration of the misloaded assembly positions (indicated by an "X") within the GBC-32 cask that were assumed for this analysis.

Table 2 Nuclide sets used for the analysis

			Set 1:	Principal a	ctinides (1	0 total)			
U-234	U-235	U-238	Pu-238	Pu-239	Pu-240	Pu-241	Pu-242	Am-241	O <sup>†</sup>
		Set 2:	Principal	actinides ar	nd fission p	roducts (29	total)	,	
U-234	U-235	U-236	U-238	Pu-238	Pu-239	Pu-240	Pu-241	Pu-242	Am-241
Am-243	Np-237	Mo-95	Tc-99	Ru-101	Rh-103	Ag-109	Cs-133	Sm-147	Sm-149
Sm-150	Sm-151	Sm-152	Nd-143	Nd-145	Eu-151	Eu-153	Gd-155	$O_{\mathfrak{f}}$	

<sup>&</sup>lt;sup>†</sup>Oxygen is neither an actinide nor a fission product, but is included in this list because it is an integral part of the fuel, and hence included in the calculations.

#### 2.2 ANALYSIS AND RESULTS

The computational methods and models described in the previous subsection were used to quantify the effect of misloading on  $k_{eff}$ , and the analyses are presented in this subsection. The analysis considers two representative burnup points from cask loading curves based on the principal actinides with and without the principal fission products present, and includes an investigation of the effect of misloading conditions involving (1) underburned fuel (burnup values that are 90, 80, 50, 25, 10, and 0% of the minimum value required by the loading curve); (2) fresh fuel (2, 3, 4, and 5 wt%  $^{235}$ U); and (3) multiple (1, 2, 3, and 4) assemblies.

The investigation of misloading underburned assemblies provides estimates of the effect of misloading events involving inaccurate reactor records for assembly burnup, while the investigation of misloading fresh fuel with different enrichment values provides estimates for worst-case misloading events, potentially due to improper assembly identification. Although no attempt is made herein to quantify the probability of such misloading events,  $^{11}$  others have estimated that the probability of a single misloading can be as high as  $10^{-3}$  and as low as  $10^{-5}$  for a large cask. If it is valid to assume that multiple misloading events in a single cask are statistically independent, the probability of misloading n assemblies can be estimated by raising the probability of a single misloading to the power n.

The first step in this analysis was to determine fuel burnup and enrichment combinations that (1) yield a  $k_{eff}$  value consistent with regulatory recommendations<sup>12,13</sup> for a criticality safety evaluation and (2) are representative of discharged SNF. Based on a review of SNF discharge data, <sup>14</sup> burnup values of 30 and 45 GWd/MTU were selected for consideration. Subsequently, loading curves were generated for each of the two nuclide sets considered (see Table 2) to determine the corresponding enrichment values. The loading curves, which correspond to  $k_{eff} = 0.940 \pm 0.002$ , are shown in Figure 4. The burnup-enrichment combinations used as reference conditions for investigating the potential effects of assembly misloading events are taken directly from the loading curves in Figure 4 and are listed in Table 3.

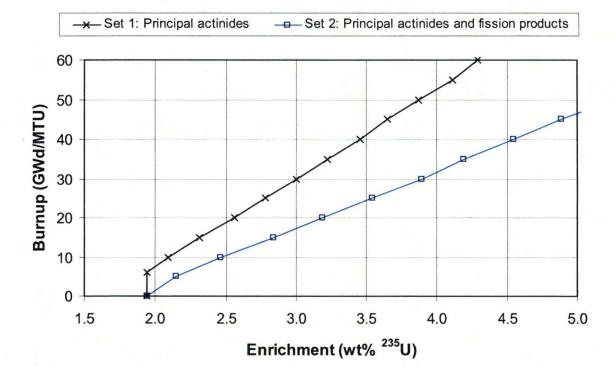


Figure 4. Loading curves for the two sets of nuclides considered.

Table 3 Reference burnup and enrichment combinations<sup>†</sup> used for evaluating the effects of assembly misloading events

Burnup	Enrichment (wt% <sup>235</sup> U)						
(GWd/MTU)	Set 1: Principal actinides	Set 2: Principal actinides and fission products					
30	3.00	3.88					
45	3.66	4.89					

<sup>&</sup>lt;sup>†</sup>The reference burnup and enrichment combinations correspond to a  $k_{eff}$  value of  $0.940 \pm 0.002$  in the GBC-32 cask for the conditions described in Section 2.1.

#### 2.2.1 Misloading Conditions Involving Underburned Fuel

To investigate the effect of misloading conditions involving underburned fuel, calculations were performed for misloads of 1–4 assemblies with burnup values that are 90, 80, 50, 25, 10, and 0% (fresh) of the minimum value required by the loading curve. The underburned assemblies that actually have some burnup were modeled with axially varying burnup. However, axially varying burnup is not applicable to assemblies without burnup, and hence, the fuel compositions are axially uniform for those cases. The large variation in burnup values and the number of misloaded assemblies is analyzed for informational purposes; a judgment has not been made as to whether the conditions considered here represent credible misloading events. The credibility of such events must be determined elsewhere.

Using the principal actinides (Set 1 nuclides from Table 2) and the corresponding reference burnupenrichment combinations from Table 3, the effects of misloading assemblies with burnup values below the value required by the loading curve are shown in Figure 5. The results are presented in terms of the difference in  $k_{eff}$  values ( $\Delta k$ ) between a given case involving fuel misloading and the reference conditions (without fuel misloading). For the same conditions, the results are plotted as a function of the burnup reduction in Figure 6 to enable estimates of the effect for other underburned values.

For a given percentage of the required burnup value (e.g., 50%), the effect is larger for the burnupenrichment combination with higher burnup (i.e., the case for 45 GWd/MTU) because the actual burnup reduction is larger (in terms of GWd/MTU) and the initial enrichment is higher. For the two burnupenrichment combinations considered, misloading one assembly with 0% of the required burnup (fresh) results in an increase in  $k_{eff}$  of 0.02-0.035. Misloading two assemblies that are underburned by 75% results in an increase in  $k_{eff}$  of 0.02-0.035. Likewise, misloading four assemblies that are underburned by 50% also results in an increase in  $k_{eff}$  of 0.025-0.035. Note that the conditions considered here involve the misloaded assemblies placed in the most reactive (central) positions within the cask (see Figure 3).

To investigate the effect of including the principal fission products, the above calculations were repeated using the principal actinides and fission products (Set 2 nuclides from Table 2) and the corresponding reference burnup-enrichment combinations from Table 3. The results are shown in Figures 7 and 8. Because the reactivity reduction due to burnup is increased with the inclusion of the principal fission products, the impact of burnup reductions is also larger, as compared to the cases without fission products present. For example, misloading one assembly with 0% of the required burnup (fresh) results in an increase in  $k_{eff}$  of 0.035–0.055, as compared to 0.02–0.035 for the actinide-only case. Misloading two assemblies underburned by 75% or four assemblies underburned by 50% results in an increase in  $k_{eff}$  of 0.035–0.045. For higher burnup values, which correspond to higher enrichment values, the increase in  $k_{eff}$  will be larger.

Finally, to evaluate the effect of a systematic, non-conservative error in burnup for all assemblies, calculations were performed for various burnup reductions in all 32 assemblies. The results plotted in Figure 9 quantify the increase in  $k_{eff}$  as a function of the percentage of the required minimum burnup. A notable conclusion from this figure is that for all variations considered, a reduction in burnup of 20% in all assemblies results in an increase in  $k_{eff}$  of less than 0.035.

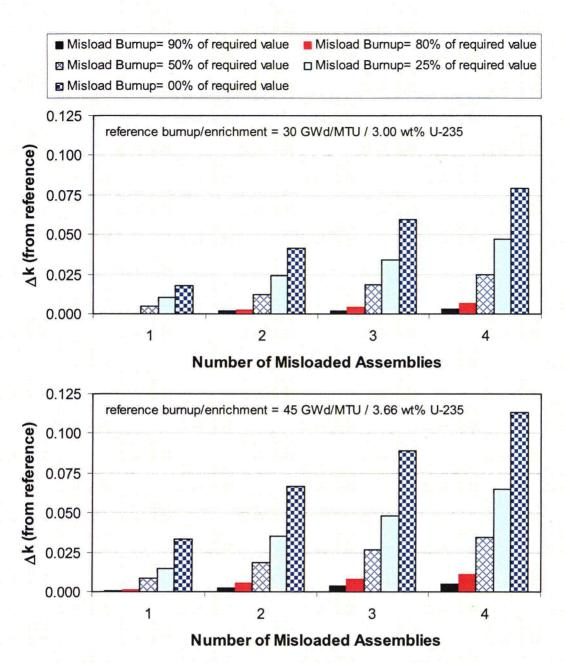


Figure 5. Δk effect as a function of the number of misloaded assemblies for various cases involving underburned fuel, using the Set 1 nuclides.

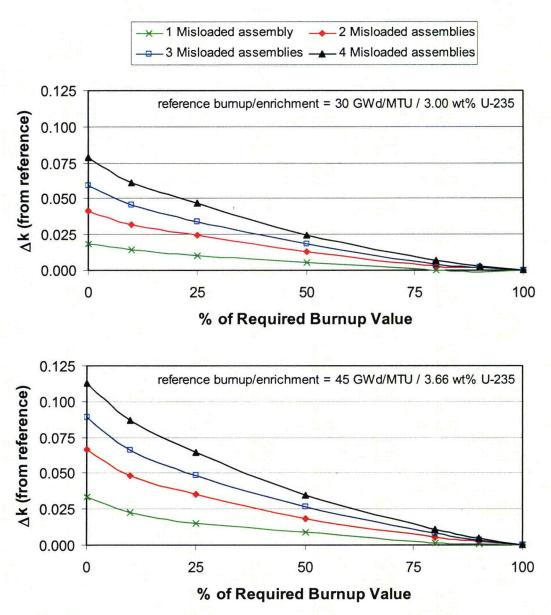


Figure 6. Δk effect as a function of the percentage of required burnup for cases involving 1–4 misloaded assemblies, using the Set 1 nuclides.

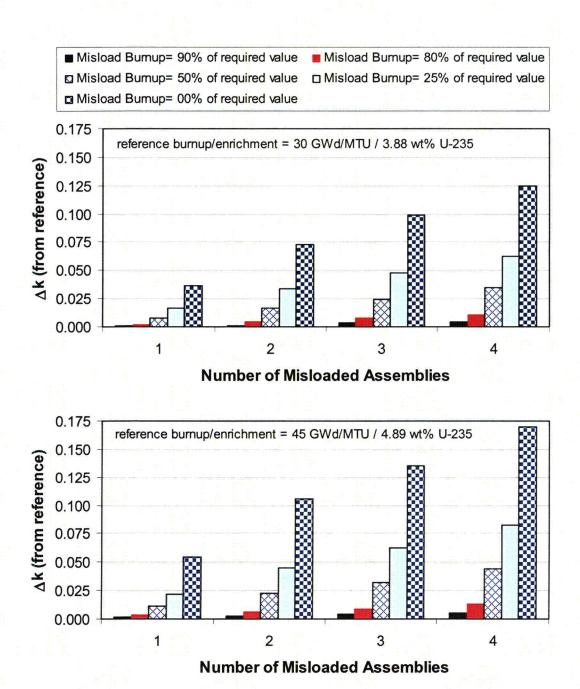


Figure 7.  $\Delta k$  effect as a function of the number of misloaded assemblies for various cases involving underburned fuel, using the Set 2 nuclides.

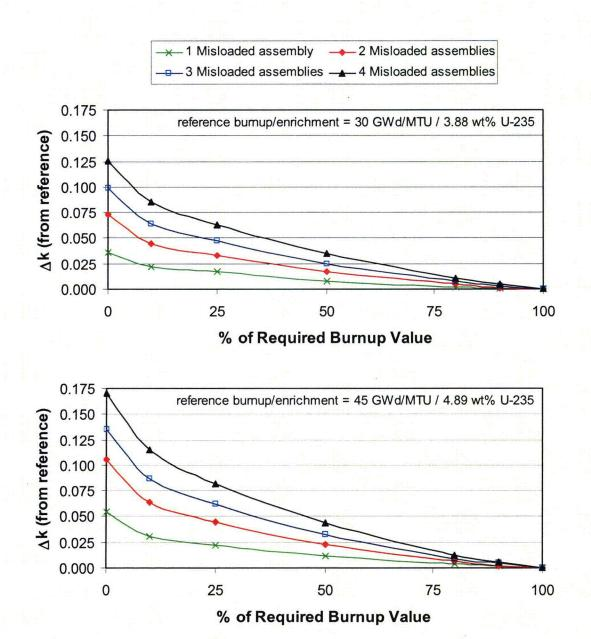


Figure 8. Δk effect as a function of the percentage of required burnup for cases involving 1-4 misloaded assemblies, using the Set 2 nuclides.

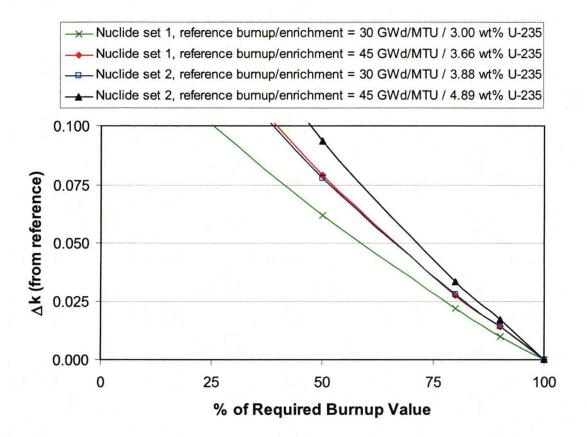


Figure 9. Δk effect as a function of the percentage of required burnup for cases involving a systematic error in burnup for all 32 assemblies.

### 2.2.2 Misloading Conditions Involving Fresh Fuel

To investigate the effect of misloading conditions involving fresh fuel assemblies, calculations were performed for misloads of 1–4 assemblies with enrichments between 2.0 and 5.0 wt% <sup>235</sup>U. The large variation in enrichment values and the number of misloaded assemblies were analyzed for informational purposes; one should not infer that the conditions considered here were assessed for their probability of occurrence. The credibility of such events must be determined elsewhere.

Using the principal actinides (Set 1 nuclides from Table 2) and the corresponding reference burnupenrichment combinations from Table 3, the effects of misloading fresh fuel assemblies are shown in Figure 10. For the same conditions, the results are plotted as a function of fuel enrichment in Figure 11 to enable estimates of the effect on  $k_{eff}$  as a function of enrichment and the number of misloaded assemblies.

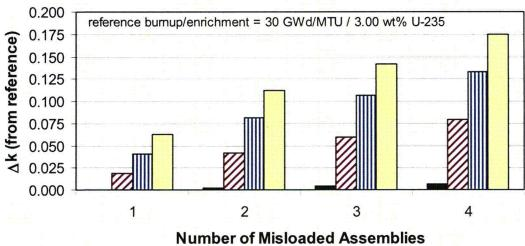
For the cases considered, the effects of misloading fresh fuel assemblies are not highly dependent on the burnup-enrichment combination, as each burnup-enrichment combination corresponds to the same value of  $k_{eff}$  and the misloaded fresh fuel assemblies are not dependent on the reference burnup-enrichment combination. The results indicate that misloading a single fresh assembly with 3, 4, or 5 wt%  $^{235}$ U enrichment results in an increase in  $k_{eff}$  of  $\sim$ 0.02, 0.04, or 0.06, respectively. Misloading two fresh assemblies with 5 wt%  $^{235}$ U enrichment results in an increase in  $k_{eff}$  of more than 0.10.

To investigate the effect of including the principal fission products, the above calculations were repeated using the principal actinides and fission products (Set 2 nuclides from Table 2) and the

corresponding reference burnup-enrichment combinations from Table 3. The results are shown in Figures 12 and 13. Because the burnup-enrichment combinations correspond to the same value of  $k_{eff}$  and the misloaded fresh fuel assemblies are not dependent on the reference burnup-enrichment combination or the nuclides included in the spent fuel compositions, the results with the fission products present are nearly identical to the actinide-only results (i.e., the results are not dependent upon the presence of the fission products).

This analysis assumes that the misloaded assemblies are placed in the most reactive (central) positions within the cask (see Figure 3). The effect of misloading a single fresh assembly with 5 wt%  $^{235}$ U enrichment in different locations within the GBC-32 cask is shown graphically in Figure 14. Although the results shown correspond to the reference actinide-only, burnup-enrichment combination of 45 GWd/MTU and 3.66 wt%  $^{235}$ U, the  $\Delta k$  results were found to be insensitive to the burnup-enrichment combination considered or the presence of the principal fission products. Hence, the results in Figure 14 are representative of the other cases considered.





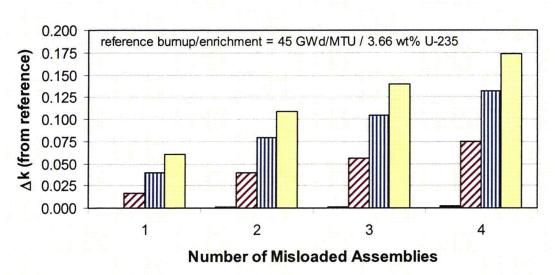


Figure 10. Δk effect as a function of the number of misloaded assemblies for various cases involving fresh fuel, using the Set 1 nuclides.

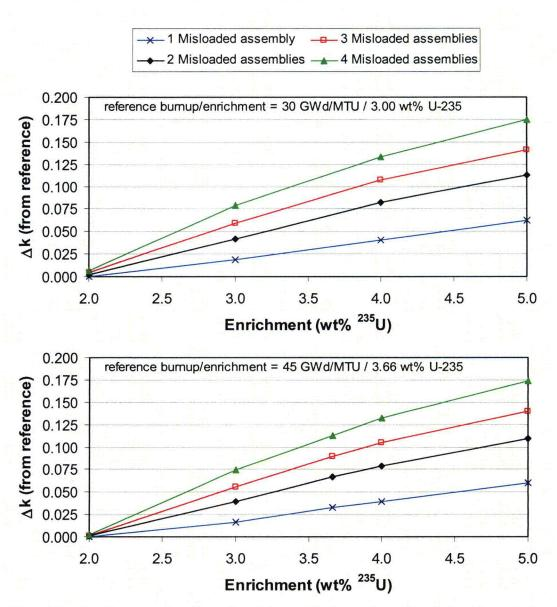


Figure 11. Δk effect as a function of enrichment for cases involving 1-4 misloaded fresh fuel assemblies, using the Set 1 nuclides.

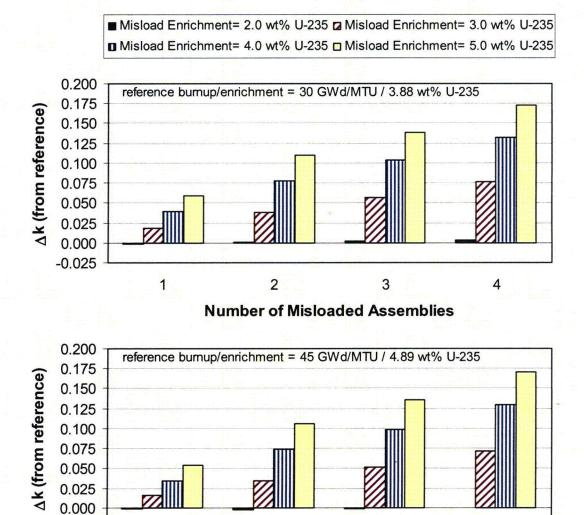


Figure 12. Δk effect as a function of the number of misloaded assemblies for various cases involving fresh fuel, using the Set 2 nuclides.

**Number of Misloaded Assemblies** 

-0.025

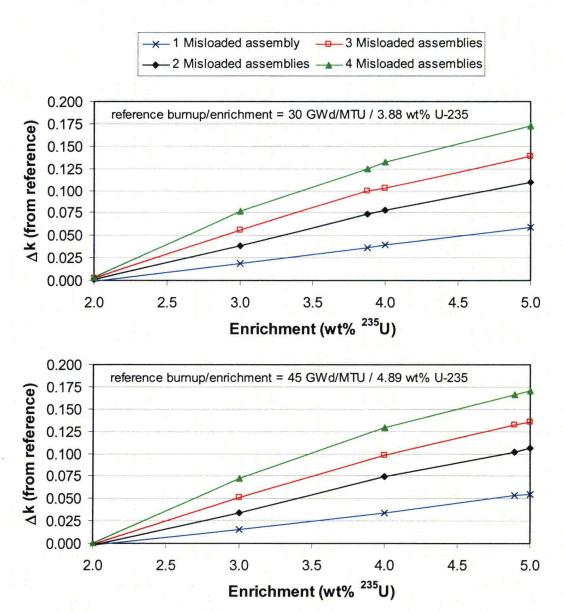


Figure 13. Δk effect as a function of enrichment for cases involving 1-4 misloaded fresh fuel assemblies, using the Set 2 nuclides.

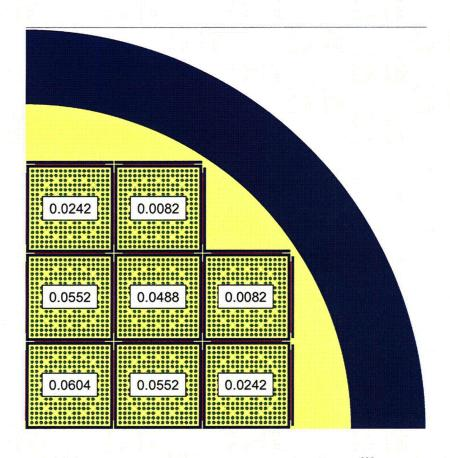


Figure 14. Δk effect of misloading a single fresh assembly with 5 wt% <sup>235</sup>U enrichment in different locations within the GBC-32 cask. The results correspond to the burnup-enrichment combination of 45 GWd/MTU and 3.66 wt% <sup>235</sup>U and the Set 1 nuclides.

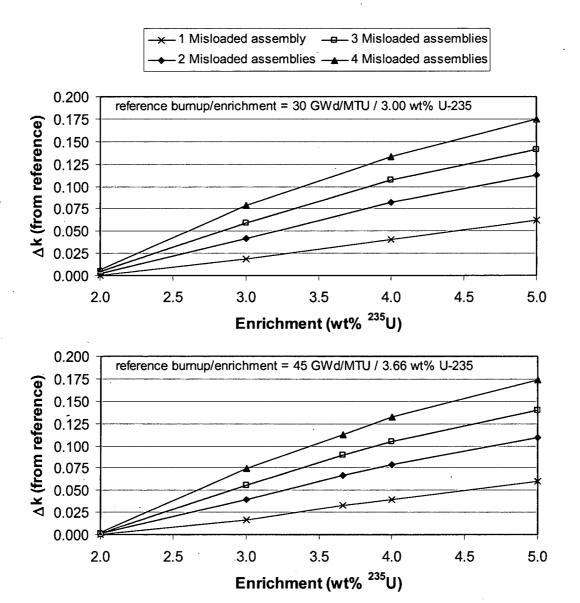
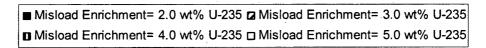
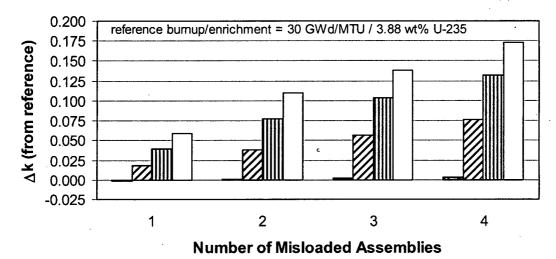


Figure 11.  $\Delta k$  effect as a function of enrichment for cases involving 1-4 misloaded fresh fuel assemblies, using the Set 1 nuclides.





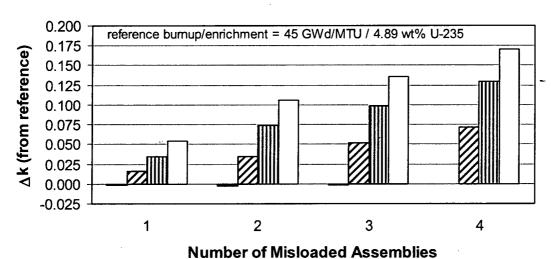


Figure 12. Δk effect as a function of the number of misloaded assemblies for various cases involving fresh fuel, using the Set 2 nuclides.

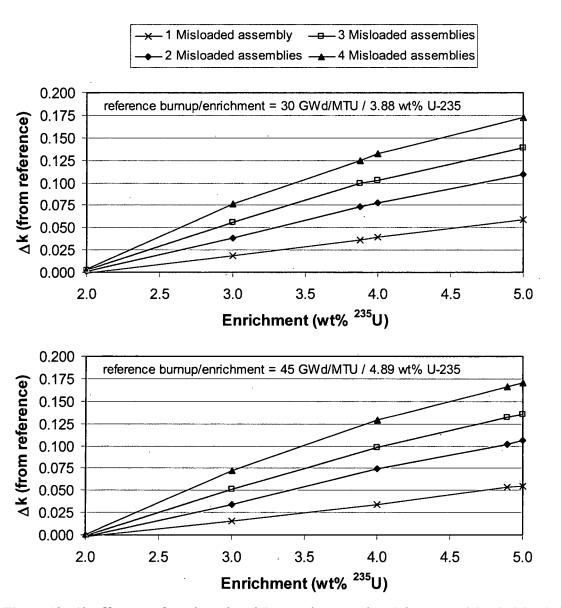


Figure 13.  $\Delta k$  effect as a function of enrichment for cases involving 1-4 misloaded fresh fuel assemblies, using the Set 2 nuclides.

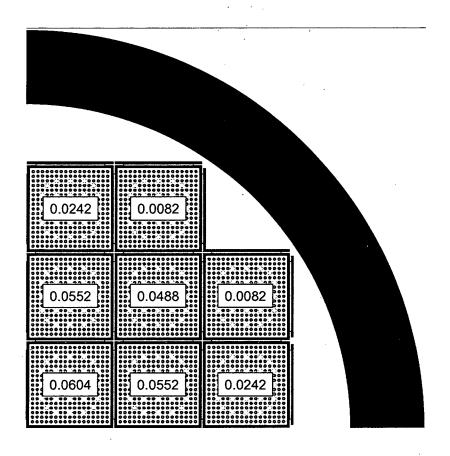


Figure 14. Δk effect of misloading a single fresh assembly with 5 wt% <sup>235</sup>U enrichment in different locations within the GBC-32 cask. The results correspond to the burnup-enrichment combination of 45 GWd/MTU and 3.66 wt% <sup>235</sup>U and the Set 1 nuclides.

## 3 DISCUSSION AND CONCLUSIONS

The analysis presented in the previous section investigated the effect of a wide variety of misloading conditions for a high-capacity cask that relies on burnup credit for criticality safety. In particular, the increases in  $k_{eff}$  and associated consequences to the subcritical safety margin were quantified for misloading events involving underburned and fresh fuel assemblies. The analyses are based on a high-capacity rail-type cask, and hence may not be applicable to high-leakage cask designs (e.g., truck casks). Also, misloading events involving assemblies with more reactive axial burnup profiles than assumed in the safety analysis were not addressed in this study, but have been considered elsewhere.<sup>2</sup>

For representative, qualified burnup-enrichment combinations and actinide-only burnup credit analysis assumptions, it was found that misloading one assembly with 0% of the required burnup (fresh) results in an increase in  $k_{eff}$  of 0.02–0.035 over the range of burnup values considered. Likewise, misloading two assemblies that are underburned by 75% results in an increase in  $k_{eff}$  of 0.025–0.035, while misloading four assemblies that are underburned by 50% also results in an increase in  $k_{eff}$  of 0.025–0.035. Because the reactivity reduction due to burnup is increased with the inclusion of fission products, the impact of underburned fuel is also larger, as compared with corresponding cases without fission products present. Consequently, misloading one assembly with 0% of the required burnup (fresh) results in an increase in  $k_{eff}$  of 0.035-0.055, as compared with 0.02–0.035 for the actinide-only case. Misloading two assemblies underburned by 75% or four assemblies underburned by 50% results in an increase in  $k_{eff}$  of 0.035–0.045. For all cases considered, four simultaneous misloads involving 20% reduced burnup result in a maximum increase in  $k_{eff}$  of 0.0125. Another notable observation is that for the cask and conditions considered, a reduction in burnup of 20% in all assemblies results in an increase in  $k_{eff}$  of less than 0.035.

For misload conditions involving fresh fuel assemblies, the results indicate that misloading a single fresh assembly with 3, 4, or 5 wt%  $^{235}$ U enrichment results in an increase in  $k_{eff}$  of ~2, 4, or 6%, respectively. Notably, a single fresh fuel assembly with 5.0 wt%  $^{235}$ U enrichment loaded into the cask center will result in an increase in  $k_{eff}$  of more than 0.05, while misloading two fresh 5 wt%  $^{235}$ U assemblies results in an increase in  $k_{eff}$  of more than 0.10. Because the burnup-enrichment combinations correspond to the same value of  $k_{eff}$  and the misloaded fresh fuel assemblies are not dependent on the reference burnup-enrichment combination or the nuclides included in the spent fuel compositions, these results were not dependent upon the presence of fission products. Throughout this analysis the misloaded assemblies were placed in the most reactive (central) positions within the cask (see Figure 3). Therefore, the impact of misloading assemblies into noncentral positions (e.g., nearer to the radial cask periphery) is bounded by the cases considered herein.

The results of this study could be used in a larger process to assess the role of burnup measurements in loading operations for high-capacity casks that rely on burnup credit for criticality safety. Such a process would likely also consider a number of other relevant factors, such as the accuracy of reactor assembly burnup data, the probability of various misloading events, the available understanding of the physics and operational process, the subcritical margin needed to assure safety, and the number and probability of concurrent events required to reach an unsafe condition. Information on the accuracy of utility spent fuel burnup records for a Westinghouse PWR is available in Ref. 15. Also note that for actinide-only burnup credit, consistent with ISG-8, there is an inherent but unquantified additional margin of safety due to the presence of fission products.

A number of principles and practices for addressing abnormal and/or unlikely events in the implementation of criticality safety for other applications may have relevance to this situation. The applicability of such principles and practices to the fuel misloading events should be reviewed.

		·				
				·		
·						
			•			
	•					
				÷		
٠.						
					•	

## 4 RECOMMENDATIONS

This report provides the changes in  $k_{eff}$  that can result from a wide variety of postulated fuel misloading events in a high-capacity burnup credit rail cask. This quantitative information will help in understanding the impact of such events on the subcritical margin and aid in assessing the appropriate role for burnup measurements in assuring safety.

Ensuing activities seeking to assess the appropriate role of burnup measurements should consider the following factors:

- estimates of misloading probabilities and characteristics;
- the effect of misloading events on the subcritical margin (i.e., results of this investigation);
- the subcritical margin needed to assure safety;
- available understanding of the physics and the operation process;
- the accuracy of reactor records for assembly burnup; and
- relevant criticality safety practices and principles.

Assessing the role of burnup measurements for all types of burnup credit casks (e.g., truck casks) will require additional studies such as that presented here.

## REFERENCES

- 1. NRC "Spent Fuel Project Office Interim Staff Guidance 8, Rev. 2: Burnup Credit in the Criticality Safety Analyses of PWR Spent Fuel in Transport and Storage Casks," U.S. Nuclear Regulatory Commission, September 27, 2002.
- J. C. Wagner, M. D. DeHart, and C. V. Parks, Recommendations for Addressing Axial Burnup in PWR Burnup Credit, NUREG/CR-6801 (ORNL/TM-2001/273), U.S. Nuclear Regulatory Commission, Oak Ridge National Laboratory, March 2003.
- 3. I. C. Gauld and S. M. Bowman, STARBUCS: A Prototypic SCALE Control Module for Automated Criticality Safety Analysis Using Burnup Credit, NUREG/CR-6748 (ORNL/TM-2001/33), U.S. Nuclear Regulatory Commission, Oak Ridge National Laboratory, October 2001.
- 4. SCALE: A Modular Code System for Performing Standardized Computer Analyses for Licensing Evaluation, NUREG/CR-0200, Rev. 6 (ORNL/ NUREG/CSD-2/R6), Vols. I-III, 2000.
- 5. M. D. DeHart, Sensitivity and Parametric Evaluations of Significant Aspects of Burnup Credit for PWR Spent Fuel Packages, ORNL/TM-12973, Oak Ridge National Laboratory, May 1996.
- 6. J. C. Wagner and C. E. Sanders, Assessment of Reactivity Margins and Loading Curves for PWR Burnup Credit Cask Designs, NUREG/CR-6800, (ORNL/TM-2002/6), U.S. Nuclear Regulatory Commission, Oak Ridge National Laboratory, March 2003.
- 7. I. C. Gauld and C. E. Sanders, "Development and Applications of a Prototypic SCALE Control Module for Automated Burnup Credit Analysis," *Proc. 2001 ANS Embedded Topical Meeting on Practical Implementation of Nuclear Criticality Safety*, Reno, NV, Nov. 11–15, 2001, 35238.pdf (2001).
- 8. J. C. Wagner, Computational Benchmark for Estimation of Reactivity Margin from Fission Products and Minor Actinides in PWR Burnup Credit, NUREG/CR-6747 (ORNL/TM-2000/306), U.S. Nuclear Regulatory Commission, Oak Ridge National Laboratory, October 2001.
- 9. Topical Report on Actinide-Only Burnup Credit for PWR Spent Nuclear Fuel Packages, DOE/RW-0472, Rev. 2, U.S. Department of Energy, Office of Civilian Radioactive Waste Management, September 1998.
- 10. C. V. Parks, M. D. DeHart, and J. C. Wagner, *Review and Prioritization of Technical Issues Related to Burnup Credit for LWR Fuel*, NUREG/CR-6665 (ORNL/TM-1999/303), U.S. Nuclear Regulatory Commission, Oak Ridge National Laboratory, February 2000.
- 11. EPRI, Fission Product Benchmarking for Burnup Credit Applications: Progress Report, report no. 1002879, Electric Power Research Institute, Palo Alto, CA, December 2002.
- 12. NRC, Standard Review Plan for Dry Cask Storage Systems, NUREG-1536, U.S. Nuclear Regulatory Commission, January 1997.
- 13. NRC, Standard Review Plan for Transportation Packages for Spent Nuclear Fuel Final Report, NUREG-1617, U.S. Nuclear Regulatory Commission, March 2000.
- 14. IEA, "Nuclear Fuel Data," Form RW-859, Energy Information Administration, 2000.
- 15. EPRI, Determination of the Accuracy of Utility Spent Fuel Burnup Records Final Report, EPRI TR-112054, July 1999.

		•		
				•
•				,
		•		
		•		
		•		
			,	
·				
	· .			
			·	
				•
				•
	•			
•				
•				
		•		
				•

NRC FORM 335 U.S. NUCLEAR REGULATORY COMMISSION (9-2004) NRCMD 3.7	REPORT NUMBER     (Assigned by NRC, Add Vol., Supp., Rev., and Addendum Numbers, if any.)		
BIBLIOGRAPHIC DATA SHEET			
(See instructions on the reverse)  NUREG/CR- ORNL/TM-20			
2. TITLE AND SUBTITLE	3. DATE REPO	RT PUBLISHED	
Criticality Analysis of Assembly Misload in a PWR Burnup Credit Cask	MONTH	YEAR	
	January	2008	
	4. FIN OR GRANT NU	MBER	
	B00	009	
5. AUTHOR(S)	6. TYPE OF REPORT		
J. C. Wagner	Took	-iool	
		nical	
	7. PERIOD COVERED	(Inclusive Dates)	
8. PERFORMING ORGANIZATION - NAME AND ADDRESS (If NRC, provide Division, Office or Region, U.S. Nuclear Regulatory Comm provide name and mailing address.)	ission, and mailing address	; if contractor,	
Oak Ridge National Laboratory		,	
Managed by UT-Battelle, LLC	•		
PO Box 2008, Bldg. 5700, MS-6170	·		
Oak Ridge, TN 37831-6170 USA  9. SPONSORING ORGANIZATION - NAME AND ADDRESS (If NRC, type "Same as above"; if contractor, provide NRC Division, Office of	Region, U.S. Nuclear Regi	ulatory Commission,	
and mailing address.) Division of Spent Fuel Storage and Transport			
Office of Nuclear Material Safety and Safeguards		4	
U.S. Nuclear Regulatory Commission		:	
Washington, DC 20555-0001			
10. SUPPLEMENTARY NOTES		,	
Andrew B. Barto, NRC Project Manager			
The Interim Staff Guidance on burnup credit (ISG-8) for spent fuel in storage and transportation measurement for each assembly to confirm the reactor record and compliance with the assembly acceptance. This recommendation is intended to prevent unauthorized loading (misloading) of in reactor burnup records and/or improper assembly identification, thereby ensuring the approp maintained. This report presents a computational criticality safety analysis of the consequence in a high-capacity cask that relies on burnup credit for criticality safety. The purpose of this rep understanding of the effects of fuel misloading events on safety margins. A wide variety of fuel investigated and results are provided for informational purposes. This report does not address any of the misload configurations considered. The report concludes with a summary of importad discussion of relevant issues that should be considered when assessing the appropriate role of	oly burnup value us assemblies due to riate subcritical ma s of misloading fue ort is to provide a misloading config the likelihood of on the findings, as wel	sed for loading inaccuracies argin is el assemblies quantitative urations are ccurrence for l as a	
12. KEY WORDS/DESCRIPTORS (List words or phrases that will assist researchers in locating the report.)	13 AVAII ARI	ITY STATEMENT	
	13. AVAILABILITY STATEMENT unlimited		
burnup credit, criticality safety, spent fuel, transportation, burnup verification	14. SECURITY CLASSIFICATION		
	(This Page)		
		nclassified	
	(This Report	) nclassified	
	<b></b>	R OF PAGES	
	16. PRICE		

	•							
•	·							
		· · · · · · · · · · · · · · · · · · ·						
			. ,					
				,				
							•	
							. ,	
					•			
						•		
				٠				•
						•		
					·			
				•				
			•					•
		•						
								,
•						•		

	•		
·			
		•	







UNITED STATES
NUCLEAR REGULATORY COMMISSION
WASHINGTON, DC 20555-0001

OFFICIAL BUSINESS