Appendix A Photographs from the Effects of Temperature on Stem Lubricants Testing




Figure A-42. New Exxon Nebula EP1 was used for the elevated temperature testing.




Figure A-43. After testing, the EP1 had changed from tan to brown and had hardened.




Figure A-44. After testing, the EP1 had hardened inside the stem nut.

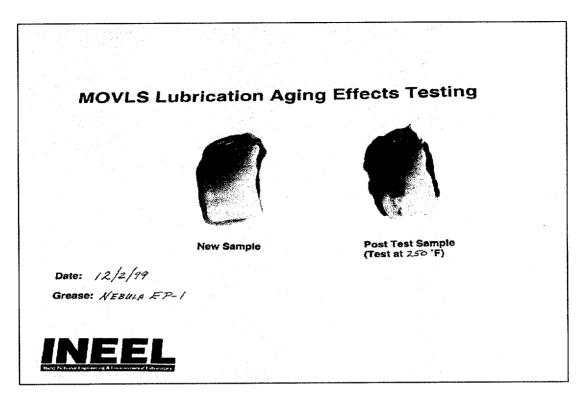


Figure A-45. Nebula EP1 smear comparison.




Figure A-46. After testing, the EP1 had changed from tan to brown and had hardened.




Figure A-47. EP1 smear.




Figure A-48. New Chevron SRI was used for the elevated temperature testing.




Figure A-49. A thin coat of SRI was applied each stem.




Figure A-50. After testing, the SRI had changed to dark brown and hardened.




Figure A-51. Chevron SRI smear comparison.

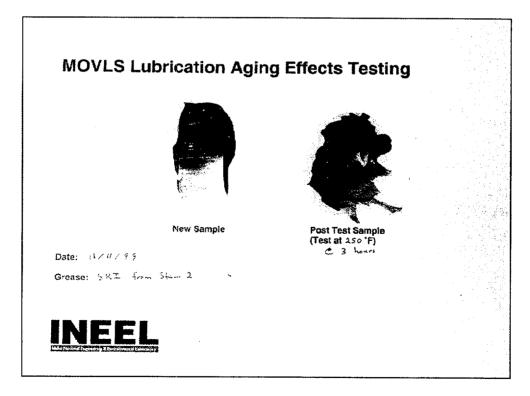


Figure A-52. After several days, the oil absorption into the paper indicates similar oil content.




Figure A-53. New Mobil MobilGrease 28 was used for the elevated temperature testing.

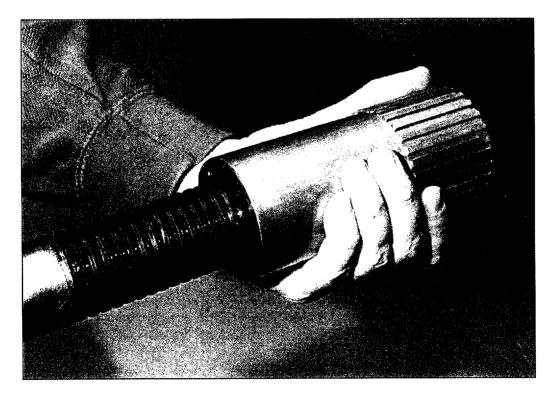


Figure A-54. A thin coat of M28 was applied to each stem.




Figure A-55. After testing, the M28 had changed almost to black and had hardened.




Figure A-56. Mobil 28 smear comparison.

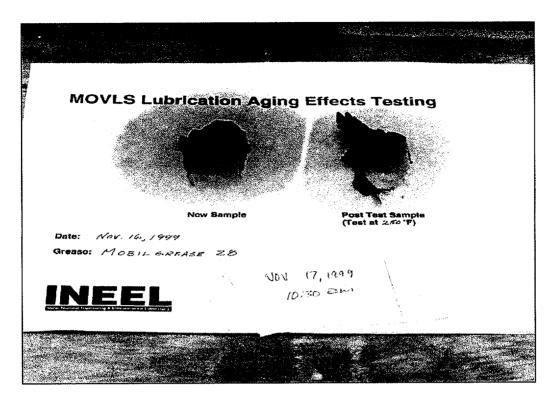


Figure A-57. After several days, the radius of absorption is half the new sample.




Figure A-58. New SWEPCO Moly 101 was used for the elevated temperature testing.

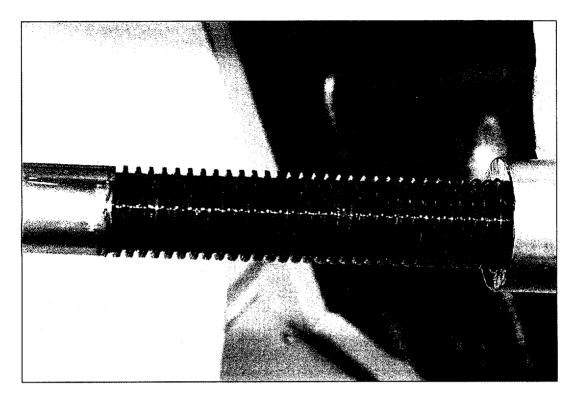


Figure A-59. A thin coat of Moly 101 was applied to each stem.




Figure A-60. After testing, the Moly 101 had thickened.




Figure A-61. After testing, the Moly 101 had thickened.

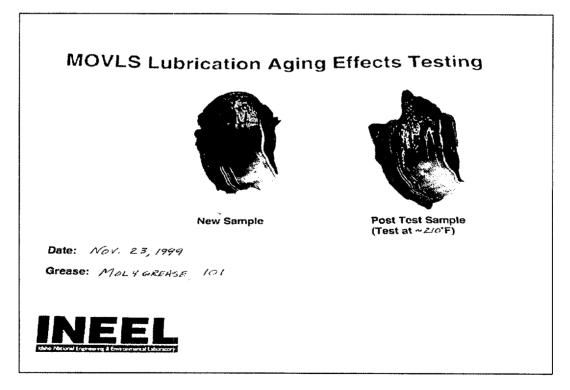


Figure A-62. Moly 101 smear comparison.




Figure A-63. New LOCTITE N-5000 Anti-Seize was used for the elevated temperature testing.




Figure A-64. After testing, the N-5000 had separated and moved down the stem.




Figure A-65. After testing, the N-5000 had separated and dripped from the stem nut.




Figure A-66. The N-5000 above the stem nut travel appeared to be unchanged.




Figure A-67. Several drips of clear and silver-colored portions of the N-5000 landed on the stem spacer.




Figure A-68. N-5000 smear comparison.

Appendix B

Change in Friction at Elevated Temperature

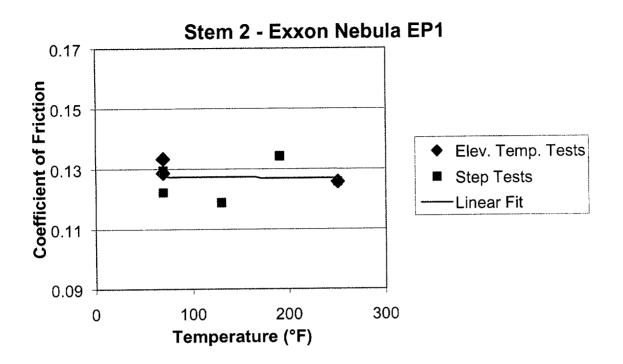


Figure B-1. The change in stem nut friction for stem 2 with EP1 at elevated temperature.

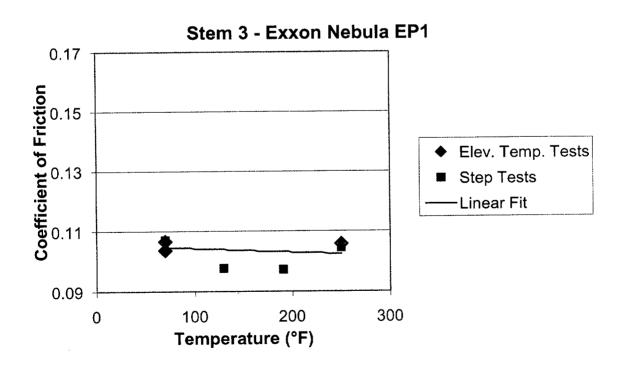


Figure B-2. The change in stem nut friction for stem 3 with EP1 at elevated temperature.

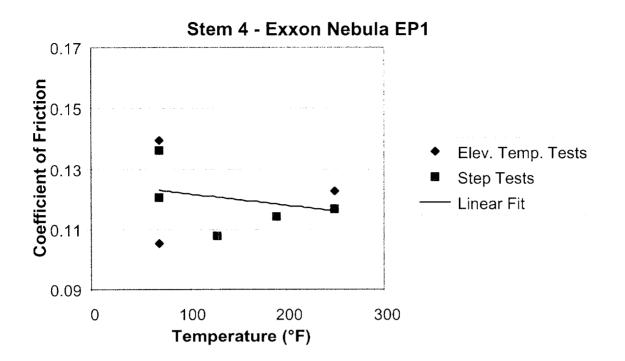


Figure B-3. The change in stem nut friction for stem 4 with EP1 at elevated temperature.

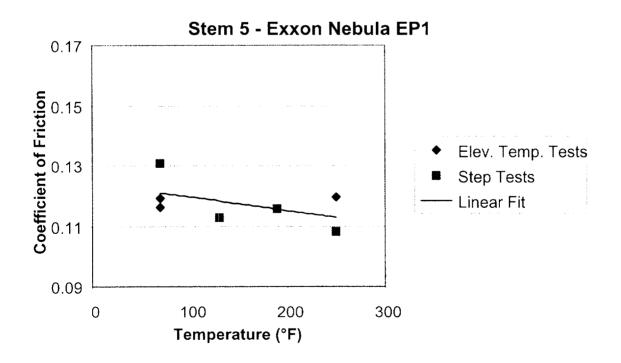


Figure B-4. The change in stem nut friction for stem 5 with EP1 at elevated temperature.

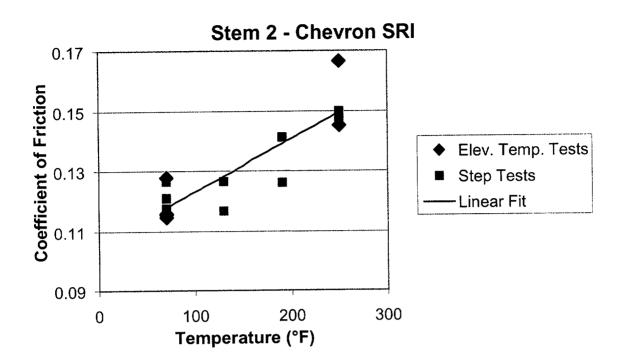


Figure B-5. The change in stem nut friction for stem 2 with SRI at elevated temperature.

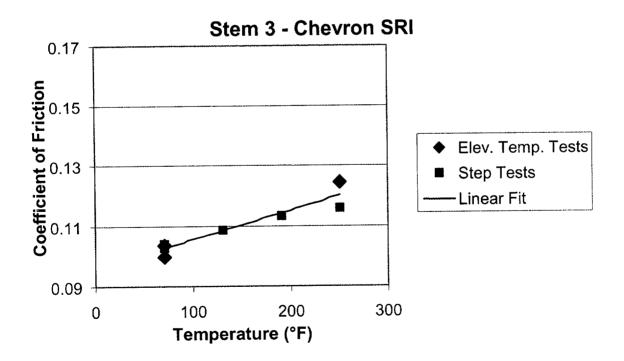


Figure B-6. The change in stem nut friction for stem 3 with SRI at elevated temperature.

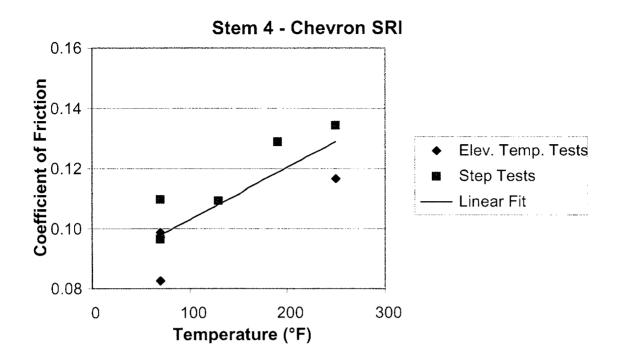


Figure B-7. The change in stem nut friction for stem 4 with SRI at elevated temperature.

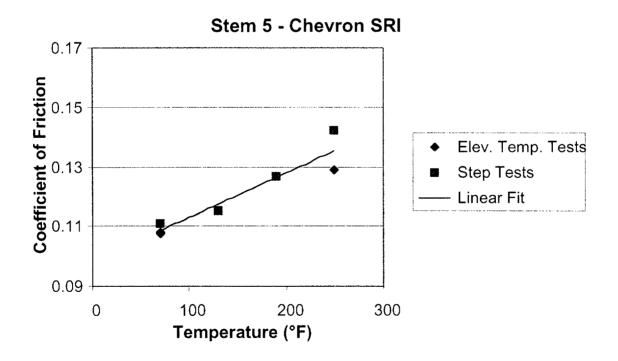


Figure B-8. The change in stem nut friction for stem 5 with SRI at elevated temperature.

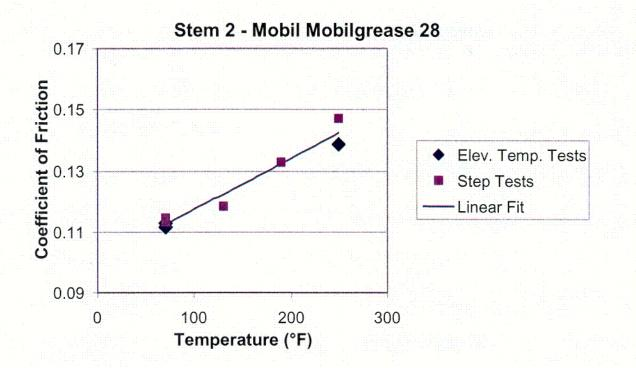
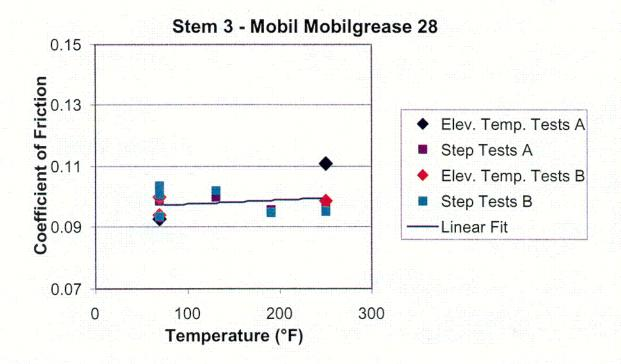


Figure B-9. The change in stem nut friction for stem 2 with Mobil 28 at elevated temperature.





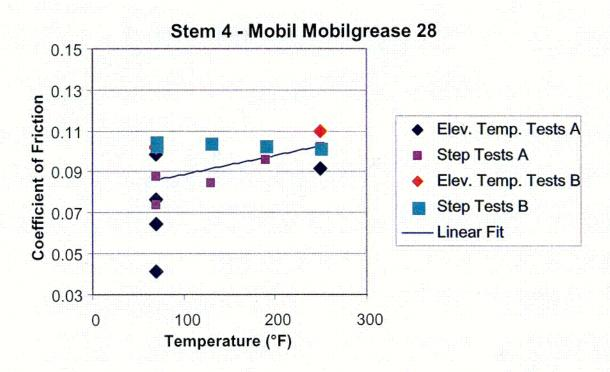
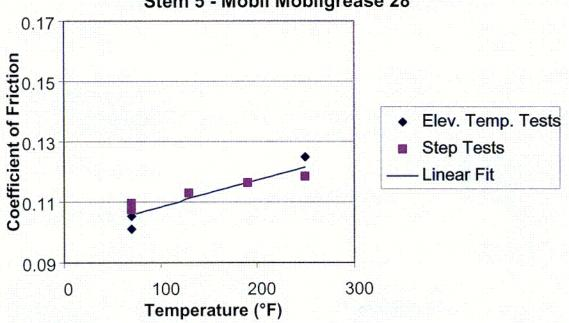
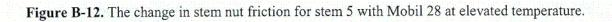


Figure B-11. The change in stem nut friction for stem 4 with Mobil 28 at elevated temperature.







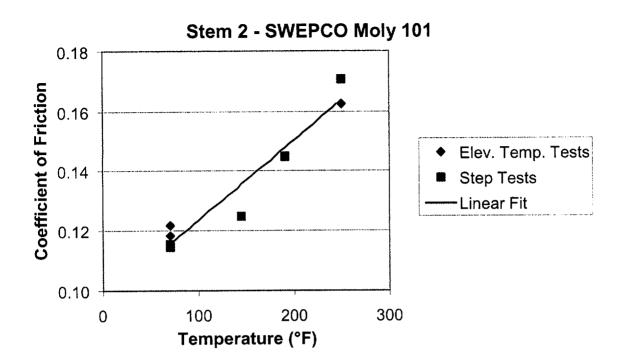


Figure B-13. The change in stem nut friction for stem 2 with Moly 101 at elevated temperature.

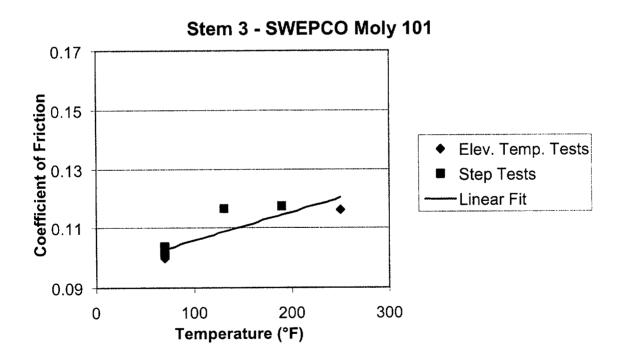


Figure B-14. The change in stem nut friction for stem 3 with Moly 101 at elevated temperature.

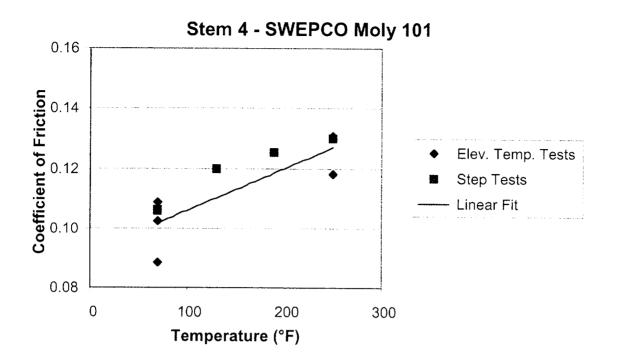


Figure B-15. The change in stem nut friction for stem 4 with Moly 101 at elevated temperature.

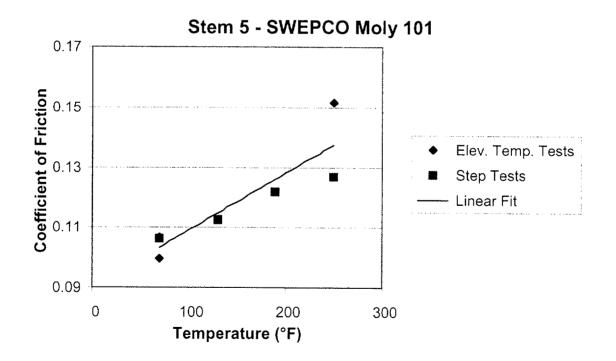


Figure B-16. The change in stem nut friction for stem 5 with Moly 101 at elevated temperature.

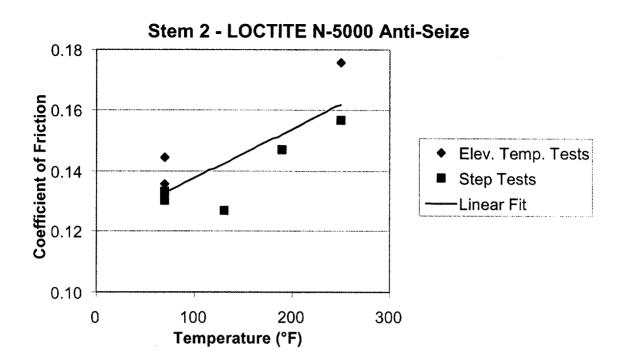


Figure B-17. The change in stem nut friction for stem 2 with N-5000 at elevated temperature.

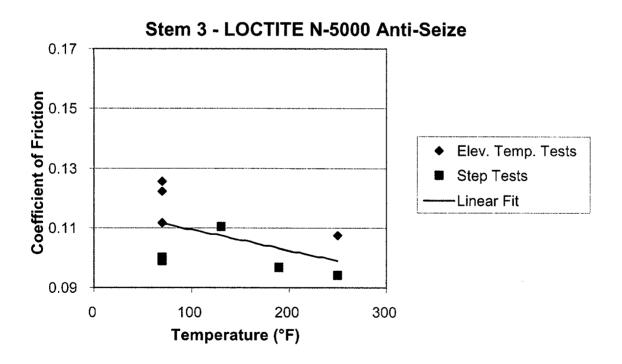


Figure B-18. The change in stem nut friction for stem 3 with N-5000 at elevated temperature.

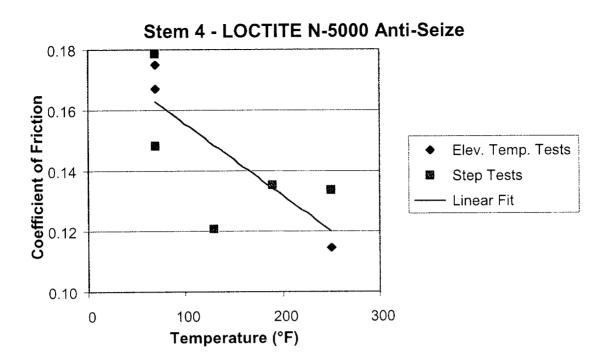


Figure B-19. The change in stem nut friction for stem 4 with N-5000 at elevated temperature.

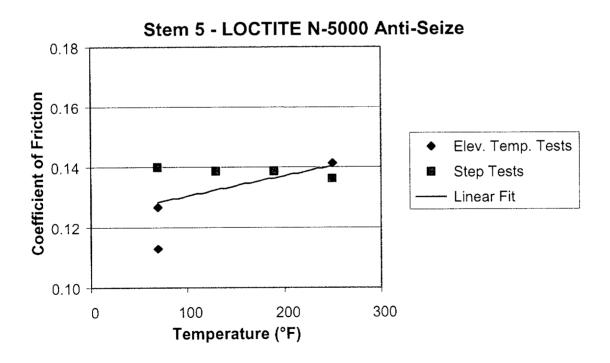
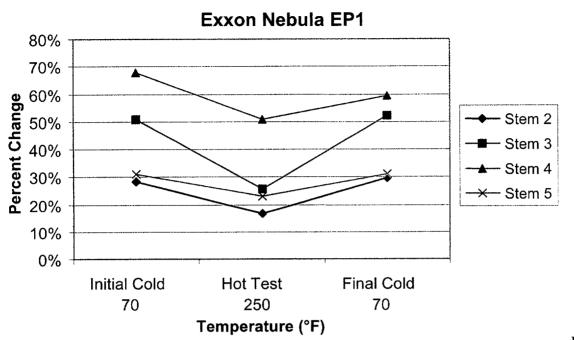


Figure B-20. The change in stem nut friction for stem 5 with N-5000 at elevated temperature.

Appendix C

End of Stroke Friction Behavior



Figure

C-1. End of stroke friction behavior for the single step tests with Exxon Nebula EP1.

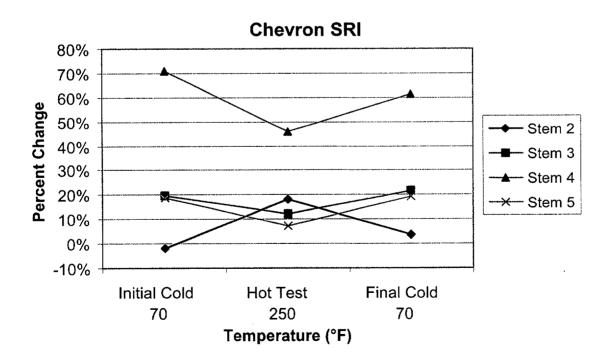


Figure C-2. End of stroke friction behavior for the single step tests with Chevron SRI.

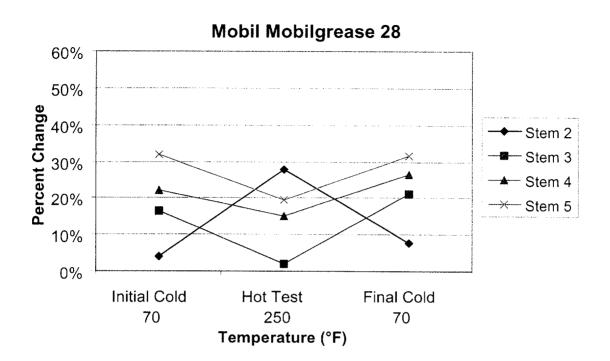


Figure C-3. End of stroke friction behavior for the single step tests with Mobil Mobilgrease 28.

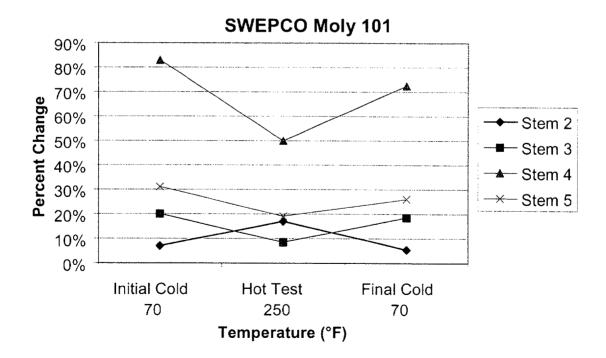


Figure C-4. End of stroke friction behavior for the single step tests with SWEPCO Moly 101.

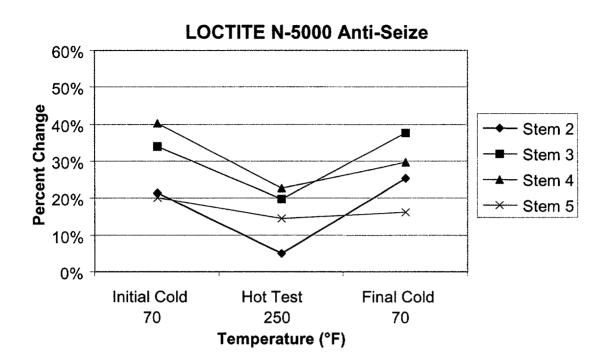


Figure C-5. End of stroke friction behavior for the single step tests with LOCTITE N-5000 Anti-Seize.

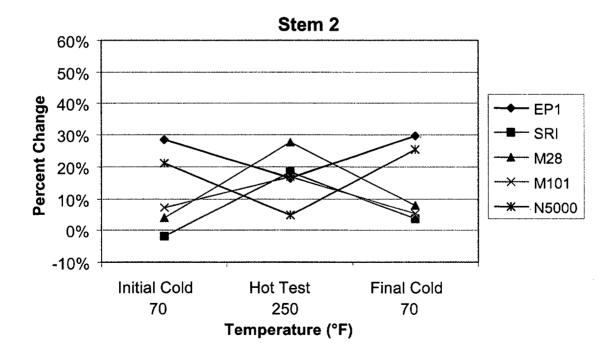


Figure C-6. End of stroke friction behavior for the single step tests with Stem 2.

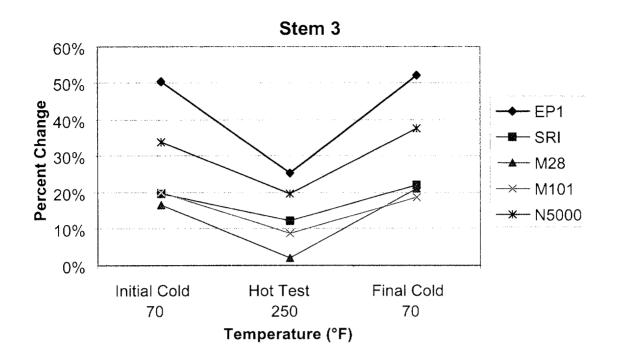


Figure C-7. End of stroke friction behavior for the single step tests with Stem 3.

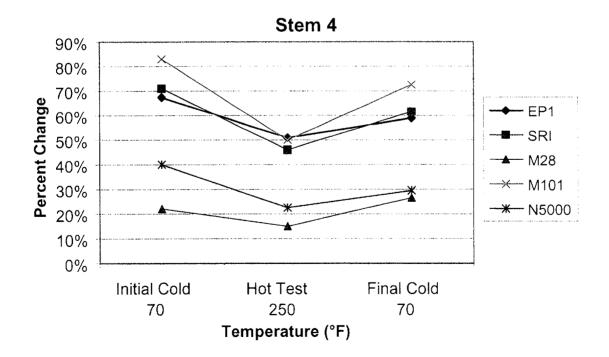


Figure C-8. End of stroke friction behavior for the single step tests with Stem 4.

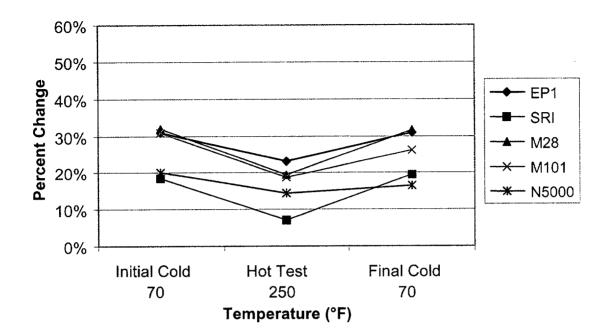


Figure C-9. End of stroke friction behavior for the single step tests with Stem 5.

NRC FORM 335 (2-89) NRCM 1102, 3201, 3202 BIBLIOGRAPHIC DATA SHEET (See instructions on the reverse) 2. TITLE AND SUBTITLE Performance of MOV Stem Lubricants at Elevated Temperature	1. REPORT NUMBER (Assigned by NRC, Add Vol., Supp., Rev., and Addendum Numbers, if any.) NUREG/CR-6750 INEEL/EXT-01-00816 3. DATE REPORT PUBLISHED MONTH YEAR	
	October 4. FIN OR GRANT NU W6	2001 IMBER 593
5. AUTHOR(S) K.G. DeWall, J.C. Watkins, M.E. Nitzel	 6. TYPE OF REPORT Technical 7. PERIOD COVERED (Inclusive Dates) 	
 PERFORMING ORGANIZATION - NAME AND ADDRESS (If NRC, provide Division, Office or Region, U.S. Nuclear Regulatory Comm provide name and mailing address.) Idaho National Engineering and Environmental Laboratory Idaho Falls, ID 83415-3129 	ission, and mailing addres	s; if contractor,
 9. SPONSORING ORGANIZATION - NAME AND ADDRESS (If NRC, type "Same as above"; if contractor, provide NRC Division, Office or and mailing address.) Division of Engineering Technology Office of Nuclear Regulatory Research U.S. Nuclear Regulatory Commission Washington, DC 20555-0001 	r Region, U.S. Nuclear Re	gulatory Commission,
10. SUPPLEMENTARY NOTES J.E. Jackson, NRC Project Manager	<u></u>	
11. ABSTRACT (200 words or less) This report documents the results of recent tests sponsored by the Nuclear Regulatory Commiss the Idaho National Engineering and Environmental Laboratory (INEEL). These tests address the used on the threaded portion of the valve stem, where the stem nut turns on the stem, when sub temperature. Recent testing indicates that an elevated temperature environment can lead to sig coefficient at the stem/stem-nut interface. Laboratory experience and field experience both indic elevated temperature environments, the lubricants may lose their lubrication qualities. The resul aging test are presented. The accelerated aging test identified the concerns that led to the elevated the elevated temperature environments are presented. The accelerated aging test identified the concerns that led to the elevated to the elevated temperature environment and the elevated temperature environment are presented. The accelerated aging test identified the concerns that led to the elevated temperature environment and the elevated temperature environment are presented.	e effectiveness of ojected to design b inificant increases cate that after long ts from an earlier ated temperature	the lubricant basis in the friction g periods in accelerated
12. KEY WORDS/DESCRIPTORS (List words or phrases that will assist researchers in locating the report.) Motor-operated valve (MOV), stem lubrication, stem factor, rate-of-loading	14. SECURI (This Page (This Repo	unlimited TY CLASSIFICATION inclassified n) inclassified ER OF PAGES



Federal Recycling Program



UNITED STATES NUCLEAR REGULATORY COMMISSION WASHINGTON, DC 20555-0001

OFFICIAL BUSINESS PENALTY FOR PRIVATE USE, \$300