

NUREG-1437 Supplement 33

Generic Environmental Impact Statement for License Renewal of Nuclear Plants

Supplement 33

Regarding Shearon Harris Nuclear Power Plant, Unit 1

Draft Report for Comment

Office of Nuclear Reactor Regulation

AVAILABILITY OF REFERENCE MATERIALS IN NRC PUBLICATIONS

NRC Reference Material	Non-NRC Reference Material
As of November 1999, you may electronically access NUREG-series publications and other NRC records at NRC's Public Electronic Reading Room at <u>http://www.nrc.gov/reading-rm.html</u> . Publicly released records include, to name a few, NUREG-series publications; <i>Federal Register</i> notices; applicant, licensee, and vendor documents and correspondence; NRC correspondence and internal memoranda; bulletins and information notices; inspection and investigative reports; licensee event reports; and Commission papers and their attachments. NRC publications in the NUREG series, NRC regulations, and <i>Title 10, Energy</i> , in the Code of <i>Federal Regulations</i> may also be purchased from one of these two sources. 1. The Superintendent of Documents U.S. Government Printing Office Mail Stop SSOP	Documents available from public and special technical libraries include all open literature items, such as books, journal articles, and transactions, <i>Federal</i> <i>Register</i> notices, Federal and State legislation, and congressional reports. Such documents as theses, dissertations, foreign reports and translations, and non-NRC conference proceedings may be purchased from their sponsoring organization. Copies of industry codes and standards used in a substantive manner in the NRC regulatory process are maintained at— The NRC Technical Library Two White Flint North 11545 Rockville Pike Rockville, MD 20852–2738
 Washington, DC 20402–0001 Internet: bookstore.gpo.gov Telephone: 202-512-1800 Fax: 202-512-2250 2. The National Technical Information Service Springfield, VA 22161–0002 www.ntis.gov 1–800–553–6847 or, locally, 703–605–6000 A single copy of each NRC draft report for comment is available free, to the extent of supply, upon written request as follows: 	These standards are available in the library for reference use by the public. Codes and standards are usually copyrighted and may be purchased from the originating organization or, if they are American National Standards, from— American National Standards Institute 11 West 42 nd Street New York, NY 10036–8002 www.ansi.org 212–642–4900
Address: U.S. Nuclear Regulatory Commission Office of Administration Mail, Distribution and Messenger Team Washington, DC 20555-0001 E-mail: <u>DISTRIBUTION@nrc.gov</u> Facsimile: 301–415–2289 Some publications in the NUREG series that are posted at NRC's Web site address <u>http://www.nrc.gov/reading-rm/doc-collections/nuregs</u> are updated periodically and may differ from the last printed version. Although references to material found on a Web site bear the date the material was accessed, the material available on the date cited may subsequently be removed from the site.	Legally binding regulatory requirements are stated only in laws; NRC regulations; licenses, including technical specifications; or orders, not in NUREG-series publications. The views expressed in contractor-prepared publications in this series are not necessarily those of the NRC. The NUREG series comprises (1) technical and administrative reports and books prepared by the staff (NUREG–XXXX) or agency contractors (NUREG/CR–XXXX), (2) proceedings of conferences (NUREG/CP–XXXX), (3) reports resulting from international agreements (NUREG/IA–XXXX), (4) brochures (NUREG/BR–XXXX), and (5) compilations of legal decisions and orders of the Commission and Atomic and Safety Licensing Boards and of Directors' decisions under Section 2.206 of NRC's regulations (NUREG–0750).



NUREG-1437 Supplement-33

Generic Environmental Impact Statement for License Renewal of Nuclear Plants

Supplement 33

Regarding Shearon Harris Nuclear Power Plant, Unit 1

Draft Report for Comment

Manuscript Completed: November 2007 Date Published: December 2007

Office of Nuclear Reactor Regulation

COMMENTS ON DRAFT REPORT

Any interested party may submit comments on this report for consideration by the NRC staff. Comments may be accompanied by additional relevant information or supporting data. Please specify the report number NUREG-1437, Supplement 33, draft, in your comments, and send them by March 05, 2008 to the following address:

Chief, Rulemaking, Directives and Editing Branch U.S. Nuclear Regulatory Commission Mail Stop T6-D59 Washington, DC 20555-0001

Electronic comments may be submitted to the NRC by the Internet at <u>ShearonHarrisEIS@nrc.gov</u>.

For any questions about the material in this report, please contact:

S. Hernandez U.S. Nuclear Regulatory Commission Washington, DC 20555-0001 Phone: 301-415-4049 E-mail: <u>shq@nrc.gov</u>

ABSTRACT

2 The U.S. Nuclear Regulatory Commission (NRC) considered the environmental impacts of

3 renewing nuclear power plant operating licenses (OLs) for a 20-year period in its *Generic*

4 Environmental Impact Statement for License Renewal of Nuclear Plants (GEIS), NUREG-1437,

5 Volumes 1 and 2, and codified the results in Part 51 of Title 10 of the *Code of Federal*

Regulations (10 CFR Part 51). In the GEIS (and its Addendum 1), the NRC staff identifies
 92 environmental issues and reaches generic conclusions related to environmental impacts for

92 environmental issues and reaches generic conclusions related to environmental impacts for
69 of these issues that apply to all plants or to plants with specific design or site characteristics.

Additional plant-specific review is required for the remaining 23 issues. These plant-specific

10 reviews are to be included in a supplement to the GEIS.

11 This draft supplemental environmental impact statement (draft SEIS) has been prepared in

12 response to an application submitted to the NRC by Carolina Power & Light Company, doing

13 business as Progress Energy Carolinas, Inc. (CP&L), to renew the OL for Shearon Harris

14 Nuclear Power Plant, Unit 1 (HNP) for an additional 20 years under 10 CFR Part 54. This draft

15 SEIS includes the NRC staff's analysis that considers and weighs the environmental impacts of

16 the proposed action, the environmental impacts of alternatives to the proposed action, and

mitigation measures available for reducing or avoiding adverse impacts. It also includes the
 NRC staff's preliminary recommendation regarding the proposed action.

19 Regarding the 69 issues for which the GEIS reached generic conclusions, the NRC staff has not 20 identified any information that is both new and significant for any issue that applies to HNP. In 21 addition, the NRC staff determined that information provided during the scoping process did not 22 call into question the conclusions in the GEIS. Therefore, the NRC staff concludes that the 23 impacts of renewing the HNP OL would not be greater than impacts identified for these issues in the GEIS. For each of these issues, the NRC staff's conclusion in the GEIS is that the impact is 24 25 of SMALL^(a) significance (except for collective offsite radiological impacts from the fuel cycle and 26 high-level waste and spent fuel, which were not assigned a single significance level).

27 Regarding the remaining 23 issues, those that apply to HNP are addressed in this draft SEIS.

28 For each applicable issue, the NRC staff concludes that the significance of the potential

29 environmental impacts of renewal of the OL would be SMALL. The NRC staff determined that

30 information provided during the scoping process did not identify any new issue with a significant

31 environmental impact.

⁽a) Environmental effects are not detectable or are so minor that they will neither destabilize nor noticeably alter any important attribute of the resource.

Abstract

- 1 The NRC staff's preliminary recommendation is that the Commission determine that the adverse
- 2 environmental impacts of license renewal for HNP are not so great that preserving the option of
- 3 license renewal for energy-planning decision makers would be unreasonable. This
- 4 recommendation is based on (1) the analysis and findings in the GEIS; (2) the Environmental
- 5 Report submitted by CP&L; (3) consultation with Federal, State, and local agencies; (4) the
- 6 NRC staff's own independent review; and (5) the NRC staff's consideration of public comments
- 7 received during the scoping process.

8 Paperwork Reduction Act Statement

- 9 This NUREG contains information collection requirements that are subject to the Paperwork
- 10 Reduction Act of 1995 (44 U.S.C. 3501 et seq.). These information collections were approved
- by the Office of Management and Budget, approval numbers 3150-0004; 3150-0155; 3150-
- 12 0014; 3150-0011; 3150-0021; 3150-0132; 3150-0151.

13 **Public Protection Notification**

- 14 The NRC may not conduct or sponsor, and a person is not required to respond to, a request for
- 15 information or an information collection requirement unless the requesting document displays a
- 16 currently valid OMB control number.

Contents

Abst	tract			iii
Exe	cutive	Summa	ary	xiii
Abb	reviati	ons/Acr	onyms	xix
1.0 Introduction			1-1	
	1.1	Report	t Contents	1-2
	1.2	Backg	round	1-3
		1.2.1	Generic Environmental Impact Statement	1-3
		1.2.2	License Renewal Evaluation Process	1-4
	1.3	The Pr	roposed Federal Action	1-7
	1.4		urpose and Need for the Proposed Action	
	1.5		iance and Consultations	
	1.6	Refere	ences	1-8
2.0			of Nuclear Power Plant and Site and Plant Interaction ironment	2-1
2.1 Plant and Site Description and Proposed Plant Operation During				
			newal Term	
		2.1.1	External Appearance and Setting	
		2.1.2	Reactor Systems	
		2.1.3	Cooling and Auxiliary Water Systems	2-6
		2.1.4	Radioactive Waste Management Systems and Effluent	0.7
			Control Systems	
			2.1.4.1 Liquid Waste Processing Systems and Effluent Controls2.1.4.2 Gaseous Waste Processing Systems and Effluent Controls	
			2.1.4.3 Solid Waste Processing Systems and Endent Controls	
		2.1.5	Nonradioactive Waste Systems	
			2.1.5.1 Nonradioactive Waste Streams	
			2.1.5.2 Pollution Prevention and Waste Minimization	
		2.1.6	Plant Operation and Maintenance	
		2.1.7	Power Transmission Lines	
	2.2	Plant I	nteraction with the Environment	2-18
		2.2.1	Land Use	2-18
		2.2.2	Water Use	
			2.2.2.1 Surface Water Use	2-19

		2.2.2.2 Groundwater Use	2-19
	2.2.3	Water Quality	2-19
		2.2.3.1 Surface Water	2-19
		2.2.3.2 Groundwater	2-21
	2.2.4	Air Quality	2-22
	2.2.5	Aquatic Resources	2-24
		2.2.5.1 Water Body Characteristics	2-25
		2.2.5.2 Threatened or Endangered Aquatic Species	2-27
	2.2.6	Terrestrial Resources	2-30
		2.2.6.1 Terrestrial Resources at the Shearon Harris Site	2-30
		2.2.6.2 Threatened and Endangered Terrestrial Species	2-33
	2.2.7	Radiological Conditions	2-38
	2.2.8	Socioeconomic Factors	2-40
		2.2.8.1 Housing	2-41
		2.2.8.2 Public Services	2-41
		2.2.8.3 Offsite Land Use	2-44
		2.2.8.4 Visual Aesthetics and Noise	2-46
		2.2.8.5 Demography	2-46
		2.2.8.6 Economy	2-49
	2.2.9	Historic and Archaeological Resources	2-52
		2.2.9.1 Cultural Background	
		2.2.9.2 Historic and Archaeological Resources	2-54
	2.2.10	Related Federal Project Activities and Consultations	2-54
		2.2.10.1 Coastal Zone Management Act	2-54
2.3 R	eferenc	es	2-55
Envir	onment	al Impacts of Refurbishment.	3-1
3.1		nces	
Envir	onment	al Impacts of Operation	1_1
4.1 4.2		g System nission Lines	
4.2			
	4.2.1	Electromagnetic Fields—Acute Effects	
	4.2.2	Electromagnetic Fields—Chronic Effects	
4.3		ogical Impacts of Normal Operations	4-17
4.4		conomic Impacts of Plant Operations During the License /al Term	/₋1Ջ
	4.4.1	Housing Impacts	
	4.4.1	Public Services: Public Utility Impacts	
	4.4.2	rubic Services. rubic Utility impacts	

3.0

4.0

	4.4.3	Offsite Land Use – License Renewal Period	4-22
		4.4.3.1 Population-Related Impacts	4-23
		4.4.3.2 Tax-Revenue-Related Impacts	4-23
	4.4.4	Public Services: Transportation Impacts During Operations	4-23
	4.4.5	Historic and Archaeological Resources	4-24
	4.4.6	Environmental Justice	4-25
		4.4.6.1 Minority Population in 2000	4-27
		4.4.6.2 Low-Income Population in 2000	4-27
		4.4.6.3 Analysis of Impacts	4-30
4.5	Groun	ndwater Use and Quality	4-31
4.6	Threat	tened or Endangered Species	4-32
	4.6.1	Aquatic Species	4-33
	4.6.2	Terrestrial Species	4-33
4.7			
4.8	Cumu	•	
	4.8.1	· · ·	
	4.8.2	Cumulative Impacts on Terrestrial Resources	4-37
	4.8.3	Cumulative Impacts on Groundwater Use and Quality	4-40
	4.8.4	Cumulative Impacts on Surface Water	4-40
	4.8.5	Cumulative Radiological Impacts	4-41
	4.8.6	Cumulative Socioeconomic Impacts	4-42
4.9			4-43
4.10	Refere	ences	4-44
Envir	onmen	tal Impacts of Postulated Accidents	5-1
5.1	Postul	lated Plant Accidents	5-1
	5.1.1	Design-Basis Accidents	5-2
	5.1.2	Severe Accidents	5-3
5.2	Sever	e Accident Mitigation Alternatives	5-4
	5.2.1		
	5.2.2	Estimate of Risk	5-5
	5.2.3	Potential Plant Improvements	5-7
	5.2.4	·	
	5.2.5	-	
	5.2.6	•	
5.3	Refere	ences	5-10
	4.6 4.7 4.8 4.9 4.10 Envir 5.1 5.2	4.4.4 4.4.5 4.4.6 4.4.6 4.4.6 4.6 4.6 4.6 4.6 4.7 4.6 4.7 4.8 4.8 4.8 4.8 4.8 4.8 4.8 4.8 4.8 4.8	 4.4.3.1 Population-Related Impacts

6.0	Environmental Impacts of the Uranium Fuel Cycle and Solid			
	Waste Management			
	6.1	S.1 The Uranium Fuel Cycle		
	6.2	Refere	ences	6-9
7.0	Envir	ronment	al Impacts of Decommissioning	7-1
	7.1	Decon	nmissioning	7-2
	7.2	Refere	ences	7-4
8.0	Envir	ronment	al Impacts of Alternatives to License Renewal	8-1
	8.1		tion Alternative	
	8.2		ative Energy Sources	
		8.2.1	Supercritical Conventional Coal-Fired Generation	
		8.2.2	Coal-Fired Integrated Gasification Combined-Cycle (IGCC) Generatio	
		8.2.3	Natural Gas-Fired Combined-Cycle Generation	
		8.2.4	New Nuclear Generation	8-55
		8.2.5	Utility-Sponsored Conservation	
		8.2.6	Purchased Electrical Power	8-70
		8.2.7	Other Alternatives	8-70
			8.2.7.1 Oil-Fired Generation	8-71
			8.2.7.2 Wind Power	8-71
			8.2.7.3 Solar Power	8-72
			8.2.7.4 Hydropower	8-72
			8.2.7.5 Geothermal Energy	
			8.2.7.6 Wood Waste	
			8.2.7.7 Municipal Solid Waste	
			8.2.7.8 Other Biomass-Derived Fuels	
			8.2.7.9 Fuel Cells	
		8.2.8	8.2.7.10 Delayed Retirement Combination of Alternatives	
	02		ary of Alternatives Considered	
	8.3 8.4		ences	
9.0		•	nd Conclusions	
	9.1		nmental Impacts of the Proposed Action-License Renewal	
		9.1.1	Unavoidable Adverse Impacts	
		9.1.2	Irreversible or Irretrievable Resource Commitments	
		9.1.3	Short-Term Use Versus Long-Term Productivity	9-6

9.2		tive Significance of the Environmental Impacts of License ewal and Alternatives	9-6
9.3	NRC	Staff Conclusions and Recommendations	9-9
9.4	Refe	rences	9-9
Appendix .	A	Comments Received on the Environmental Review	A-1
Appendix	В	Contributors to the Supplement	B-1
Appendix		Chronology of NRC Staff Environmental Review Correspondence Related to Carolina Power & Light Company Application for the License Renewal of Shearon Harris Nuclear Power Plant, Unit 1	C-1
Appendix	D	Organizations Contacted	D-1
Appendix	E	Carolina Power & Light Company Compliance Status and Consultation Correspondence	E-1
Appendix		GEIS Environmental Issues Not Applicable to Shearon Harris Nuclear Power Plant, Unit 1	F-1
Appendix	G	NRC Staff Evaluation of Severe Accident Mitigation Alternatives (SAMAs) for Shearon Harris Nuclear Power Plant, Unit 1	G-1

Figures

Figure 2-1.	Location of HNP and Surrounding Area within a 80-km (50-mi) Radius	2-2
Figure 2-2.	Location of HNP and Surrounding Area within a 10-km (6-mi) Radius	2-3
Figure 2-3.	HNP Site and Harris Reservoir	2-4
Figure 2-4.	Harris Nuclear Power Plant Powerblock Area	2-5
Figure 2-5.	Map of Transmission Lines within 80-km (50-mi) Radius of HNP	2-17
Figure 4-1.	Minority Block Groups in 2000 within an 80-km (50-mi) Radius of HNP	4-28
Figure 4-2.	Low-Income Block Groups within an 80-km (50-mi) Radius of HNP	4-29

Tables

Table 2-1.	HNP Wastewater Discharge Outfalls	2-20
Table 2-2.	Storm Water Discharge Outfalls	2-21

December 2007

Table 2-3.	HNP Permitted Underground Storage Tanks	2-22
Table 2-4.	Federally and State-Listed Aquatic Species Potentially Occurring in Wake or Chatham Counties or in Counties Crossed by Associated Transmission Line ROWs	2-29
Table 2-5.	Federally and State-Listed Terrestrial Species Potentially Occurring in Wake or Chatham Counties or in Counties Crossed by Associated Transmission Line ROWs	2-35
Table 2-6.	HNP Permanent Employee Residence by County in 2006	2-40
Table 2-7.	Housing in Wake and Lee Counties, North Carolina, in 2000	2-41
Table 2-8.	Average Annual Daily Traffic (AADT) Counts in the Vicinity of HNP in 2003	2-43
Table 2-9.	Population and Percent Growth in Wake and Lee Counties, North Carolina, from 1970 to 2000 and Projected for 2010 to 2050	2-47
Table 2-10.	Demographic Profile of the Population in the HNP Region of Influence	2-48
Table 2-11.	Major Employers in Wake County in 2005	2-49
Table 2-12.	Income Information for the HNP Region of Influence	2-50
Table 2-13.	Wake County Tax Revenues, CP&L Property Tax, and NCEMPA Property Tax as a Percentage of Tax Revenues, 2001 to 2005	2-52
Table 3-1.	Category 1 Issues for Refurbishment Evaluation	3-2
Table 3-2.	Category 2 Issues for Refurbishment Evaluation	3-3
Table 4-1.	Category 1 Issues Applicable to the Operation of the HNP Cooling System During the Renewal Term	4-2
Table 4-2.	Category 1 Issues Applicable to the Shearon Harris Nuclear Power Plant Transmission Lines During the Renewal Term	4-12
Table 4-3.	Category 2 and Uncategorized Issues Applicable to the Shearon Harris Nuclear Power Plant Transmission Lines During the Renewal Term	4-14
Table 4-4.	Category 1 Issues Applicable to Radiological Impacts of Normal Operations During the Renewal Term	4-17
Table 4-5.	Category 1 Issues Applicable to Socioeconomics During the Renewal Term	4-18
Table 4-6.	Category 2 Issues Applicable to Socioeconomics and Environmental Justice During the Renewal Term	4-20
Table 4-7.	Category 2 Issue Applicable to Threatened or Endangered Species During the Renewal Term	4-32
Table 6-1.	Category 1 Issues Applicable to the Uranium Fuel Cycle and Solid Waste Management During the Renewal Term	6-2
Table 7-1.	Category 1 Issues Applicable to the Decommissioning of HNP Following the Renewal Term	7-2
Table 8-1.	Summary of Environmental Impacts of the No-Action Alternative	8-6

Table 8-2.	Summary of Environmental Impacts of Coal-Fired Generation at HNP Site and an Alternate Site Using Closed-Cycle Cooling	8-13
Table 8-3.	Summary of Environmental Impacts of IGCC Coal-Fired Generation at HNP Site and an Alternate Site Using Closed-Cycle Cooling	8-31
Table 8-4.	Summary of Environmental Impacts of Natural Gas-Fired Generation at HNP Site and an Alternate Site Using Closed-Cycle Cooling	8-47
Table 8-5.	Summary of Environmental Impacts of New Nuclear Power Generation at the HNP Site and an Alternate Site Using Closed-Cycle Cooling	8-58
Table 8-6.	Summary of Environmental Impacts of a Conservation Alternative	8-67
Table 9-1.	Summary of Environmental Significance of License Renewal, the No-Action Alternative, and Other Alternatives	9-7
Table A-1.	Individuals Providing Comments During Scoping Comment Period	A-3
Table E-1.	Consultation Correspondence	E-1
Table E-2.	Federal, State, Local, and Regional Licenses, Permits, and Other Approvals for the Shearon Harris Nuclear Power Plant (HNP)	E-2
Table F-1.	GEIS Environmental Issues Not Applicable to Shearon Harris Nuclear Power Plant, Unit 1	F-1
Table G-1.	HNP Core Damage Frequency	G-3
Table G-2.	Breakdown of Population Dose by Containment Release Mode	G-4
Table G-3.	HNP PSA Historical Summary	G-6
Table G-4.	Fire Areas and their Contribution to Fire CDF	G-11
Table G-5.	SAMA Cost/Benefit Screening Analysis for HNP	G-22

EXECUTIVE SUMMARY

2 By letter dated November 14, 2006, Carolina Power and Light Company, doing business as

3 Progress Energy Carolinas, Inc., (CP&L) submitted an application to the U.S. Nuclear

4 Regulatory Commission (NRC) to renew the operating license (OL) for the Shearon Harris

5 Nuclear Power Plant, Unit 1 (HNP) for an additional 20-year period. If the OL is renewed, State

6 regulatory agencies and CP&L will ultimately decide whether the plant will continue to operate

based on factors such as the need for power or other matters within the State's jurisdiction or
the purview of the owners. If the OL is not renewed, then the plant must be shut down on or

9 before the expiration date of the current OL, which is October 24, 2026.

10 The NRC has implemented Section 102 of the National Environmental Policy Act (NEPA),

11 Title 42, Section 4321, of the United States Code (42 USC 4321) in Part 51 of Title 10 of the

12 Code of Federal Regulations (10 CFR Part 51). In 10 CFR 51.20(b)(2), the Commission

13 requires preparation of an Environmental Impact Statement (EIS) or a supplement to an EIS for

14 renewal of a reactor OL. In addition, 10 CFR 51.95(c) states that the EIS prepared at the OL

15 renewal stage will be a supplement to the Generic Environmental Impact Statement for License

16 Renewal of Nuclear Plants (GEIS), NUREG-1437, Volumes 1 and 2.^(a)

17 Upon acceptance of the CP&L application, the NRC began the environmental review process

18 described in 10 CFR Part 51 by publishing a Notice of Intent to prepare an EIS and conduct

19 scoping. The NRC staff held public scoping meetings on April 18, 2007, in Apex, North

20 Carolina, and conducted a site audit at HNP in June 2007. In the preparation of this draft

21 supplemental environmental impact statement (SEIS) for HNP, the NRC staff reviewed the

22 CP&L Environmental Report (ER) and compared it to the GEIS, consulted with other agencies,

conducted an independent review of the issues following the guidance set forth in NUREG 1555, Supplement 1, Standard Review Plans for Environmental Reviews for Nuclear Power

24 1555, Supplement 1, Standard Review Plans for Environmental Reviews for Nuclear Power 25 Plants, Supplement 1: Operating License Renewal, and considered the public comments

received during the scoping process. The public comments received during the scoping

27 process are provided in Appendix A, Part 1, of this draft SEIS.

28 The NRC staff will hold two public meetings in Apex, North Carolina, in January 2008, to

29 describe the preliminary results of the NRC environmental review, to answer questions, and to

30 provide members of the public with information to assist them in formulating comments on this

draft SEIS. When the comment period ends, the NRC staff will consider and address all of the

⁽a) The GEIS was originally issued in 1996. Addendum 1 to the GEIS was issued in 1999. Hereafter, all references to the "GEIS" include the GEIS and its Addendum 1.

Executive Summary

comments received. These comments will be addressed in Appendix A, Part 2, of the final
 SEIS.

3 This draft SEIS includes the NRC staff's preliminary analysis that considers and weighs the

4 environmental effects of the proposed action, the environmental impacts of alternatives to the

proposed action, and mitigation measures for reducing or avoiding adverse effects. It also
 includes the NRC staff's preliminary recommendation regarding the proposed action.

7 The Commission has adopted the following statement of purpose and need for license renewal8 from the GEIS:

9 The purpose and need for the proposed action (renewal of an operating license)

10 is to provide an option that allows for power generation capability beyond the

11 term of a current nuclear power plant operating license to meet future system

12 generating needs, as such needs may be determined by State, utility, and, where

13 authorized, Federal (other than NRC) decision makers.

The evaluation criterion for the NRC staff's environmental review, as defined in 10 CFR
 51.95(c)(4) and the GEIS, is to determine

16 ... whether or not the adverse environmental impacts of license renewal are so
17 great that preserving the option of license renewal for energy planning decision
18 makers would be unreasonable.

19 Both the statement of purpose and need and the evaluation criterion implicitly acknowledge that

20 there are factors, in addition to license renewal, that will ultimately determine whether an

21 existing nuclear power plant continues to operate beyond the period of the current OL.

NRC regulations (10 CFR 51.95[c][2]) contain the following statement regarding the content of
 SEISs prepared at the license renewal stage:

24 The supplemental environmental impact statement for license renewal is not required to include discussion of need for power or the economic costs and 25 26 economic benefits of the proposed action or of alternatives to the proposed 27 action except insofar as such benefits and costs are either essential for a 28 determination regarding the inclusion of an alternative in the range of alternatives 29 considered or relevant to mitigation. In addition, the supplemental environmental 30 impact statement prepared at the license renewal stage need not discuss other 31 issues not related to the environmental effects of the proposed action and the 32 alternatives, or any aspect of the storage of spent fuel for the facility within the 33 scope of the generic determination in § 51.23(a) ["Temporary storage of spent fuel after cessation of reactor operation-generic determination of no significant 34 35 environmental impact"] and in accordance with § 51.23(b).

The GEIS contains the results of a systematic evaluation of the consequences of renewing an OL and operating a nuclear power plant for an additional 20 years. It evaluates 92 environmental issues using the NRC's three-level standard of significance—SMALL, MODERATE, or LARGE—developed using the Council on Environmental Quality guidelines. The following definitions of the three significance levels are set forth in footnotes to Table B-1 of 10 CFR Part 51, Subpart A,

6 Appendix B:

1

2

3

4

5

- SMALL—Environmental effects are not detectable or are so minor that they will
 neither destabilize nor noticeably alter any important attribute of the resource.
- 9 MODERATE—Environmental effects are sufficient to alter noticeably, but not to 10 destabilize, important attributes of the resource.
- LARGE—Environmental effects are clearly noticeable and are sufficient to
 destabilize important attributes of the resource.

For 69 of the 92 issues considered in the GEIS, the analysis in the GEIS reached the followingconclusions:

- (1) The environmental impacts associated with the issue have been determined to apply either
 to all plants or, for some issues, to plants having a specific type of cooling system or other
 specified plant or site characteristics.
- (2) A single significance level (i.e., SMALL, MODERATE, or LARGE) has been assigned to the
 impacts (except for collective offsite radiological impacts from the fuel cycle and from high level waste and spent fuel disposal).
- (3) Mitigation of adverse impacts associated with the issue has been considered in the analysis,
 and it has been determined that additional plant-specific mitigation measures are not likely
 to be sufficiently beneficial to warrant implementation.

These 69 issues were identified in the GEIS as Category 1 issues. In the absence of new and
significant information, the NRC staff relied on conclusions in the GEIS for issues designated as
Category 1 in Table B-1 of 10 CFR Part 51, Subpart A, Appendix B.

- 27 Of the 23 issues that do not meet the criteria set forth above, 21 are classified as Category 2
- 28 issues requiring analysis in a plant-specific supplement to the GEIS. The remaining two issues,
- 29 environmental justice and chronic effects of electromagnetic fields, were not categorized.
- 30 Environmental justice was not evaluated on a generic basis and must be addressed in a plant-
- 31 specific supplement to the GEIS. Information on the chronic effects of electromagnetic fields
- 32 was not conclusive at the time the GEIS was prepared.
- This draft SEIS documents the NRC staff's consideration of all 92 environmental issues
 identified in the GEIS. The NRC staff considered the environmental impacts associated with

December 2007

Executive Summary

- 1 alternatives to license renewal and compared the environmental impacts of license renewal and
- 2 the alternatives. The alternatives to license renewal that were considered include the no-action
- 3 alternative (not renewing the OL for HNP), conservation alternative, and alternative methods of
- 4 power generation. Based on projections made by the U.S. Department of Energy's Energy
- 5 Information Administration (DOE/EIA), gas- and coal-fired generation appear to be the most
- 6 likely power-generation alternatives if the power from HNP is replaced. These alternatives are
- 7 evaluated assuming that the replacement power generation plant is located at either the HNP
- 8 site or some other unspecified alternate location.
- 9 The NRC staff has an established process for identifying and evaluating the significance of any
- 10 new information on the environmental impacts of license renewal. No information has been
- 11 identified as being new and significant related to Category 1 issues that would call into question
- 12 the conclusions in the GEIS. Similarly, no new environmental issues applicable to HNP were
- 13 identified by the NRC staff through its review process or the public scoping process. Therefore,
- the NRC staff relies upon the conclusions of the GEIS for all Category 1 issues that are
- 15 applicable to HNP.
- 16 CP&L's ER presents an analysis of the Category 2 issues that are applicable to HNP, plus environmental justice. The NRC staff has reviewed the CP&L analysis for each issue and has 17 18 conducted an independent review of each issue plus environmental justice. Nine Category 2 19 issues are not applicable because they are related to plant design features or site 20 characteristics not found at HNP. Three Category 2 issues are not discussed in this draft SEIS 21 because they are specifically related to refurbishment. CP&L has stated that its evaluation of 22 structures and components, as required by 10 CFR 54.21, did not identify any major plant 23 refurbishment activities or modifications as necessary to support the continued operation of 24 HNP, for the license renewal period. In addition, any replacement of components or additional 25 inspection activities are within the bounds of normal plant component replacement and, 26 therefore, are not expected to affect the environment outside of the bounds of the plant 27 operations evaluated in the Final Environmental Statement Related to Operation of Shearon 28
- 28 Harris Nuclear Power Plant (NRC 1983).
 - 29 Eight Category 2 issues related to operational impacts and postulated accidents during the 30 renewal term, as well as environmental justice and chronic effects of electromagnetic fields, are 31 discussed in detail in this draft SEIS. Five of the Category 2 issues and environmental justice 32 apply to both refurbishment and to operation during the renewal term and are only discussed in 33 this draft SEIS in relation to operation during the renewal term. For all eight Category 2 issues 34 and environmental justice, the NRC staff concludes that the potential environmental effects are 35 of SMALL significance in the context of the standards set forth in the GEIS. In addition, the 36 NRC staff determined that appropriate Federal health agencies have not reached a consensus 37 on the existence of chronic adverse effects from electromagnetic fields. Therefore, no further 38 evaluation of this issue is required. For severe accident mitigation alternatives (SAMAs), the 39 NRC staff concludes that a reasonable, comprehensive effort was made to identify and evaluate 40 SAMAs. Based on its review of the SAMAs for HNP, and the plant improvements already

- 1 made, the NRC staff concludes that several candidate SAMAs are potentially cost-beneficial.
- 2 However, none of these SAMAs relate to adequately managing the effects of aging during the
- 3 period of extended operation. Therefore, they need not be implemented as part of license
- 4 renewal pursuant to 10 CFR Part 54.
- 5 Mitigation measures were considered for each Category 2 issue. For most issues, current
- 6 measures to mitigate the environmental impacts of plant operation were found to be adequate.
- 7 Cumulative impacts of past, present, and reasonably foreseeable future actions were
- 8 considered, regardless of what agency (Federal or non-Federal) or person undertakes such
- 9 other actions. For purposes of this analysis, where the HNP license renewal impacts are
- 10 deemed to be SMALL, the NRC staff concluded that these impacts would not result in significant
- 11 cumulative impacts on potentially affected resources.
- 12 If the HNP OL is not renewed and the plant ceases operation on or before the expiration of its
- 13 current OL, then the adverse impacts of likely power generating alternatives would not
- 14 necessarily be smaller than those associated with continued operation of HNP. The impacts
- 15 may be greater in some areas, depending on the alternatives selected.
- 16 The preliminary recommendation of the NRC staff is that the Commission determine that the
- 17 adverse environmental impacts of license renewal for HNP are not so great that preserving the
- 18 option of license renewal for energy planning decision makers would be unreasonable. This
- 19 recommendation is based on (1) the analysis and findings in the GEIS; (2) the ER submitted by
- 20 CP&L; (3) consultation with other Federal, State, and local agencies; (4) the NRC staff's own
- 21 independent review; and (5) the NRC staff's consideration of public comments received during
- the scoping process.

ABBREVIATIONS/ACRONYMS

2	0	degree
3	AADT	average annual daily traffic
4	ac	acre(s)
5	AEO	Annual Energy Outlook
6	ALARA	as low as reasonably achievable
7	AQCR	Air Quality Control Region
8		
9	AEC	Atomic Energy Commission
10	BTU	British thermal unit(s)
11		
12	С	Celsius
13	CEQ	Council on Environmental Quality
14	CFR	Code of Federal Regulations
15	cfs	cubic feet per second
16	Ci	curie(s)
17	cm	centimeter
18	CO	carbon monoxide
19	COL	Combined License
20	CP&L	Carolina Power and Light Company, doing business as Progress Energy
21		Carolinas, Inc.
22	CTMU	cooling tower make-up (water)
23	CVCS	Chemical and Volume Control System
24	CWA	Clean Water Act
25		
26	DAW	dry active waste
27	DOC	U.S. Department of Commerce
28	DOE	U.S. Department of Energy
29	DOT	U.S. Department of Transportation
30		
31	EIA	Energy Information Administration
32	EIS	environmental impact statement
33	EPA	U.S. Environmental Protection Agency
34	EPCRA	Emergency Planning and Community Right-to-Know Act
35	ER	environmental report
36	ESA	Endangered Species Act
37	ESP	early site permit

1 2	F	Fahrenheit
3	FES	Final Environmental Statement
4	FR	Federal Register
5	ft	foot (feet)
6	ft ³	cubic foot (feet)
7	ft/s	feet (feet) per second
8	FWS	U.S. Fish and Wildlife Service
9		
10	gal	gallon(s)
11	GEIS	generic environmental impact statement
12	gpm	gallons per minute
13	GWh	gigawatt-hour(s)
14	GWPS	Gaseous Waste Processing System
15		
16	ha	hectare(s)
17	HEEC	Harris Energy and Environmental Center
18	HLW	high-level waste
19 20	HNP	Shearon Harris Nuclear Power Plant, Unit 1
20	in	inch (cc)
21 22	in. IGCC	inch(es) integrated gasification combined-cycle
22	ISFSI	Independent Spent Fuel Storage Installation
23 24	IVM	Integrated Vegetation Management
25		megrated vegetation management
26	J	joule
27	-	Jeane 1
28	km	kilometer(s)
29	kV	kilovolt
30	kWh	kilowatt-hour
31		
32	L	liter
33	LAER	Lowest achievable emissions rate
34	lb	pound(s)
35	LQG	large-quantity generator
36	LLMW	low-level mixed waste
37	LWPS	Liquid Waste Processing System
38		
39	m	meter(s)

1	m ³	cubic meter(s)
2	MBq	megabecquerel
3	MFTDS	Modular Fluidized Transfer Demineralization System
4	MGD	million gallons per day
5	mGy	milligray
6	mi	mile(s)
7	min	minute(s)
8	MPa	megapascal
9	mrad	millirad
10	mrem	millirem
11	mSv	milliSievert
12	MT	metric ton(s)
13	MTHM	metric ton of heavy metal
14	MWe	megawatts-electric
15	MWh	megawatt hour
16	MWt	megawatts-thermal
17		5
18	NAAQS	National Ambient Air Quality Standards
19	NAS	National Academy of Sciences
20	NCDENR	North Carolina Department of Environmental and Natural Resources
21	NCEMPA	North Carolina Eastern Municipal Power Agency
22	NCNHP	North Carolina Natural Heritage Program
23	NCOSA	North Carolina Office of State Archaeology
24	NCWRC	North Carolina Wildlife Resources Commission
25	NEPA	National Environmental Policy Act of 1969
26	NESC	National Electrical Safety Code
27	NHPA	National Historic Preservation Act of 1966
28	NIEHS	National Institute of Environmental Health Sciences
29	NO _x	nitrogen oxides
30	NOAA	National Oceanic and Atmospheric Administration
31	NOV	Notice of Violation
32	NPDES	National Pollutant Discharge Elimination System
33	NRC	U.S. Nuclear Regulatory Commission
34		
35		
36	ODCM	Offsite Dose Calculation Manual
37	OL	operating license
38		
39	PCB	polychlorinated biphenyls

1	pCi	picocurie(s)
2	PDR	Public Document Room
3	PM ₁₀	particulate matter with an aerodynamic diameter less than or equal to 10 microns
4	POVR	power operated relief valve
5	ppm	parts per million
6	psig	pounds per square inch gage
7		
8	radwaste	radioactive waste
9	RCS	Reactor Coolant System
10	rem	roentgen equivalent man
11	RCRA	Resource Conservation and Recovery Act
12	REMP	Radiological Environmental Monitoring Program
13	ROI	region of influence
14	ROW	right-of-way
15	RWST	Refueling Water Storage Tank
16		
17	SAMA	severe accident mitigation alternative
18	SCR	selective catalytic reduction
19	SEIS	supplemental environmental impact statement
20	SHPO	State Historic Preservation Office
21	SNHA	significant natural heritage areas
22	SOx	sulfur oxides
23	Sv	Sievert
24	SWPS	Solid Waste Processing System
25		
26	USC	United States Code
27	USCB	U.S. Census Bureau
28	USGS	U.S. Geological Survey
29	UST	underground storage tank
30		
31	WPB	Waste Processing Building
32	WWTP	Wastewater Treatment Plant

1.0 INTRODUCTION

2 Under the U.S. Nuclear Regulatory Commission's (NRC's) environmental protection regulations in Part 51 of Title 10 of the Code of Federal Regulations (10 CFR Part 51), which implement the 3 4 National Environmental Policy Act of 1969 (NEPA), renewal of a nuclear power plant operating 5 license (OL) requires the preparation of an environmental impact statement (EIS). In preparing 6 the EIS, the NRC staff is required first to issue the statement in draft form for public comment 7 and then issue a final statement after considering public comments on the draft. To support the preparation of the EIS, the NRC staff has prepared a Generic Environmental Impact Statement 8 9 for License Renewal of Nuclear Plants (GEIS), NUREG-1437, Volumes 1 and 2 (NRC 1996; 10 1999).⁽¹⁾ The GEIS is intended to (1) provide an understanding of the types and severity of environmental impacts that may occur as a result of license renewal of nuclear power plants 11 12 under 10 CFR Part 54, (2) identify and assess the impacts that are expected to be generic to 13 license renewal, and (3) support 10 CFR Part 51 to define the number and scope of issues that 14 need to be addressed by the applicants in plant-by-plant license renewal proceedings. Use of 15 the GEIS guides the preparation of complete plant-specific information related to the OL 16 renewal process. 17 Carolina Power & Light Company, doing business as Progress Energy Carolinas, Inc. (CP&L) operates the Shearon Harris Nuclear Power Plant, Unit 1 (HNP) in Wake County, North Carolina 18

- 19 under OL NPF-63, which was issued by the NRC. This OL will expire on October 24, 2026. On
- 20 November 14, 2006, CP&L submitted an application to the NRC to renew the HNP OL for an
- additional 20 years under 10 CFR Part 54. CP&L is a licensee for the purposes of its current
- 22 OL and an applicant for the renewal of the OL. Pursuant to 10 CFR 54.23 and 51.53(c). CP&L
- 23 submitted an Environmental Report (ER) (Progress Energy 2006b), in which CP&L analyzed the
- 24 environmental impacts associated with the proposed license renewal action, considered
- 25 alternatives to the proposed action, and evaluated mitigation measures for reducing adverse
- 26 environmental effects.

- 27 This report is the plant-specific supplement to the GEIS (the supplemental EIS [SEIS]) for the
- 28 CP&L license renewal application. This draft SEIS is a supplement to the GEIS because it
- relies, in part, on the findings of the GEIS. The NRC staff will also prepare a separate safety
- 30 evaluation report in accordance with 10 CFR Part 54.

⁽¹⁾ The GEIS was originally issued in 1996. Addendum 1 to the GEIS was issued in 1999. Hereafter, all references to the "GEIS" include the GEIS and its Addendum 1.

Introduction

1 1.1 Report Contents

- 2 The following sections of this introduction (1) describe the background for the preparation of this
- 3 draft SEIS, including the development of the GEIS and the process used by the NRC staff to
- 4 assess the environmental impacts associated with plant operations during license renewal;
- 5 (2) describe the proposed Federal action to renew the HNP OL; (3) discuss the purpose and
- 6 need for the proposed action; and (4) present the status of CP&L's compliance with
- 7 environmental quality standards and requirements that have been imposed by Federal, State,
- 8 regional, and local agencies that are responsible for environmental protection.
- 9 The ensuing chapters of this draft SEIS closely parallel the contents and organization of the
- 10 GEIS. Chapter 2 describes the site, power plant, and interactions of the plant with the
- 11 environment. Chapters 3 and 4, respectively, discuss the potential environmental impacts of
- 12 plant refurbishment and plant operation during the renewal term. Chapter 5 contains an
- 13 evaluation of potential environmental impacts of plant accidents and includes consideration of
- 14 severe accident mitigation alternatives. Chapter 6 discusses the uranium fuel cycle and solid
- 15 waste management. Chapter 7 discusses decommissioning, and Chapter 8 discusses
- 16 alternatives to license renewal. Finally, Chapter 9 summarizes the findings of the preceding
- chapters and draws conclusions about the adverse impacts that cannot be avoided, the
 relationship between short-term uses of man's environment and the maintenance and
- 19 enhancement of long-term productivity, and the irreversible or irretrievable commitment of
- 20 resources. Chapter 9 also presents the NRC staff's preliminary recommendation with respect to
- 21 the proposed license renewal action.
- Additional information is included in appendixes. Appendix A contains public comments related
 to the environmental review for license renewal and NRC staff responses to those comments.
 Appendixes B through G, respectively, list the following:
- The preparers of the supplement,
- The chronology of NRC staff's environmental review correspondence related to this draft
 SEIS,

1-2

- The organizations contacted during the development of this draft SEIS,
- CP&L's compliance status in Table E-1 (this appendix also contains copies of consultation correspondence prepared and sent during the evaluation process),
- GEIS environmental issues that are not applicable to HNP, and
- 32 Severe accident mitigation alternatives (SAMAs).

1 1.2 Background

- 2 Use of the GEIS, which examines the possible environmental impacts that could occur as a
- 3 result of renewing individual nuclear power plant OLs under 10 CFR Part 54, and the
- 4 established license renewal evaluation process support the thorough evaluation of the impacts
- 5 of renewal of OLs.

6 **1.2.1 Generic Environmental Impact Statement**

- 7 The NRC initiated a generic assessment of the environmental impacts associated with the
- 8 license renewal term to improve the efficiency of the license renewal process by documenting
- 9 the assessment results and codifying the results in the Commission's regulations. This
- 10 assessment is provided in the GEIS, which serves as the principal reference for all nuclear
- 11 power plant license renewal EISs.
- 12 The GEIS documents the results of the systematic approach that was taken to evaluate the
- 13 environmental consequences of renewing the licenses of individual nuclear power plants and
- 14 operating them for an additional 20 years. For each potential environmental issue, the GEIS
- 15 (1) describes the activity that affects the environment, (2) identifies the population or resource
- 16 that is affected, (3) assesses the nature and magnitude of the impact on the affected population
- 17 or resource, (4) characterizes the significance of the effect for both beneficial and adverse
- 18 effects, (5) determines whether the results of the analysis apply to all plants, and (6) considers
- 19 whether additional mitigation measures would be warranted for impacts that would have the
- 20 same significance level for all plants.
- 21 The NRC's standard of significance for impacts was established using the Council on
- 22 Environmental Quality (CEQ) terminology for "significantly" (40 CFR 1508.27, which requires
- consideration of both "context" and "intensity"). Using the CEQ terminology, the NRC
- 24 established three significance levels—SMALL, MODERATE, or LARGE. The definitions of the
- three significance levels are set forth in the footnotes to Table B-1 of 10 CFR Part 51,
- 26 Subpart A, Appendix B, as follows:
- SMALL Environmental effects are not detectable or are so minor that they will neither
 destabilize nor noticeably alter any important attribute of the resource.
- MODERATE Environmental effects are sufficient to alter noticeably, but not to destabilize,
 important attributes of the resource.
- LARGE Environmental effects are clearly noticeable and are sufficient to destabilize
 important attributes of the resource.
- The GEIS assigns a significance level to each environmental issue, assuming that ongoing
 mitigation measures would continue.

Introduction

The GEIS includes a determination of whether the analysis of the environmental issue could be applied to all plants and whether additional mitigation measures would be warranted. Issues are assigned a Category 1 or a Category 2 designation. As set forth in the GEIS, Category 1 issues are those that meet all of the following criteria:

- 5 (1) The environmental impacts associated with the issue have been determined to apply
 6 either to all plants or, for some issues, to plants having a specific type of cooling system
 7 or other specified plant or site characteristics.
- 8 (2) A single significance level (i.e., SMALL, MODERATE, or LARGE) has been assigned to
 9 the impacts (except for collective offsite radiological impacts from the fuel cycle and from
 10 high-level waste and spent fuel disposal).
- (3) Mitigation of adverse impacts associated with the issue has been considered in the
 analysis, and it has been determined that additional plant-specific mitigation measures
 are likely not to be sufficiently beneficial to warrant implementation.
- For issues that meet the three Category 1 criteria, no additional plant-specific analysis is
- 15 required in this draft SEIS unless new and significant information is identified.
- 16 Category 2 issues are those that do not meet one or more of the criteria of Category 1, and 17 therefore, additional plant-specific review for these issues is required.
- In the GEIS, the NRC staff assessed 92 environmental issues and determined that 69 qualified as Category 1 issues, 21 qualified as Category 2 issues, and 2 issues were not categorized. The two uncategorized issues are environmental justice and chronic effects of electromagnetic fields. Environmental justice was not evaluated on a generic basis in the GEIS and must be addressed in the draft SEIS. Information on the chronic effects of electromagnetic fields was not conclusive at the time the GEIS was prepared.
- Of the 92 issues, 11 are related only to refurbishment, 6 are related only to decommissioning, 67 apply only to operation during the renewal term, and 8 apply to both refurbishment and operation during the renewal term. A summary of the findings for all 92 issues in the GEIS is codified in Table B-1 of 10 CFR Part 51, Subpart A, Appendix B.

28 **1.2.2 License Renewal Evaluation Process**

- An applicant seeking to renew its OL is required to submit an ER as part of its application. The
- license renewal evaluation process involves careful review of the applicant's ER and assurance
 that all new and potentially significant information not already addressed in or available during
- 32 the GEIS evaluation is identified, reviewed, and assessed to verify the environmental impacts of
- 33 the proposed license renewal.

- 1 In accordance with 10 CFR 51.53(c)(2) and (3), the ER submitted by the applicant must 2 Provide an analysis of the Category 2 issues in Table B-1 of 10 CFR Part 51, Subpart A, 3 Appendix B, in accordance with 10 CFR 51.53(c)(3)(ii), and 4 Discuss actions to mitigate any adverse impacts associated with the proposed action 5 and environmental impacts of alternatives to the proposed action. 6 In accordance with 10 CFR 51.53(c)(2), the ER does not need to 7 Consider the economic benefits and costs of the proposed action and alternatives to the • 8 proposed action except insofar as such benefits and costs are either (1) essential for 9 making a determination regarding the inclusion of an alternative in the range of alternatives considered, or (2) relevant to mitigation. 10 11 Consider the need for power and other issues not related to the environmental effects of 12 the proposed action and the alternatives.
- Discuss any aspect of the storage of spent fuel within the scope of the generic determination in 10 CFR 51.23(a) in accordance with 10 CFR 51.23(b).
- Contain an analysis of any Category 1 issue unless there is significant new information on a specific issue—this is pursuant to 10 CFR 51.23(c)(3)(iii) and (iv).
- New and significant information is (1) information that identifies a significant environmental issue not covered in the GEIS and codified in Table B-1 of 10 CFR Part 51, Subpart A, Appendix B, or (2) information that was not considered in the analyses summarized in the GEIS and that leads to an impact finding that is different from the finding presented in the GEIS and codified in 10 CFR Part 51.
- 22 In preparing to submit its application to renew the HNP OL, CP&L developed a process to 23 ensure that information not addressed in or available during the GEIS evaluation regarding the environmental impacts of license renewal for HNP would be properly reviewed before submitting 24 25 the ER, and to ensure that such new and potentially significant information related to renewal of 26 the license would be identified, reviewed, and assessed during the period of NRC review. 27 CP&L reviewed the Category 1 issues that appear in Table B-1 of 10 CFR Part 51, Subpart A, 28 Appendix B, to verify that the conclusions of the GEIS remained valid with respect to HNP. This 29 review was performed by personnel from CP&L and its support organizations involved in the 30 preparation of a license renewal ER.
- The NRC staff also has a process for identifying new and significant information. That process is described in detail in *Standard Review Plans for Environmental Reviews for Nuclear Power*
- *Plants, Supplement 1: Operating License Renewal*/NUREG-1555, Supplement 1 (NRC 2000).

Introduction

- 1 The search for new information includes (1) review of an applicant's ER and the process for
- 2 discovering and evaluating the significance of new information, (2) review of public comments,
- 3 (3) review of environmental quality standards and regulations, (4) coordination with Federal,
- 4 State, and local environmental protection and resource agencies, and (5) review of the technical
- 5 literature. New information discovered by the NRC staff is evaluated for significance using the
- 6 criteria set forth in the GEIS. For Category 1 issues where new and significant information is
- 7 identified, reconsideration of the conclusions for those issues is limited in scope to the
- 8 assessment of the relevant new and significant information; the scope of the assessment does
- 9 not include other facets of the issue that are not affected by the new information.
- 10 Chapters 3 through 7 discuss the environmental issues considered in the GEIS that are
- 11 applicable to HNP. At the beginning of the discussion of each set of issues, a table identifies
- 12 the issues to be addressed and lists the sections in the GEIS where the issue is discussed.
- 13 Category 1 and Category 2 issues are listed in separate tables. For Category 1 issues for which
- 14 there is no new and significant information, the table is followed by a set of short paragraphs
- 15 that state the GEIS conclusion codified in Table B-1 of 10 CFR Part 51, Subpart A, Appendix B,
- 16 followed by the NRC staff's analysis and conclusion. For Category 2 issues, in addition to the
- 17 list of GEIS sections where the issue is discussed, the tables list the subparagraph of 10 CFR
- 18 51.53(c)(3)(ii) that describes the analysis required and the draft SEIS sections where the
- analysis is presented. The draft SEIS sections that discuss the Category 2 issues are
- 20 presented immediately following the table.
- The NRC prepares an independent analysis of the environmental impacts of license renewal
 and compares these impacts with the environmental impacts of alternatives. The evaluation of
 the CP&L license renewal application began with publication of a Notice of Acceptance for
- docketing in the *Federal Register* (FR; 72 FR 1562 [NRC 2007a]) on January 12, 2007. The
- 25 NRC staff published a Notice of opportunity for Hearing and Intent to prepare an EIS and
- conduct scoping in the *Federal Register* (72 FR 13139 [NRC 2007b]) on March 20, 2007. Two
- 27 public scoping meetings were held on April 18, 2007, in Apex, North Carolina. Comments
- received during the scoping period were summarized in the *Environmental Scoping Summary*
- Report Associated with the Staff's Review of the Shearon Harris Nuclear Power Plant License
 Renewal Application (NRC 2007c). Comments that are applicable to this environmental review
- 31 are presented in Appendix A.
- 32 The NRC staff used the review guidance contained NUREG-1555, Supplement 1 (NRC 2000).
- 33 The NRC staff and contractors retained to assist the staff visited the HNP site on June 5 and 6,
- 34 2007, to gather information and to become familiar with the site and its environs. The NRC staff
- also reviewed the comments received during scoping and consulted with Federal, State,
- regional, and local agencies. A list of the organizations consulted is provided in Appendix D.
- 37 Other documents related to HNP were reviewed and are referenced in this draft SEIS.

1 This draft SEIS presents the NRC staff's analysis that considers and weighs the environmental

- 2 effects of the proposed renewal of the OL for HNP, the environmental impacts of alternatives to
- 3 license renewal, and mitigation measures available for reducing or avoiding adverse
- 4 environmental effects. Chapter 9, "Summary and Conclusions," provides the NRC staff's
- 5 preliminary recommendation to the Commission on whether or not the adverse environmental
- 6 impacts of license renewal are so great that preserving the option of license renewal for energy-
- 7 planning decision makers would be unreasonable.
- 8 A 75-day comment period on this draft SEIS will begin on the date of publication in the *Federal*
- 9 Register of the U.S. Environmental Protection Agency Notice of Availability of the draft SEIS to
- allow members of the public to comment on the preliminary results of the NRC staff's review.
- 11 During this comment period, two public meetings will be held in Apex, North Carolina, in
- 12 January 2008. During these meetings, the NRC staff will describe the preliminary results of the
- 13 NRC environmental review and answer questions to provide members of the public with
- 14 information to assist them in formulating their comments.

15 **1.3 <u>The Proposed Federal Action</u>**

16 The proposed Federal action is renewal of the OL for HNP. HNP is located in the southwest 17 corner of Wake County, North Carolina, on the northwest shore of the 1680 ha (4150-ac) Harris 18 Reservoir, approximately 25.8 km (16 mi) northeast of the city of Raleigh, North Carolina. HNP 19 is a single-unit plant with a pressurized light-water reactor designed and manufactured by 20 Westinghouse Electric Company, with a rated power level of 2900 megawatts thermal (MWt) 21 and a gross power output of 955 megawatts electric (MWe). Plant cooling is provided by a 22 closed-cycle system with a cooling tower-based heat dissipation system. The current OL for 23 HNP expires on October 24, 2026. By letter dated November 14, 2006, CP&L submitted an application to the NRC to renew this OL for an additional 20 years of operation (Progress 24 25 Energy 2006a).

26 **1.4** The Purpose and Need for the Proposed Action

- Although a licensee must have a renewed license to operate a reactor beyond the term of the existing OL, the possession of that license is just one of a number of conditions that must be met for the licensee to continue plant operation during the term of the renewed license. Once an OL is renewed, State regulatory agencies and the owners of the plant will ultimately decide whether the plant will continue to operate based on factors such as the need for power or other matters within the State's juriediction or the punction of the owners
- 32 matters within the State's jurisdiction or the purview of the owners.

Introduction

- 1 Thus, for license renewal reviews, the NRC has adopted the following definition of purpose and 2 need (GEIS Section 1.3):
- 3 The purpose and need for the proposed action (renewal of an operating license)
- 4 is to provide an option that allows for power generation capability beyond the
- 5 term of a current nuclear power plant operating license to meet future system
- 6 generating needs, as such needs may be determined by State, utility, and where
- 7 authorized, Federal (other than NRC) decision makers.
- 8 This definition of purpose and need reflects the Commission's recognition that, unless there are
- 9 findings in the safety review required by the Atomic Energy Act of 1954 or findings in the NEPA
- 10 environmental analysis that would lead the NRC to reject a license renewal application, the
- 11 NRC does not have a role in the energy-planning decisions of State regulators and utility
- officials as to whether a particular nuclear power plant should continue to operate. From the perspective of the licensee and the State regulatory authority, the purpose of renewing an OL is
- perspective of the licensee and the State regulatory authority, the purpose of renewing an OL is to maintain the availability of the nuclear plant to meet system energy requirements beyond the
- 15 current term of the plant's license.

16 **1.5** Compliance and Consultations

- 17 CP&L is required to hold certain Federal, State, and local environmental permits, as well as
- 18 meet relevant Federal and State statutory requirements. In its ER, CP&L provided a list of the
- 19 authorizations from Federal, State, and local authorities for current operations as well as
- 20 environmental approvals and consultations associated with HNP license renewal.
- Authorizations and consultations relevant to the proposed OL renewal action are included in
- 22 Appendix E.
- 23 The NRC staff has reviewed the list and consulted with the appropriate Federal, State, and local
- 24 agencies to identify any compliance or permit issues or significant environmental issues of
- 25 concern to the reviewing agencies. These agencies did not identify any new and significant
- 26 environmental issues. The ER states that CP&L is in compliance with applicable environmental
- 27 standards and requirements for HNP.

28 1.6 <u>References</u>

- 10 CFR Part 51. *Code of Federal Regulations*, Title 10, *Energy*, Part 51, "Environmental
 Protection Regulations for Domestic Licensing and Related Regulatory Functions."
- 31 10 CFR Part 54. Code of Federal Regulations, Title 10, Energy, Part 54, "Requirements for
- 32 Renewal of Operating Licenses for Nuclear Power Plants."

- 1 40 CFR Part 1508. Code of Federal Regulations, Title 40, Protection of Environment,
- 2 Part 1508, "Terminology and Index."
- 3 Atomic Energy Act of 1954 (AEA). 42 USC 2011, et seq.
- 4 Progress Energy Carolinas Inc., (Progress Energy). 2006a. *Transmittal of Shearon Harris*
- 5 *Nuclear Power Plant, Application for Renewal of Operating License.* Raleigh, North Carolina.
- 6 Accessible at ML063350267.
- Progress Energy Carolinas Inc., (Progress Energy). 2006b. Shearon Harris Unit 1, *Applicant's Environmental Report, Operating License Renewal Stage.* Raleigh, North Carolina. Accessible
- 9 at ML063350276.
- 10 National Environmental Policy Act of 1969 (NEPA). 42 USC 4321, et seq.
- 11 U.S. Nuclear Regulatory Commission (NRC). 1996. Generic Environmental Impact Statement
- 12 for License Renewal of Nuclear Plants. NUREG-1437, Volumes 1 and 2. Office of Nuclear
- 13 Regulatory Research, Washington, D.C.
- 14 U.S. Nuclear Regulatory Commission (NRC). 1999. *Generic Environmental Impact Statement*
- 15 for License Renewal of Nuclear Plants Main Report, "Section 6.3 Transportation, Table 9.1,
- 16 Summary of findings on NEPA issues for license renewal of nuclear power plants, Final Report."
- 17 NUREG-1437, Volume 1, Addendum 1. Office of Nuclear Regulatory Research, Washington,
- 18 D.C.
- 19 U.S. Nuclear Regulatory Commission (NRC). 2000. *Standard Review Plans for Environmental*
- 20 Reviews for Nuclear Power Plants, Supplement 1: Operating License Renewal. NUREG-1555,
- 21 Supplement 1. Office of Nuclear Reactor Regulation, Washington, D.C.
- 22 U.S. Nuclear Regulatory Commission (NRC). 2007a. "Notice of Acceptance for Docketing of
- the Application for Facility Operating License No. NPF-63 for an Additional 20-Year Period;
- 24 Carolina Power & Light Company, Shearon Harris Nuclear Power Plant, Unit 1." *Federal*
- 25 *Register*: Vol. 72, No. 8, pp. 1562-1563. January 12, 2007. Accessible at ML071730450.
- 26 U.S. Nuclear Regulatory Commission (NRC). 2007b. "Notice of Opportunity for Hearing, and
- 27 Notice of Intent to Prepare an Environmental Impact Statement and Conduct the Scoping
- 28 Process for Facility Operating License No. NPF-63 for an Additional 20-Year Period; Carolina
- 29 Power & Light Company, Shearon Harris Nuclear Power Plant, Unit 1." *Federal Register*: Vol.
- 30 72, No. 53, pp. 13139-13142. March 20, 2007. Accessible at ML070790140.
- 31 U.S. Nuclear Regulatory Commission (NRC). 2007c. Environmental Scoping Summary Report
- 32 Associated with the Staff's Review of the Shearon Harris Nuclear Power Plant License Renewal
- 33 *Application.* Washington, D.C. Accessible at ML071980195.

12.0 DESCRIPTION OF NUCLEAR POWER PLANT AND SITE AND2PLANT INTERACTION WITH THE ENVIRONMENT

Shearon Harris Nuclear Power Plant (HNP) is located in Wake County, North Carolina. HNP is
a single-unit plant with a pressurized light-water reactor that employs a cooling tower-based
heat dissipation system. HNP is operated by Carolina Power and Light Company, doing
business as Progress Energy Carolinas, Inc. (CP&L). The plant and its environs are described
in Section 2.1, and the environment in which the plant is located is presented in Section 2.2.

8 2.1 <u>Plant and Site Description and Proposed Plant Operation During the</u> 9 <u>Renewal Term</u>

The HNP site is located on approximately 4370 hectares (ha) (10,800 acres [ac]) of land on the
southwest corner of Wake County, North Carolina, on the northwest shore of the 1680-ha
(4150-ac) Harris Reservoir, approximately 26 kilometers (km) (16 miles [mi]) northeast of the
city of Raleigh, North Carolina. Figures 2-1 and 2-2 show the site location and features within

14 80 km (50 mi) and 10 km (6 mi), respectively.

15 2.1.1 External Appearance and Setting

16 The plant is located on a peninsula that extends into Harris Reservoir from the northwest. The

- 17 Tom Jack Creek arm of the reservoir lies to the west; the Thomas Creek arm of the reservoir
- 18 lies to the east. The reactor building and generating facilities lie within a nuclear exclusion area.

19 The exclusion area, composed of both high ground and portions of Harris Reservoir,

20 encompasses approximately 1430 ha (3535 ac) (Figure 2-3). The HNP site is a much larger

21 tract of land that includes the exclusion zone, Harris Reservoir, and some surrounding lands

totaling approximately 4370 ha (10,800 ac) (Progress Energy 2006b).

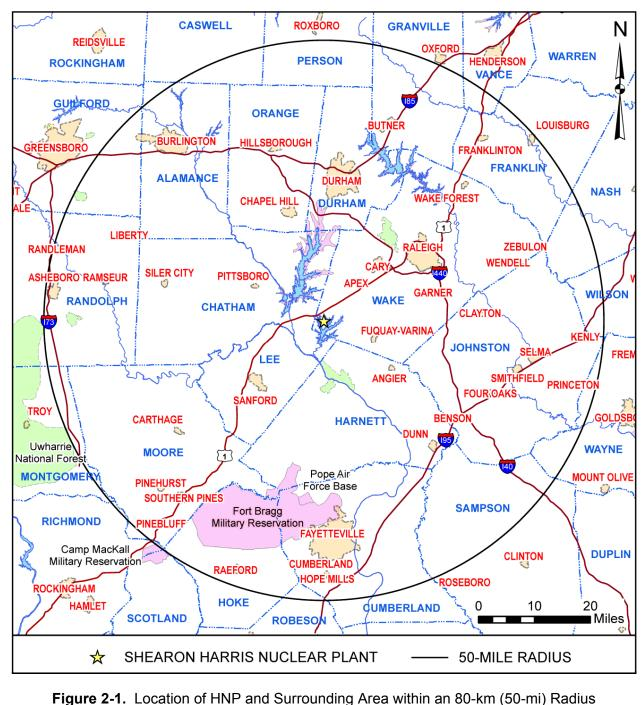
23 Of the 4370 ha (10,800 ac) that compose the HNP site, approximately 1680 ha (4150 ac) were

24 inundated between 1980 and 1983, which created the Harris Reservoir. A second, smaller

25 impoundment, the auxiliary reservoir, was created by damming the Tom Jack Creek arm of

- Harris Reservoir. This 130 ha (321 ac) reservoir was created to serve as a second source of
- water for the emergency service water system (Progress Energy 2006b).
- Approximately 400 ha (1000 ac) of vegetation were cleared during development and
- 29 construction of the HNP site. Most borrow areas and laydown yards were planted with pines in
- 30 1981 and 1982. Approximately 180 ha (440 ac) of the site were cleared and graded and are
- now occupied by generating facilities, parking lots, warehouses, equipment storage and
- 32 laydown areas. Most of the remaining acreage, 2000 to 2500 ha (5000 to 6000 ac), is forested
- 33 (Progress Energy 2006b).

Plant and the Environment



(Progress Energy 2006b)

1

2

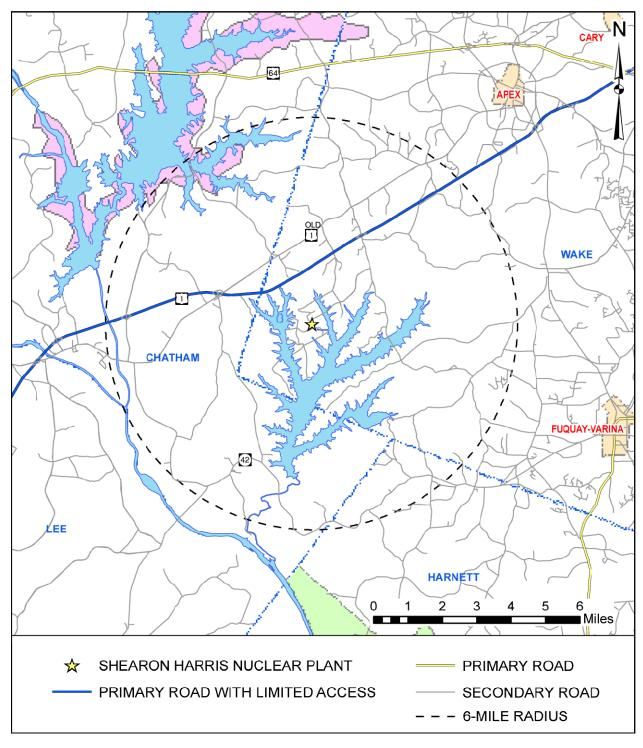


Figure 2-2. Location of HNP and Surrounding Area within a 10-km (6-mi) Radius (Progress Energy 2006b)

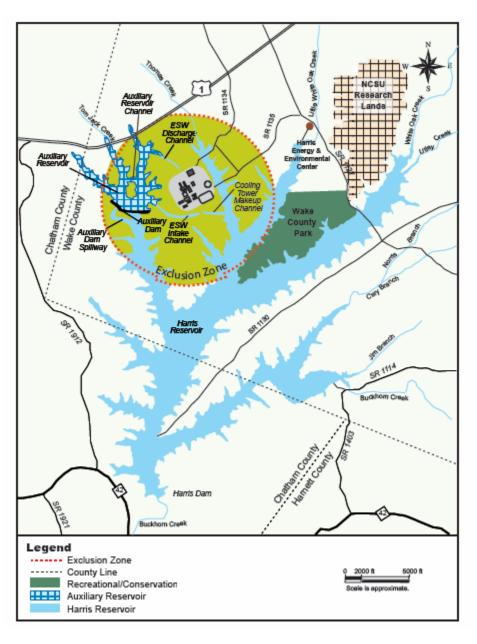
December 2007

1

2

3

Draft NUREG-1437, Supplement 33



- 1

2

Figure 2-3. HNP Site and Harris Reservoir

3 2.1.2 Reactor Systems

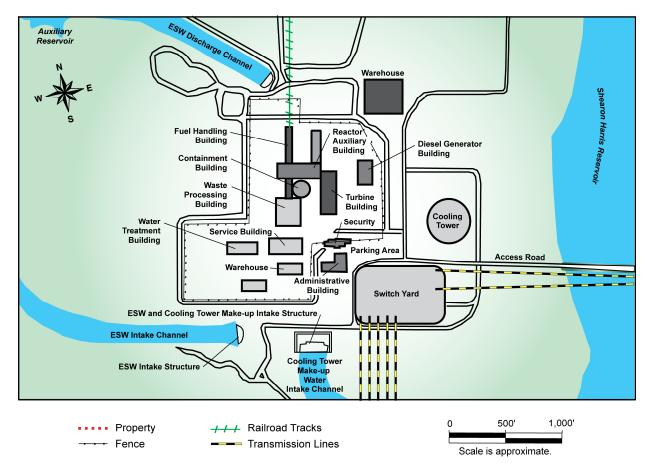
4 HNP is a single-unit plant with a conventional domed concrete containment building. The plant

5 includes a pressurized light-water reactor nuclear steam supply system and turbine generator

designed and manufactured by Westinghouse Electric Company. The plant achieved initial
criticality on January 3, 1987, and began commercial operation on May 2, 1987.

Draft NUREG-1437, Supplement 33

- 1 The reactor containment structure is a steel-lined, reinforced-concrete cylindrical structure
- 2 capped with a hemispheric dome designed to withstand internal pressure of 0.310 MPa
- 3 (45 psig) above atmospheric pressure (AEC 1973). The walls of the containment structure are
- 4 1.4 m (4.5 ft) thick. With its engineered safety features, the reinforced-concrete containment
- 5 structure (reactor building) is designed to withstand severe weather conditions (e.g., tornadoes
- 6 and hurricanes) and to provide radiation protection during both normal operations and design-
- 7 basis accidents (Progress Energy 2006b).
- 8 Figure 2-4 shows the plant layout, including the location of the reactor building, the turbine
- 9 building, the control building, and the waste processing building.



10

Figure 2-4. Harris Nuclear Power Plant Powerblock Area

11 Originally, HNP was built and operated at the design rating of 2775 megawatts thermal (MWt),

- 12 producing an output of approximately 860 megawatts electric (MWe). On October 16, 2001,
- 13 NRC approved an increase in the licensed maximum core thermal level of HNP from 2775 MWt
- 14 to 2900 MWt, an increase of approximately 4.5 percent (NRC 2001). This, in turn, resulted in

- 1 electrical ratings of 955 MWe (gross) and 900 MWe (net) (Progress Energy 2006b). The
- 2 4.5 percent power uprate for HNP was carried out during an extended outage for refueling and
- 3 steam generator replacement that began in late September 2001 and ended in early January
- 4 2002 (Progress Energy 2006a).

5 HNP was designed originally for four reactors and four spent fuel storage pools, but only one

- 6 reactor was built. However, the plant's fuel handling building has four spent fuel pools, as
- originally designed. The NRC operating license for HNP that was issued in 1987 authorized
 CP&L to use two of the four pools for storage of spent fuel from HNP and the company's other
- 9 nuclear units: Brunswick, Units 1 and 2, and H. B. Robinson. In December 1998, CP&L asked
- 10 the NRC for a license amendment that would allow the other two spent fuel pools to be placed
- 11 in service. The spent fuel pool expansion was approved in December 2000 (NRC 2000).
- 12 Over the next several years, spent fuel from the Brunswick and Robinson plants was shipped to
- 13 HNP in CP&L-owned, NRC-licensed casks on dedicated railroad trains. The shipping routes
- 14 were NRC-approved and CP&L provided notification to appropriate state officials, as required by
- 15 the Code of Federal Regulations.
- 16 CP&L shipped spent fuel from the Robinson Plant to HNP until 2004 when ground was broken
- 17 for an Independent Spent Fuel Storage Installation (ISFSI) at the Robinson Plant. The ISFSI
- 18 was completed in 2005, and the initial load of spent fuel was placed in storage in August of that
- 19 year. Shipments of spent nuclear fuel from the Brunswick Plant to HNP are expected to end in
- 20 2008. The NRC license for the casks was extended from 2005 until 2008.

21 **2.1.3 Cooling And Auxiliary Water Systems**

- HNP uses a closed-cycle heat dissipation system with a natural-draft cooling tower for its single
- 23 unit. Unless otherwise noted, the discussion of the cooling-water system is adapted from the
- 24 Environmental Report (ER) (Progress Energy 2006b), or information was gathered at NRC's site 25 audit.
- 26 On the eastern side of HNP, cooling tower makeup (CTMU) water is withdrawn from either the
- 27 Harris Reservoir, or the auxiliary reservoir by way of intake channels. Two intake structures can
- 28 withdraw this water. The first intake structure houses both CTMU water pumps and non-
- 29 recirculating emergency service water pumps. The second intake structure contains the non-
- 30 recirculating emergency service water pumps.
- 31 Two pumps, each rated at 26,000 gallons per minute (gpm), located within the main intake
- 32 structure, withdraw CTMU water after it passes through trash bars that remove large debris.
- 33 Under normal operation, only one pump is needed to supply makeup water to replace losses to
- evaporation and blowdown. In times of drought, the makeup water pumps can also transfer
- 35 water to the auxiliary reservoir. These pump bays are equipped with traveling screens that have
- 36 a mesh size of 3/8 in. and rotate as needed. The approach velocity for these screens is 9 m/sec

1 (0.5 ft/sec). Any debris caught on the screens falls into a trough, leading to a bucket, which is2 cleared out as necessary.

3 Within each of the two intake structures, there are two emergency service water pumps. Each

4 of these pumps is rated at 20,000 gpm. These pumps are tested at regular intervals to ensure

reliable operation. These pumps are equipped with traveling screens that have a mesh size of
 7/16 in. When the emergency pumps are in operation for testing, these screens rotate

7 continuously. The approach velocity for these screens is 9.1 m/s (0.5 ft/s).

8 Three pumps, each rated at 161,000 gpm, circulate water into the main condenser. Chlorine is

9 injected three times a day to prevent biofouling in the pipes. In addition, two pumps, each rated

10 at 25,000 gpm, supply service water to the power plant. Under normal operating conditions, the

11 total rated capacity of the cooling water system is 533,000 gpm.

12 After the cooling water passes through the condenser, it is then transferred to a hyperbolic

13 natural-draft cooling tower. The 159 m (523 ft) tall cooling tower can remove 6.7 x 10⁹ British

14 thermal units per hour (BTU/hr) of excess heat to lower the water temperature by up to 14°C

15 (25°F). 900 L/min (240 gpm) of water in the cooling loop are lost due to evaporation from the

16 cooling tower. An additional 15 million L/day (4 million gal/day) (about 10,600 L/min

17 [2800 gpm]) are lost to blowdown. This water is replaced by the makeup water from the Harris

18 Reservoir.

19 HNP discharges blowdown and wastewater through seven permitted outfalls as described in

20 Section 2.2.3.1. All wastewater streams at HNP from outfalls 001 through 005 are combined

21 into outfall 006 and discharged through a 91-cm (36-in.) diameter pipe in the southern portion of

the Harris Reservoir at a depth of 12 m (40 ft). The sewage treatment plant effluent from the

23 Harris Energy and Environmental Center is discharged through outfall 007 in the northern neck

24 of the reservoir. No discharges are sent to the auxiliary reservoir.

25 2.1.4 Radioactive Waste Management Systems and Effluent Control Systems

26 HNP radioactive waste (radwaste) systems are designed to collect and treat radioactive

27 materials that are produced as a byproduct of plant operations. The design objective for the

radwaste systems is to provide equipment, instrumentation, and operating procedures such that

the discharge of radioactivity from the plant will not exceed the limits set forth in 10 CFR

30 Part 20. Furthermore, the radwaste systems are designed and operated to meet the dose

31 design objectives of 10 CFR Part 50, Appendix I, to meet the criterion of "as low as reasonably

32 achievable (ALARA)." Section 3.8.1.1 of the GEIS (NRC 1996) provides a summary of

33 regulatory requirements and specific numerical dose limits.

Liquid, solid, and gaseous waste processing systems are housed in the Waste Processing

35 Building (WPB), which is located just southwest of the containment building. The WPB is a

36 reinforced-concrete, seismic Category I structure, with cast-in-place, reinforced-concrete

37 exterior walls and interior shear walls.

- 1 Radioactive waste material results from both the fission of uranium-235 fuel and from neutron
- 2 activation of materials in the reactor systems. Radioactive fission products build up within the
- 3 fuel pellets and migrate into the space that is outside the pellets, but within the sealed fuel rods.
- 4 However, small quantities of fission products migrate from the fuel rods into the reactor coolant.
- 5 Neutron activation of trace concentrations of metals entrained in reactor coolant such as iron
- 6 and cobalt creates radioactive isotopes of these metals. Both fission and activation products in
- 7 liquid and gaseous forms are removed continuously from the reactor coolant by being captured
- 8 on filter media or by demineralization.
- 9 When a certain percentage of the fuel in a fuel rod assembly has been exhausted (i.e.,
- 10 fissioned), it is called spent fuel, and the spent fuel rod assembly is removed from the reactor
- 11 core for disposal. Spent fuel assemblies are removed from the reactor core during reactor
- 12 shutdown periods, and they are stored in a spent fuel pool.
- 13 HNP has developed procedures for the disposal of sanitary, solid, chemical, and radioactive
- 14 wastes that are intended to reduce adverse impacts from these sources to levels that are
- 15 acceptably low; however, a small operational impact will be present as long as the plant is in
- 16 operation. Radioactive wastes are a product of plant operations. Long-term disposal of spent
- 17 fuel and other solidified forms of radioactive materials must be considered.
- 18 HPN publishes an Annual Radiological Environmental Operating Report that contains data on
- 19 the radiological impact of radioactive effluents on the environment based on the sampling of
- 20 environmental media. In addition, the results from monitoring discharges of radioactive liquid
- 21 and gaseous effluents are contained in an annual report entitled, *Shearon Harris Nuclear Power*
- 22 Plant, Annual Radioactive Effluent Release Report. The HNP Offsite Dose Calculation Manual
- 23 (ODCM) contains the methodology and parameters used in the calculation of off-site doses
- resulting from radioactive gaseous and liquid effluents, in the calculation of gaseous and liquid
- effluent monitoring alarm and trip set points, and in the conduct of the Radiological
 Environmental Monitoring Program (REMP). The ODCM also contains the radioactive effluent
- 27 controls and radiological environmental monitoring activities and descriptions of the information
- that should be included in the Radiological Environmental Operating Program reports and in the
- 29 Radioactive Effluent Release reports that are required by 10 CFR Part 50, Appendix I, and
- 30 10 CFR Part 50.36a.

31 2.1.4.1 Liquid Waste Processing Systems and Effluent Controls

- 32 Liquid radioactive wastes are collected, monitored, and processed by a combination of
- 33 mechanisms, including holdup (permitting radioactive decay), filtration, demineralization, and
- 34 ion-exchange treatment (removal of insoluble particulates and soluble contaminants), degassing
- 35 (removal of dissolved gases), and evaporation (volume reduction). After processing, most of
- 36 the liquids are recycled back into the primary coolant system or other liquid systems within the
- 37 plant and reused. The remaining wet residues or concentrates are solidified and sent offsite for
- 38 disposal.

1 Liquid waste from various equipment and floor drains and discharges from the reactor process 2 and auxiliary systems is processed through the Liquid Waste Processing System (LWPS) that 3 provides for the collection, storing, processing, and controlled release of radioactive and 4 potentially radioactive liquids (Progress Energy 2006a). If sampling results show that liquid 5 concentrations are sufficiently low, liquid waste may be released to the environment. The 6 discharge of treated wastes is controlled and monitored to ensure that any discharges are 7 ALARA and that they are in conformance with the requirements specified in 10 CFR Part 20 and 8 10 CFR Part 50, Appendix I (Progress Energy 2006a). The LWPS is designed to collect plant 9 radioactive waste water and, by processing, reduce the radionuclide concentration to permit its 10 discharge to the environs. 11 The Equipment Drain Treatment System is one of the main drainage systems that provide the 12 interface between reactor auxiliary equipment and the waste processing treatment facilities. 13 The Equipment Drain System provides both a means to control and process liquid waste as well as a means for capturing and transferring radioactive gases that escape from the liquid to the 14

- gaseous waste system. The Equipment Drain System and the Filter Backwash System are
 generally kept segregated from the other waste streams, since they tend to be higher in tritium
- 17 concentration. Tritiated waste streams are processed using either the Modular Fluidized
- 18 Transfer Demineralization System (MFTDS), direct evaporation, or both (Progress Energy
- 19 2006a). The waste material handled by the Floor Drain Treatment System, Laundry and Hot
- 20 Shower System, and the Chemical Drain System have not differed to the point that separate
- 21 processing has been necessary. (There are no floor drains connected to the radioactive
- 22 Equipment Drain System, except in the Containment Building.)
- The Filter Backwash System, a subsystem of the LWPS, backflushes designated flushable
 filters; then collects, stores, and transfers filtered sludge and particulates to the Solid Waste
- 25 Processing System via the filter particulate concentrates tank.
- 26 The Secondary Waste Treatment System collects, stores, and processes both low conductivity
- and high conductivity waste water. Components of the waste material handled by the
- 28 Secondary Waste Treatment System are not safety related and are not required to operate
- 29 during a design basis accident (Progress Energy 2006a).
- 30 The HNP *Radioactive Effluent Release Reports* for the 5-year period from 2002 through 2006
- 31 were reviewed (Progress Energy 2003a, 2004a, 2005a 2006d, 2007a). No uncontrolled liquid
- 32 releases to the environment were reported. Calculated doses in the HNP Radioactive Effluent
- 33 Release Reports were very small for each year during the 5-year period with the highest dose of
- 1.86×10^{-4} mSv (0.0186 mrem) reported for 2004. Releases of radioactive liquids are expected
- to continue at approximately the same rate during the renewal period. According to the HNP
 Radioactive Effluent Release Report for 2006, the maximum individual offsite annual whole
- 36 *Radioactive Effluent Release Report for 2006*, the maximum individual offsite annual whole 37 body dose from liquid effluents was calculated to be 5.95×10^{-5} mSv (5.95×10^{-3} mrem).
- 38 Section 2.2.7 provides more discussion of the calculated doses to the maximally exposed
- individual as a result of radioactive liquid effluent releases.

1 Based on the system described above as well as the design and previous performance of the

2 HNP plant, liquid effluents would be expected to be released in the similar amounts during the

3 renewal period. Therefore, the resulting doses to members of the public would be expected to

4 be below the dose design objectives in Appendix I to 10 CRF Part 50.

5 2.1.4.2 Gaseous Waste Processing Systems and Effluent Controls

6 The HNP Gaseous Waste Processing System (GWPS) is designed to collect, process, and 7 store gaseous wastes that are generated by plant operations. All GWPS equipment is located 8 inside the WPB, and all GWPS equipment is controlled from the WPB Control Room. The ten 9 waste gas decay tanks of the gaseous radwaste system provide adequate off-gas holdup time 10 to allow significant decay of the short-lived radionuclides (such as nitrogen-16 and oxygen-19), 11 as well as the decay of short-lived isotopes of the fission product noble gases (primarily xenon

12 and krypton). Nine of these tanks are used for normal operations while one is kept at a low

- 13 pressure to collect relief valve discharges (Progress Energy 2006a). Storage of waste gas up to
- 14 90 days is provided by retention in a gas-decay tank. Hydrogen (some of which is the

15 radioactive isotope tritium with a half-life of 12.32 years) is removed continuously by the

16 hydrogen recombiner to form liquid water, and the water is processed by the LWPS.

17 The largest quantity of radioactive gas comes from the volume control tank. Smaller quantities

18 of radioactive gas are received via the vent connections from the recycle evaporator gas

19 stripper, the reactor coolant drain tank, the pressurizer relief tank, and the recycle holdup tank.

20 (The waste evaporator will be vented to the GWPS when it is used as a recycle evaporator.)

21 The GWPS system is designed to ensure that the calculated dose to members of the public

from the release of gaseous effluents is in accordance with the dose design objectives of

23 Appendix I to 10 CFR Part 50. The GWPS has sufficient capacity and redundancy to control

- releases such that the discharge(s) is within the limits of 10 CFR Part 20 (Progress Energy
- 25 2006a).

26 The GWPS conforms to the requirements of General Design Criterion 60 of Appendix A to 10

27 CFR Part 50 by providing both holdup and storage capacity. This design feature reduces the

28 need for releasing radioactive effluents during unfavorable environmental conditions. The

29 design features of the GWPS are based on continuous operation of the plant with the

30 assumption that one percent of the rated core power is generated by fuel rods containing

31 cladding defects and the assumption that this leaky condition exists over the lifetime of the 32 plant.

The HNP Radioactive Effluent Release Reports for the 5-year period from 2002 through 2006 were reviewed (Progress Energy 2003a, 2004a, 2005a 2006d, 2007a). No unplanned gaseous effluent release occurred during 2002, one during 2003, seven during 2004, eight during 2005, and two during 2006. The calculated offsite doses were well below all administrative limits "for all vital organs" for each of the five years, and there was no indication that any of these releases required special reporting.

- 1 According to the HNP Radioactive Effluent Release Reports, the annual dose from the gaseous
- 2 pathway is based on the highest calculated twelve-year annual average relative concentration
- and deposition factor for particulates at the most restrictive location on the site boundary. For
- 4 2006, the maximum individual offsite annual dose from gaseous effluents was calculated to be 5 7.40×10^{-7} mGy (7.40×10^{-5} mrad) from beta radiation and 7.18×10^{-7} mGy (7.18×10^{-5}
- 5 7.40×10^{-7} mGy (7.40×10^{-5} mrad) from beta radiation and 7.18×10^{-7} mGy (7.18×10^{-5} 6 mrad) from gamma radiation. The average maximum individual offsite annual dose from
- 7 gaseous effluents for the 5-year period was calculated to be 3.10×10^{-6} mGy (3.10×10^{-4}
- 8 mrad) from beta radiation and 1.19×10^{-6} mGy (1.19×10^{-4} mrad) from gamma radiation.
- 9 Section 2.2.7 provides more discussion of the calculated doses to the maximally exposed
- 10 individual as a result of radioactive gaseous effluent releases.
- 11 All gaseous effluent discharge paths are monitored for radioactivity, in compliance with General
- 12 Design Criterion 64 of Appendix A to 10 CFR Part 50, to ensure that radioactivity concentrations
- 13 do not exceed predetermined limits. If a limit is exceeded, discharge will be terminated
- 14 automatically (Progress Energy 2006a).

15 2.1.4.3 Solid Waste Processing

16 The Solid Waste Processing System (SWPS) collects, controls, processes, packages, handles, and temporarily stores radioactive waste generated as a result of normal operation of the plant, 17 18 including anticipated operational occurrences. Solid wastes include filter sludge, evaporator 19 bottoms, spent resins, tools and equipment (that are either radioactive or contaminated with 20 radioactive material), and miscellaneous radioactive wastes from plant and laboratory operations, maintenance, and cleanup operations. The objective of the Solid Waste Processing 21 22 System is to convert radioactive wastes into packaged forms acceptable for offsite disposal as 23 solid waste. In addition, the SWPS is to provide a reliable means for processing the material 24 while minimizing radiation exposure to plant personnel and to the general public in compliance 25 with the requirements of 10 CFR 20 and 10 CFR 50. The SWPS was designed to perform 26 these functions without limiting the operation or availability of the plant. The original liquid waste 27 processing equipment has been removed from service and placed in a lay-up condition. 28 Although this equipment has been abandoned, solidification system equipment could be 29 returned to service to process spent resins, filter sludges, and evaporator bottoms. There are 30 also provisions for the use of vendor-supplied solidification or dewatering systems. The SWPS 31 prepares waste material for transportation to an offsite disposal facility, and solid radioactive 32 waste is shipped off-site in vehicles that are equipped with adequate shielding to comply with 33 Department of Transportation (DOT) and NRC regulations. Provisions are made for the use of a Vendor Mobile Solid Waste Processing System (Progress Energy 2006a). 34

- The Waste Processing Building (WPB) houses the SWPS, the Liquid Waste Processing System (LWPS), and the Gaseous Waste Processing System (GWPS). In addition, the WPB contains laboratories and personnel facilities. The WPB provides barriers against fire, flooding, water
- spray, high energy fluid release, and airborne objects. Tanks and processing equipment, which
 contain large quantities of radwaste, are shielded, and ventilation air flows from areas having

- 1 low airborne radioactivity concentrations to areas that may have higher radioactivity
- 2 concentrations (Progress Energy 2006a). Both of these design features are to help effect
- 3 implementation of ALARA for personnel.

4 Process wastes originate in the LWPS, the Chemical and Volume Control System (CVCS), the

5 Boron Thermal Regeneration System (BRS), and other HNP systems. Wet wastes that are

6 generated during normal plant operations are dewatered or solidified. The SWPS is designed to

7 hold one day of production of evaporator concentrates at normal generation rates before

8 solidification is required. The SWPS receives process waste filter sludge, evaporator bottoms,
9 and spent resins, and other solid radioactive wastes such as contaminated paper, cloth,

10 construction materials, laboratory supplies, and other non-retrievable items such as those that

11 are generated by normal operations of the plant (Progress Energy 2006a).

- 12 Dry active waste (DAW) processing is performed by an off-site vendor that uses an effective
- 13 type of volume reduction for the various types of DAW shipped from the HNP. The DAW is
- 14 collected in shipping containers that are retained on site until a sufficient quantity of waste has
- 15 been collected for shipment. This waste is then shipped to an off-site DAW processing facility

16 where it is processed, packaged for disposal, and ultimately shipped to the low-level waste

17 disposal facility (Progress Energy 2006a). Transportation and disposal of solid radioactive

18 wastes are performed in accordance with the applicable requirements of 10 CFR Part 20,

10 CFR Part 71, and 10 CFR Part 61 as well as applicable state regulations.

20 According to the HNP Annual Radioactive Release Report for Year 2006 (Progress Energy

21 2007a), 7.4×10^3 MBq (0.2 Ci) of radioactivity in a volume of 0.927 m³ (32.7 ft³) was disposed

from the HNP site in an approved shipping container in the form of Waste Class A spent resins.

In the form of Waste Class A DAW, 58.1 m³ (2052 ft³) containing 4.51×10^5 MBq (12.2 Ci) of radioactivity was disposed from the HNP site during 2006. The majority of the disposed

radioactivity was disposed from the HNP site during 2006. The majority of the dispose radioactivity was due to cobalt-60, iron-55, nickel-63, and cesium-137. No irradiated

26 components, control rods, or other solid radioactive wastes were disposed from the HNP site

- 27 during 2006. The total radioactivity disposed from HNP in the form of solid radioactive waste
- 28 during 2006 was reported as 3.35×10^6 MBg (90.5 Ci), and most of this activity was associated
- 29 with spent resins, filter sludges, and evaporator bottoms.
- 30 The average amount of radioactivity in solid radioactive waste that was disposed annually
- 31 during the past 5 years was approximately 5.96×10^6 MBq (161 Ci).

32 2.1.5 Nonradioactive Waste Systems

33 Nonradioactive waste, such as nonhazardous waste, hazardous and universal waste, mixed

34 waste, sanitary and industrial wastewater, sanitary sludges, and air emissions is generated at

- 35 HNP from normal operations and plant maintenance. These waste streams are regulated by
- 36 local and State agencies through permitting and compliance activities.

1 2.1.5.1 Nonradioactive Waste Streams

- 2 Nonhazardous waste, such as office trash, used oil, and kitchen waste, is generated as part of
- 3 routine daily operations. From 2002 to 2006, approximately 150,000 kg (180 tons) to
- 4 300,000 kg (320 tons) of nonhazardous solid waste was generated and disposed of at the Wake
- 5 County Landfill (Progress Energy 2007d). Two trash compactors are used to decrease the
- 6 volume of trash prior to offsite disposal.
- 7 CP&L operated an unlined industrial landfill onsite until December 2003 for the disposal of
- 8 wood, concrete, paint and paint waste, activated charcoal, industrial greases, and waste ion
- 9 exchange resins. North Carolina Department of Environmental and Natural Resources
- 10 (NCDENR) issued a letter of closure for the landfill in May 2005. As a condition of the State-
- 11 approved Closure Plan, CP&L performs groundwater monitoring around the closed landfill.
- 12 Section 2.2.3.2 provides more details on the groundwater monitoring program.
- 13 The Resource Conservation and Recovery Act (RCRA) established regulations regarding the
- 14 treatment, storage, and/or disposal of hazardous waste. RCRA regulations are administered in
- 15 North Carolina by the NCDENR (15A NCAC 13A.0100). HNP is a small-quantity hazardous
- 16 waste generator (NCD 991278284), generating less than 1000 kg (2200 lb) of hazardous waste
- 17 per month. From 2003 to 2006, approximately 500 kg (1100 lbs) of hazardous waste was
- 18 generated annually. In 2002, approximately 2200 kg (5000 lb) of hazardous waste was
- 19 generated.
- 20 Universal wastes are hazardous wastes that have been specified as a universal waste by the
- 21 EPA. Universal wastes, including mercury-containing equipment, batteries, lamps, and
- 22 pesticides, have specific regulations to ensure they are properly handled and treated (40 CFR
- 23 Part 273). North Carolina has incorporated, by reference, the EPA's regulations regarding
- 24 universal wastes (15A NCAC 13A.0119).
- 25 HNP is a small-quantity generator of universal waste, generating waste batteries, waste
- 26 fluorescent lamps, waste mercury-containing equipment, and computer components from
- 27 normal facility operations. The universal wastes are accumulated in satellite areas and then
 28 stored in a designated storage warehouse. The wastes are disposed of off-site by a contract
 29 service.
- NCDENR conducts random compliance audits of HNP's nonradiological waste program. The
 last audit of HNP by NCDENR was in 2005 and no violations were noted.
- 32 The Emergency Planning and Community Right-to-Know Act (EPCRA), requires applicable
- 33 facilities to provide information on hazardous and toxic chemicals to emergency planning
- 34 authorities. HNP is subject to Federal EPCRA and North Carolina Right-to-Know Act reporting
- 35 requirements and, therefore, submits annual Section 312 Tier II reports to local emergency
- agencies for substances such as resins, gases, sealants, antifreeze, and oils (Progress Energy
 2007g).

2-13

- 1 Low-level mixed wastes (LLMW) are wastes that exhibit hazardous characteristics and contain
- 2 low-levels of radioactivity (40 CFR 266). EPA (or the authorized state agency) regulates the
- 3 hazardous component of the mixed waste through RCRA, and NRC regulates radioactive waste
- 4 subject to the Atomic Energy Act. North Carolina has incorporated by reference federal
- 5 regulations exempting LLMW from RCRA storage and treatment regulations provided the LLMW
- 6 meets specific conditions (15A NCAC 13A.0111).
- 7 HNP accumulates LLMW, such as contaminated used oil or asbestos gaskets, during routine
- 8 facility operation and maintenance. Although a small amount of mixed waste is accumulated at
- 9 HNP, no LLMW has ever been shipped offsite for disposal. When it becomes necessary, a
- 10 contract service would remove the LLMW from HNP and dispose of the waste at a permitted
- 11 facility.
- 12 There are two State-permitted sewage treatment plants that treat sanitary waste from the HNP
- 13 site and the Harris Environmental and Education Center (HEEC). Sludge is periodically
- 14 removed from the HNP treatment plant, such as during outages, and either sent to the HEEC
- 15 treatment plant or is removed by a contractor that land applies the sludge offsite. Wastewater
- 16 from the HNP treatment is released to the Harris Reservoir through a National Pollutant
- 17 Discharge Elimination System (NPDES) permitted outfall (Outfall No. 002). The HEEC sewage
- treatment plant also sends wastewater through an NPDES-permitted outfall (Outfall No. 007) to
- 19 Harris Reservoir. More information regarding the NPDES permit and associated outfalls is
- 20 provided in Section 2.2.3.1.
- 21 CP&L has procedures in place for the proper handling and disposal of biological waste
- according to Federal (29 CFR 1910.1030) and State (15A NCAC 13B.1200) regulations.
- 23 Nonradioactive biological waste is to be taken to the In-Processing Facility for disposal. If the
- biological waste has a radiological component, it must still be marked as biological waste but
- 25 removed by the radiological waste contractor.
- 26 Nonradioactive air pollutants are released into the atmosphere from the use of oil-fired burners
- 27 and emergency diesel generators. HNP has a Synthetic Minor Air Permit (No. 08455Ro4) from
- the NCDENR, Division of Air Quality. More information about air emissions is provided in
- 29 Section 2.2.4.

30 2.1.5.2 Pollution Prevention and Waste Minimization

- 31 CP&L has an active waste minimization program at HNP. Aluminum cans, antifreeze, batteries
- 32 (non-universal waste), cardboard, oil, paper, printer cartridges, scrap metal, wood, pallets, and
- 33 lighting are all recycled, diverting thousands of pounds of waste from the landfill.
- 34 The EPA's Office of Pollution Prevention and Toxics has established a clearinghouse that
- 35 provides information regarding waste management and technical and operational approaches to
- 36 pollution prevention. The EPA's clearinghouse can be used as a source for additional
- 37 opportunities for waste minimization and pollution prevention at HNP, as appropriate.

- 1 Additionally, the NCDENR Division of Pollution Prevention and Environmental Assistance
- 2 provides compliance resources, technical assistance, and training for industry on pollution
- 3 prevention initiatives.

4 **2.1.6** Plant Operation and Maintenance

5 Maintenance, inspection, testing, and surveillance activities are performed at HNP in order to 6 satisfy the current licensing requirements for the facility and to ensure compliance with 7 environmental and safety regulations. Some activities can be performed while the reactor is 8 operating, but others require that the facility be shut down before they can be performed. Long-9 term outages are required for refueling and for certain types of repairs or maintenance activities, 10 such as replacement of a major reactor system or major support system component. HNP is on 11 a nominal 18-month refueling cycle (Progress Energy 2006b). During refueling outages, site 12 employment increases above the permanent workforce by as many as 800 workers for 13 temporary duty. Progress Energy has stated that no refurbishment is needed (Progress Energy 14 2006b); therefore, any employment increment during license renewal depends on the programs 15 and activities that are required for managing the effects of aging.

- 16 Numerous maintenance, inspection, testing, and surveillance activities are conducted. Some of
- 17 these are periodic (such as annually), while others are conducted on an as needed basis.
- 18 Some of these activities can only be performed during a refueling outage. Inspections for
- abrasion, abnormal wear, signs of corrosion, material degradation, bent or damaged members,
- 20 loose bolts/components, loose connections, broken welds, component performance, etc. are
- 21 conducted (Progress Energy 2006b).

22 2.1.7 Power Transmission Lines

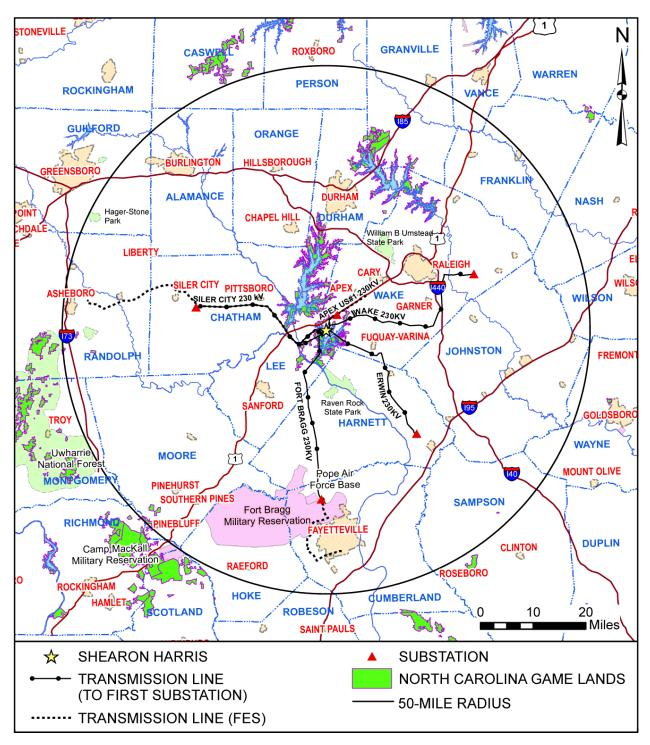
HNP is currently connected to the regional grid via seven 230-kV transmission lines in the HNP
 switchyard, all of which are owned, operated, and maintained by Progress Energy. The Final

- 25 Environmental Statement (FES) for the construction of the HNP site (AEC 1973) and the FES
- 26 for the operation of the HNP site (NRC 1983) discuss eight transmission lines intended to
- 27 connect the HNP site with the regional transmission grid. Changes have been made to the
- transmission system since the publication of these FESs. Six of the eight lines discussed in the
- FESs were built, and one new line was added later during operation of HNP (Progress Energy
- 30 2006b). Additionally, the Apex-U.S. 1 line, discussed below, has been shortened.
- 31 Transmission lines considered in scope for license renewal are those constructed to connect the
- 32 facility to the transmission system (10 CFR 51.53(c)(3)(ii)(H)); a discussion of the seven in-
- 33 scope transmission lines follows.
- 34 Four transmission lines (Siler City, Cape Fear North, Cape Fear South, and Fort Bragg-
- 35 Woodruff Street) originate at the HNP switchyard and share a 110-m (350-ft) wide right-of-way
- 36 (ROW) for 1.6 km (1 mi), located within the HNP site boundary. The Siler City and Fort Bragg-
- 37 Woodruff Street transmission lines then split, each having a separate 30-m (100-ft) wide ROW.

- 1 The Cape Fear North and Cape Fear South transmission lines continue sharing a ROW, which
- 2 is 30 m (100 ft) wide after the first mile. The remaining three transmission lines, Apex–U.S. 1,
- 3 Erwin, and Wake, each have 30-m (100-ft) wide ROWs starting at HNP. Figure 2-5 shows the
- 4 location of all seven transmission line ROWs.

5 Originating at the HNP switchyard, the 50-km (31-mi) long Siler City line runs south from the 6 plant, and then west to a substation in Siler City. The 12-km (7.4-mi) long Cape Fear North line 7 and 10-km (6.5-mi) long Cape Fear South line both extend from the HNP switchyard to the Cape Fear Plant. The Cape Fear Plant transmits electricity to the grid via these lines in the 8 9 plant's switchyard. The lines also provide a source of power from the Cape Fear Plant to HNP 10 for activities such as refueling. Therefore, the sections of the Cape Fear North and Cape Fear South lines that run from the Cape Fear Plant switchyard to HNP are considered in scope for 11 12 this draft SEIS. The 58-km (36-mi) long Fort Bragg–Woodruff Street transmission line runs south from the plant to the Woodruff Street substation. A ROW remains along the stretch that 13 14 formerly extended an additional 34 km (21 mi) to Favetteville, North Carolina, and is considered 15 out of scope for this draft SEIS. The Apex–U.S. 1 line extends 6 km (4 mi) northeast of HNP to 16 a substation in Apex. The 48-km (30-mi) long Erwin transmission line, referred to in the FES for 17 construction as the "Harris-Fuguay-Erwin North line," extends east of the HNP site to a substation near Erwin (AEC 1974). The 61-km (38-mi) long Wake transmission line runs 18

- 19 northeast to a substation near Raleigh.
- 20 CP&L owns and operates 227 km (142 mi) of transmission lines and maintains 2747 ha
- 21 (1717 ac) of ROWs associated with the transmission lines (Progress Energy 2006b). The
- 22 transmission lines do not cross any Federal, state, or local parks, though the lines do cross land
- established and set aside for the North Carolina Game Lands program in four locations:
- 24 Chatham Game Lands and Shearon Harris Game Lands to the south and southwest of HNP,
- and Shearon Harris Game Lands to the east and northeast of HNP (Progress Energy 2006b).
- 26 ROW vegetative maintenance practices use an Integrated Vegetation Management (IVM)
- 27 approach that includes both mechanical and chemical control methods. Mechanical methods
- consist primarily of mowing, with supplementary pruning, felling, and hand trimming as needed.
- 29 Mowing is completed on a 3-year cycle. Chemical control methods consist of application of
- 30 EPA-approved herbicides and tree-growth-regulating chemicals (Progress Energy 2006b).
- 31 CP&L staff aims spray away from streams and wetlands when applying chemicals to ROWs that
- 32 cross those areas and performs flyover inspections three times each year to identify any
- 33 vegetative interference with transmission lines. Procedures are in place to manage
- environmental incidents that might occur within the ROW, such as a chemical build-up in a
- 35 wetland area. CP&L staff limits erosion around stream crossings and wetlands by using
- 36 appropriate procedures and methods.





1

(Progress Energy 2006b)

December 2007

Figure 2-5. Map of Transmission Lines within 80-km (50-mi) Radius of HNP

1 2.2 Plant Interaction with the Environment

2 Sections 2.2.1 through 2.2.8 provide general descriptions of the environment near HNP as

3 background information. They also provide detailed descriptions where needed to support the

4 analysis of potential environmental impacts of refurbishment and operation during the renewal

5 term, as discussed in Chapters 3 and 4. Section 2.2.9 describes the historic and archaeological

6 resources in the area, and Section 2.2.10 describes possible impacts associated with other

7 Federal project activities.

8 2.2.1 Land Use

9 HNP is located primarily in the southwest corner of Wake County with a small portion of the site

10 extending into southeastern Chatham County, North Carolina (Figure 2-1). The City of Raleigh

- 11 is located approximately 26 km (16 mi) to the northeast of HNP and the City of Sanford is
- 12 located approximately 24 km (15 mi) to the southwest (Figure 2-2). The Cape Fear River flows
- 13 in a northwest-to-southeast direction approximately 11 km (7 mi) south of HNP (Figure 2-1).
- 14 In 1980, the Carolina Power & Light Company (CP&L) constructed a dam on Buckhorn Creek
- about 4 km (2.5 mi) north of its confluence with the Cape Fear River to create the Harris
- 16 Reservoir, which is used for cooling tower makeup water. The HNP power block area,
- 17 consisting of the reactor building, generating facilities, and switchyard, is located on a peninsula
- 18 extending southeast into the Harris Reservoir; about 7 km (4.5 mi) north of the Harris Dam
- 19 (Figure 2-3).

20 The industrial portion of the HNP site occupies approximately 178 ha (440 ac) and consists of

21 generating facilities, warehouses, parking lots, equipment storage, and laydown areas. An

additional 300 ha (700 ac) of the site have been leased to Wake County for a Fire/Rescue

Training Facility (8 ha [20 ac]) and for Harris Lake County Park (280 ha [680 ac]). Most of the

remaining portion of the HNP site (between 2000 and 2500 ha (5000 and 6000 ac]) is forested

and managed for timber production (Progress Energy 2006b).

26 2.2.2 Water Use

HNP uses a closed-cycle cooling system with cooling tower makeup (CTMU) water, emergency

28 service water, plant service water, and potable water all supplied from the Harris Reservoir or

- the auxiliary reservoir. The main Harris Reservoir has a full pool elevation of 67 m (220 ft) above
- 30 mean sea level (MSL) and covers an area of 1680 ha (4150 ac). The auxiliary reservoir, which
- serves as the HNP ultimate heat sink, has a surface area of approximately 130 ha (321 ac) and
 an average surface elevation of 77 m (252 ft) above MSL (Progress Energy 2006b).

1 2.2.2.1 Surface Water Use

- 2 During normal operation of HNP, an average 54.5 million L/day (14.4 million gal/day [MGD]) of
- 3 water are lost through evaporation and an additional 15 million L/day (4 MGD) are lost to
- 4 blowdown (Progress Energy 2006b). CTMU water is withdrawn from Harris Reservoir, which is
- 5 equipped with an intake structure and two CTMU pumps, each rated at 26,000 gpm. In
- 6 addition, the auxiliary reservoir has two emergency service water pumps, each rated at
- 7 20,000 gpm. Operations of the HNP water systems are described in Section 2.1.3.
- 8 The CTMU pumps are also used to transfer water from the main reservoir to the auxiliary
- 9 reservoir to maintain the volume of water needed for the emergency service water system,
- 10 particularly during drought conditions. The emergency service water system allows water from
- either reservoir to be pumped to the reactor and other critical components during a loss-of-
- 12 coolant accident or loss of off-site power.
- 13 Water from the auxiliary reservoir is treated onsite and used as potable water throughout the
- 14 plant. Some of the water is also piped to the HNP demineralized water system where it is
- 15 treated and demineralized for use in a variety of plant components and systems. HNP does not
- 16 utilize water from outside sources and has no plans to do so in the future (Progress Energy
- 17 2006b).

18 2.2.2.2 Groundwater Use

- 19 HNP is located in the Piedmont physiographic province and is underlain by Triassic age sedimentary rocks of the Newark Group. The uppermost aquifer depth ranges from 9 to 27 m 20 21 (30 to 90 ft) below the surface and lies within the bedrock material. The residual soils derived 22 from the underlying bedrock are dominated by clay and impede groundwater recharge to the 23 bedrock aguifer. Due to the low permeability of the bedrock material, groundwater flow beneath 24 the plant and surrounding area primarily occurs in fractures located within the bedrock. This 25 results in limited use of groundwater in the area. Average yields from area wells are reported to 26 be less than 19 L/min (5 gpm), but yields may range up to 80 L/min (20 gpm). All public water
- 27 supplies within the region obtain water from surface water sources (Progress Energy 2006b).

28 2.2.3 Water Quality

29 2.2.3.1 Surface Water

Surface water quality is regulated through the EPA NPDES permit program. Section 402 of the
 Clean Water Act specifies that "NPDES prohibits [discharges] of pollutants from any point
 source into the nation's waters except as allowed under an NPDES permit." Its purpose is to
 regulate the discharge of wastewater to maintain water quality of receiving water bodies. The
 EPA delegated its authority to NCDENR for administration of the NPDES program in North
 Carolina.

1 The NCDNER issued the renewed HNP NPDES Permit No. NC0039586 with an effective date

2 of March 1, 2007 (Progress Energy 2007c). There are seven major wastewater discharge

3 points (outfalls) at HNP. Outfalls 001 through 005 are each individually monitored and are

4 combined at Outfall 006 in a 91 cm (36 in) diameter pipe which discharges to the southern part

5 of Harris Reservoir at a depth of 12 m (40 ft). Outfall 006 is sampled on the edge of the HNP

6 power block area prior to the combined waste water moving down-gradient to the reservoir.

7 Outfall 007 discharges wastewater from the Harris Energy and Environmental Center sewage

8 treatment plant located on the north end of Harris Reservoir. The wastewater outfalls are

9 further described in Table 2-1.

10

Table 2-1. HNP Wastewater Discharge Outfalls

Outfall Number	Description	Flow Rate
001	Cooling Tower Blowdown	4–6 MGD
002	Sewage Treatment Facility	0.025 MGD
003	Metal Cleaning Wastes	intermittent
004	Low-Volume Wastes	0.2 MGD
005	Radwaste Treatment System	10 gpm
006	Combined Outfall	4–6 MGD
007	Harris Energy and Environmental Center Wastewater	0.017 MGD

Source: Progress Energy 2007c

- Within the past 5 years, there have been three exceedances within HNP's water monitoringprogram.
- 13 2/18/2004: Sewage overflow in Outfall 007
- 2/23/2004: Elevated chlorine levels in Outfall 001 due to a stuck pump controller
- 6/25/2004: Elevated zinc concentrations in Outfall 006 (combined outfall)
- 16 The NCDENR was notified of each occurrence and the exceedance was immediately corrected.
- There have been no Notices of Violation (NOVs) at HNP with regard to water monitoringprograms in the past 5 years.
- 19 In April 2006 HNP received a wastewater pump and haul permit to remove 8500 gpd from the
- 20 waste water treatment plant and have it treated at the Harris Energy and Electrical Center
- sewage treatment plant. The removal was necessary because of the increased number of
- 22 workers on-site during a planned outage. The volume of wastewater removed averaged

1 11,000 L/day (3000 gpd). The work was completed in May 2006, and the permit was 2 terminated.

3 The 11 HNP storm water outfalls receive precipitation and runoff from the plant area with

4 discharge going to either the Harris Reservoir or the auxiliary reservoir. Based on average

5 rainfall of 109 cm (43 in.) per year, the discharge through the storm drains is estimated at

6 33.3 million liters (8.8 million gallons) per month (Progress Energy 2006b). Water from

7 hydrostatic flushing of system piping, equipment and plant wash water, demineralized water,

potable water, and service water are also discharged from the storm water outfalls. Two of the 8

9 storm water outfalls (SW-003 and SW-006) are sampled as representative of conditions for the 10

NPDES permit. No NOVs have been reported for the storm water outfalls.

|--|

 Table 2-2.
 Storm Water Discharge Outfalls

Outfall	Impervious Surface Area (acres)	Total Area Drained (acres)
SW-A	0.27	5.07
SW-B	1.00	27.94
SW-001	8.74	66.05
SW-002	2.06	14.08
SW-003	6.58	14.74
SW-004	1.54	33.27
SW-005	9.77	11.53
SW-006	7.45	25.84
SW-007	1.81	45.15
SW-008	0.48	9.55
SW-009	1.24	8.72

Source: Progress Energy 2007c

12 2.2.3.2 Groundwater

13 During construction of HNP, three landfills were permitted onsite, but only one was used for

14 waste disposal. Each of the landfills has been closed with the last being the Industrial Landfill,

15 whose closure was effective on May 25, 2005, NC Permit #92-10. Seven monitoring wells were

installed in the vicinity of the industrial landfill in December 1986; two of these were later 16

abandoned because they were dry. Initial sampling showed no groundwater contamination. 17

18 The remaining five wells are sampled semiannually for metals and volatile organic compounds

19 for a 5-year period ending May 2010. The results are reported to the NCDENR, and no

- evidence of potential contaminants from the landfill has been reported (Progress Energy 2007b).
- 3 HNP also has an Underground Storage Tank (UST) Operating permit for 5 on-site USTs. As
- 4 shown in Table 2-3, contents of the tanks are exclusively petroleum products (Progress Energy
- 5 2007e).

6

Tank Number	Capacity (gallons)	Contents	Date Installed
001	10,000	Diesel/mixture	01/05/1993
002	10,000	Gasoline/mixture	01/05/1993
003	1,000	Kerosene/mixture	06/12/1999
14	175,000	Diesel/mixture	08/05/1984
15	175,000	Diesel/mixture	08/05/1984

Source: Progress Energy 2007e

7 2.2.4 Air Quality

8 HNP is located in the gently rolling central Piedmont region of the state, which rises above the

9 Coastal Plain and lies below the mountains to the west. The climate is warm during summer

- 10 when average temperatures tend to be in the 21°C (70°F) range, and cold during winter when
- 11 average temperatures tend to be in the 4.4°C (40°F) range. The warmest month of the year is
- 12 July with an average maximum temperature of 31.6°C (88.9°F), while the coldest month of the
- 13 year is January with an average minimum temperature of –0.33°C (31.4°F). Temperature
- variations between night and day tend to be lower during summer with a difference that can
- reach 10.5°C (19°F), and higher during winter with an average difference of 11.6°C (21°F).
 There are no distinct wet and dry seasons in the area of HNP; average rainfall varies around the
- 16 There are no distinct wet and dry seasons in the area of HNP; average rainfall varies around the 17 year. The annual average precipitation is about 111 cm (43.9 in.). The wettest average months
- 18 of the year are July, August, and September with rainfall of about 14.0 cm (5.5 in.) per month.
- 19 The driest average months of the year are October, November, and December with rainfall of
- 20 about 7.4 cm (2.9 in.) per month. Representative weather data was found at the nearby
- 21 Raleigh-Durham Airport weather station (SCONC 2007).
- The prevailing winds are generally from the southwest for 10 months of the year, and from the northeast during September and October. The average annual wind speed is about 3.3 meter
- 24 per second (7.4 miles per hour), with a maximum annual wind speed of 4.1 meters per second
- 25 (9.2 miles per hour). The highest wind gusts are in the range of 113 kilometers per hour
- 26 (70 miles per hour). Areas suitable for wind turbine applications have a wind power class rating

2-22

- 27 of 3 or higher. The wind power class for the HNP site is a relatively low Class 1 (Ramsdell
- 28 2007a; Elliott et al. 1987).

- 1 Tropical hurricanes or cyclones impact the coast of the state approximately one to two times per
- 2 year, most often in the late summer and early fall. Ocean temperatures are warmest during this
- 3 time of the year in the North Atlantic Basin. Since HNP is located well inland, the main impact
- 4 of hurricanes is increased precipitation. Economic losses can also result from hail and wind
- 5 from summer thunderstorms. Such storms tend to impact only limited areas. North Carolina is
- 6 outside the principal tornado area of the United States, but still averages two to three per year.
- 7 They occur mostly east of the Appalachian Mountains during early spring. The tornado strike
- 8 probability for HNP is about 6.7×10^{-4} (Ramsdell 2007b).
- 9 Nonradioactive air emissions from the HNP site are regulated by the NCDENR, Division of Air
- 10 Quality. HNP is located in Wake County, North Carolina, which is part of the Eastern Piedmont
- 11 Intrastate Air Quality Control Region (AQCR). The EPA has established National Ambient Air
- 12 Quality Standards (NAAQS) for six common pollutants: nitrogen dioxide, sulfur dioxide, carbon
- 13 monoxide, lead, ozone, and particulate matter with aerodynamic diameters of 10 microns or less
- 14 (PM₁₀). The EPA has designated all areas of the United States as having air quality better
- 15 ("attainment") or worse ("nonattainment") than the NAAQS.
- 16 All counties in the Raleigh–Durham–Chapel Hill Metropolitan Statistical Area, including Wake
- 17 County, are in nonattainment with respect to the new 8-hour ozone standard (EPA 2007). Wake
- 18 County is in attainment for all other air quality standards, except that it continues to be a
- 19 maintenance area for carbon monoxide (CO) (NCDENR 2007a).
- 20 In 1997, the EPA revised the national standard for ground-level ozone from a 0.12 ppm 1-hour
- 21 "peak" standard to a 0.08 ppm 8-hour "average" standard. This new standard is commonly
- referred to as the 8-hour ozone standard. In April 2004, EPA published the 8-hour ozone non-
- attainment designations, and announced that the 1-hour "peak" ozone standard will be phased
- 24 out.
- 25 The closest designated Class I Federal area is located 160 km from the HNP site. Class 1
- 26 Federal areas include places such as national parks, national wilderness areas, and national
- 27 monuments. These areas are granted special air quality protections under the Clean Air Act
- aimed at protecting visibility. Any modification to a major stationary source occurring within 100
- 29 km of a Class 1 Federal area must comply with established requirements. HNP is not a major
- 30 stationary source.
- 31 Diesel engines, diesel compressors, oil-fired boilers, and other sources associated with the HNP
- 32 site emit various nonradioactive air pollutants to the atmosphere, such as NO_x , SO_2 and CO.
- 33 Air emissions from these sources are subject to the terms and conditions of a Synthetic Minor
- 34 air permit issued by the North Carolina Environmental Management Commission Department of
- 35 Environment and Natural Resources, Division of Air Quality (Air Permit No. 08455R04). This
- permit is effective from March 21, 2007, until February 29, 2012 (NCDENR 2007b). The permit
 is based on the Synthetic Minor Air Permit Renewal Application submitted by Progress Energy
- 38 on December 20, 2006 (Progress Energy 2006c). In general terms, a Synthetic Minor air permit

- 1 is used for sources that have the potential to emit pollutants in excess of "Major Source"
- 2 thresholds, but have permit conditions restricting emissions to "Minor Source" levels. The HNP
- 3 plant must comply with the associated conditions of the permit, including emissions controls,
- 4 emissions reporting and notifications requirements. Compliance with the air permit conditions
- 5 has been excellent, with no reported violations related to air emissions (Lane 2007a). Permitted
- 6 equipment with nonradioactive air emissions at the facility includes:
- 7 Compressor 1 Fuel oil fired emergency compressor (475 horsepower)
- 8 Compressor 2 Fuel oil fired emergency compressor (475 horsepower)
- 9 Compressor 3 Fuel oil fired emergency compressor (475 horsepower)
- 10 Compressor 4 Fuel oil fired emergency compressor (475 horsepower)
- 11 Generator A Fuel oil-fired emergency generator (9074 horsepower)
- 12 Generator B Fuel oil-fired emergency generator (9074 horsepower)
- 13 Generator C Fuel oil-fired emergency generator (650 kilowatt)
- 14 Boiler B Fuel oil-fired boiler (87.4 million Btu per hour)
- 15 Temporary Boiler Fuel oil-fired boiler (86 million Btu per hour)
- 16 Temporary Firewater Pump Fuel oil-fired firewater pump (600 horsepower)
- 17 Temporary Generator Fuel oil-fired emergency generator (1300 kilowatt)
- 18 Some of the permitted sources are procured on a rental contract basis, and are not always
- 19 physically on site, specifically, the compressors, temporary boiler, and temporary generator.
- 20 In calendar year 2005, the total annual NO_x emission was 11.03 metric tons (12.16 tons) and
- 21 the total annual CO emission was 2.88 metric tons (3.17 tons), while all other emission
- 22 constituents were less than one metric ton (ton) (Lane 2007b). There are no significant
- changes proposed for nonradioactive air emissions from HNP, and there are no significant
- changes proposed to the limits and conditions of the Air Permit.

25 2.2.5 Aquatic Resources

- 26 HNP is located on a peninsula stretching from the northwest into the Harris Reservoir, with the
- 27 Tom Jack Creek arm of the reservoir located on the western side and the Thomas Creek arm
- 28 located on the eastern side. In late 1980, CP&L created the reservoir by impounding Buckhorn
- 29 Creek, a tributary of the Cape Fear River, within the Cape Fear River Basin. Eight tributaries

1 (Tom Jack Creek, Thomas Creek, Little White Oak Creek, White Oak Creek, Utley Creek, Cary

2 Branch, Jim Branch, and Buckhorn Creek) feed into the Harris Reservoir. The reservoir

3 supplies makeup water for HNP's cooling tower. CP&L created an auxiliary reservoir, by

4 impounding a 130 ha (321 ac) portion of the Tom Jack Creek arm of the Harris Reservoir

5 (Figure 2-3) to serve as the ultimate heat sink for the plant.

6 All seven transmission lines associated with HNP cross streams. The 50-km (31-mi) long Siler

7 City transmission line crosses about 20 streams, including Deep River and the Cape Fear River.

8 The 12-km (7.4-mi) long Cape Fear North transmission line crosses about 6 streams. The

9 10-km (6.5-mi) long Cape Fear South transmission line has only 1 stream crossing. The 58-km

10 (36-mi) long Fort Bragg–Woodruff Street transmission line crosses about 25 streams, including

11 the Cape Fear River. These four transmission lines also cross the Tom Jack Creek arm of the 12 reservoir and a finger of the Thomas Creek arm. The 6-km (4-mi) long Apex–U.S. 1

13 transmission line crosses about 8 streams and also crosses the Thomas Creek arm of the

14 reservoir. The 48-km (30-mi) long Erwin transmission line crosses about 25 streams. It also

15 crosses the White Oak Creek arm, the Little White Oak Creek arm, and the Thomas Creek arm

16 of the reservoir. The 61-km (38-mi) long Wake transmission line crosses about 24 streams,

17 including Little Oak Creek. It also crosses the Thomas Creek arm of the reservoir.

18 2.2.5.1 Water Body Characteristics

19 Reservoir level is controlled by a spillway in the Harris Dam, keeping the elevation at or below 67 m (220 ft). The dam regulates the streamflow of Buckhorn Creek, which continues 20 21 downstream of the dam until it joins the Cape Fear River. From 1981 to 2003, the annual mean 22 streamflow of Buckhorn Creek, measured 1.6 km (1 mi) downstream of the dam, ranged from 23 0.07 to 9 m³/sec (2.47 to 137 cubic feet per second [cfs]). The spillway is not controlled by 24 CP&L, but water spills over naturally due to rainfall for an estimated 6 months out of the year, with an annual average rate of 0.3 m³/sec (10 cfs) (4500 gpm or less than 2.5 million gallons 25 per year). The surface area of the reservoir is 1680 ha (4151 ac), with a maximum depth of 26 27 17 m (56 ft), a mean depth of 6.1 m (20 ft), a volume of 82,000 ac-ft (2.7 x 10¹⁰ gal), and an 28 average residence time of 28 months (NCDENR 2004). Under normal operations, only one of 29 the two makeup pumps takes up water, at a rate of 26,000 gpm. In addition to the receiving 30 discharge from HNP, the reservoir receives discharges from the Harris Energy and 31 Environmental Center and a wastewater treatment plant in Holly Springs via Utley Creek (a 32 tributary of White Oak Creek).

33 The shoreline and immediate watershed are wooded, and the drainage area consists of rolling

hills used for silviculture and agriculture. The bottom of Harris Reservoir is mostly clay, with

35 organic materials and some sand.

36 Harris Reservoir waters tend to be stratified in summer months and mixed in winter months

37 (Progress Energy 2001, 2003b). From data collected in 1992 and 2000, water temperatures

38 near the surface of the reservoir range from 7°C (50°F) in the winter to 32°C (90°F) in the

1 summer (CP&L 1994; Progress Energy 2001). Based on calculated North Carolina Trophic 2 State Index, Harris Reservoir is classified as eutrophic (NCDENR 2004). Although 3 concentrations of phosphorous and nitrogen rose rapidly in the late 1980s and early 1990s, 4 monitoring by CP&L in recent years has shown that nutrient levels are now stable, and are 5 typical of a productive, southeastern reservoir. Subsurface waters are seasonally oxygen-6 deficient. Other water quality parameters, such as total dissolved solids, turbidity, total organic 7 carbon, ions, total alkalinity, hardness, and copper, exhibit no significant spatial trends, and 8 none are at harmful levels for the local aquatic environment (Progress Energy 2003b). Mean 9 chlorophyll a concentrations, which are indicators of algal blooms, reflect moderate to high 10 productivity. In 1997 and 1998, concentrations of *chlorophyll a* exceeded the 40 microgram per liter (µg/L) North Carolina water guality standard, but as of 2002, this has not recurred (Progress 11 12 Energy 2001, 2003b).

13 The dominant species of aquatic plants are hydrilla (Hydrilla verticillata) and creeping water 14 primrose (Ludwigia grandiflora), both invasive species. In 1994, 1996, and 1997, CP&L stocked 15 the auxiliary reservoir with grass carp (Ctenopharyngodon idella) to control for hydrilla, and 16 according to the 2002 Environmental Monitoring Report (Progress Energy 2003b), no hydrilla 17 has been observed in the auxiliary reservoir. While these invasive species of aquatic vegetation 18 can be a nuisance for power plants, anglers perceive the plants as desirable fish habitat (Jones 19 et al. 2000; Kibler 2007). In 2002, water hyacinth (Eichhornia crassipes) and water lettuce 20 (Pistia stratiotes) were both observed in the Harris Reservoir. CP&L removed both species, and 21 neither invasive plant has been observed since then (Progress Energy 2003b).

On the shorelines of both the main and auxiliary reservoir, vegetation includes common cattail
(*Typha latifolia*), common rush (*Juncus effusus*) and woolgrass (*Scirpus cyperinus*). Water
shield (*Brasenia schreberi*) and fragrant water lily (*Nymphaea odorata*) grow throughout the
reservoir's littoral zone. Brittle naiad (*Najas minor*) has been found in the auxiliary reservoir. In
the White Oak Creek arm of Harris Reservoir, American lotus (*Nelumbo lutea*) grows (CP&L
1994).

Asiatic clam (*Corbicula fluminea*), an invasive freshwater mollusk, has been present in Harris

29 Reservoir for over a decade and continues to spread, based on qualitative observations made

30 by CP&L (CP&L 1994). As of 2002, the zebra mussel (*Dreissena polymorpha*), another

31 invasive freshwater mollusk, has not been found in Harris Reservoir (Progress Energy 2003b).

32 Harris Reservoir is dominated by bluegill (*Lepomis macrochirus*), redear sunfish (*L*.

33 microlophus), and largemouth bass (Micropterus salmoides). Together with black crappie

34 (*Pomoxis nigromaculatus*), these four members of the centrarchid family accounted for

35 80 percent of the mean number of fish per hour collected in Harris Reservoir in 2002 by

36 electrofishing sampling (Progress Energy 2003b), when the mean number of total fish per hour

37 collected was 322, which exceeded the reservoir averages from the previous 12 years. By

weight, the dominant species are bluegill, redear sunfish, largemouth bass, and gizzard shad

39 (*Dorosoma cepedianum*) (Progress Energy 2001, 2003b).

Other common fish species in the Harris Reservoir include bluespotted sunfish (*Enneacanthus gloriosus*), bowfin (*Amia calva*), brown bullhead (*Ameiurus nebulosus*), chain pickerel (*Esox niger*), channel catfish (*Ictalurus punctatus*), coastal shiner (*Notropis petersoni*), flat bullhead (*Ameiurus platycephalus*), golden shiner (*Notemigonus crysoleucas*), pumpkinseed (*Lepomis gibbosus*), redbreast sunfish (*L. auritus*), threadfin shad (*D. petenense*), warmouth (*L. gulosus*), white catfish (*Ameiurus catus*), white crappie (*Pomoxis annularis*), and white perch (*Morone americana*) (Progress Energy 2003b).

- 8 Several species were introduced to the reservoir. The non-native grass carp is an herbivore
 9 that was introduced to the auxiliary reservoir to control the spread of nuisance vegetation.
- 10 Common carp (*Cyprinus carpio*), native to Asia, was collected for the first time in 2000 in the
- 11 reservoir, although it had been previously known to exist in the Cape Fear River before the
- 12 impoundment of the reservoir (Progress Energy 2003b). Threadfin shad were stocked in the
- 13 Harris Reservoir once in 1987 by the North Carolina Wildlife Resources Commission to provide
- 14 prey for largemouth bass (Progress Energy 2006b). Channel catfish were stocked in the
- reservoir in 1985, but as of 1997, a reproducing channel catfish population has not been
- 16 established (Jones et al. 2000).
- 17 Harris Reservoir has become popular in recent years for largemouth bass fishing. Based on a
- 18 creel survey conducted July 1997 through June 1998 (Jones et al. 2000), the estimated fishing
- 19 effort during that time was 188,948 hours, or 118 hours/hectare (48 hours/ac). Sixty-seven
- 20 percent of the effort was directed at largemouth bass, with crappie fishing only 17 percent of
- effort (Jones et al. 2000). In response to the fishing pressure on Harris bass, in 2002 the North
- 22 Carolina Wildlife Resources Commission imposed a daily limit for largemouth bass of five in
- aggregate, of which only two may be less than 14 in. and none may be between 16 and 20 in.
- 24 (NCWRC 2007).
- American beavers (*Castor canadensis*) build lodges on Harris Reservoir, but their presence has not created a problem for the operation for the plant.
- 27 2.2.5.2 Threatened or Endangered Aquatic Species
- 28 Aquatic species that are listed as threatened or endangered by the U.S. Fish and Wildlife
- 29 Service (FWS) or the State of North Carolina and have the potential to occur in Wake or
- 30 Chatham counties or in counties crossed by HNP-associated transmission lines are presented
- 31 in Table 2-4.
- 32 Within Wake and Chatham counties and the counties (Cumberland, Harnett, Lee, and
- 33 Randolph) crossed by HNP-associated transmission lines, two aquatic species are Federally
- 34 listed as endangered: the Cape Fear shiner (*Notropis mekistocholas*) and the dwarf
- 35 wedgemussel (*Alasmidonta heterodon*) (NCNHP 2007).
- 36 The Cape Fear shiner is a small minnow, approximately 5 cm (2 in.) long. Associated with
- 37 gravel, cobble, and boulder substrates, the Cape Fear shiner is endemic to the upper Cape

1 Fear River Basin in the Central Piedmont of North Carolina and has been found in the tributaries 2 and mainstreams of the Deep, Haw, and Rocky rivers. Of the five populations remaining, two 3 are very small and unstable. The other three populations are estimated to have a total effective 4 population size (defined by the number of available breeding individuals) between 1500 and 5 3000 individuals. Three critical habitats were designated under the Endangered Species Act of 6 1973, as amended (ESA): in Chatham County, 6.6 km (4.1 mi) of the Rocky River; in Chatham 7 and Lee counties, 0.8 km (0.5 mi) of Bear Creek, 6.8 km (4.2 mi) of Rocky River, and 4 km 8 (2.6 mi) of Deep River; and in Randolph and Moore Counties, 2.4 km (1.5 mi) of Fork Creek and 9 6.6 km (4.1 mi) of Deep River (FWS 2007c). In 1972 CP&L reported the species as rare in Buckhorn Creek and not present in the other creeks (AEC 1974). One specimen was collected 10 in the Cape Fear River, downstream of the reservoir during pre-operational surveys in 1972 11 12 through 1980 (NRC 1983). In 1998, CP&L conducted a self-assessment of HNP for threatened 13 and endangered species, and reported that the nearest recorded Cape Fear shiner was from 14 Parkers Creek, a tributary of Jordan Lake (CP&L 1998). There are no details for when this specimen was found. The Cape Fear shiner is not currently known to inhabit Buckhorn Creek 15 16 or Harris Reservoir, and these waters have not been designated as one of the three critical 17 habitat areas.

18 Found in large rivers and small streams, the dwarf wedgemussel is small, with a shell that rarely 19 exceeds 45 mm (1.8 in.) in length. Individuals often burrow into clay banks near root systems of 20 trees, in mixed substrates of cobble, gravel, and sand, or occasionally in soft silt. Like all 21 freshwater mussels, this species uses fish hosts, including the tessellated darter (Etheostoma 22 olmstedi), Johnny darter (E. nigrum), and mottled sculpin (Cottus bairdi), as part of their 23 maturation process (FWS 2007a). There are no known populations of these fish species in the 24 Harris Reservoir (Progress Energy 2001, 2003b). Known populations of the dwarf 25 wedgemussel in North Carolina are found in certain creeks within the Neuse River and Tar 26 River Basins. The dwarf wedgemussel has not been found in the Cape Fear River Basin 27 (NCWRC 2007b).

28 The Sandhills chub (Semotilus lumbee), a Federal and State species of special concern, is

29 known to occur in a stream that crosses the Harris-Fayetteville transmission line ROW

30 (Progress Energy 2006b). No other aquatic threatened or endangered species or species of

31 special concern are known to occur at HNP or in its transmission line ROWs.

1	
2	

Table 2-4. Federally and State-Listed Aquatic Species Potentially Occurring in Wake or	
Chatham Counties or in Counties Crossed by Associated Transmission Line ROWs	

Scientific Name	Common Name	Federal Status ^(a)	State Status ^(a)	
Fish				
Ambloplites cavifrons	Roanoke bass	_	SR	
Cyprinella zanema pop 2	Santee chub - Coastal Plain population	—	SC	
Etheostoma collis pop 2	Carolina darter - eastern Piedmont population	SC	SC	
Lampetra aepyptera	least brook lamprey	_	т	
Lythrurus matutinus	Pinewoods shiner	SC	SR	
Moxostoma sp 2 ^(b)	Carolina redhorse	SC	SR (PE)	
Notropis mekistocholas	Cape Fear shiner	E	Е	
Noturus furiosus	Carolina madtom	_	SC (PT)	
Noturus sp 1 ^(b)	broadtail madtom	—	SC	
Semotilus lumbee	Sandhills chub	SC	SC	
Mollusks				
Alasmidonta heterodon	dwarf wedgemussel	E	E	
Alasmidonta undulata	triangle floater	_	Т	
Alasmidonta varicosa	brook floater	SC	E	
Elliptio folliculata	pod lance	_	SC	
Elliptio lanceolata	yellow lance	SC	E	
Elliptio marsupiobesa	Cape Fear spike	_	SC	
Elliptio roanokensis	Roanoke slabshell	_	т	
Fusconaia masoni	Atlantic pigtoe	SC	E	
Lampsilis cariosa	yellow lampmussel	SC	Е	
Lampsilis radiata conspicua	Carolina fatmucket	—	т	
Lampsilis radiata radiata	eastern lampmussel	—	т	
Lasmigona subviridis	green floater	SC	Е	
Strophitus undulatus	itus undulatus creeper		т	
Toxolasma pullus	Savannah lilliput	SC	Е	
Villosa constricta	notched rainbow	_	SC	
Villosa delumbis	eastern creekshell	_	SR	

December 2007

Draft NUREG-1437, Supplement 33

Scientific Name	Common Name	Federal Status ^(a)	State Status ^(a)
Villosa vaughaniana	Carolina creekshell	SC	E
Crustaceans			
Cambarus catagius	Greensboro burrowing crayfish	_	SC
Cambarus davidi	Carolina ladle crayfish	_	SR
Orconectes carolinensis	North Carolina spiny crayfish	_	SC

Sources: NCNHP 2007.

(a) E = Endangered, T = Threatened, — = not listed, SC = Special Concern, SR = Significantly Rare, P = Proposed

(b) sp 1 and sp 2 denote that species are currently undescribed.

1 2.2.6 Terrestrial Resources

2 2.2.6.1 Terrestrial Resources at the Shearon Harris Site

3 The HNP site and associated transmission lines span across Wake, Chatham, and Harnett

4 counties, which are primarily in the Piedmont Province and coastal plain (NCNHP 2003). The

5 overall terrain is gently rolling with some steep areas along the creeks and rivers where banks

can rise over 30 m (100 ft) above the stream channel (NCNHP 2003). The HNP site has a total
area of approximately 4370 ha (10,800 ac). The reservoir, formed from a dam on Buckhorn

8 Creek, covers approximately 1680 ha (4150 ac) of the total HNP site. Of the remaining

9 acreage, 180 ha (440 ac) is used for industrial purposes, 283 ha (700 ac) is leased to Wake

10 County for a county park and a fire-and-rescue training facility, and 2000 to 2500 ha (5000 to

11 6000 ac) are forested land (Progress Energy 2006b).

12 CP&L has enrolled 5700 ha (14,090 ac) of land around the Harris Reservoir in the North

13 Carolina Game Lands Program, known collectively as the Shearon Harris Game Lands. The

14 Game Lands are separate from the HNP site, but still owned and operated by CP&L (Progress

15 Energy 2006b). Transmission line ROWs cross the Game Lands in four locations. The

16 Shearon Harris Game Lands are used for recreation, education, development, associated

17 transmission lines, and hunting (Progress Energy 2006b). The North Carolina Wildlife

18 Resources Commission issues hunting permits for bear, deer, wild boar, wild turkeys, small

- 19 game, and waterfowl.
- 20 Pre-settlement vegetation at the HNP site consisted of forested land with isolated marshes and
- 21 wetlands; however, as Wake County has become more populated in the past 20 years, forested

22 areas and agricultural lands have developed into commercial and residential areas. This

23 change has occurred primarily within the last decade, as the commercial development has been

1 fueled by the growing concentration of biotechnology, biomedical, and computer and software

companies in Wake County. Presently only 17 percent of the land in Wake County is used foragricultural production (NCNHP 2003).

4 Eighty-five percent of Wake County lies within the Neuse River Basin, and the remaining 5 southwest corner of the county, including the HNP site, lies within the Cape Fear River Basin 6 (NCNHP 2003). The majority of waterways that enter the county flow southeast towards the 7 Atlantic Ocean. No natural lakes occur in the county, but several large reservoirs exist, most notably Harris Reservoir (NCNHP 2003). Other smaller, artificially created lakes and ponds 8 9 exist throughout the county. The Buckhorn Creek, Tom Jack Creek, Thomas Creek, Little White 10 Oak Creek, White Oak Creek, Utley Creek, Cary Branch, and Jim Branch watersheds are all within the Cape Fear River Basin. Terrestrial vertebrates, including birds (both migratory and 11 12 non-migratory species), mammals, reptiles, and amphibians, all inhabit the Cape Fear River 13 watershed.

14 Vegetative plant communities at the HNP site consist of upland forest, lowland forest, and

15 wetlands. The upland forest areas can be subdivided into pine forest, hardwood forest, and

16 pine-hardwood mixtures (Progress Energy 2006b). Most of the upland forest is managed for

timber production. The lowland forests on the HNP site are generally closer to water and are
composed of a mixture of maples (*Acer* spp.), birches (*Betula* spp.), elms (*Ulmus* spp.), and

19 shrubs. The open marsh areas are primarily composed of grasses and aquatic vegetation and

20 are without woody vegetation.

The upland pine forests at the HNP site primarily consist of loblolly pine (*Pinus taeda*), shortleaf pine (*P. echinata*), Virginia pine (*P. virginiana*), and longleaf pine (*P. palustris*). The upland hardwood forests at the HNP site primarily consist of oaks (*Quercus* spp.), hickories (*Carya* spp.), and some maples. Virginia spiderwort (*Tradescantia virginiana*), which is rare in Wake County, can be found on the sloping areas of the upland hardwood forest (Progress Energy 2006b). Pine-hardwood mixture forests contain species characteristic of both the upland hardwood and upland pine forests.

Plant species found in the lowland forest at the HNP site include sweet gum (*Liquidambar*styaciflua), red maple (*A. rubrum*), American sycamore (*Platanus occidentalis*), American elm
(*IL americana*) and river birth (*Batula nigra*) (*Dragrada* Energy 2006b). Magatation

30 (*U. americana*), and river birch (*Betula nigra*) (Progress Energy 2006b). Vegetation

characteristic of the wetland areas include cattail (*Typha* spp.), cordgrass (*Spartina* spp.),
 rushes (*Juncus* spp.), and rice cutgrass (*Leersia oryzoides*). The FWS National Wetlands

32 Inventory database indicates that wetlands, some of which are classified as significant habitats,

exist on and in the vicinity of the HNP site along many of the waterways feeding into Harris

35 Reservoir and along the banks of the Harris Reservoir. Several of the transmission line ROWs

36 cross wetland habitats.

37 CP&L has not found that invasive terrestrial species interfere with plant operation thus far;
 38 however, several invasive plant species exist that are potentially within the vicinity of the HNP

1 site. These include garlic mustard (*Alliaria petiolata*), tree-of-heaven (*Ailanthus altissima*), and

2 bull thistle (*Cirsium vulgare*), all of which have the ability to displace native species and reduce

species diversity (NCNPS 2006). During a site audit NRC staff conducted in June 2007, the
 NRC staff observed a population of Japanese beetles (*Popillia japonica*), which is invasive to

4 NRC staff observed a population of Japanese beetles (*Popillia japonica*), which is invasive to 5 most areas of the eastern United States. CP&L is not required to keep and does not keep

6 records of known invasive species and does not have any programs or procedures in place to

- 7 control terrestrial plant or animal invasive populations on the HNP site.
- 8 Two of the three significant natural heritage areas (SNHA), which are managed by the North
- 9 Carolina Natural Heritage Program (NCNHP), are located on the HNP site. The first SNHA is a
- 10 field located within the Harris Research Tract, which is historically a nesting site for the
- 11 Federally endangered red-cockaded woodpecker (*Picoides borealis*). The nesting site was

12 confirmed to be abandoned in 1987 (Progress Energy 2006b). The second SNHA is a great

13 blue heron (*Ardea herodias*) rookery, located on the southern end of the Harris Reservoir along

Jim Branch. The NCDENR reported that 32 nests were counted on a site visit in 2002, which

15 makes the rookery one of the largest known colonies of great blue herons in the eastern

16 Piedmont region (NCDENR 2006).

17 The Shearon Harris Longleaf Pine Forest, a remnant of the natural Piedmont longleaf pine

- 18 savannah community, is the third SNHA and is located northeast of Harris Reservoir within the
- 19 HNP site (NCDENR 2006; NCNHP 2003). The longleaf pine savannah is characterized by
- 20 longleaf pines, which form an open canopy, and shrubs and herbs, which create a dense
- 21 ground cover. North Carolina State University (NC State) manages the Shearon Harris
- 22 Longleaf Pine Forest as part of the Harris Research Tract, which is discussed below. NC State
- 23 is managing the Shearon Harris Longleaf Pine Forest in order to facilitate the continued survival
- of the longleaf pine savannah community, which has become a rare habitat in the State of North
- 25 Carolina (Progress Energy 2006b).

26 The Harris Research Tract encompasses a 513 ha (1267 ac) plot of land, which CP&L leases to

- 27 the NC State Department of Forestry for research purposes (Progress Energy 2006b). NC
- 28 State uses the land to research forestry management practices, such as prescribed burns and
- 29 selective cutting, on a long-term basis. NC State also focuses on regional pine species,
- 30 especially the longleaf pine discussed above, and threatened and endangered plant species
- 31 (Progress Energy 2006b).
- 32 Timber harvesting occurs at the HNP site in the upland forests. Best management practices
- 33 (BMPs) are implemented by CP&L using the guidance of the NCDENR and the North Carolina
- 34 Division of Forest Resources. BMPs include guidelines for responsible management of forested
- 35 areas, riparian zones, buffer strips, and wetlands, as well as overall management of water
- 36 bodies such as Harris Reservoir (Progress Energy 2006b).

37 CP&L maintains the following public access areas at the HNP site: an environmental center and 38 associated hiking trails, and a portion of the Harris Research Tract. Additionally, the following

2-32

1 limited public access areas are maintained on the HNP site: a fire-and-rescue training facility,

hunting areas, boat ramps on the Harris Reservoir, and limited access parks (Progress Energy
 2006b).

4 Wake County and the State of North Carolina maintain and operate several parks and open 5 spaces for recreation in the vicinity of the HNP site. Harris Lake County Park, a 260 ha (640 ac) 6 park located on the Harris Reservoir and adjacent to the HNP site is leased to Wake County by 7 CP&L (Progress Energy 2006b). Harris Lake County Park holds the only longleaf pine habitat outside the Harris Research Tract. Located about 16 km (10 mi) from the HNP site, Jordan 8 9 Lake State Recreation Area in Apex, North Carolina, is a large summertime habitat for the bald 10 eagle (Haliaeetus leucocephalus), and has a public observation deck for bird watching (NCDPR 2006). The Jordon Lake State Recreation Area is leased to the State of North Carolina by the 11 12 U.S. Federal Government.

13 CP&L maintains wildlife management plans for the HNP site, which include checklists for 14 qualified biologists to complete in order to ensure that all appropriate procedures and BMPs are 15 followed where applicable to minimize the effects of plant operation on wildlife. A variety of 16 wildlife species are found at the HNP site and in the surrounding area. Forested areas support 17 many species of birds, snakes, frogs, lizards, toads, as well as whitetail deer (Odocoileus 18 virginianus), Virginia opossums (Didelphis virginiana), northern raccoons (Procyon lotor), 19 eastern gray squirrels (Sciurus carolinensis), eastern cottontails (Sylvilagus floridanus), striped 20 skunks (Mephitis mephitis), bobcats (Lynx rufus), and American black bears (Ursus 21 americanus). Additionally, migratory songbirds and waterfowl commonly pass through the HNP 22 site, which is part of the Atlantic flyway. Harris Reservoir supports species such as the great 23 blue heron, great white egret (Ardea alba), osprey (Pandion haliaetus), and double-crested 24 cormorant (*Phalacrocorax auritus*), as well as numerous goose and duck species. Wood duck 25 (Aix sponsa) boxes are maintained throughout the Harris Reservoir to promote nesting of this

26 species.

27 2.2.6.2 Threatened and Endangered Terrestrial Species

28 Two Federally listed threatened or endangered terrestrial species: the red-cockaded

29 woodpecker (*Picoides borealis*), and Michaux's sumac (*Rhus michauxii*), as well as the formerly

- 30 listed bald eagle (Haliaeetus leucocephalus) have been found in the vicinity of HNP. Three
- 31 State-listed threatened or endangered species have been confirmed in the vicinity of HNP: the
- 32 Carolina grass-of-Parnassus (*Parnassia caroliniana*), the eastern tiger salamander (*Ambystoma*
- *tigrinum*), and the four-toed salamander (*Hemidactylium scutatum*) (Progress Energy 2006b).
- 34 Protected and rare terrestrial species known to occur in Wake or Chatham counties or in
- 35 counties crossed by HNP-associated transmission lines ROWs can be found in Table 2-5.
- 36 Federally Protected Species
- 37 On July 9, 2007, the FWS issued a *Federal Register* notice announcing the removal of the bald
- 38 eagle species from the Federal List of Endangered and Threatened Wildlife (72FR37346). Bald

1 eagles, formerly listed as threatened, are sighted occasionally at the Harris Reservoir (Progress

- 2 Energy 2006b). The bald eagle is a large bird, even among raptor species, and can reach a
- 3 weight of more than 6 kg (13 lb). Bald eagle adults have a white head and tail and brown body
- 4 feathers, while juveniles are entirely brown and remain so until 5 to 6 years of age. Bald eagle
- 5 habitat consists of forested areas throughout North America. The species feeds primarily on
- 6 fish, as well as other small animals and occasionally carrier (NCWRC 2005). In the 2004–2005
- 7 nesting season, one active bald eagle nest was discovered near the Harris Reservoir (Progress
- 8 Energy 2006b).
- 9 Potential habitat for the endangered red-cockaded woodpecker, a small and slender
- 10 woodpecker species, is located within the HNP site (FWS 2007d). The red-cockaded
- 11 woodpecker prefers to nest in mature pine forests, especially areas containing longleaf pines
- 12 and loblolly pines, which are abundant on the HNP site (U.S. Audubon Society 2002; Progress
- 13 Energy 2006b). The bird's diet is composed mainly of insects, which include ants, beetles,
- 14 wood-boring insects, caterpillars, and worms. The red-cockaded woodpecker may also
- 15 supplement 15 to 20 percent of its overall diet with seasonal wild fruit. Egg laying occurs
- between April and June (FWS 2007d). The bird's range is closely tied to the distribution of
- 17 southern pines. The species is known to currently inhabit 11 states, of which the most abundant
- populations occur in North Carolina and South Carolina (U.S. Audubon Society 2002; FWS
 2007d). A red-cockaded woodpecker nest with known activity was located in the proximity of
- 20 the HNP site during the 1980s; however, the nest was confirmed to be abandoned in 1987. No
- 21 activity has since been observed, and the pair is believed to have vacated the site (Progress
- 22 Energy 2006b).
- 23 Michaux's sumac, listed as endangered, is found within the land set aside for research at NC 24 State. The entire population of Michaux's sumac occurring on the HNP site is designed for 25 research as an experimental population, which was originally transplanted in 2001 by NC State 26 (Progress Energy 2006b). Michaux's sumac, a plant in the cashew family, is a rhizomatous, 27 densely hairy shrub, with erect stems 0.3 to 0.9 m (1 to 3 ft) in height. The compound leaves 28 contain evenly serrated, oblong to lanceolate, acuminate leaflets. The flowers are small, borne 29 in a terminal, erect, dense cluster, and colored greenish yellow to white with flowering usually 30 occurring from June to July. The fruit, a red drupe, is produced through the months of August to 31 October. The species inhabits sunny areas, and is generally not considered shade-tolerant 32 (FWS 2007b). Michaux's sumac occurs in the southeastern United States, with habitat 33 spanning from North Carolina southward to Georgia.
- 34 State-Protected Species
- 35 The endangered Carolina grass-of-Parnassus occurs in wet savannahs in the Harris–
- 36 Fayetteville transmission line ROW (Progress Energy 2006b). The species inhabits the Coastal
- 37 Plain and Sandhills of the southeastern U.S. and grows in fire-maintained, wet savannahs as
- 38 well as ecotonal areas between pine uplands and seepage slopes or streamhead pocosins.
- 39 The Carolina grass-of-Parnassus has basal leaves that are rounded with long leafstalks as well
- 40 as a single, stalkless rounded leaf on the flower stalk. Timber production and changes in

hydrology have diminished the range of the plant and continue to pose a significant threat to its
 habitat (CPC 2007).

The threatened eastern tiger salamander occurs near the Harris–Wake transmission line ROW (Progress Energy 2006b). The salamander has an average length of 18 to 20 cm (7 to 8 in.), a stocky body, strong limbs, and a long tail. The salamander is dark brown, with yellow and olive irregular blotches marking the body. The eastern tiger salamander lives most of its life underground, requiring contaminent-free soils as its habitat. The species' range is along the east coast from Florida to New York, but also occurs in parts of the Midwest (NYDEC 2007). The salamander feeds on insects, worms, minnows, and occasionally other small amphibians

- 10 (CRACM 2007a).
- 11 The four-toed salamander (*Hemidactylium scutatum*), a State-listed species of special concern,
- 12 has recorded breeding areas in vernal pools outside of the property boundaries of CP&L
- 13 (Progress Energy 2006b). Four-toed salamanders are easily identified by three distinctive
- 14 characteristics: four toes on the hind feet, a distinct basal constriction on the tail, and a bright
- 15 white underbelly with black speckles. Four-toed salamanders most commonly inhabit wet moss.
- 16 The species subsists primarily on ticks, beetles, ants, snails, midges, and fly larvae (CRACM
- 17 2007b).

Scientific Name	Common Name	Federal Status ^(a)	State Status ^(a)	Habitat
Reptiles and Amphib	ians			
Alligator mississippiensis	American alligator	Т	т	Swampy areas, rivers, lakes, streams and ponds
Ambystoma tigrinum	eastern tiger salamander	—	Т	Sandy, gravelly, or barren forested areas with pools for breeding
Crotalus adamanteus	eastern diamondback rattlesnake	_	E	Pine flatwoods, abandoned farmland, or sandy woodlands
Crotalus horridus	timber rattlesnake	_	SC	Deciduous forests with rugged terrain
Heterodon simus	southern hognose snake	—	SC	Upland forests with sandy soils
Hemidactylium scatatum	four-toed salamander	—	SC	Swamps; boggy streams; near ponds or mossy pools
Necturus lewisi	Neuse River waterdog	_	SC	Wide, fast-flowing streams with high oxygen and hard substrate
Pituophis melanoleucus	northern pine snake	_	SC	Sandhills and pine flatwoods

Table 2-5. Federally and State-Listed Terrestrial Species Potentially Occurring in Wake or
 Chatham Counties or in Counties Crossed by Associated Transmission Line ROWs

Scientific Name	Common Name	Federal Status ^(a)	State Status ^(a)	Habitat	
Rana heckscheri	river frog	_	SC	Forest streams	
Sistrurus miliarius	pigmy rattlesnake	_	SC	Sandhills with oak and pine flatwoods	
Micrurus fulvius	eastern coral snake	_	Е	Well drained pine woods near ponds or streams	
Birds					
Aimophila aestivalis	Bachman's sparrow	_	SC	Scattered, shrubby vegetation with dense herbaceous understudy	
Egretta caerulea	little blue heron	_	SC	Freshwater ponds, lakes, rivers, streams, swamps, marshes and lagoons	
Haliaeetus leucocephalus	bald eagle	—	—	Large open bodies of water with adjacent riparian areas	
Lanius Iudovicianus	loggerhead shrike	—	SC	Forest habitat with preference for tree species with thorns	
Picoides borealis	red-cockaded woodpecker	E	Е	Mature pine forests with preference of loblolly and longleaf pines	
Mammals					
Condylura crisata	star-nosed mole	—	SC	Forests, clearings, marshes, wet meadows, and peat bogs with nearby stream banks and moist soils	
Myotis austroriparius	southeastern myotis	_	SC	Forest habitats with caves or tree hollows and nearby waterways	
Plants					
Amorpha georgiana georgiana	Georgia indigo-bush	—	E	Brushy and weedy habitats along the edges of farmland, forests, roads, and transmission line ROWs	
Astragalus michauxii	Sandhills milkvetch	_	Т	Herb-dominated sandhills	
Carex barrattii	Barratt's sedge	_	Е	Wetlands and occasional stream banks	
Carex exilis	coastal sedge	_	Т	Marshes and other wetlands	
Chrysoma pauciflosculosa	woody goldenrod	—	E	Dunes, salt flats, and sandy woodlands	
Eupatorium resinosum	pine barren boneset	_	T, SC	Sandhills and coastal plains	
Helenium brevifolium	littleleaf sneezeweed	_	Е	Sandhills and coastal plains	
Helianthus schweinitzii	Schweinitz's sunflower	E	E	Roadsides, pastures, ROWs, forest clearings, and other open sunny areas	

Scientific Name	Common Name	Federal Status ^(a)	State Status ^(a)	Habitat
Isoetes piedmontana	Piedmont quillwort	—	Т	Rough, hilly terrain and rolling hills
Lilium pyrophilum	Sandhills lily	_	E, SC	Sandy ridges in pine forest understories and clearings
Lindera melissifolia	pondberry	E	E	Poorly drained, swampy depressions and sand dunes
Lindera subcoriacea	bog spicebush	_	Т	Forest understories and forest clearings
Lobelia boykinii	Boykin's lobelia	_	Т	Swamps and cypress ponds
Lysimachia asperulaefolia	rough-leaved loosestrife	E	E	Ecotones between pine uplands
Macbridea caroliniana	Carolina bogmint	_	Т	Forested flatlands with poor drainage
Muhlenbergia torreyana	pinebarren smokegrass	_	E	Ecotones between pine uplands
Myriophyllum laxum	loose watermilfoil	_	т	Streams, rivers, pond, bogs, and swamps
Parnassia caroliniana	Carolina grass-of- Parnassus	_	E	Bogs, swamps, moist woods, and oth wet areas
Portulaca smallii	Small's portulaca	—	т	Forest edges
Pteroglossaspsis ecristata	spiked medusa	—	E	Open areas with sandy soil
Ptilimnium nodosum	harperella	E	E	Rocky or gravelly shoals of stream bottoms or pond edges
Pyxidanthera brevifolia	Sandhills pixie-moss	_	Е	Pine forests and sandhills
Rhexia aristosa	awned meadow-beauty	—	т	Wet, sandy soils with fluctuating wate levels and occasional inundation
Rhus michauxii	Michaux's sumac	Е	E, SC	Sandy or rocky open woods
Rhynchospora macra	southern white beaksedge	—	E	Marshes, swamps, and bogs
Rudbeckia heliopsidis	sun-facing coneflower	—	E	Grasslands around forest edges
Ruellia humilis	low wild petunia	—	Т	Grasslands around forest edges
Schwalbea americana	American chaffseed	E	E	Sandy soils in flatwoods, savannahs, forest edges, and other open areas
Solidago verna	spring flowering goldenrod	—	т	Wetlands and stream banks
Stylisma pickeringii	Pickering's dawnflower	_	Е	Dry, barren, sandy areas

December 2007

Draft NUREG-1437, Supplement 33

Scientific Name	Common Name	Federal Status ^(a)	State Status ^(a)	Habitat
Symphyotrichum georgianum	Georgia aster	С	Т	Dry, high light areas, in savannah or prairies
Trillium pusillum	Carolina least trillium	—	E	Forested, freshwater, and riparian areas
Utricularia olivacea	dwarf bladderwort	—	Т	Forested wetlands with poorly drained soils

Sources: NCNHP 2007; Progress Energy 2006b

(a) C = Candidate, E = Endangered, SC = Special Concern, T = Threatened, — = No listing

1 2.2.7 Radiological Conditions

2 HNP does not discharge unprocessed radioactive liquid wastes directly into a river, lake, or 3 ocean; all radioactive liquid wastes are processed by the LWPS. Sludges and evaporator 4 bottoms that are associated with liquid wastes are dewatered, solidified, and then shipped to an 5 offsite disposal facility. Radioactive gaseous effluents are controlled by holdup in a series of 6 storage tanks until very significant radioactive decay has occurred before the gases are 7 released into the environment. HNP publishes an Annual Radioactive Effluent Release Report 8 which provides detailed information on the types and quantities of radioactive material released 9 into the environment. Through the sampling and analysis of various types of environmental 10 media the REMP assesses the radiological impact to employees, the public, and the 11 environment. The results of the environmental monitoring are documented and compared to the 12 appropriate regulatory standards. HNP publishes the results of its environmental monitoring 13 program in an Annual Radiological Environmental Operating Report (Progress Energy 2003a, 14 2004a, 2005a, 2006d, 2007a). The objectives of the REMP are as follows:

- Provide representative measurements of radiation levels and concentrations of
 radioactive materials in pertinent exposure pathways for the radionuclides that have the
 highest potential for radiation exposures to members of the public; and
- Supplement the radiological effluent monitoring program by verifying that the
 measurable concentrations of radioactive materials and levels of radiation are not higher
 than expected on the basis of effluent measurements and modeling of the environmental
 exposure pathways.
- The ODCM contains the methodology for calculating the radiation dose that may be received by the maximally exposed member of the public from all radiation exposure pathways associated with HNP. The limits for all radiological releases are specified in the HNP ODCM, also. These release limits are used to help ensure compliance with regulatory requirements. The REMP includes monitoring of the waterborne environment (ground, water, and shoreline sediment); airborne environment (airborne radioiodine, gross beta, and gamma); ingestion pathways (milk,

1 fish and invertebrates, and food products); and direct radiation. The REMP reports that were

2 reviewed found no indication of significant radiological effects of HNP on the environment.

3 In addition to the REMP, in response to NRC and industry initiatives HNP established a 4 groundwater protection program in 2006. The program contains requirements for monitoring of 5 four onsite groundwater monitoring wells. In addition to the onsite wells, HNP also performs 6 periodic surveillance and monitoring of selected plant buildings, systems, and components 7 containing liquids with radioactive material, for indication of leaks. The program includes criteria 8 to notify the Control Room and Environmental and Chemistry personnel for follow-up 9 assessment and cleanup, as necessary (Progress Energy 2006). At the time of the audit, there 10 were no indications of radioactive leaks into the groundwater. During the periodic NRC 11 inspection of the REMP, the groundwater protection program will be reviewed for information on 12 indications of leaks into the groundwater and the actions taken by the applicant. 13 A historical review of radioactive release data from HNP, together with the resultant dose

14 calculations, demonstrated that the calculated doses to maximally exposed individuals in the 15 vicinity of HNP were a small fraction of the limiting values specified in the HNP ODCM to meet 16 10 CFR Part 50, Appendix I dose design objectives, the 10 CFR Part 20 dose limits, and the 17 EPA radiation standards in 40 CFR Part 190. For 2006, dose estimates were calculated based 18 on actual liquid and gaseous effluent release data and conservative models for simulation of the 19 transport mechanisms. The results are presented in the Shearon Harris Nuclear Power Plant, 20 Annual Radioactive Effluent Release Report for 2006. The calculated maximum dose to an 21 individual located at the HNP boundary from liquid effluents that were released is summarized 22 as follows:

- The maximum whole-body dose to an offsite member of the general public from liquid effluents was expected to be no more than 8.20×10^{-3} mSv/y (0.820 mrem/y) well below the 0.03 mSv/y (3 mrem/y) dose design objective in 10 CFR Part 50, Appendix I.
- The maximum whole-body dose to an offsite member of the general public averaged over the last 5 years and based on actual monitoring data from the REMP was 8.34×10^{-5} mSv/y (8.34×10^{-3} mrem/y), well below the 0.03 mSv/y (3 mrem/y) dose design objective in 10 CFR Part 50, Appendix I.
- Each reported annual dose from gaseous effluents is calculated based on the highest 12-year
 annual average relative concentration and deposition factor for particulates at the most
 restrictive location at the site boundary. Therefore, the doses reported for 2006 were based on
- 33 meteorological data for 1976 through 1987.
- 34 During the last five years, releases of tritium, iodine-131, iodine-133, and particulates with
- 35 greater than an 8-day half life resulted in a calculated average annual dose of 2.28×10^{-3}
- 36 mSv/y (0.228 mrem/y) with the lungs being the critical organ of the maximally exposed member

- 1 of the general public. This calculated average annual dose is well below the 0.15 mSv/y
- 2 (15 mrem/y) design guidance objective specified in 10 CFR Part 50, Appendix I.

3 2.2.8 Socioeconomic Factors

4 This section describes current socioeconomic factors that have the potential to be directly or 5 indirectly affected by changes in operations at HNP. HNP and the communities that support it can be described as a dynamic socioeconomic system. The communities provide the people, 6 7 goods, and services required by HNP operations. HNP operations, in turn, create the demand 8 and pay for the people, goods, and services in the form of wages, salaries, and benefits for jobs 9 and dollar expenditures for goods and services. The measure of the communities' ability to 10 support the demands of HNP depends on their ability to respond to changing environmental, 11 social, economic, and demographic conditions.

12 The socioeconomics region of influence (ROI) is defined by the areas where HNP employees

and their families reside, spend their income, and use their benefits, thereby affecting the

economic conditions of the region. The ROI consists of a two-county area (Wake and Lee

counties), which is where approximately 82 percent of HNP employees reside. The following
 sections describe the housing, public services, offsite land use, visual aesthetics and noise,

17 population demography, and the economy in the ROI surrounding the HNP site.

18 HNP employs a permanent workforce of around 470 permanent employees and up to 250 long-

19 term contract employees (Progress Energy 2006f). Approximately 94 percent live in Chatham,

Harnett, Johnston, Lee, and Wake counties, North Carolina (Table 2–6). The remaining

21 6 percent are divided among 11 other counties in North Carolina. Given the residential

22 locations of HNP employees, the most significant impacts of plant operations are likely to occur

in Wake and Lee counties where approximately 82 percent of the HNP employees reside. The
 focus of the analysis in this draft SEIS is therefore on the impacts of HNP in these two counties.

- 25 26

Table 2–6. HNP Permanent Employee Residence by County in 2006

	Number of HNP	Percentage
County	Personnel	of Total
Chatham	21	4
Harnett	18	4
Johnston	17	4
Lee	75	16
Wake	311	66
Other	28	6

Total	470	100
Total	470	100

Source: Progress Energy 2007f

- 1 HNP schedules refueling outages at nominal 18-month intervals. During refueling outages, site
- 2 employment increases by 800 workers for temporary duty. Most of these workers are assumed
- 3 to be located in the same geographic areas as the permanent HNP staff.
- 4 2.2.8.1 Housing
- 5 Table 2–7 lists the total number of occupied housing units, vacancy rates, and median value in
- 6 the region of influence. According to the 2000 census, there were approximately 279,000
- 7 housing units in the ROI, of which approximately 261,000 were occupied. The median value of
- 8 owner-occupied units was \$162,900 in Wake County, which was higher than Lee County. The
- 9 vacancy rate was also lower in Wake County (6.5 percent) and higher in Lee County
- 10 (7.2 percent).

11 By 2005, the total number of housing units in Wake County grew by more than 55,000 units to

12 more than 314,000 units. As a result, the number of available vacant housing units increased

by more than 9,000 units to approximately 26,000 units or 8.3 percent of the available units

- 14 (USCB 2007).
- 15

Table 2–7. Housing in Wake and Lee Counties, North Carolina, in 2000

	Wake	Lee	ROI
Total	258,953	19,909	278,862
Occupied housing units	242,040	18,466	260,506
Vacant units	16,913	1,443	18,356
Vacancy rate (percent)	6.5	7.2	6.6
Median value (dollars)	162,900	95,100	129,000

Source: USCB 2007

16 2.2.8.2 Public Services

- 17 This section presents a discussion of the public services of water supply, education, and
- 18 transportation.

December 2007

- 1 Water Supply
- 2 HNP does not use public water and is registered with the State of North Carolina as a user of
- 3 water from Harris Reservoir for process, service, and domestic use, and provides onsite

4 treatment for sanitary and process water and discharges effluent to Harris Reservoir under

5 NPDES permit requirements.

6 Most HNP employees live in and around the communities of Raleigh, Cary, Apex, Holly Springs,

7 Fuquay-Varina, and Sanford. The city of Raleigh's water treatment and distribution system

8 serves more than 125,000 metered customers and 345,000 individuals (City of Raleigh 2004).

9 The source of Raleigh's drinking water is Falls Lake, a 5018 ha (12,400 ac) impoundment

10 northwest of the city that can provide up to 380 million liters (100 million gallons) of raw water a

11 day to the city's E.M Johnson Water Plant (Raleigh Public Utilities 2006).

12 The towns of Cary and Apex use B. Everett Jordan Lake, located northwest of the town of Apex,

13 as their source of drinking water (Town of Apex 2006; Town of Cary 2006). The towns of Cary

14 and Apex co-own a water treatment facility that can treat up to 150 million liters (40 million

15 gallons) per day. A study prepared in 2000 for the Town of Cary predicted that water demand

16 would increase from 32.5 million liters (8.6 million gallons) per day (1998 value) to 101 million

17 liters (26.7 million gallons) per day in 2028 (Town of Cary 2000).

18 The town of Holly Springs purchases water from the city of Raleigh and from Harnett County

19 (Town of Holly Springs 2006). The town is presently allocated 4.5 million liters (1.2 million

20 gallons) of water per day from the City of Raleigh and 7.6 million liters (2 million gallons) per day

21 from Harnett County. Harnett County uses the Cape Fear River as its source of drinking water

22 (Harnett County 2006). Holly Springs' water supply system is currently producing around

23 5.7 million liters (1.5 million gallons) per day and is capable of treating its entire allocation of

12.1 million liters (3.2 million gallons) of water per day. The town has a planned future capacity

of 5.4 million liters (12 million gallons) per day using existing supply lines and a current storage

capacity of 8.7 million liters (2.3 million gallons).

27 The town of Fuquay-Varina purchases its drinking water from the city of Raleigh and Harnett

and Johnston counties which use the Cape Fear River (Raleigh, Harnett County) and Neuse

29 River (Johnston County) as their sources of drinking water (Fuquay-Varina 2006). Current

30 treatment capacity for the town is 10.4 million liters (2.75 million gallons) per day.

31 The city of Sanford uses the Cape Fear River system as its source for drinking water (City of

32 Sanford 2005). The city's single water treatment plant is capable of producing 45.4 million liters

33 (12 million gallons) of clean drinking water per day, and typically provides around 7.6 billion

34 liters (2 billion gallons) of drinking water (20.8 million liters [5.5 million gallons] per day) to city

35 residents annually.

- 1 Education
- 2 HNP is located in the Wake County Public School System, which is the second largest school
- 3 system in North Carolina and had an enrollment of approximately 120,300 students in 2005.
- 4 The Wake County Public School System, which includes the City of Raleigh, is composed of
- 5 9 school districts with 138 public schools (WCPSS 2007). In 2000, there were approximately
- 6 98,950 students enrolled in Wake County public schools (NCES 2007).
- 7 Transportation
- 8 Access to HNP is via U.S. 1 approximately 3.2 km (2 mi) south-southwest of the center of the
- 9 town of New Hill and 1.6 km (1 mi) southeast of the town of Bonsal near the Chatham County-
- 10 Wake County line (Figure 2-3). The plant's address is in New Hill.
- 11 Most HNP employees live in Sanford, Holly Springs, Apex, Cary, and Raleigh, and Fuquay-
- 12 Varina (Progress Energy 2006b). Employees generally use state secondary and county roads
- 13 to get to U.S. 1 and then to the HNP site (Figure 2-3). Travel in the vicinity of the HNP is limited
- 14 to county roads by the presence of Harris Reservoir and B. Everett Jordan Lake. U.S. 1
- 15 provides the major highway link through the area and the only readily accessible access to the
- 16 plant.

Traffic count data for roads in the vicinity of HNP is shown in Table 2-8. None of the roadslisted have level-of-service determinations.

19	Table 2-8. Average Annual Daily Traffic (AADT) Counts in the
20	Vicinity of HNP in 2003

Roadway and Location	Annual Average Daily Traffic (AADT) ^(a)
U.S. 1 – Entrance to HNP South of old US 1	17,000
U.S. 1 – near Apex	16,000
Old U.S. 1 – south of New Hill	1,800
Old U.S. 1 – just north of intersection with US 1	1,700
Old U.S. 1 – just north of Merry Oaks	2,300

Source: Progress Energy 2006b.

(a) All AADTs represent traffic volume during the average 24-hour day during 2003.

1 2.2.8.3 Offsite Land Use

- 2 North Carolina has experienced significant population and economic growth since the early
- 3 1990s. The state has been one of the fastest growing states in the nation, primarily as a result
- 4 of in-migration (Brookings Institution 2000). This section describes Wake County current land
- 5 use conditions because more than 99 percent of HNP's annual property taxes go to Wake
- 6 County.
- 7 Wake County
- 8 Wake County is one of the fastest-growing counties in North Carolina. From 1990 to 2000,
- 9 Wake County's population grew by approximately 204,500 persons, which is an increase of
- 10 approximately 48 percent, while during the same 10-year period the population in the state of
- 11 North Carolina increased by 21 percent (USCB 2001). At the same time, the number of housing
- 12 units in Wake County increased by 46 percent, while the total number of units in the state
- 13 increased by 25 percent (USCB 2007).
- 14 Wake County's comprehensive land use plan focuses on growth-related issues and the
- 15 implementation of conservation efforts to protect natural resources. The plan reflects public
- 16 involvement in the planning process and the desire to encourage growth while controlling
- 17 patterns of development. Land use planning tools, such as zoning and population density limits,
- 18 are used to control development. Wake County encourages growth in areas where public
- 19 facilities, such as water and sewer systems, exist or are scheduled to be built in the future.
- 20 Wake County has no growth control measures in the traditional sense. However, the County
- 21 has created a Growth Management Task Force dedicated to the development of a
- 22 comprehensive growth management strategy that will retain the quality of life experienced by
- 23 residents within the region thus far.
- 24 Portions of Wake County lie within the Research Triangle, an area located between Duke
- 25 University in Durham, North Carolina State University in Raleigh, and the University of North
- 26 Carolina at Chapel Hill. Wake County occupies roughly 2155 km² (832 mi²) of land area (USCB
- 27 2006). Currently, the county is 35 to 40 percent developed. The land use breakdown
- 28 percentages for Wake County are as follows: 32.8 percent residential, 4.0 percent
- business/commercial, 2.0 percent industrial, 17.2 percent parks and public lands, 42.8 percent
- 30 agricultural/undeveloped, and 2.2 percent "other" (Progress Energy 2006b). A report drafted by
- 31 the Wake County Growth Management Task Force in 2002 noted that the county had
- 32 experienced "rapid, exponential" growth in the 1990s and had a population of 678,751 in July
- 33 2002 (Wake County 2002). The report predicted that the county's population would increase by
- one-third over the ensuing 20 years, bringing the population "close" to one million. In 2006,
 however, the North Carolina State Demographer projected that the population of Wake County
- however, the North Carolina State Demographer projected that the population of Wake County
 would exceed one million by 2015 and would be 1,133,110 by the year 2020 (NCOSBM 2006).
- 37 Initially, as rapid regional growth occurred, the county and its 12 municipalities continued a
- 38 traditional approach of working independently to deliver services, to plan for futures, and to
- 39 address growth-related impacts within their own borders. The county and municipalities each

adopted their own land use plans, zoning and subdivision ordinances, and capital improvement
 programs (Wake County 2002).

By the late 1990s, the county was encountering significant growth-related changes resulting
from rapid growth, including traffic jams, overcrowded schools, and loss of open space and
natural areas. County and municipal officials identified the need for a more comprehensive
effort to address growth concerns in Wake County. As a result, the Wake County Board of
Commissioners formed the Wake County Growth Management Task Force to develop a countywide plan for growth management.

9 Wake County has developed a county-wide land use plan, which also includes a special section
10 devoted to the Harris Lake (Reservoir) Watershed. In the Wake County Land Use Plan (Wake
11 County Planning Department 2003), the county has indicated that all land use planning should
12 be based on the following broad goals:

- To guide quality growth throughout the County in conjunction with affected local governments.
- To encourage growth close to municipalities, to take advantage of existing and planned
 infrastructure, such as transportation, water and sewer facilities.
- To encourage the development of communities which provide adequate land for anticipated demands, in a pattern which allows a mixture of uses.
- To encourage maintenance of: open space, scenic aspects of rural areas, entrance
 ways to urban areas, and transition areas between urban areas.
- To encourage the conservation of environmentally significant areas and important natural and cultural resources.
- To allow owners of significant farmlands and forest lands the opportunity to maintain the productivity of their land.
- To ensure that the land use plan and transportation plan mutually support each other.
- To ensure that the County always protects the property rights of landowners.
- To maintain the quality and develop the capacity of surface water resources, using them for recreation sites, where appropriate.
- To prevent contamination of and maintain the capacity of groundwater resources.
- To ensure that local governments provide adequate, properly located land for
 recreational and leisure opportunities.

1 2.2.8.4 Visual Aesthetics and Noise

2 The site of the HNP is in a sparsely populated rural area of North Carolina characterized by

- 3 gently rolling timbered hills. The HNP reactor is on a rolling plateau above Harris Reservoir.
- 4 The major visible structures are the reactor building, the turbine building, the radiological waste
- 5 building, the service and administration building, and the cooling tower. The HNP buildings are
- 6 only visible in the immediate vicinity of the station due to the rolling terrain. The top of the
- 7 cooling tower during both day and night are visible for a greater distance because they protrude
- 8 above the hilltops.
- 9 Sources of noise from station operation include HNP's cooling tower, turbines, and large pumps
- and cooling water system motors. The turbines, pump, and motor noise have not exceeded
- ambient (baseline) levels in offsite areas and the noise is audible (exceeding ambient levels) for
- 12 no more than a mile from the plant. Noise emissions during operations do not cause other than
- minor nuisance problems. However, noise levels in the vicinity of the plant may sometimes
 exceed the 55 dBA level that the EPA uses as a threshold level to protect against excess noise
- during outdoor activities. However, according to the EPA this threshold does "not constitute a
- uning outdoor activities. However, according to the EPA this threshold does not constitute a specification, or regulation, "but was intended to provide a basis for state and lead
- 16 standard, specification, or regulation," but was intended to provide a basis for state and local
- 17 governments establishing noise standards.

18 2.2.8.5 Demography

- 19 According to the 2000 census, approximately 438,969 people lived within 32 km (20 mi) of HNP,
- 20 which equates to a population density of (349 persons/mi²) (Progress Energy 2006b). This
- 21 density translates to the least sparse Category 4 (greater than or equal to 120 persons per
- square mile within 20 miles) using the GEIS measure of sparseness. Approximately
- 23 2,035,797 people live within 80 km (50 mi) of HNP (Progress Energy 2006b). This equates to a
- 24 population density of (259 persons/mi²). Applying the GEIS proximity measures, HNP is
- classified as proximity Category 4 (greater than or equal to 190 persons per square mile within 26 50 miles). Therefore, according to the appropriate and provide the personal states of the control of t
- 50 miles). Therefore, according to the sparseness and proximity matrix presented in the GEIS,
 the HNP ranks of sparseness Category 4 and proximity Category 4 result in the conclusion that
- 28 HNP is located in a high population area.
- Table 2-9 shows population projections and growth rates from 1970 to 2050 in Wake and Lee
- 30 counties. According to the 2000 census, between 1990 and 2000, Wake County was the fastest
- 31 growing county in North Carolina. It was ranked first out of 100 counties in the state and 22nd
- among 3,141 counties nationwide by the total number of residents added. Beyond 2000, the
 population in Wake County is projected to continue to grow steadily. In Lee County, the
- 34 population also grew steadily between 1970 and 2000 and is projected to continue to grow but
- 35 at a relatively lower rate compared to Wake County through 2050.

	Wake County		Lee County		
Year	Population	Percent Growth ^(a)	Population	Percent Growth ^(a)	
1970	228,453	_	30,467		
1980	301,327	31.9	36,718	20.5	
1990	423,380	40.5	41,374	12.7	
2000	627,846	48.3	49,040	18.5	
2010	882,373	40.5	58,382	19.0	
2020	1,133,110	28.4	67,180	15.1	
2030	1,404,751	24.0	76,573	14.0	
2040	1,521,813	8.3	82,283	7.5	
2050	1,723,651	13.3	90,007	9.4	

Table 2-9. Population and Percent Growth in Wake and Lee Counties,North Carolina, from 1970 to 2000 and Projected for 2010 to 2050

Sources: USCB 2007; NCSD 2007

— = No data available.

(a) Percent growth rate is calculated over the previous decade.

- 3 The 2000 demographic profile of the region of influence population is included in Table 2-10.
- 4 Persons self-designated as minority individuals comprise 30.3 percent of the combined total
- 5 population of these two counties. This minority population is composed largely of Black or
- 6 African American and Hispanic and Latino residents.

1

	Wake County	Lee County	Region of Influence
Total Population	627,846	49,040	676,886
Race (2000) (percent of	total population, Non-	Hispanic or Latino)	
White	69.9	66.2	69.7
Black or African American	19.5	20.4	19.6
American Indian and Alaska Native	0.3	0.4	0.3
Asian	3.4	0.7	3.2
Native Hawaiian and Other Pacific Islander	0.0	0.0	0.0
Some other race	0.1	0.1	0.1
Two or more races	1.3	0.6	1.2
Ethnicity			
Hispanic or Latino	33,985	5,715	39,700
Percent of total population	5.4	11.7	5.9
Minority Population (inc	luding Hispanic or La	tino ethnicity)	
Total minority population	188,686	16,573	205,259
Percent minority	30.1	33.8	30.3

Table 2-10. Demographic Profile of the Population in the HNP Region of Influence

Source: USCB 2007

2 Transient Population

3 Within 80 km (50 mi) of HNP, colleges and recreational opportunities attract daily and seasonal

4 visitors who create demand for temporary housing and services. In 2000 in Wake County,

5 0.4 percent of all housing units are considered temporary housing for seasonal, recreational, or

6 occasional use. By comparison, temporary housing accounts for only 0.7 percent and

7 3.8 percent of total housing units in Lee County and North Carolina, respectively (USCB 2007).

8 In 2004, there were approximately 112,000 students attending colleges and universities within

9 80 kilometers (50 miles) of HNP (IES 2007).

- 1 Migrant Farm Worker
- 2 Migrant farm workers are individuals whose employment requires travel to harvest agricultural
- 3 crops. These workers may or may not have a permanent residence. Some migrant workers
- 4 may follow the harvesting of crops, particularly fruit, throughout the northeastern U.S. rural
- 5 areas. Others may be permanent residents near HNP who travel from farm to farm harvesting
- 6 crops.
- 7 Migrant workers may be members of minority or low-income populations. Because they travel
- 8 and can spend a significant amount of time in an area without being actual residents, migrant
- 9 workers may be unavailable for counting by census takers. If uncounted, these workers would
- 10 be "underrepresented" in USCB minority and low-income population counts.
- 11 Wake and Lee counties host relatively small numbers of migrant workers. According to 2002
- 12 Census of Agriculture estimates, 882 temporary farm laborers (those working fewer than
- 13 150 days per year) were employed on 106 farms in Wake County, and 115 were employed on
- 14 26 farms in Lee County (USDA 2002).
- 15 2.2.8.6 Economy
- 16 This section contains a discussion of the economy, including employment and income,
- 17 unemployment, and taxes.
- 18 Employment and Income
- 19 Between 2000 and 2005, the civilian labor force in the Wake County area increased
- 20 14.4 percent to the 2005 level of 408,977. The civilian labor force in the Lee County area grew
- 21 7.0 percent to the 2005 level of 25,825 (USCB 2007).
- In 2005, employment in the services industry represented the largest sector of employment in
- both counties combined followed closely by construction and retail trade industries (Employment
- 24 Security Commission of North Carolina 2007). The largest employer in Wake County in 2005
- was the State of North Carolina with approximately 37,700 employees (see Table 2-11). The
- 26 majority of employment in Wake County is located in the city of Raleigh.
 - Number of Number of Employees Employer Employer Employees State of North Carolina 37,671 City of Raleigh 3,000 Research Triangle Institute Wake County Public School 15,000 2,600 System International Business 13,000 Cisco Systems 2,500 Machines (IBM)
- Table 2-11.
 Major Employers in Wake County in 2005

27

Employer	Number of Employees	Employer	Number of Employees
North Carolina State University	7,787	RTI International	2,260
WakeMed Health & Hospitals	6,500	US Environmental Protection Agency	2,000
GlaxoSmithKline, Inc.	4,800	Waste Industries, Inc.	2,000
Pinkerton & Burns	4,500	Verizon Wireless	1,600
SAS Institute, Inc.	4,300	First Citizens Bank & Trust Company	1,574
WakeMed Faculty Physician's Internal Medicine	4,000	Eaton Division/Headquarters	1,500
Rex Healthcare	3,800	Food Lion Stores	1,500
Progress Energy	3,400	Longistics International	1,500
Wake County	3,300	Misys Healthcare Systems	1,500
Nortel	3,150		

Source: Wake County 2007

1 Income information for Wake and Lee counties is presented in Table 2-12. According to the

2 2000 census, the median household and per capita income in Wake County was well above Lee

3 County and the North Carolina average. Income levels in Lee County were slightly below but

4 were very close to the state average. In 2000, only 7.8 percent of the population in Wake

5 County was living below the official poverty level, while in Lee County, 12.8 percent of the

6 population was living below the poverty level (USCB 2007).

7

Table 2-12. Income Information for the HNP Region of Influence

	Wake County	Lee County	North Carolina
Median household income 1999 (dollars)	54,988	38,900	39,184
Per capita income 1999 (dollars)	27,004	19,147	20,307
Percent of persons below the poverty line (2000)	7.8	12.8	12.3

8 Source: USCB 2007

- 1 Unemployment
- 2 In 2005, the annual unemployment average in the Wake and Lee counties were 5.1 and
- 3 5.5 percent, respectively, which were well below the annual unemployment average of
- 4 7.1 percent for North Carolina (USCB 2007).
- 5 Taxes
- 6 CP&L and North Carolina Eastern Municipal Power Agency (NCEMPA), the owners of HNP,
- 7 pay property taxes to both Wake County and Chatham County, but the amounts paid to
- 8 Chatham County are relatively small. From 2001 to 2004, the amount paid to Chatham County
- 9 by CP&L ranged between \$50,000 and \$60,000 annually. For the same years, the NCEMPA
- 10 amount ranged between \$40,000 and \$50,000 annually.
- 11 From 2001 through 2005, CP&L paid between \$7.1 million and \$8.4 million annually in property
- 12 taxes to Wake County (see Table 2-13). Over the same period, the NCEMPA's property tax
- 13 payments have represented less than one percent of Wake County's total real and personal
- 14 property tax revenues (see Table 2-13). These payments represented between 1.9 and
- 15 2.6 percent of the county's total annual property tax revenue. Each year, Wake County collects
- these taxes, retains a portion for county operations, and disburses the remainder to the county's
- 17 12 cities or municipalities to fund their respective operating budgets (Progress Energy 2006b).
- 18 Real and personal property tax revenues go into the county's General Fund. The property tax
- 19 payments from CP&L and NCEMPA are primarily used by Wake County to pay for education
- and human services, as well as general administration, community, and environmental services,
- and public safety (Wake County 2004).
- 22 At present, the State of North Carolina General Assembly has taken no action on deregulation,
- which could, if enacted, affect tax payments to Wake County (Progress Energy 2006b). The
- 24 Study Commission on the Future of Electric Service in North Carolina, which studied electric
- service choice for more than four years, decided in February 2002 to delay any action for the
- 26 foreseeable future. Therefore, the potential effects of deregulation are not yet fully known.
- 27 However, any changes to HNP property tax rates due to deregulation would be independent of
- 28 license renewal (Progress Energy 2006b).
- 29 The continued availability of HNP and the associated tax base is an important feature in the
- 30 ability of the Wake County and county municipalities to continue to invest in infrastructure and to
- 31 draw industry and new residents.

1
2

Table 2-13. Wake County Tax Revenues, CP&L Property Tax, and NCEMPA Property Tax as
a Percentage of Tax Revenues, 2001 to 2005

Year	Wake County Tax Revenues (in millions of dollars)	Property Tax Paid by Progress Energy (in millions of dollars)	Progress Energy Property Tax as Percentage of Tax Revenues	Property Tax Paid by NCEMPA (in millions of dollars)	NCEMPA Property Tax as Percentage of Tax Revenues
2001	323.5	7.1	2.2	2.1	Less than 1.0
2002	317.0	8.4	2.6	2.1	Less than 1.0
2003	354.1	7.4	2.1	2.0	Less than 1.0
2004	368.4	7.1	1.9	1.9	Less than 1.0
2005	389.3	8.4	2.2	1.8	Less than 1.0

Source: Progress Energy 2006b

3 2.2.9 Historic and Archaeological Resources

4 This section discusses the cultural background and the known historic and archaeological 5 resources at the HNP site and in the surrounding area.

6 2.2.9.1 Cultural Background

7 The region around HNP contains prehistoric and historic Native American and Euro American 8 cultural resources. The HNP ER mentions 29 properties listed in the National Register of 9 Historic Places within approximately 9.6 km (6 mi) of HNP boundary (Progress Energy 2006b). 10 These registered properties are primarily historic architectural resources but they also include archaeological resources. Five other locations within the 6 mile area are determined eligible for 11 inclusion but are not yet listed in the Register. These locations are all historic architectural 12 13 resources. Recorded archaeological sites in the area are predominantly the remains of 14 prehistoric occupations but they also include remains of historic activities.

- 15 Paleo-Indians occupied North America from 10,000 to 12,000 years ago, living off the land and
- 16 subsisting on large game, such as mammoths, that have since become extinct. In the North
- 17 Carolina area, people lived in an environment that was wetter and cooler than today's.
- 18 Paleo-Indians are typically considered to have been big game hunters. However, evidence from
- 19 archaeological work in the state suggests that small game and plants played a significant role in
- 20 the lifeways of the populations living in Paleo-Indian times. Stone tool styles show little

1 variability over wide areas of North and South America, nevertheless raw material for these

2 tools often have sources far from where the tools are found.

3 During the Archaic Period, from approximately 10,000 years ago until about 2,500 years ago,

4 subsistence strategies underwent local changes to adapt to available resources. By the end of

5 the Archaic Period, at a time when the climate reached its modern condition, archaeologists find

6 more evidence of occupation suggesting an increased population density after the Paleo-Indian

7 Period. Archaeologists interpret the settlement patterns they find as suggestive of an increase

8 in the breadth of resources sought by prehistoric people as they lived in smaller territories.

9 Archaic people collected, hunted, and gathered most of what they needed for survival in their

10 home territory.

11 The Woodland Period, from approximately 3500 years ago to about 400 years ago, is viewed by

12 North Carolina archaeologists as representative of a continuum of change in adaptation by

13 prehistoric peoples. In the Woodland culture, Native Americans became regionally distinct

14 cultural entities. Woodland people ultimately became dependent on maize agriculture, lived in

villages, used the bow and arrow in hunting, and began to regularly make and use pottery.

16 Archaeologists have gained no precise understanding of the transition from the Archaic to

17 Woodland periods. The change seems to have been gradual and the remains for these

18 occupations are often mixed in deposits that overlap each other. In the Woodland culture semi-19 permanent villages were most often located along stream valleys where conditions are best for

19 permanent villages were most offe20 agriculture (Claggett 1996).

21 Files maintained by the North Carolina Office of State Archaeology document 52 archaeological

sites within lands owned by the applicant. All but one of the sites are found to date to the

23 prehistoric time periods associated with the Archaic and Woodland periods (Patch 2006).

Beginning in the early seventeenth century contacts between Native American groups and new
 immigrants from the Old World were frequent and by the early eighteenth century immigrants

26 began to flow into the area from European colonies in Virginia, Maryland, Pennsylvania, and

27 North Carolina (Patch 2006). The Native Americans were displaced; either to join tribes outside

the geographic area, move to small reservations (Claggett 1996), or they assimilated into the

29 new settler's European-American or African-American cultures.

The North Carolina Legislature established Wake County in 1771 (Corbett 1987). Agriculture remained the principal activity for colonists and their descendents through the eighteenth and

32 nineteenth centuries. Upland as well as river and stream bottoms were farmed in this period

33 though evidence of this is obscured by reforestation. At first the farming was for subsistence but

34 as roads and railroads penetrated the area the importance of market agriculture increased.

35 After the Civil War the agricultural emphasis changed from corn, dairy, hogs, and truck farming

36 to crops such as tobacco and cotton that produced cash but exhausted the land (Patch 2006).

37 Depleted and eroded soils led to a reduction in farming and a shift in population to more urban

38 environments in the late nineteenth and early twentieth centuries.

December 2007

1 2.2.9.2 Historic and Archaeological Resources

- 2 The HNP ER states "there are a number of cultural resources within or near the HNP
- 3 boundaries" and that none of these are "listed on the National Register of Historic Places"
- 4 (Progress Energy 2006b). NRC staff has confirmed historic and archaeological sites have been
- 5 recorded at HNP (Patch 2006). In January 2006, the North Carolina State Historic Preservation
- 6 Office (SHPO) wrote a letter to the applicant concerning HNP license renewal. The letter 7 confirmed that they had "conducted a review of the project and are aware of no historic
- resources that would be affected" by the proposal to extend the operating license for HNP
- 9 (NCDCR 2006).
- 10 A search of the archaeological site record files indicates that 51 prehistoric and one historic
- 11 archaeological sites have been recorded on lands at HNP owned by the applicant. Most of
- 12 these consist of low-density scatters of stone debris and tools in upland settings. The majority
- 13 of the archaeological sites are small and badly disturbed. Additional historic and prehistoric
- 14 archaeological sites remain undiscovered and unevaluated on the applicant's lands.
- 15 The SHPO, in letters concerned with the original construction of HNP and dated March 1978
- 16 and December 1979, acknowledges the location of archaeological sites on affected lands but
- 17 comments that none of the recorded sites are "considered to be significant...due to damage and
- 18 destruction caused by erosional processes" (NCDCR 1978).

19 2.2.10 Related Federal Project Activities and Consultations

- 20 The NRC staff reviewed the possibility that activities of other Federal agencies might impact the
- 21 renewal of the operating license for HNP. Any such activity could result in cumulative
- 22 environmental impacts and the possible need for a Federal agency to become a cooperating
- agency in the preparation of the HNP SEIS.
- 24 The NRC staff has determined that there are no Federal project activities that could result in
- 25 cumulative impacts or would make it desirable for another Federal agency to become a
- 26 cooperating agency for preparing this draft SEIS.
- 27 NRC is required under Section 102 of the National Environmental Policy Act of 1969 (NEPA) to
- consult with and obtain the comments of any Federal agency that has jurisdiction by law or
- special expertise with respect to any environmental impact involved. Federal agency comment
- 30 correspondence is included in Appendix E.

31 2.2.10.1 Coastal Zone Management Act

- 32 In the United States, coastal areas are managed through the Coastal Zone Management Act of
- 33 1972 (CZMA). The Act, administered by the National Oceanic and Atmospheric Administration
- 34 (NOAA) Office of Ocean and Coastal Resource Management, provides for management of the
- 35 nation's coastal resources, including the Great Lakes, and balances economic development

- with environmental conservation. The Federal Consistency Regulations implemented by NOAA
 are contained in 15 CFR Part 930.
- 3 This law authorizes individual states to develop plans that incorporate the strategies and
- 4 policies they will employ to manage development and use of coastal land and water areas.
- 5 Each plan must be approved by NOAA. One of the components of an approved plan is
- 6 "enforceable polices," by which a state exerts control over coastal uses and resources.
- 7 The North Carolina Coastal Management Program was approved by NOAA in 1981. The lead
- 8 agency is the Division of Coastal Management within the Department of Environment and
- 9 Natural Resources which implements and supervises all the various Coastal Zone Management
- 10 programs in the state. North Carolina's coastal zone includes 20 coastal counties that in whole
- 11 or in part are adjacent to, adjoining, intersected or bounded by the Atlantic Ocean or any coastal
- 12 sound (NOAA 2007).
- 13 Federal Consistency requires "federal actions, occurring inside a state's coastal zone, that have
- 14 a reasonable potential to affect the coastal resources or uses of that state's coastal zone, to be
- 15 consistent with that state's enforceable coastal policies, to the maximum extent practicable".
- 16 HNP is located in Wake County, North Carolina. Wake County is not included in the list of North
- 17 Carolina coastal counties which are subject to the rules and policies of the Division of Coastal
- 18 Management, which administers the CZMA (NCDENR 2007c). License renewal of HNP does
- 19 not require a State coastal consistency certification.

20 2.3 <u>References</u>

- 10 CFR Part 20. *Code of Federal Regulations*, Title 10, *Energy*, Part 20, "Standards for
 Protection Against Radiation."
- 10 CFR Part 50. *Code of Federal Regulations*, Title 10, *Energy*, Part 50, "Domestic Licensing
 of Production and Utilization Facilities."
- 25 10 CFR Part 51. Code of Federal Regulations, Title 10, National Environmental Policy Act -
- *Regulations Implementing Section 102(2)*, Part 51, "Postconstruction Environmental Reports:
 Operating License Renewal Stage."
- 10 CFR Part 61. *Code of Federal Regulations*, Title 10, *Energy*, Part 61, "Licensing
 Requirements for Land Disposal of Radioactive Waste."
- 30 10 CFR Part 71. *Code of Federal Regulations*, Title 10, *Energy*, Part 71, "Packaging and

2-55

31 Transportation of Radioactive Material."

- 1 40 CFR Part 81. Code of Federal Regulations, Title 40, Protection of Environment, Part 81,
- 2 "Designation of Areas for Air Quality Planning Purposes."
- 40 CFR Part 190. Code of Federal Regulations, Title 40, Protection of Environment, Part 190,
 "Environmental Radiation Protection Standards for Nuclear Power Operations."
- 40 CFR Part 260. Code of Federal Regulations, Title 40, Protection of Environment, Part 260
 "Hazardous Waste Management System: General."
- 40 CFR Part 261. Code of Federal Regulations, Title 40, Protection of Environment, Part 261,
 "Identification and Listing of Hazardous Waste."
- 40 CFR Part 273. *Code of Federal Regulations,* Title 40, *Protection of Environment,* Part 273,
 "Standards for Universal Waste Management."
- 11 72 FR 37346, U.S. Fish and Wildlife Service. Endangered and threatened wildlife and plants;
- removing the Bald Eagle in the lower 48 states from the list of endangered and threatenedwildlife. July 9, 2007.
- 14 Brookhaven National Laboratory (BNL). 2007. BNL Table of Isotopes, NuDat 2.3 Decay
- 15 Radiation Search. Available URL: <u>http://www.nndc.bnl.gov/nudat2/indx_dec.jsp</u>.
- 16 Brookings Institution 2000. Adding It Up: Growth Trends and Policies in North Carolina.
- 17 Center on Urban and Metropolitan Policy. Available online at
- 18 <u>http://www.brookings.edu/es/urban/ncreport.pdf</u>
- 19 Carolina Power and Light Company (CP&L). 1994. Harris Nuclear Power Plant 1992
- 20 Environmental Monitoring Report. Environmental Services Section, New Hill, NC. July 1994.
- 21 Accessible at ML072290476, Pages 173-249
- Carolina Power and Light Company (CP&L). 1998. Threatened and Endangered Species Self Assessment Report. Memo. August 12, 1998. Accessible at ML072290476, Pages 67-115
- 24 Center for Plant Conservation (CPC). 2007. "Carolina Grass-of-Parnassas." Available URL:
- 25 <u>http://www.centerforplantconservation.org/ASP/CPC_ViewProfile.asp?CPCNum=3099</u>
- Accessible at ML072920082 Page 29.
- Center for Reptile and Amphibian Conservation (CRACM). 2007a. "Eastern Tiger Salamander."
 Available URL:
- 29 http://herpcenter.ipfw.edu/index.htm?http://herpcenter.ipfw.edu/outreach/accounts/amphibians/sal
- 30 <u>amanders/E Tiger Salamander/index.htm&2</u> Accessible at ML072920082 Page 33.
- 31

- Center for Reptile and Amphibian Conservation (CRACM). 2007b. "Four-toed Salamander."
 Available URL:
- 3 http://herpcenter.ipfw.edu/index.htm?http://herpcenter.ipfw.edu/outreach/accounts/amphibians/s
- 4 <u>alamanders/Four-toed salamander/index.htm&2</u> Accessible at ML072920082 Page 34.
- 5 City of Raleigh. 2004. 2003 Annual Drinking Water Quality Report. Available URL:
- 6 <u>http://www.raleighnc.gov/publications/Public Utilities/Consumer Confidence Report-2003.pdf</u>.
 7 Accessible at ML072920082 Page 3.
- 8 City of Sanford. 2005. "Where does my water come from?" Available URL:
- 9 <u>http://www.sanfordnc.net/Public_Works/water_from.htm</u> Accessible at ML072920082 Page 9.
- 10 Claggett, S. R. 1996. North Carolina's First Colonists: 12,000 Years Before Roanoke. Available
- 11 URL: <u>http://www.arch.dcr.state.nc.us/ncarch/articles/1stcolo.htm</u> Accessible at ML072920082
- 12 Page 10.
- 13 Clean Water Act of 1977. Federal Water Pollution Control Act of 1977, 33 USC 1251, et seq.
- 14 Coastal Zone Management Act of 1972. 16 USC 1456(c)(3)(A).
- 15 Corbett, D.L. 1987. *The Formation of North Carolina Counties 1663-1943.* Division of Archives
- and History, North Carolina Department of Cultural Resources, Raleigh.
- 17 Elliott, D. L., C. G. Holladay, W. R. Barchet, H. P. Foote, and W. F. Sandusky. 1987. Wind
- 18 Energy Resource Atlas of the United States. DOE/CH 10093-4, U. S. Department of Energy,
- 19 Washington, D. C. Available URL: <u>http:// http://rredc.nrel.gov/wind/pubs/atlas/</u>
- 20 Employment Security Commission of North Carolina. 2007. Wake and Lee County
- Employment and Wages by North American Industry Classification System (NAICS) for 2005.
 Available URL: http://eslmi23.esc.state.nc.us/ew/ Accessible at ML072920082 Page 43.
- Fuquay-Varina. 2006. "Public Utilities Department (Water and Sewer). Available URL:
 http://www.fuquay-varina.org/utilities/ Accessible at ML072920082 Page 64.
- Harnett County. 2006. "Public Utilities." Available URL: <u>http://www.harnett.org/utilities</u>
 Accessible at ML072920082 Page 88.
- 27 Institute of Educational Science (IES). 2007. U.S. Department of Education. National Center
- 28 for Educational Statistics. "College Opportunities Online Locator" Available URL:
- 29 <u>http://nces.ed.gov/ipeds/cool.refinesearch.aspx</u>
- 30 Jones, T.W., W.J. Collart, D. Hinshaw, S. Van Horn. 2000. Harris Lake Creel Survey, 1997-
- 31 1998. North Carolina Wildlife Resources Commission Division of Inland Fisheries, Raleigh,
- 32 North Carolina. Accessible at ML072920082 Page 189.

December 2007

- 1 Kibler, D. 2007. Shearon Harris: Carolina's Best Bassin'. North Carolina Game & Fish.
- 2 Available URL: <u>http://www.ncgameandfish.com/fishing/bass-fishing/NC_0407_01/index.html</u>
- 3 Accessible at ML072920082 Page 116.
- 4 Lane, S. 2007a. Response to requests for additional information regarding the environmental
- 5 review for Shearon Harris nuclear power plant license renewal application. Request number 2,
- 6 Harris Nuclear plant air emissions. August 8, 2007. Accessible at ML072290474
- 7 Lane, S. 2007b. Request for additional information regarding the environmental review for
- 8 Shearon Harris nuclear power plan license renewal application, Harris Nuclear Plant Facility-
- 9 Criteria Pollutant Actual Emissions. August 8, 2007. Accessible at ML072290481 Page 470.
- 10 National Center for Education Statistics (NCES). 2007. U.S. Department of Education, National
- 11 Center for Education Statistics, Common Core of Data, "Public Elementary/Secondary School
- 12 Universe Survey," 2000-01, and "Local Education Agency Universe Survey," 2000-01. Available
- 13 URL: http://nces.ed.gov/pubs2002/100 largest/table app a 1.asp Accessible at
- 14 ML072920082 Page 136.
- 15 National Environmental Policy Act of 1969 (NEPA). 42 USC 4321, et. seq.
- 16 National Oceanic & Atmospheric Administration (NOAA). 2007. U.S. Department of
- 17 Commerce, National Oceanic and Atmospheric Administration, Office of Coastal Resource
- 18 Management, "Ocean and Coastal Management in North Carolina" Available URL:
- 19 <u>http://coastalmanagement.noaa.gov/mystate/nc.html</u>. Washington, D.C. Accessible at
- 20 ML072920082 Page 177.
- 21 New York Department of Environmental Conservation (NYDEC). 2007. "Eastern Tiger
- 22 Salamander Fact Sheet." Available URL: <u>http://www.dec.ny.gov/animals/7143.html</u> Accessible
- 23 at ML072920082 Page 179.
- 24 North Carolina Department of Cultural Resources (NCDCR). 1978. Letter from North Carolina
- 25 State Historic Preservation Officer, L. E. Tise, to Manager Environmental Technology-Carolina
- 26 Power and Light Company, R. L. Sanders. Subject: Shearon Harris Nuclear Plant, Wake and
- 27 Chatham Counties—Inquiry. March 9, 1978.
- 28 North Carolina Department of Cultural Resources (NCDCR). 2006. Letter from Renee Gledhill-
- 29 Early to Dave Corlett, Subject: License Renewal, Shearon Harris Nuclear Power Plant, Wake
- 30 County, ER 05-2747. January 26, 2006. Appendix D, Page D-8 of Shearon Harris Nuclear Plant
- 31 License Renewal Application, Appendix E: Applicant's Environmental Report, Operating
- 32 License Renewal Stage. Accessible at ML063350276.
- 33 North Carolina Department of Environment and Natural Resources (NCDENR). 2004.
- 34 Basinwide Assessment Report Cape Fear River Basin. Division of Water Quality,
- 35 Environmental Sciences Section. August 2004. Accessible at ML072530536

- 1 North Carolina Department of the Environment and Natural Resources (NCDENR). 2006.
- 2 Letter from H. LeGrand, Zoologist, Natural Heritage Program. Subject: License Renewal for
- 3 the Harris Nuclear Plant (HNP); Wake and Chatham Counties. Appendix C of Shearon Harris
- 4 Nuclear Plant License Renewal Application, Appendix E: Applicant's Environmental Report,
- 5 *Operating License Renewal Stage.* Accessible at ML063350276.
- 6 North Carolina Department of Environment and Natural Resources (NCDENR). 2007a.
- 7 Available URL: <u>http://www.daq.state.nc.us/planning/attainment.shtml</u> Accessible at
- 8 ML072920082 Page 133.
- 9 North Carolina Department of Environment and Natural Resources (NCDENR). 2007b. Air
- 10 Permit No. 08455R04, March 21, 2007. Accessible at ML072290474, Page 6.
- 11 North Carolina Department of Environment and Natural Resources (NCDENR). 2007c. State of
- 12 North Carolina, Division of Coastal Management, "North Carolina CAMA Counties" Available
- 13 URL: <u>http://www.nccoastalmanagement.net/cama_counties.htm</u> Accessible at ML072920082
- 14 Page 134.
- 15 North Carolina Division of Parks and Recreation (NCDPR). 2006. "Jordan Lake State
- 16 Recreation Area: Ecological Information." Available URL:
- 17 <u>http://ils.unc.edu/parkproject/visit/jord/info.html</u> Accessible at ML072920082 Page 135.
- 18 North Carolina Native Plant Society (NCNPS). 2006. "Invasive Exotic Plants in NC." Available
- URL: <u>http://www.ncwildflower.org/invasives/invasives.htm</u> Accessible at ML072920082 Page
 150.
- 21 North Carolina Natural Heritage Program (NCNHP). 2003. "Executive Summary: An Inventory
- of Significant Natural Heritage Areas in Wake County, North Carolina." Available URL:
- 23 <u>http://www.ncnhp.org/Images/Wake12-12-2005.pdf</u> Accessible at ML072920082 Page 139.
- North Carolina Natural Heritage Program (NCNHP). 2007. *Heritage Database*. Available at
 URL: <u>http://www.ncnhp.org/Pages/heritagedata.html</u>. Accessible at ML072920082 Page 145.
- 26 North Carolina Office of State Budget and Management (NCOSBM). 2006. Population
- 27 Overview: 2000-2030. Available URL: <u>http://demog.state.nc.us/demog/pop0030.html</u>
- Accessible at ML072920082 Page 157.
- 29 North Carolina State Demographics (NCSD). 2007. North Carolina projected population data
- 30 for 2010, 2020, and 2030. Available URL: <u>http://demog.state.nc.us/demog/home.html</u>.
- 31 Accessible at ML072920082 Page 161.
- 32 North Carolina Wildlife Resources Commission (NCWRC). 2005. "Bald Eagle Fact Sheet."
- 33 Available URL: <u>http://www.ncwildlife.org/pg07_wildlifespeciescon/nongame_baldeagle_hires.pdf</u>
- 34 Accessible at ML072920082 Page 173.

- 1 North Carolina Wildlife Resources Commission (NCWRC). 2007. Inland Fishing, Hunting, and
- 2 Trapping Regulations Digest, July 1, 2007 to June 30, 2008. Accessible at ML072530593.
- 3 North Carolina Wildlife Resources Commission (NCWRC). 2007b. Dwarf wedgemussel.
- 4 Available URL: <u>http://www.ncwildlife.org/pg07 WildlifeSpeciesCon/pg7b1a1 1.htm</u> Accessible
- 5 at ML072920082 Page 175.
- 6 Patch, S. 2006. An Archaeological Survey of Portions of the Shearon Harris Nuclear Plant
- *Wake and Chatham Counties, North Carolina.* New South Associates Technical Report # 1372.
 July 17, 2006. Accessible at ML072290481, Pages 430-468.
- 9 Progress Energy Carolinas Inc., (Progress Energy). 2001. Harris Nuclear Plant 2000
- 10 *Environmental Monitoring Report*. Environmental Services Section, New Hill, North Carolina.
- 11 September. Accessible at ML072290476, Pages 117-149.
- 12 Progress Energy Carolinas Inc., (Progress Energy). 2003a. Harris Nuclear Plant 2002
- Radiological Environmental Operating Report. *January 2002–December 2002.* Raleigh, North
 Carolina. Accessible at ML031200120.
- 15 Progress Energy Carolinas Inc., (Progress Energy). 2003b. Harris Nuclear Plant 2002
- *Environmental Monitoring Report*. Environmental Services Section, New Hill, North Carolina.
 Accessible at ML072290476, Pages 151-171.
- 18 Progress Energy Carolinas Inc., (Progress Energy). 2004a. 2003 Radiological Environmental
- 19 Operating Report. January 2003–December 2003. Docket Number 50-400, New Hill, North
- 20 Carolina. Accessible at ML041210098.
- Progress Energy Carolinas Inc., (Progress Energy). 2005a. 2004 Radiological Environmental
 Operating Report. January 2004–December 2004. Docket Number 50-400, New Hill, North
- 23 Carolina. Accessible at ML051220229.
- Progress Energy Carolinas Inc., (Progress Energy). 2006. Shearon Harris Nuclear Plant
 License Renewal Application. Raleigh, North Carolina. Accessible at ML062280593.
- Progress Energy Carolinas Inc., (Progress Energy). 2006a. Shearon Harris Nuclear Plant
 License Renewal Application. Raleigh, North Carolina. Accessible at ML063350270.
- 28 Progress Energy Carolinas Inc., (Progress Energy). 2006b. Shearon Harris Unit 1, Applicant's
- 29 *Environmental Report, Operating License Renewal Stage.* Raleigh, North Carolina. Accessible 30 at ML063350276.
- Progress Energy Carolinas Inc., (Progress Energy). 2006c. Synthetic Minor Air Permit Renewal
 Application dated December 20, 2006. Accessible at ML072290481 Pages 1-16.

- 1 Progress Energy Carolinas Inc., (Progress Energy). 2006d. 2005 Radiological Environmental
- 2 *Operating Report. January 2005-December 2005. Do*cket Number 50-400, New Hill, North 3 Carolina. Accessible at ML061160214.
- 4 Progress Energy Carolinas Inc., (Progress Energy). 2007a. 2006 Radiological Environmental
- 5 Operating Report. January 2006–December 2006. Docket Number 50-400, New Hill, North
- 6 Carolina. Accessible at ML071140335.
- 7 Progress Energy Carolinas Inc., (Progress Energy). 2007b. Letter from B.C. Waldrep, HNP to
- 8 NCDENR, Subject: Industrial Landfill Closure. April 19, 2005. Accessible at ML072290481,
- 9 Pages 191-203.
- 10 Progress Energy Carolinas Inc., (Progress Energy). 2007c. Letter from David H. Corlett, HNP
- 11 Licensing Regulatory Programs to USNRC, Washington, D.C. Subject: Shearon Harris Nuclear
- 12 Power Plant, Docket No. 50-400/License No. NPF-63, Notification of NPDES Permit Renewal,
- 13 New Hill, North Carolina. March 7, 2007. Accessible at ML070740432.
- 14 Progress Energy Carolinas Inc., (Progress Energy). 2007d. Harris Nuclear Plant Response to
- 15 Requests for Additional Information Part II, Solid Waste Generation at the Harris Plant. Raleigh,
- 16 North Carolina. Accessible at ML072290481 Page 483.
- 17 Progress Energy Carolinas Inc., (Progress Energy). 2007e. Harris Nuclear Plant Response to
- 18 Requests for Additional Information Part II, Underground Storage Tank Operating Permit
- 19 Application. Raleigh, North Carolina. Accessible at ML072290481 Pages 239-240.
- 20 Progress Energy Carolinas Inc., (Progress Energy). 2007f. Harris Nuclear Plant Response to
- 21 Requests for Additional Information Part II, HNP Employee residence data. Raleigh, North
- 22 Carolina. Accessible at ML072290481 Pages 218-228.
- 23 Progress Energy Carolinas Inc., (Progress Energy). 2007g. Harris Nuclear Plant Response to
- 24 Requests for Additional Information Part II, HNP Employee residence data. Raleigh, North
- 25 Carolina. Accessible at ML072290481 Pages 76-111.
- 26 Raleigh Public Utilities. 2006. "Public Utilities." Available URL: <u>http://www.raleigh-</u>

27 <u>nc.org/portal/server.pt/gateway/PTARGS_0_2_306_204_0_43/http%3B/pt03/DIG_Web_Conten</u>
 28 <u>t/dept/public/Dept-AboutUs-PubUtil.html</u>. Accessible at ML072920082 Page 183.

- 29 Ramsdell, J.V. Jr. 2007a. E-mail to Dave Armstrong, Lawrence Livermore National Laboratory,
- 30 dated May 29, 2007. Accessible at ML072920082 Page 186.
- 31 Ramsdell, J. V. Jr. 2007b. Tornado Climatology of the Contiguous United States. NUREG/CR-
- 32 4461, Rev. 2, U.S. Nuclear Regulatory Commission, Washington, D.C. Accessible at
- 33 ML070810400

- 1 State Climate Office of North Carolina (SCONC). 2007. Available URL: <u>http://www.nc-</u>
- <u>climate.ncsu.edu/cronos/summaries.php?station=KRDU</u> Accessible at ML072920082 Page
 187.
- 4 Town of Apex. 2006. Annual Drinking Water Quality Report, Calendar Year 2005, Public Water
- 5 System No. NC0392045. Available URL: http://www.apexnc.org/docs/pw/water_gual.pdf
- 6 Accessible at ML072920082 Page 203.
- 7 Town of Cary. 2000. Water Conservation and Peak Demand Management Plan (Executive8 Summary). Available URL:
- 9 <u>http://www.townofcary.org/depts/pwdept/water/waterconservation/wcplanexecsumm.pdf</u>
- 10 Accessible at ML072920082 Page 207.
- 11 Town of Cary. 2006. Annual Water Quality Report: water testing performed in 2005. Available
- 12 URL: <u>http://www.townofcary.org/depts/pwdept/water/ccr.pdf</u> Accessible at ML072920082 Page
- 13 215.
- 14 Town of Holly Springs. 2006. Water Quality Department. Available URL:
- 15 <u>http://www.hollyspringsnc.us/dept/water/index.htm</u> Accessible at ML072920082 Page 220.
- 16 U.S. Atomic Energy Commission (AEC). 1973. *Final Environmental Statement related to*
- *construction of Shearon Harris Nuclear Power Plant Units 1, 2, 3, and 4*. Carolina Power and
 Light Company. May 1973. Accessible at ML070800129.
- 19 U.S. Atomic Energy Commission (AEC). 1974. Revised Final Environmental Statement
- 20 Related to the Construction of Shearon Harris Units 1, 2, 3, and 4. Docket No. 50-400.
- 21 Directorate of Licensing. Washington, D.C. Accessible at ML063330486.
- 22 U.S. Audubon Society. 2002. "Audubon WatchList: Red-cockaded Woodpecker." Available
- URL: <u>http://audubon2.org/webapp/watchlist/viewSpecies.jsp?id=171</u> Accessible at
 ML072920082 Page 222.
- 25 U.S. Census Bureau (USCB). 2001. Ranking Tables for States: Population in 2000 and
- 26 Population change from 1990 to 2000 (PHC-T-2). Available URL:
- 27 <u>http://www.census.gov/population/www/cen2000/phc-t2.html</u>.
- U.S. Census Bureau (USCB). 2006. "Wake County, North Carolina." Available URL:
 <u>http://quickfacts.census.gov/qfd/states/37/37183.html</u>.
- 30 U.S. Census Bureau (USCB). 2007. North Carolina Data. DP-1. Profile of General
- 31 Demographic Characteristics: 2000 for Wake and Lee Counties, North Carolina. Data Set:
- 32 Census 2000 Summary File 1 (SF-1) 100-Percent Data. Available URL:
- 33 <u>http://factfinder.census.gov</u>.

- 1 U.S. Department of Agriculture (USDA). 2002. Census of Agriculture. Available URL:
- <u>http://www.nass.usda.gov/census/census02/volume1/nc/st37_2_007_007.pdf</u>
 ML072920082 Page 224.
- 4 U.S. Environmental Protection Agency (EPA). 2007. "8-Hour Ground-level Ozone
- 5 Designations." Available URL: <u>http://www.epa.gov/ozonedesignations/regions/region4desig.htm</u>
- 6 Accessible at ML072920082 Page 47.
- U.S. Fish and Wildlife Service (FWS). 2007a. Dwarf wedgemussel in North Carolina. Available
 URL: <u>http://www.fws.gov/nc-es/mussel/dwmussel.html</u> Accessible at ML072920082 Page 66.
- 9 U.S. Fish and Wildlife Service (FWS). 2007b. "Michaux's Sumac in North Carolina." Available
- 10 URL: <u>http://www.fws.gov/nc-es/plant/michsumac.html</u> Accessible at ML072920082 Page 68.
- 11 U.S. Fish and Wildlife Service (FWS). 2007c. North Carolina Ecological Services, Cape Fear
- 12 Shiner. Available URL: <u>http://www.fws.gov/nc-es/fish/cfshiner.html</u> Accessible at
- 13 ML072920082 Page 70.
- U.S. Fish and Wildlife Service (FWS). 2007d. "Red-cockaded Woodpecker." Available URL:
 <u>http://www.fws.gov/ncsandhills/rcw.htm</u> Accessible at ML072920082 Page 74.
- 16 U.S. Nuclear Regulatory Commission (NRC). 1983. Final Environmental Statement Related to
- 17 the Operation of Shearon Harris Units 1 and 2. Docket No. 50-400. Washington, D.C.

18 Accessible at ML071340292.

- U.S. Nuclear Regulatory Commission (NRC). 1996. Generic Environmental Impact Statement
 for License Renewal of Nuclear Plants. NUREG-1437, Volumes 1 and 2. Washington, D.C.
- 21 U.S. Nuclear Regulatory Commission (NRC). 2000. "Shearon Harris Nuclear Power Station,
- Unit 1, Issuance of Amendment Re: Expansion of Spent Fuel Storage Capacity" December 21,
 2000. Accessible at ML003779362.
- 24 U.S. Nuclear Regulatory Commission (NRC). 2001. "Shearon Harris Nuclear Power Station,
- Unit 1, Notice of Issuance of Amendment to Facility Operating License" October 12, 2001.
 Accessible at ML012890247.
- 27 Wake County. 2002. Wake County Growth Management Strategy: Executive Summary and
- 28 Executive Summary, Strategy, and Toolbox. Wake County Growth Management Task Force.
- 29 Wake County, North Carolina. Available URL:
- 30 <u>http://www.wakegov.com/planning/growth/strategy.htm</u> Accessible at ML072920082 Page 241.
- 31 Wake County Planning Department. 2003. Wake County Land Use Plan. Available URL:
- 32 <u>http://www.wakegov.com/county/planning/landuse/wake_county_lup.htm</u>.

- 1 Wake County. 2004. Wake County Tax Information. Available URL:
- 2 <u>http://www.wakegov.com/general/tax/revenue.htm</u> Accessible at ML072920082 Page 242.
- 3 Wake County. 2007. Wake County Economic Development "Mayor Employers". Available
- 4 URL: <u>http://www.raleigh-wake.org/files/Major.Employers.Summary.pdf</u>. Accessible at
- 5 ML072920082 Page 244.
- 6 Wake County Public School System (WCPSS). 2007. Demographic Resource Center. Actual
- 7 2005 Student Population, Number of Schools and School Districts Information. Available URL:
- 8 <u>http://www.wcpss.net/demographics/</u>. Accessible at ML072920082 Page 268.

3.0 ENVIRONMENTAL IMPACTS OF REFURBISHMENT

Environmental issues associated with refurbishment activities are discussed in the *Generic Environmental Impact Statement for License Renewal of Nuclear Plants* (GEIS), NUREG-1437,
Volumes 1 and 2 (NRC 1996; 1999).⁽¹⁾ The GEIS includes a determination of whether the
analysis of the environmental issues could be applied to all plants and whether additional
mitigation measures would be warranted. Issues are then assigned a Category 1 or a
Category 2 designation. As set forth in the GEIS, Category 1 issues are those that meet all of
the following criteria:

- 9 (1) The environmental impacts associated with the issue have been determined to apply
 10 either to all plants or, for some issues, to plants having a specific type of cooling system
 11 or other specified plant or site characteristics.
- (2) A single significance level (i.e., SMALL, MODERATE, or LARGE) has been assigned to
 the impacts (except for collective offsite radiological impacts from the fuel cycle and from
 high-level waste and spent fuel disposal).

(3) Mitigation of adverse impacts associated with the issue has been considered in the
 analysis, and it has been determined that additional plant-specific mitigation measures
 are likely not to be sufficiently beneficial to warrant implementation.

- 18 For issues that meet the three Category 1 criteria, no additional plant-specific analysis is
- required in this draft supplemental environmental impact statement (draft SEIS) unless new and significant information is identified.
- Category 2 issues are those that do not meet one or more of the criteria for Category 1 and,
 therefore, additional plant-specific review of these issues is required.
- License renewal actions may require refurbishment activities for the extended plant life. These actions may have an impact on the environment that requires evaluation, depending on the type of action and the plant-specific design. Environmental issues associated with refurbishment, which were determined to be Category 1 issues, are listed in Table 3-1.
- 27 Environmental issues related to refurbishment considered in the GEIS for which these
- conclusions could not be reached for all plants, or for specific classes of plants, are Category 2
 issues. These are listed in Table 3-2.

1

⁽¹⁾ The GEIS was originally issued in 1996. Addendum 1 to the GEIS was issued in 1999. Hereafter, all references to the "GEIS" include the GEIS and its Addendum 1.

2

Table 3-1. Category 1 Issues for Refurbishment Evaluation

ISSUE—10 CFR Part 51, Subpart A, Appendix B, Table B-1	GEIS Sections		
SURFACE WATER QUALITY, HYDROLOGY, AND USE (FOR ALL PLANTS)			
Impacts of refurbishment on surface water quality	3.4.1		
Impacts of refurbishment on surface water use	3.4.1		
AQUATIC ECOLOGY (FOR ALL PLANTS)			
Impacts of refurbishment on aquatic biota	3.5		
GROUND-WATER USE AND QUALITY			
Impacts of refurbishment on ground-water use and quality	3.4.2		
Land Use			
Impacts of refurbishment on Onsite land use	3.2		
HUMAN HEALTH			
Radiation exposures to the public during refurbishment	3.8.1		
Occupational radiation exposures during refurbishment	3.8.2		
SOCIOECONOMICS			
Public services: public safety, social services, and tourism and recreation	3.7.4; 3.7.4.3; 3.7.4.4; 3.7.4.6		
Aesthetic impacts (refurbishment)	3.7.8		

Category 1 and Category 2 issues related to refurbishment that are not applicable to Shearon
 Harris Nuclear Power Plant, Unit 1 (HNP) because they are related to plant design features or

5 site characteristics not found at the HPN site are listed in Appendix F.

6 The potential environmental effects of refurbishment actions would be identified, and the

7 analysis would be summarized within this section, if such actions were planned. Carolina

8 Power and Light Company (CP&L) indicated that it has performed an evaluation of systems,

9 structures, and components pursuant to Section 54.21 of Title 10 of the *Code of Federal*

10 *Regulations* (10 CFR 54.21) to identify the need to undertake any major refurbishment activities

11 that are necessary to support continued operation of HNP during the requested 20-year period

12 of extended operation. Items that are subject to aging and might require refurbishment to

13 support continued operation during the renewal period are listed in Table B.2 of the GEIS.

	GEIS	10 CFR 51.53 (c)(3)(ii)
ISSUE—10 CFR Part 51, Subpart A, Appendix B, Table	B-1 Sections	Subparagraph
TERRESTRIAL RESOUR	RCES	
Impacts of refurbishment on terrestrial ecology	3.6	E
THREATENED OR ENDANGERED SPECI	ES (FOR ALL PLANTS)	
Threatened or endangered species	3.9	E
AIR QUALITY		
Air quality during refurbishment (nonattainment and maintenance areas)	3.3	F
Socioeconomics	;	
Housing impacts	3.7.2	I
Public services: public utilities	3.7.4.5	I
Public services: education (refurbishment)	3.7.4.1	I
Offsite land use (refurbishment)	3.7.5	I
Public services, transportation	3.7.4.2	J
Historic and archaeological resources	3.7.7	К
ENVIRONMENTAL JUS	TICE	
Environmental justice	Not addressed ^{(a}	^{a)} Not addressed ^{(a}

Table 3-2. Category 2 Issues for Refurbishment Evaluation

(a) Guidance related to environmental justice was not in place at the time the GEIS and the associated revision to 10 CFR Part 51 were prepared. If an applicant plans to undertake refurbishment activities for license renewal, environmental justice must be addressed in the applicant's environmental report and the NRC staff's environmental impact statement.

2 CP&L's evaluation of systems, structures, and components as required by 10 CFR 54.21 did not

3 identified the need to undertake any major refurbishment or replacement actions associated

4 with license renewal to support the continued operation of HNP beyond the end of the existing

5 operating license. Therefore, refurbishment is not considered in this draft SEIS.

6 3.1 <u>References</u>

1

7 10 CFR Part 51. *Code of Federal Regulations*, Title 10, *Energy*, Part 51, "Environmental

8 Protection Regulations for Domestic Licensing and Related Regulatory Functions."

December 2007

Environmental Impacts of Refurbishment

- 1 10 CFR Part 54. Code of Federal Regulations, Title 10, Energy, Part 54, "Requirements for
- 2 Renewal of Operating Licenses for Nuclear Power Plants."
- 3 U.S. Nuclear Regulatory Commission (NRC). 1996. Generic Environmental Impact Statement
- 4 for License Renewal of Nuclear Plants. NUREG-1437, Volumes 1 and 2. Office of Nuclear
- 5 Regulatory Research, Washington, D.C.
- 6 U.S. Nuclear Regulatory Commission (NRC). 1999. *Generic Environmental Impact Statement*
- 7 for License Renewal of Nuclear Plant. NUREG-1437, Volume 1, Addendum 1. Office of
- 8 Nuclear Reactor Regulation, Washington, D.C.

4.0 ENVIRONMENTAL IMPACTS OF OPERATION

Environmental issues associated with operation of a nuclear power plant during the renewal
term are discussed in the *Generic Environmental Impact Statement for License Renewal of Nuclear Plants* (GEIS), NUREG-1437, Volumes 1 and 2 (NRC 1996; 1999).⁽¹⁾ The GEIS
includes a determination of whether the analysis of the environmental issues could be applied to
all plants and whether additional mitigation measures would be warranted. Issues are then
assigned a Category 1 or a Category 2 designation. As set forth in the GEIS, Category 1 issues
are those that meet all of the following criteria:

- 9 (1) The environmental impacts associated with the issue have been determined to apply
 10 either to all plants or, for some issues, to plants having a specific type of cooling system
 11 or other specified plant or site characteristics.
- (2) A single significance level (i.e., SMALL, MODERATE, OR LARGE) has been assigned to
 the impacts (except for collective offsite radiological impacts from the fuel cycle and from
 high-level waste and spent fuel disposal).
- (3) Mitigation of adverse impacts associated with the issue has been considered in the
 analysis, and it has been determined that additional plant-specific mitigation measures
 are likely not to be sufficiently beneficial to warrant implementation.
- For issues that meet the three Category 1 criteria, no additional plant-specific analysis is
 required unless new and significant information is identified.
- Category 2 issues are those that do not meet one or more of the criteria for Category 1, and
 therefore, additional plant-specific review of these issues is required.
- 22 This chapter addresses the issues related to operation during the renewal term that are listed in 23 Table B-1 of Part 51 of Title 10 of the Code of Federal Regulations (10 CFR Part 51), Subpart A, 24 Appendix B and are applicable to the Shearon Harris Nuclear Power Plant, Unit 1 (HNP). 25 Section 4.1 addresses issues applicable to the HNP cooling system. Section 4.2 addresses 26 issues related to transmission lines and onsite land use. Section 4.3 addresses the radiological 27 impacts of normal operation, and Section 4.4 addresses issues related to the socioeconomic 28 impacts of normal operation during the renewal term. Section 4.5 addresses issues related to 29 groundwater use and quality, while Section 4.6 discusses the impacts of renewal-term operations 30 on threatened and endangered species. Section 4.7 addresses potential new information that
- 31 was raised during the scoping period, and Section 4.8 discusses cumulative impacts. The results

1

⁽¹⁾ The GEIS was originally issued in 1996. Addendum 1 to the GEIS was issued in 1999. Hereafter, all references to the "GEIS" include the GEIS and its Addendum 1.

Environmental Impacts of Operation

- 1 of the evaluation of environmental issues related to operation during the renewal term are
- 2 summarized in Section 4.9. Finally, Section 4.10 lists the references for Chapter 4. Category 1
- 3 and Category 2 issues that are not applicable to HNP because they are related to plant-design
- 4 features or site characteristics not found at HNP are listed in Appendix F.

5 4.1 Cooling System

6 Category 1 issues in Table B-1 of 10 CFR Part 51, Subpart A, Appendix B that are applicable to

7 the HNP cooling system operation during the renewal term are listed in Table 4-1. Progress

8 Energy stated in its Environmental Report (ER) that it is not aware of any new and significant

9 information associated with the license renewal of HNP. The U.S. Nuclear Regulatory

10 Commission (NRC) staff has not identified any new and significant information during its

11 independent review of the Progress Energy ER (Progress Energy 2006b), the staff's site audit,

12 the scoping process, or evaluation of other available information. Therefore, the NRC staff

13 concludes that there would be no impacts related to these issues beyond those discussed in the

14 GEIS. For all of the issues, the NRC staff concluded in the GEIS that the impacts would be

15 SMALL, and additional plant-specific mitigation measures are not likely to be sufficiently

16 beneficial to be warranted.

17 A brief description of the NRC staff's review and the GEIS conclusions, as codified in Table B-1,

- 18 for each of these issues follows:
- 19 20

Table 4-1.	Category 1 Issues Applicable to the Operation of the HNP Cooling
	System During the Renewal Term

ISSUE–10 CFR Part 51, Subpart A, Appendix B, Table B-1	GEIS Sections
SURFACE-WATER QUALITY, HYDROLOGY, AND USE	
Altered current patterns at intake and discharge structures	4.2.1.2.1
Altered thermal stratification of lakes	4.2.1.2.3
Temperature effects on sediment transport capacity	4.2.1.2.3
Scouring caused by discharged cooling water	4.2.1.2.3
Eutrophication	4.2.1.2.3
Discharge of chlorine or other biocides	4.2.1.2.4
Discharge of sanitary wastes and minor chemical spills	4.2.1.2.4
Discharge of other metals in wastewater	4.2.1.2.4

AQUATIC ECOLOGY	
Accumulation of contaminants in sediments or biota	4.2.1.2.4
Entrainment of phytoplankton and zooplankton	4.2.2.1.1
Cold shock	4.2.2.1.5
Thermal plume barrier to migrating fish	4.2.2.1.6
Distribution of aquatic organisms	4.2.2.1.6
Premature emergence of aquatic insects	4.2.2.1.7
Gas supersaturation (gas bubble disease)	4.2.2.1.8
Low dissolved oxygen in the discharge	4.2.2.1.9
Losses from predation, parasitism, and disease among organisms exposed to sublethal stresses	4.2.2.1.10
Stimulation of nuisance organisms	4.2.2.1.11
AQUATIC ECOLOGY (PLANTS WITH COOLING-TOWER-BASED HEAT DISSIPATION	SYSTEMS)
Entrainment of fish and shellfish in early life stages	4.3.3
Impingement of fish and shellfish	4.3.3
Heat shock	4.3.3
TERRESTRIAL RESOURCES	
Cooling-tower impacts on crops and ornamental vegetation	4.3.4
Cooling-tower impacts on native plants	4.3.5.1
Bird collisions with cooling towers	4.3.5.2
HUMAN HEALTH	
Microbiological organisms (occupational health)	4.3.6
Noise	4.3.7

- <u>Altered current patterns at intake and discharge structures.</u> Based on information in the
 GEIS, the Commission found that
- Altered current patterns have not been found to be a problem at operating
 nuclear power plants and are not expected to be a problem during the license
 renewal term.
- The NRC staff has not identified any new and significant information during its review of the
 HNP ER, the staff's site audit, the scoping process, or the evaluation of other available
 information. Therefore, the NRC staff concludes there would be no impacts of altered

1

Environmental Impacts of Operation

- current patterns at intake and discharge structures during the renewal term beyond those
 discussed in the GEIS.
- Altered thermal stratification of lakes. Based on information in the GEIS, the Commission found that
- 5 Generally, lake stratification has not been found to be a problem at operating 6 nuclear power plants and is not expected to be a problem during the license 7 renewal term.
- 8 The NRC staff has not identified any new and significant information during its review of the 9 HNP ER, the staff's site audit, the scoping process, or the evaluation of other available 10 information. Therefore, the NRC staff concludes there would be no impacts of altered 11 thermal stratification of lakes during the renewal term beyond those discussed in the GEIS.
- <u>Temperature effects on sediment transport capacity.</u> Based on information in the GEIS, the
 Commission found that
- 14 These effects have not been found to be a problem at operating nuclear power 15 plants and are not expected to be a problem during the license renewal term.
- The NRC staff has not identified any new and significant information during its review of the
 HNP ER, the staff's site audit, the scoping process, or the evaluation of other available
 information. Therefore, the NRC staff concludes there would be no impacts of temperature
 effects on sediment transport capacity during the renewal term beyond those discussed in
 the GEIS.
- Scouring caused by discharged cooling water. Based on information in the GEIS, the
 Commission found that
- Scouring has not been found to be a problem at most operating nuclear power
 plants and has caused only localized effects at a few plants. It is not expected to
 be a problem during the license renewal term.
- The NRC staff has not identified any new and significant information during its review of the HNP ER, the staff's site audit, the scoping process, or the evaluation of other available information. Therefore, the NRC staff concludes there would be no impacts of scouring caused by discharged cooling water during the renewal term beyond those discussed in the GEIS.
- <u>Eutrophication</u>. Based on information in the GEIS, the Commission found that
- 32 Eutrophication has not been found to be a problem at operating nuclear power 33 plants and is not expected to be a problem during the license renewal term.

- The NRC staff has not identified any new and significant information during its review of the
 HNP ER, the staff's site audit, the scoping process, or the evaluation of other available
 information including plant monitoring data and technical reports. Therefore, the NRC staff
- 4 concludes there would be no impacts of eutrophication during the renewal term beyond
- 5 those discussed in the GEIS.
- Discharge of chlorine or other biocides. Based on information in the GEIS, the Commission found that
- 8 Effects are not a concern among regulatory and resource agencies, and are not 9 expected to be a problem during the license renewal term.
- 10 The NRC staff has not identified any new and significant information during its review of the 11 HNP ER, the staff's site audit, the scoping process, or the evaluation of other available 12 information. Therefore, the NRC staff concludes there would be no impacts of discharge of 13 chlorine or other biocides during the renewal term beyond those discussed in the GEIS.
- Discharge of sanitary wastes and minor chemical spills. Based on information in the GEIS,
 the Commission found that
- Effects are readily controlled through [National Pollutant Discharge Elimination
 System] NPDES permit and periodic modifications, if needed, and are not
 expected to be a problem during the license renewal term.
- The NRC staff has not identified any new and significant information during its review of the
 HNP ER, the staff's site audit, the scoping process, or the evaluation of other available
 information. Therefore, the NRC staff concludes there would be no impacts of discharges of
 sanitary wastes and minor chemical spills during the renewal term beyond those discussed
 in the GEIS.
- Discharge of other metals in wastewater. Based on information in the GEIS, the
 Commission found that
- These discharges have not been found to be a problem at operating nuclear
 power plants with cooling-tower-based heat dissipation systems and have been
 satisfactorily mitigated at other plants. They are not expected to be a problem
 during the license renewal term.
- The NRC staff has not identified any new and significant information during its review of the HNP ER, the staff's site audit, the scoping process, or the evaluation of other available information. Therefore, the NRC staff concludes there would be no impacts of discharges of other metals in wastewater during the renewal term beyond those discussed in the GEIS.

Environmental Impacts of Operation

- <u>Accumulation of contaminants in sediments or biota</u>. Based on information in the GEIS, the
 Commission found that
- Accumulation of contaminants has been a concern at a few nuclear power plants but has been satisfactorily mitigated by replacing copper alloy condenser tubes with those of another metal. It is not expected to be a problem during the license renewal term.
- The NRC staff has not identified any new and significant information during its review of the
 HNP ER, the staff's site audit, the scoping process, or the evaluation of available
 information. Therefore, the NRC staff concludes there would be no impacts of accumulation
 of contaminants in sediments or biota during the renewal term beyond those discussed in
 the GEIS.
- Entrainment of phytoplankton and zooplankton. Based on information in the GEIS, the
 Commission found that
- Entrainment of phytoplankton and zooplankton has not been found to be a
 problem at operating nuclear power plants and is not expected to be a problem
 during the license renewal term.
- The NRC staff has not identified any new and significant information during its review of the
 HNP ER, the staff's site audit, the scoping process, the review of monitoring programs, or
 the evaluation of other available information. Therefore, the NRC staff concludes there
 would be no impacts of entrainment of phytoplankton and zooplankton during the renewal
 term beyond those discussed in the GEIS.
- <u>Cold shock</u>. Based on information in the GEIS, the Commission found that
- Cold shock has been satisfactorily mitigated at operating nuclear plants with once-through cooling systems, has not endangered fish populations or been found to be a problem at operating nuclear power plants with cooling towers or cooling ponds, and is not expected to be a problem during the license renewal term.
- The NRC staff has not identified any new and significant information during its review of the HNP ER, the staff's site audit, the scoping process, or the evaluation of other available information. Therefore, the NRC staff concludes there would be no impacts of cold shock during the renewal term beyond those discussed in the GEIS.

- <u>Thermal plume barrier to migrating fish</u>. Based on information in the GEIS, the Commission found that
- Thermal plumes have not been found to be a problem at operating nuclear power
 plants and are not expected to be a problem during the license renewal term.

5 The NRC staff has not identified any new and significant information during its review of the 6 HNP ER, the staff's site audit, the scoping process, or the evaluation of other available 7 information. Therefore, the NRC staff concludes there would be no impacts of thermal 8 plume barriers on migrating fish during the renewal term beyond those discussed in the 9 GEIS.

- Distribution of aquatic organisms. Based on information in the GEIS, the Commission found that
- 12 Thermal discharge may have localized effects but is not expected to affect the 13 larger geographical distribution of aquatic organisms.

The NRC staff has not identified any new and significant information during its review of the
HNP ER, the staff's site audit, the scoping process, the review of monitoring programs, or
the evaluation of other available information. Therefore, the NRC staff concludes there
would be no impacts on distribution of aquatic organisms during the renewal term beyond
those discussed in the GEIS.

- Premature emergence of aquatic insects. Based on information in the GEIS, the
 Commission found that
- Premature emergence has been found to be a localized effect at some operating
 nuclear power plants but has not been a problem and is not expected to be a
 problem during the license renewal term.

The NRC staff has not identified any new and significant information during its review of the
 HNP ER, the staff's site audit, the scoping process, or the evaluation of other available
 information. Therefore, the NRC staff concludes there would be no impacts of premature
 emergence of aquatic insects during the renewal term beyond those discussed in the GEIS.

- <u>Gas supersaturation (gas bubble disease)</u>. Based on information in the GEIS, the
 Commission found that
- 30 Gas supersaturation was a concern at a small number of operating nuclear 31 power plants with once-through cooling systems but has been satisfactorily 32 mitigated. It has not been found to be a problem at operating nuclear power 33 plants with cooling towers or cooling ponds and is not expected to be a problem 34 during the license renewal term.

December 2007

- The NRC staff has not identified any new and significant information during its review of the
 HNP ER, the staff's site audit, the scoping process, or the evaluation of other available
 information. Therefore, the NRC staff concludes there would be no impacts of gas
 supersaturation during the renewal term beyond those discussed in the GEIS.
- Low dissolved oxygen in the discharge. Based on information in the GEIS, the Commission found that
- Low dissolved oxygen has been a concern at one nuclear power plant with a
 once-through cooling system but has been effectively mitigated. It has not been
 found to be a problem at operating nuclear power plants with cooling towers or
 cooling ponds and is not expected to be a problem during the license renewal
 term.
- 12 The NRC staff has not identified any new and significant information during its review of the 13 HNP ER, the staff's site audit, the scoping process, the review of monitoring programs, or 14 the evaluation of other available information. Therefore, the NRC staff concludes there 15 would be no impacts of low dissolved oxygen during the renewal term beyond those 16 discussed in the GEIS.
- Losses from predation, parasitism, and disease among organisms exposed to sublethal stresses. Based on information in the GEIS, the Commission found that
- 19These types of losses have not been found to be a problem at operating nuclear20power plants and are not expected to be a problem during the license renewal21term.
- The NRC staff has not identified any new and significant information during its review of the HNP ER, the staff's site audit, the scoping process, or the evaluation of other available information. Therefore, the NRC staff concludes there would be no impacts of losses from predation, parasitism, and disease among organisms exposed to sublethal stresses during the renewal term beyond those discussed in the GEIS.
- Stimulation of nuisance organisms. Based on information in the GEIS, the Commission found that
- Stimulation of nuisance organisms has been satisfactorily mitigated at the single
 nuclear power plant with a once-through cooling system where previously it was
 a problem. It has not been found to be a problem at operating nuclear power
 plants with cooling towers or cooling ponds and is not expected to be a problem
 during the license renewal term.
- The NRC staff has not identified any new and significant information during its review of the HNP ER, the staff's site audit, the scoping process, or the evaluation of other available

- information. Therefore, the NRC staff concludes there would be no impacts of stimulation of
 nuisance organisms during the renewal term beyond those discussed in the GEIS.
- Entrainment of fish and shellfish in early life stages (cooling-tower-based heat dissipation).
 Based on information in the GEIS, the Commission found that
- 5 Entrainment of fish has not been found to be a problem at operating nuclear 6 power plants with this type of cooling system and is not expected to be a problem 7 during the license renewal term.
- 8 The NRC staff has not identified any new and significant information during its review of the 9 HNP ER, the staff's site audit, the scoping process, or the evaluation of other available 10 information. Therefore, the NRC staff concludes there would be no impacts of entrainment 11 of fish and shellfish in early life stages for cooling-tower-based systems during the renewal 12 term beyond those discussed in the GEIS.
- Impingement of fish and shellfish (cooling-tower-based heat dissipation). Based on
 information in the GEIS, the Commission found that
- 15 The impingement has not been found to be a problem at operating nuclear power 16 plants with this type of cooling system and is not expected to be a problem during 17 the license renewal term.
- 18 The NRC staff has not identified any new and significant information during its review of the 19 HNP ER, the staff's site audit, the scoping process, or the evaluation of other available 20 information. Therefore, the NRC staff concludes there would be no impacts of impingement 21 of fish and shellfish for cooling-tower-based systems during the renewal term beyond those 22 discussed in the GEIS.
- Heat shock (cooling-tower-based heat dissipation). Based on information in the GEIS, the
 Commission found that
- Heat shock has not been found to be a problem at operating nuclear power
 plants with this type of cooling system and is not expected to be a problem during
 the license renewal term.
- The NRC staff has not identified any new and significant information during its review of the HNP ER, the staff's site audit, the scoping process, or the evaluation of other available information. Therefore, the NRC staff concludes there would be no impacts of heat shock for cooling-tower-based systems during the renewal term beyond those discussed in the GEIS.

- <u>Cooling-tower impacts on crops and ornamental vegetation</u>. Based on information in the
 GEIS, the Commission found that
- Impacts from salt drift, icing, fogging, or increased humidity associated with
 cooling-tower operation have not been found to be a problem at operating
 nuclear power plants and are not expected to be a problem during the renewal
 term.
- The NRC staff has not identified any new and significant information during its review of the
 HNP ER, the staff's site audit, the scoping process, or the evaluation of other available
 information. Therefore, the NRC staff concludes there would be no cooling-tower impacts
 on crops and ornamental vegetation during the renewal term beyond those discussed in the
 GEIS.
- Cooling-tower impacts on native vegetation. Based on information in the GEIS, the
 Commission found that
- Impacts from salt drift, icing, fogging, or increased humidity associated with
 cooling-tower operation have not been found to be a problem at operating
 nuclear power plants and are not expected to be a problem during the renewal
 term.
- The NRC staff has not identified any new and significant information during its review of the
 HNP ER, the staff's site audit, the scoping process, or the evaluation of other available
 information. Therefore, the NRC staff concludes there would be no cooling-tower impacts
 on native vegetation during the renewal term beyond those discussed in the GEIS.
- Bird collisions with cooling towers. Based on information in the GEIS, the Commission found that
- These collisions have not been found to be a problem at operating nuclear power plants and are not expected to be a problem during the license renewal term.
- The NRC staff has not identified any new and significant information during its review of the HNP ER, the staff's site audit, the scoping process, or the evaluation of other available information. Therefore, the NRC staff concludes there would be no impacts of bird collisions with cooling towers during the renewal term beyond those discussed in the GEIS.
- Microbiological organisms (occupational health). Based on information in the GEIS, the
 Commission found that
- Occupational health impacts are expected to be controlled by continued
 application of accepted industrial hygiene practices to minimize worker
 exposures.

- 1 The NRC staff has not identified any new and significant information during its review of the
- 2 HNP ER, the staff's site audit, the scoping process, or the evaluation of other available
- 3 information. Therefore, the NRC staff concludes there would be no impacts of
- 4 microbiological organisms during the renewal term beyond those discussed in the GEIS.
- 5 <u>Noise</u>. Based on information in the GEIS, the Commission found that
- 6 Noise has not been found to be a problem at operating plants and is not 7 expected to be a problem at any plant during the license renewal term.

8 The NRC staff has not identified any new and significant information during its review of the 9 HNP ER, the staff's site audit, the scoping process, or the evaluation of other available 10 information. Therefore, the NRC staff concludes there would be no impacts of noise during 11 the renewal term beyond those discussed in the GEIS.

12 There are no Category 2 issues related to cooling system operation during the renewal term 13 that are applicable to HNP.

14 4.2 Transmission Lines

15 The transmission lines and right-of-way (ROW) maintenance are described in Section 2.1.7 of

16 this draft supplemental environmental impact statement (SEIS). The transmission lines connect

- to five substations: Siler City, Erwin, Wake, Apex, and Fort Bragg-Woodruff Street and to one
- 18 power plant, the Cape Fear Plant. The seven transmission lines total 229 km (142 mi) in length
- 19 and their ROW occupy 695 ha (1717 ac) (Progress Energy 2006b).
- 20 Progress Energy controls vegetation in transmission line ROWs using an Integrated Vegetation
- 21 Management approach, which includes both mechanical and chemical maintenance methods.
- 22 Procedures are in place to ensure protection of terrestrial and aquatic resources, as well as
- 23 protection against human exposure to herbicides and pesticides.
- Category 1 issues in 10 CFR Part 51, Subpart A, Appendix B, Table B-1, that are applicable to the HNP transmission lines are listed in Table 4-2. Progress Energy stated in its Environmental
- 26 Report (ER) that it is not aware of any new and significant information associated with the
- 27 renewal of the HNP operating license (Progress Energy 2006b). The NRC staff has not
- identified any new and significant information during its independent review of the Progress
- 29 Energy ER, the staff's site audit, the scoping process, or the evaluation of other information.
- 30 Therefore, the NRC staff concludes that there would be no impacts related to these issues
- 31 beyond those discussed in the GEIS (NRC 1996). For all those issues, the NRC staff
- 32 concluded in the GEIS that the impacts would be SMALL, and additional plant-specific
- 33 mitigation measures are not likely to be sufficiently beneficial to warrant implementation.

1**Table 4-2.**Category 1 Issues Applicable to the Shearon Harris Nuclear Power Plant2Transmission Lines During the Renewal Term

ISSUE—10 CFR Part 51, Subpart A, Appendix B, Table B-1	GEIS Section	
TERRESTRIAL RESOURCES		
Power line right-of-way management (cutting and herbicide application)	4.5.6.1	
Bird collisions with power lines	4.5.6.2	
Impacts of electromagnetic fields on flora and fauna (plants, agricultural crops, honeybees, wildlife, livestock)	4.5.6.3	
Floodplains and wetland on power line right of way	4.5.7	
AIR QUALITY		
Air quality effects of transmission lines	4.5.2	
LAND USE		
Onsite land use	4.5.3	
Power line right-of-way	4.5.3	

A brief description of the staff's review and GEIS conclusions, as codified in Table B-1, for each
of these issues follows:

- Power line right-of-way management (cutting and herbicide application). Based on
 information in the GEIS, the Commission found that
- 7 The impacts of right-of-way maintenance on wildlife are expected to be of small8 significance at all sites.

9 The NRC staff has not identified any new and significant information during its review of the 10 Progress Energy ER, the staff's site audit, the scoping process, or the evaluation of other 11 information. Therefore, the NRC staff concludes there would be no impacts of power line 12 ROW maintenance during the renewal term beyond those discussed in the GEIS.

- Bird collisions with power lines. Based on information in the GEIS, the Commission found that
- 15 Impacts are expected to be of small significance at all sites.

16 The NRC staff has not identified any new and significant information during its review of the

17 Progress Energy ER, the staff's site audit, the scoping process, or the evaluation of other

18 information. Therefore, the NRC staff concludes there would be no impacts of bird collisions

19 with power lines during the renewal term beyond those discussed in the GEIS.

 Impacts of electromagnetic fields on flora and fauna (plants, agricultural crops, honeybees, wildlife, livestock). Based on information in the GEIS, the Commission found that

No significant impacts of electromagnetic fields on terrestrial flora and fauna
have been identified. Such effects are not expected to be a problem during the

5 license renewal term.

6 The NRC staff has not identified any new and significant information during its review of the
7 Progress Energy ER, the staff's site audit, the scoping process, or the evaluation of other
8 information. Therefore, the NRC staff concludes there would be no impacts of
9 electromagnetic fields on flora and fauna during the renewal term beyond those discussed in
10 the GEIS.

- Floodplains and wetland on power line right-of-way. Based on information in the GEIS, the
 Commission found that
- Periodic vegetation control is necessary in forested wetlands underneath power
 lines and can be achieved with minimal damage to the wetland. No significant
 impact is expected at any nuclear power plant during the license renewal term.

The NRC staff has not identified any new and significant information during its review of the
 Progress Energy ER, the staff's site audit, the scoping process, or the evaluation of other
 information. Therefore, the NRC staff concludes there would be no impacts of power line
 ROW on floodplains and wetlands during the renewal term beyond those discussed in the
 GEIS.

- <u>Air quality effects of transmission lines</u>. Based on the information in the GEIS, the
 Commission found that
- Production of ozone and oxides of nitrogen is insignificant and does not
 contribute measurably to ambient levels of these gases.

The NRC staff has not identified any new and significant information during its review of the Progress Energy ER, the staff's site audit, the scoping process, or the evaluation of other information. Therefore, the NRC staff concludes there would be no impacts of air quality effects of transmission lines during the renewal term beyond those discussed in the GEIS.

4-13

- 9 <u>Onsite land use</u>. Based on the information in the GEIS, the Commission found that
- Projected onsite land use changes required during ... the renewal period would
 be a small fraction of any nuclear power plant site and would involve land that is
 controlled by the applicant.

1 The NRC staff has not identified any new and significant information during its review of the 2 Progress Energy ER, the staff's site audit, the scoping process, or the evaluation of other 3 information. Therefore, the NRC staff concludes there would be no impacts of onsite land 4 use during the renewal term beyond those discussed in the GEIS.

5 • <u>Power line right-of-way</u>. Based on information in the GEIS, the Commission found that

8 The NRC staff has not identified any new and significant information during its review of the 9 Progress Energy ER, the staff's site audit, the scoping process, or the evaluation of other 10 information. Therefore, the NRC staff concludes there would be no impacts of power line 11 ROWs during the renewal term beyond those discussed in the GEIS.

12 The NRC staff has identified one Category 2 issue and one uncategorized issue related to

transmission lines. These issues are listed in Table 4-3 and are discussed in Sections 4.2.1and 4.2.2.

Table 4-3. Category 2 and Uncategorized Issues Applicable to the Shearon Harris Nuclear
 Power Plant Transmission Lines During the Renewal Term

ISSUE—10 CFR Part 51, Subpart A, Appendix B, Table B-1	GEIS Section	10 CFR 51.53(c)(3)(ii) Subparagraph	SEIS Section	
HUMAN HEALTH				
Electromagnetic fields, acute effects (electric shock)	4.5.4.1	Н	4.2.1	
Electromagnetic fields, chronic effects	4.5.4.2	NA	4.2.2	

17 **4.2.1** Electromagnetic Fields – Acute Effects

Based on the GEIS, the Commission found that electric shock resulting from direct access to energized conductors or from induced charges in metallic structures has not been found to be a problem at most operating plants and generally is not expected to be a problem during the license renewal term. However, site-specific review is required to determine the significance of the electric shock potential along the portions of the transmission lines that are within the scope

23 of this draft SEIS.

24 In the GEIS (NRC 1999), the NRC staff found that without a review of the conformance of each

25 nuclear plant transmission line with National Electrical Safety Code (NESC; IEEE 1997) criteria,

26 it was not possible to determine the significance of the electric shock potential. Evaluation of

27 individual plant transmission lines is necessary because the issue of electric shock safety was

4-14

⁶ Ongoing use of power line right-of-ways would continue with no change in 7 restrictions. The effects of these restrictions are of small significance.

1 not addressed in the licensing process for some plants. For other plants, land use in the vicinity

2 of transmission lines may have changed, or power distribution companies may have chosen to

3 upgrade line voltage. To comply with 10 CFR 51.53(c)(3)(ii)(H), the applicant must provide an

assessment of the potential shock hazard if the transmission lines that were constructed for the
 specific purpose of connecting the plant to the transmission system do not meet the

6 recommendations of the NESC for preventing electric shock from induced currents.

7 CP&L designed and constructed all HNP transmission lines in accordance with industry

8 guidance that was current when the lines were built. Ongoing surveillance and maintenance of

9 HNP-related transmission facilities ensure continued conformance to design standards

10 (Progress Energy 2006b). In the current configuration of the transmission system, seven 230-

11 kV transmission lines connect HNP to the regional grid. All lines emanating from HNP were

designed, constructed, and are operated in compliance with the applicable sections of the

13 NESC, including the most recent edition. These lines generally run through 100-foot-wide

14 corridors, but in some areas, such as the area immediately south of HNP, corridors are as wide

15 as 350 feet (Progress Energy 2006b). These lines meet the requirements that have been in

16 effect since 1977 when the NESC adopted a provision that became part of the NESC Code for

17 lines exceeding 98 kV alternating current to ground; this provision limits "the steady state

18 current due to electrostatic effects to 5 mA if the largest anticipated truck, vehicle or equipment

under the line were short-circuited to ground" (Progress Energy 2006b). This current is induced
 in vehicles by the transmission line electric field and is proportional to the voltage of the line and

21 inversely proportional to the distance from the line.

22 By using a computer code called ACDCLINE (Rev. 3.0) that was produced by the Electric

Power Research Institute (Progress Energy 2006b), Progress Energy calculated electric field
 strength and induced current that is produced by its transmission lines. The results of this

computer program have been field-verified through electrostatic field measurements by several

26 utilities. Input parameters included the design features of the limiting-case scenario, the NESC

27 requirement that line sag be determined at 120°F conductor temperature, and the maximum

28 vehicle size under the lines as a tractor-trailer.

29 The analysis determined that none of the transmission lines has the capacity to induce as much

30 as 5 mA in a vehicle parked beneath the lines. The calculated induced currents ranged from 1.1

to 3.1 mA (Progress Energy 2006b), but in reality, the induced currents would be lower because

32 the calculations were performed with the conservative assumption that the line sag was

33 determined at 212°F conductor temperature, instead of at the required 120°F.

In the GEIS (NRC 1999), the NRC staff found that electrical shock is of SMALL significance for transmission lines that are operated in adherence with the NESC criteria for limiting hazards.

36

- 1 The NRC staff identified potential mitigation measures, including installing road signs at road
- 2 crossings and increased clearances. Based on a review of the available information, including
- 3 that provided in the ER (Progress Energy 2006b), the NRC staff's site audit, the scoping
- 4 process, and an evaluation of other information, the staff concludes that the potential impacts
- 5 for electric shock during the renewal term are SMALL.

6 4.2.2 Electromagnetic Fields – Chronic Effects

- 7 In the GEIS, the chronic effects of 60-Hz electromagnetic fields from power lines were not
- 8 designated as Category 1 or 2, and will not be until a scientific consensus is reached on the
- 9 health implications of these fields.
- 10 The potential for chronic effects from these fields continues to be studied and is not known at
- 11 this time. The National Institute of Environmental Health Sciences (NIEHS) directs related
- 12 research through the U.S. Department of Energy (DOE). A NIEHS report (NIEHS 1999)
- 13 contains the following conclusion:
- 14 The NIEHS concludes that ELF-EMF [extremely low frequency-electromagnetic 15 field] exposure cannot be recognized as entirely safe because of weak scientific evidence that exposure may pose a leukemia hazard. In our opinion, this finding 16 17 is insufficient to warrant aggressive regulatory concern. However, because 18 virtually everyone in the United States uses electricity and therefore is routinely 19 exposed to ELF-EMF, passive regulatory action is warranted such as a continued emphasis on educating both the public and the regulated community on means 20 21 aimed at reducing exposures. The NIEHS does not believe that other cancers or 22 non-cancer health outcomes provide sufficient evidence of a risk to currently 23 warrant concern.
- This statement is not sufficient to cause the NRC staff to change its position with respect to the chronic effects of electromagnetic fields. Footnote 4 to Table B-1 states:
- 26 If in the future, the Commission finds that, contrary to current indications, a
- 27 consensus has been reached by appropriate Federal health agencies that there
- are adverse health effects from electromagnetic fields, the Commission will
- 29 require applicants to submit plant-specific reviews of those health effects as part
- 30 of their license renewal applications. Until such time, applicants for license
- 31 renewal are not required to submit information on this issue.
- The staff considers the GEIS finding of "Uncertain" still appropriate and will continue to followdevelopments on this issue.

1 4.3 <u>Radiological Impacts of Normal Operations</u>

2 Category 1 issues in 10 CFR Part 51, Subpart A, Appendix B, Table B-1 that are applicable to HNP in regard to radiological impacts are listed in Table 4-4. Progress Energy stated in its ER 3 4 that it is not aware of any new and significant information associated with the license renewal of 5 HNP. The NRC staff has not identified any new and significant information during its review of the HNP ER (Progress Energy 2006b), the staff's site audit, the scoping process, or its 6 7 evaluation of other available information. Therefore, the NRC staff concludes there are no 8 impacts related to these issues beyond those discussed in the GEIS. For these issues, the 9 NRC staff concluded in the GEIS that the impacts are SMALL, and additional plant-specific 10 mitigation measures are not likely to be sufficiently beneficial to be warranted.

- 11
- 12

Table 4-4. Category 1 Issues Applicable to Radiological Impacts of Normal

 Operations During the Renewal Term

ISSUE—10 CFR Part 51, Subpart A, Appendix B, Table B-1	GEIS Section	
HUMAN HEALTH		
Radiation exposures to public (license renewal term)	4.6.2	
Occupational radiation exposures (license renewal term)	4.6.3	

A brief description of the staff's review and the GEIS conclusions, as codified in Table B-1, for

- 14 each of these issues follows:
- Radiation exposures to public (license renewal term). Based on information in the GEIS, the
 Commission found that
- 17 Radiation doses to the public will continue at current levels associated with18 normal operations.
- 19 The NRC staff has not identified any new and significant information during its review of the
- 20 HNP ER, the staff's site audit, the scoping process, or its evaluation of other available
- 21 information. Therefore, the NRC staff concludes there are no impacts of radiation
- 22 exposures to the public during the renewal term beyond those discussed in the GEIS.
- <u>Occupational radiation exposures (license renewal term)</u>. Based on information in the GEIS, the Commission found that
- Projected maximum occupational doses during the license renewal term are
 within the range of doses experienced during normal operations and normal
 maintenance outages, and would be well below regulatory limits.

- 1 The NRC staff has not identified any new and significant information during its review of the
- 2 HNP ER, the staff's site audit, the scoping process, or its evaluation of other available
- 3 information. Therefore, the NRC staff concludes there are no impacts of occupational
- 4 radiation exposures during the renewal term beyond those discussed in the GEIS.
- 5 There are no Category 2 issues related to radiological impacts of routine operations.

6 4.4 <u>Socioeconomic Impacts of Plant Operations During the License Renewal</u> 7 <u>Term</u>

8 Category 1 issues in 10 CFR Part 51, Subpart A, Appendix B, Table B–1 that are applicable to

9 socioeconomic impacts during the renewal term are listed in Table 4–5. As stated in the GEIS,

- 10 the impacts associated with these Category 1 issues were determined to be SMALL, and plant-
- 11 specific mitigation measures would not be sufficiently beneficial to be warranted.
- 12 The NRC staff reviewed and evaluated the HNP ER (Progress Energy 2006b), scoping
- 13 comments, other available information, and visited the HNP site in search of new and significant
- 14 information that would change the conclusions presented in the GEIS. No new and significant
- 15 information was identified during this review. Therefore, it is expected that there would be no
- 16 impacts related to these Category 1 issues during the renewal term beyond those discussed in
- 17 the GEIS.
- 18 **Table 4–5**. Category 1 Issues Applicable to Socioeconomics During the Renewal Term

ISSUE—10 CFR Part 51, Subpart A, Appendix B, Table B-1	GEIS Section		
Socioeconomics			
Public services: public safety, social services, and tourism and recreation	4.7.3; 4.7.3.3; 4.7.3.4; 4.7.3.6		
Public services: education (license renewal term)	4.7.3.1		
Aesthetic impacts (license renewal term)	4.7.6		
Aesthetic impacts of transmission lines (license renewal term)	4.5.8		

- 19 A brief description of the NRC staff's review and the GEIS conclusions, as codified in Table B-1,
- 20 for each of these issues follows:

<u>Public services: public safety, social services, and tourism and recreation</u>. Based on
 information in the GEIS, the Commission found that

Impacts to public safety, social services, and tourism and recreation are expected to be of small significance at all sites.

The NRC staff has not identified any new and significant information during its review of the
HNP ER, the staff's site audit, the scoping process, or its evaluation of other available
information. Therefore, the NRC staff concludes there are no impacts on public safety,
social services, and tourism and recreation during the renewal term beyond those discussed
in the GEIS.

Public services: education (license renewal term). Based on information in the GEIS, the
 Commission found that

Only impacts of small significance are expected.

10 The NRC staff has not identified any new and significant information during its review of the

HNP ER, the staff's site audit, the scoping process, or its evaluation of other available
 information. Therefore, the NRC staff concludes there are no impacts on education during
 the renewal term beyond those discussed in the GEIS.

<u>Aesthetic impacts (license renewal term)</u>. Based on information in the GEIS, the
 Commission found that

No significant impacts are expected during the license renewal term.

- The NRC staff has not identified any new and significant information during its review of the
 HNP ER, the staff's site audit, the scoping process, or its evaluation of other available
 information. Therefore, the NRC staff concludes there are no aesthetic impacts during the
 renewal term beyond those discussed in the GEIS.
- Aesthetic impacts of transmission lines (license renewal term). Based on information in the GEIS, the Commission found that

No significant impacts are expected during the license renewal term.

- 22 The NRC staff has not identified any new and significant information during its review of the
- 23 HNP ER, the staff's site audit, the scoping process, or its evaluation of other available
- 24 information. Therefore, the NRC staff concludes there are no aesthetic impacts of
- transmission lines during the renewal term beyond those discussed in the GEIS.

3

4

- 1 Table 4-6 lists the Category 2 socioeconomic issues, which require plant-specific analysis, and 2
- environmental justice, which was not addressed in the GEIS.

Historic and archaeological resources

Environmental justice

	0		
ISSUE—10 CFR Part 51, Subpart A, Appendix B, Table B-1	GEIS Section	10 CFR 51.53(c)(3)(ii) Subparagraph	SEIS Section
Soc	CIOECONOMICS		
Housing impacts	4.7.1	I	4.4.1
Public services: public utilities	4.7.3.5	I	4.4.2
Offsite land use (license renewal term)	4.7.4	I	4.4.3
Public services: transportation	4.7.3.2	J	4.4.4

Table 4–6. Category 2 Issues Applicable to Socioeconomics and Environmental Justice During the Renewal Term

(a) Guidance related to environmental justice was not in place at the time the GEIS and the associated revision to 10 CFR Part 51 were prepared. Therefore, environmental justice must be addressed in plant-specific reviews.

4.7.7

Not addressed^(a)

Κ

Not addressed^(a)

4.4.5

4.4.6

5 4.4.1 Housing Impacts

6 Appendix C of the GEIS presents a population characterization method based on two factors,

7 sparseness and proximity (GEIS, Section C.1.4). Sparseness measures population density

8 within 32 km (20 mi) of the site, and proximity measures population density and city size within

9 80 km (50 mi). Each factor has categories of density and size (GEIS, Table C.1). A matrix is

10 used to rank the population category as low, medium, or high (GEIS, Figure C.1).

11 According to the 2000 census, approximately 438,969 people lived within 32 km (20 mi) of HNP,

which equates to a population density of 349 persons per square mile (Progress Energy 2006b). 12

This density translates to the least sparse Category 4 (greater than or equal to 120 persons per 13

14 square mile within 20 miles). Approximately 2,035,797 people live within 80 km (50 mi) of HNP

15 (Progress Energy 2006b). This equates to a population density of 259 persons per square mile.

- Applying the GEIS proximity measures, HNP is classified as proximity Category 4 (greater than 16
- 17 or equal to 190 persons per square mile within 50 miles). Therefore, according to the sparseness and proximity matrix presented in the GEIS, the HNP ranks of sparseness 18
- Category 4 and proximity Category 4 result in the conclusion that HNP is located in a high 19
- 20 population area.

1 Table B-1 of 10 CFR Part 51, Subpart A, Appendix B, states that impacts on housing availability

- 2 are expected to be of small significance in medium or high-density population areas where
- 3 growth-control measures are not in effect. Since HNP is located in a high population area and
- 4 Wake and Lee counties are not subject to growth-control measures that would limit housing
- development, any HNP employment-related impact on housing availability would likely be small.
 Since CP&L has indicated that there would be no major plant refurbishment and no non-outage
- Since CP&L has indicated that there would be no major plant refurbishment and no non-outage
 employees would be added to support HNP operations during the license renewal term,
- 8 employment levels at HNP would remain relatively constant with no additional demand for
- 9 housing during the license renewal term. In addition, the number of available housing units has
- 10 kept pace with or exceeded the low growth in the area population. Based on this information,
- 11 there would be no impact on housing during the license renewal term and mitigation measures
- 12 need not be considered.

13 **4.4.2 Public Services: Public Utility Impacts**

- 14 Impacts on public utility services are considered SMALL if there is little or no change in the
- ability of the system to respond to demand and thus there is no need to add capital facilities.
- 16 Impacts are considered MODERATE if service capabilities are overtaxed during periods of peak
- 17 demand. Impacts are considered LARGE if services (e.g., water, sewer) are substantially
- 18 degraded and additional capacity is needed to meet ongoing demand. The GEIS indicated that,
- 19 in the absence of new and significant information to the contrary, the only impacts on public
- 20 utilities that could be significant are impacts on public water supplies.
- Analysis of impacts on the public water and sewer systems considered both plant demand and
 plant-related population growth. Section 2.2.2 of this draft SEIS describes the HNP permitted
 withdrawal rate and actual use of water.
- 24 As discussed in Section 2.2.8.2, HNP does not use water provided by any outside public water 25 source. HNP is registered with the State of North Carolina as a user of water from Harris 26 Reservoir for process, service, and domestic use, and provides onsite treatment for sanitary and 27 process water and discharges effluent to Harris Reservoir under National Pollutant Discharge 28 Elimination System (NPDES) permit requirements. CP&L has identified no operational changes 29 during the HNP license renewal term that would alter the plant water use source. Water usage 30 by HNP has not stressed system capacity and is not currently an issue. CP&L also has no plans to increase HNP staffing due to refurbishment or plant aging management activities, and 31 32 has identified no operational changes during the license renewal term that would increase plant 33 water use.
- HNP operations during the license renewal term would not increase plant-related population
 demand for public water and sewer services. Since CP&L has indicated that there would be no
 major plant refurbishment, overall employment levels at HNP would remain relatively constant
 during this period with no additional demand for public services. In addition, both public and
 private water systems in the region would be adequate to provide the capacity and to meet the

- 1 demand of residential and industrial customers in the area. Because HNP has no groundwater
- 2 production wells and obtains no drinking water from public water suppliers, it has no effect on
- 3 local or regional public drinking water supply capacities. Similarly, HNP treats its own sanitary
- 4 and process wastes and has no effect on the capacities or availability of local or regional
- 5 sewage treatment facilities. Therefore, there would be no impact to public water and sewer
- 6 services during the license renewal term, and mitigation measures need not be considered.

7 4.4.3 Offsite Land Use – License Renewal Period

- 8 Offsite land use during the license renewal term is a Category 2 issue (10 CFR 51, Subpart A,
- 9 Appendix B, Table B-1). Table B-1 of 10 CFR 51 Subpart A, Appendix B notes that "significant
- 10 changes in land use may be associated with population and tax revenue changes resulting from
- 11 license renewal."
- 12 Section 4.7.4 of the GEIS defines the magnitude of land-use changes as a result of plant
- 13 operation during the license renewal term as follows:
- 14 SMALL Little new development and minimal changes to an area's land-use pattern.
- 15 MODERATE Considerable new development and some changes to the land-use pattern.
- 16 LARGE Large-scale new development and major changes in the land-use pattern.

17 Tax revenue can affect land use because it enables local jurisdictions to provide the public 18 services (e.g., transportation and utilities) necessary to support development. Section 4.7.4.1 of 19 the GEIS states that the assessment of tax-driven land-use impacts during the license renewal 20 term should consider (1) the size of the plant's payments relative to the community's total 21 revenues, (2) the nature of the community's existing land-use pattern, and (3) the extent to 22 which the community already has public services in place to support and guide development. If 23 the plant's tax payments are projected to be small relative to the community's total revenue, tax-24 driven land-use changes during the plant's license renewal term would be SMALL, especially 25 where the community has pre-established patterns of development and has provided adequate 26 public services to support and guide development. Section 4.7.2.1 of the GEIS states that if tax 27 payments by the plant owner are less than 10 percent of the taxing jurisdiction's revenue, the 28 significance level would be SMALL. If the plant's tax payments are projected to be medium to 29 large relative to the community's total revenue, new tax-driven land-use changes would be 30 MODERATE. If the plant's tax payments are projected to be a dominant source of the 31 community's total revenue, new tax-driven land-use changes would be LARGE. This would be 32 especially true where the community has no pre-established pattern of development or has not

33 provided adequate public services to support and guide development.

1 4.4.3.1 Population-Related Impacts

- 2 Since CP&L has no plans to add non-outage employees during the license renewal period,
- 3 there would be no noticeable change in land use conditions in the vicinity of the HNP site.
- 4 Therefore, there would be no land use impacts during the license renewal term and mitigation
- 5 measures need not be considered.

6 4.4.3.2 Tax-Revenue-Related Impacts

- CP&L and North Carolina Eastern Municipal Power Agency (NCEMPA) pay annual real estate
 taxes to both Wake and Chatham counties. From 2001 through 2005, CP&L and NCEMPA
 annually paid between \$7.1 and \$8.4 million and \$1.8 and \$2.1 million, respectively, in property
 taxes to Wake County. This represented between 1.9 and 2.6 percent and less than 1 percent,
 respectively, of the county's annual total real and personal property tax revenues. Real and
 personal property tax revenues go into the county's General Fund. The amount paid to
 Chatham County during this time period by CP&L ranged between \$50,000 and \$60,000
- 14 annually, and NCEMPA paid between \$40,000 and \$50,000 annually.
- 15 At present, the State of North Carolina has taken no action on deregulation, which could, if
- 16 enacted, affect tax payments to both Wake and Chatham counties. However, any changes to
- 17 HNP property tax rates due to deregulation would be independent of license renewal.
- 18 Discontinuing the current level of tax revenues would have a significant negative economic
- 19 impact on the county.
- 20 CP&L has indicated that there would be no major plant refurbishment or license renewal-related
- 21 construction activities necessary to support the continued operation of the HNP beyond the end
- of the existing operating license term during the license renewal period. Accordingly, there
- 23 would be no increase in the assessed value of HNP and annual property taxes to Wake and
- 24 Chatham counties would remain relatively constant throughout the license renewal period.
- 25 Based on this information, there would be no tax revenue-related land-use impacts during the
- 26 license-renewal term and mitigation measures need not be considered.

27 4.4.4 Public Services: Transportation Impacts During Operations

- 28 Table B-1, 10 CFR Part 51 states:
- 29 Transportation impacts (level of service) of highway traffic generated... during the
- 30 term of the renewed license are generally expected to be of small significance.
- 31 However, the increase in traffic associated with additional workers and the local
- road and traffic control conditions may lead to impacts of moderate or large
 significance at some sites.

- 1 All applicants are required by 10 CFR 51.53(c)(3)(ii)(J) to assess the impacts of highway traffic
- 2 generated by the proposed project on the level of service of local highways during the term of
- 3 the renewed license.
- 4 Since CP&L has no plans to add non-outage employees during the license renewal period,
- 5 there would be no noticeable change in traffic volume and levels of service on roadways in the
- 6 vicinity of the HNP site. Therefore, there would be no transportation impacts during the license
- 7 renewal term and mitigation measures need not be considered.

8 4.4.5 Historic and Archaeological Resources

9 The National Historic Preservation Act (NHPA) requires Federal agencies to take into account 10 the potential effects of their undertakings on historic properties. The historic preservation review 11 process mandated by Section 106 of the NHPA is outlined in regulations issued by the Advisory 12 Council on Historic Preservation in 36 CFR Part 800. Renewal of an operating license for a nuclear power plant is an undertaking that could possibly affect either known or potential historic 13 14 properties that may be located at the plant. Therefore, in accordance with the provisions of the 15 NHPA, the NRC is required to make a reasonable effort to identify historic properties in the 16 areas of potential effects. If no historic properties are present or affected, the NRC is required 17 to notify the State Historic Preservation Office before proceeding. If it is determined that historic 18 properties are present, the NRC is required to assess and resolve possible adverse effects of 19 the undertaking.

20 Archaeological sites, both historic and prehistoric in age, are recorded on lands associated with

- 21 the HNP. In the 1970s, archaeologists conducted a survey of logging roads, farm trails, and
- 22 other eroded locations in the area of the present day reservoir for the HNP (Ward 1978). That
- 23 investigation documented 36 prehistoric and 1 historic site. The report concluded that the
- prehistoric sites were small and badly disturbed by plowing and erosion, and therefore, not
- significant. The one historic site was a twentieth century mill complex that was virtually
 destroyed. Physical traces of the mill site remain, and the report concluded that the site was not
- 27 significant. By letters dated March 1978 and December 1979, the North Carolina Department of
- 28 Cultural Resources concurred with the recommendations of the survey (NCDCR 1978, 1979).
- 29 The files of the North Carolina Office of State Archaeology (NCOSA) document that in the
- 30 1980s, as the reservoir was filling, avocational archaeologists recorded 13 additional sites
- around the reservoir. More recently, archaeologists completed a survey of approximately 70 ha
- 32 (180 ac) of land where CP&L plans new construction that NRC will consider separately from the
- application to renew the HNP license (Patch 2006). The majority of the 70 ha (180 ac) survey
- area was disturbed by construction of the HNP in the 1970s; nevertheless investigators found
- two archaeological sites and three isolated finds. It was recommended that the sites did not
 meet the criteria for nomination to the National Register for Historic Places (Patch 2006).

- 1 CP&L initiated communication with the North Carolina State Historic Preservation Office
- 2 (SHPO) about the re-licensing in a letter dated November 2005 (HNP 2005). The letter
- 3 requested comments on the proposed relicensing and stated CP&L's conclusion that operation
- 4 of HNP over the license renewal term would have no effect on any historic or archaeological
- 5 properties. CP&L's letter described the HNP site itself and seven transmission corridors as
- 6 within the purview of the undertaking. A response by the SHPO in January 2006 stated, "We
- 7 have conducted a review of the project and are aware of no historic resource that would be
- 8 affected by the project...we have no comment on the project as proposed" (NCDCR 2006).
- 9 In accordance with 36 CFR 800.8(c), the NRC contacted the North Carolina SHPO (NRC
- 10 2007c), the Advisory Council on Historic Preservation (NRC 2007d), and the appropriate
- 11 Federally recognized Native American Tribes with current and historic ties to the region. These
- 12 letters are presented in Appendix E.
- 13 The conditions at HNP require plans to protect archaeological sites from inadvertent disturbance
- 14 or destruction. To avoid such adverse impacts, environmental review procedures have been
- 15 put in place at HNP regarding undertakings that involve land disturbing construction or
- 16 operational activities in undisturbed areas. CP&L has no plans to construct new facilities at
- 17 HNP during the renewal term related to support license renewal (Progress Energy 2006b).
- 18 However, because there is a strong potential for cultural resources to be present at the site, the
- applicant should take care during normal operations and maintenance activities to ensure
- 20 consideration of cultural resources.
- 21 Based on the NRC staff's review of NCOSA files, archaeological reviews, surveys,
- assessments, and other information, the NRC staff concludes that the potential impacts of
- 23 license renewal on historic and archaeological resources at HNP would be SMALL. This
- 24 conclusion is based upon (1) no new ground disturbance or refurbishment activities would occur
- 25 during the renewal period, and (2) the applicant understands that archaeological, historical, and
- 26 other cultural resources could be present at the HNP site. Mitigation measures in the form of
- 27 administrative controls are in place to ensure that, if cultural resources are found at HNP, they
- 28 will be protected. The NRC staff determines that the impact of license renewal on cultural
- resources is SMALL. Current measures to mitigate potential impacts of plant operation on
- 30 cultural resources are found to be adequate.

31 4.4.6 Environmental Justice

- 32 Under Executive Order 12898 (59 FR 7629), Federal agencies are responsible for identifying
- 33 and addressing potential disproportionately high and adverse human health and environmental
- 34 impacts on minority and low-income populations. Although the Executive Order is not
- 35 mandatory for independent agencies such as the NRC, the NRC has voluntarily committed to
- 36 undertake environmental justice reviews. In 2004, the Commission issued a Policy Statement
- 37 on the Treatment of Environmental Justice Matters in NRC Regulatory and Licensing Actions

- 1 (69 FR 52040), which states "The Commission is committed to the general goals set forth in
- 2 E.O. 12898, and strives to meet those goals as part of its NEPA review process." (NRC 2004c)

The Council of Environmental Quality (CEQ) provides the following information in *Environmental* Justice: Guidance Under the National Environmental Policy Act (1997):

5 Disproportionately High and Adverse Human Health Effects. Adverse health effects are 6 measured in risks and rates that could result in latent cancer fatalities, as well as other fatal 7 or nonfatal adverse impacts on human health. Adverse health effects may include bodily 8 impairment, infirmity, illness, or death. Disproportionately high and adverse human health 9 effects occur when the risk or rate of exposure to an environmental hazard for a minority or 10 low-income population is significant (as defined by NEPA [National Environmental Policy 11 Act]) and appreciably exceeds the risk or exposure rate for the general population or for 12 another appropriate comparison group (CEQ 1997).

13 **Disproportionately High and Adverse Environmental Effects.** A disproportionately high 14 environmental impact that is significant (as defined by NEPA) refers to an impact or risk of 15 an impact on the natural or physical environment in a low-income or minority community that 16 appreciably exceeds the environmental impact on the larger community. Such effects may 17 include ecological, cultural, human health, economic, or social impacts. An adverse 18 environmental impact is an impact that is determined to be both harmful and significant (as 19 defined by NEPA). In assessing cultural and aesthetic environmental impacts, impacts that 20 uniquely affect geographically dislocated or dispersed minority or low-income populations or American Indian tribes are considered (CEQ 1997). 21

The environmental justice analysis assesses the potential for disproportionately high and adverse human health or environmental effects on minority and low-income populations that could result from the operation of HNP during the renewal term. In assessing the impacts, the following CEQ (1997) definitions of minority individuals and populations and low-income population were used:

- Minority individuals. Individuals who identify themselves as members of the following
 population groups: Hispanic or Latino, American Indian or Alaska Native, Asian, Black or
 African American, Native Hawaiian or Other Pacific Islander, or two or more races meaning
 individuals who identified themselves on a Census form as being a member of two or more
 races, for example, Hispanic and Asian.
- Minority populations. Minority populations are identified when (1) the minority population of
 an affected area exceeds 50 percent or (2) the minority population percentage of the
 affected area is meaningfully greater than the minority population percentage in the general
 population or other appropriate unit of geographic analysis.

Low-income population. Low-income populations in an affected area are identified with the
 annual statistical poverty thresholds from the Census Bureau's Current Population Reports,
 Series PB60, on Income and Poverty.

4 4.4.6.1 Minority Population in 2000

According to 2000 census data, 34 percent of the population (approximately 690,000
 individuals) residing within a 50-mi radius of HNP were minority individuals. The largest minority

7 group was Black or African American (474,000 individuals or 23 percent), followed by Hispanic

8 or Latino (131,600 individuals or about 7 percent). About 30 percent of the Wake County

9 population are minorities, with Black or African American the largest minority group (19.5

10 percent) followed by Hispanic or Latino (5.4 percent). Black or African American block groups

11 are concentrated in urban areas (Burlington, Cary, Durham, Fayetteville, and Raleigh) and the

12 Fort Bragg area 24 km (15 mi) from HNP. Members of the Lumbee and Tuscarora tribes are

13 found in Hoke and Robeson counties south of the plant (Progress Energy 2006b).

14 Census block groups with minority populations exceeding 50 percent were considered minority

15 block groups. Based on 2000 census data, Figure 4–1 shows minority block groups within a

16 50-mi radius of HNP in which more than 50 percent of the block group population is minority.

17 *4.4.6.2 Low-Income Population in 2000*

18 According to 2000 census data, approximately 216,000 individuals (approximately 10 percent)

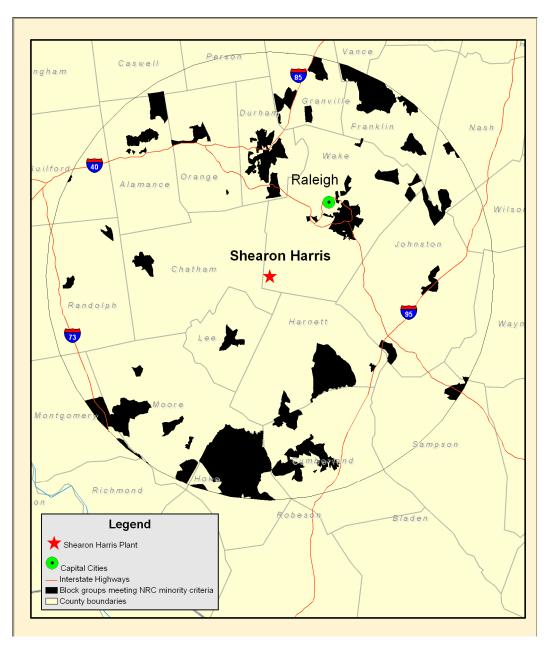
19 residing within a 50-mi radius of HNP were identified as living below the Federal poverty

20 threshold. The 1999 Federal poverty threshold was \$17,029 for a family of four. According to

21 2000 census data, the median household income for North Carolina in 1999 was \$39,184, while

22 12.3 percent of the state population was determined to be living below the 1999 Federal poverty

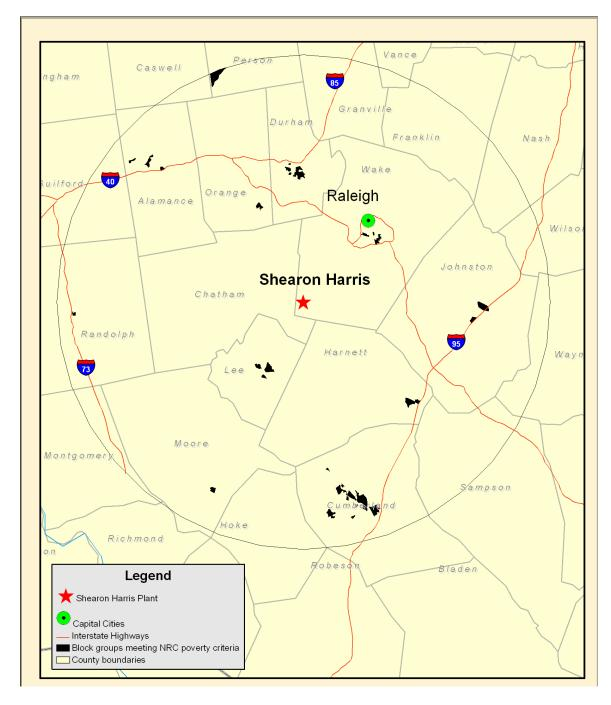
- threshold (USCB 2007).
- 24 Wake County had a higher median household income (\$54,988) and a lower percentage
- 25 (7.8 percent) of individuals living below the poverty level when compared to the state. Lee
- 26 County had the lowest median household incomes (\$38,900) and the highest percentage
- 27 (12.8 percent) of individuals living below the poverty level when compared to Coffey County and
- 28 the state (USCB 2007).
- 29 Census block groups were considered low-income block groups if the percentage of the
- 30 population living below the Federal poverty threshold exceeded the state percentage of
- 31 12.3 percent. Based on 2000 Census data, Figure 4–2 shows low-income block groups within a
- 32 50-mi radius of HNP.



1

2

Figure 4–1. Minority block groups in 2000 within an 80-km (50-mi) radius of HNP.



1

2

Figure 4–2. Low-income block groups with an 80-km (50-mi) radius of HNP.

December 2007

1 4.4.6.3 Analysis of Impacts

- 2 Consistent with the impact analysis for the public and occupational health and safety, the
- 3 affected populations are defined as minority and low-income populations who reside within a
- 4 50-mi radius of HNP. Based on the analysis of impacts for all resource areas presented in this
- 5 draft SEIS, there would be no disproportionately high and adverse impacts from the operation of
- 6 HNP during the license renewal period.
- 7 NRC also analyzed the risk of radiological exposure through the consumption patterns of
- 8 special pathway receptors, including subsistence consumption of fish, native vegetation, surface
- 9 waters, sediments, and local produce; absorption of contaminants in sediments through the
- 10 skin; and inhalation of plant materials. The special pathway receptors analysis is important to
- 11 the environmental justice analysis because consumption patterns may reflect the traditional or
- 12 cultural practices of minority and low-income populations in the area.
- 13 Subsistence Consumption of Fish and Wildlife
- 14 Section 4-4 of Executive Order 12898 (1994) directs Federal agencies, whenever practical and
- 15 appropriate, to collect and analyze information on the consumption patterns of populations who
- 16 rely principally on fish and/or wildlife for subsistence and to communicate the risks of these
- 17 consumption patterns to the public. In this draft SEIS, NRC considered whether there were any
- means for minority or low-income populations to be disproportionately affected by examining
 impacts to American Indian, Hispanic, and other traditional lifestyle special pathway receptors.
- 20 Special pathways that took into account the levels of contaminants in native vegetation, crops.
- 21 soils and sediments, surface water, fish, and game animals on or near the HNP site were
- 22 considered.
- 23 CP&L has a comprehensive Radiological Environmental Monitoring Program (REMP) at HNP to
- 24 assess the impact of site operations on the environment. Samples are collected from the aquatic
- and terrestrial pathways applicable to the site. The aquatic pathways include fish, surface waters
- and sediment. The terrestrial pathways include airborne particulates and radioiodine, milk, food
- 27 products and direct radiation.
- 28 Most of the land within an 8 km (5 mi) radius of HNP is wooded with few residences and limited
- agricultural activity. The land in this area is primarily used for timber production. The land within a
- 30 16 km (10 mi) radius is mostly rural with significant populations centers located in the towns of Apex,
- 31 Holly Springs, and Fuquay-Varina. These communities are currently experiencing significant
- 32 growth. Much of the land within an 80 km (50 mi) radius is also used for agricultural crop and 33 livestock production. Agricultural production in this region primarily consists of corn, soybeans,
- tobacco, cattle, hogs, poultry, and dairy (Progress Energy 2006b).
- 35 During 2005, analyses were performed on 1148 collected samples of environmental media as part
- 36 of the required REMP and showed no significant or measurable radiological impact from HNP
- 37 operations. Cesium-137, cobalt-58, and colbalt-60 activity was detected in samples obtained from

- 1 bottom sediment and cobalt-60 activity was detected in one of three samples obtained from aquatic
- 2 vegetation at Harris Reservoir. Activity due to plant operation was not evident in any shoreline
- 3 sediment samples taken during 2005 and no unusual trends were noted. Tritium attributable to
- 4 HNP operation was also detected in surface water samples collected from Harris Reservoir during
- 5 2005. Tritium was the only activity detected in surface water samples, except for one control
- 6 sample taken upstream of the plant, and no unusual trends were noted. In the 2005 REMP, fish
- samples taken from Harris Reservoir were assumed to have the same amount of tritium activity as
 reservoir surface water (5940 pCi/liter annual average). Based on this assumption, an adult
- 9 consuming 21 kg (46 lb) of fish could receive a total body and organ dose equivalent of
- 10 0.00013 mSv (0.013 mrem). No other radionuclides were detected in fish during the year. With the
- 11 exception of the average tritium concentration in Harris Reservoir being higher than the 2004 annual
- 12 average, the results for all samples in 2005 were consistent with the previous five-year historical
- 13 results and exhibited no adverse trends (Progress Energy 2006b).
- 14 The results of the 2005 REMP demonstrate that the routine operation at the HNP site had no
- 15 significant or measurable radiological impact on the environment. No elevated radiation levels
- 16 were detected in the offsite environment as a result of plant operations and the storage of
- 17 radioactive waste. The continued operation of the HNP has not contributed measurable
- 18 radiation, with the exception of Harris Reservoir bottom sediment and aquatic vegetation, in the
- 19 environmental monitoring program (Progress Energy 2006b). REMP continues to demonstrate
- 20 that the dose to a member of the public from the operation of HNP remains significantly below
- the federally required dose limits specified in 10 CFR Part 20, 40 CFR Part 190, and 10 CFR Part 72.
- 23 Based on recent monitoring results, concentrations of contaminants in native vegetation, crops,
- soils and sediments, surface water, fish, and game animals in areas surrounding HNP have
- been quite low (at or near the threshold of detection) and seldom above background levels.
- 26 Consequently, no disproportionately high and adverse human health impacts would be
- expected in special pathway receptor populations in the region as a result of subsistence
- consumption of fish and wildlife and mitigation measures need not be considered.

29 4.5 Groundwater Use and Quality

30 No Category 1 or Category 2 issues in 10 CFR Part 51, Subpart A, Appendix B, Table B-1, are 31 potentially applicable to HNP groundwater use and guality during the renewal term. The NRC 32 staff has not identified any new and significant information during its independent review of the HNP ER (Progress Energy 2006b), the staff's site audit, the scoping process, or its evaluation of 33 34 other available information. HNP does not use groundwater for any purpose, and there is no 35 evidence operation of the plant is contaminating groundwater in the area. While the plans have 36 not been finalized, HNP is developing a voluntary groundwater monitoring program and plans to 37 install more monitoring wells in the power block area too monitor for radionuclides and other 38 parameters. However, there are no known local users of groundwater within the influence of

December 2007

- 1 HNP because the local geology inhibits the development of functioning wells. Even the
- 2 presence of contaminants in the HNP property would have no effect on local water supplies.
- 3 Because continued operation of HNP would have no impacts on groundwater use and quality,
- 4 mitigation measures need not be considered. Therefore, the NRC staff concludes that there are
- 5 no impacts related to these issues beyond those discussed in the GEIS.

6 4.6 Threatened or Endangered Species

7 Threatened or endangered species are listed as a Category 2 issue in 10 CFR Part 51,

- 8 Subpart A, Appendix B, Table B-1. This issue is listed in Table 4-7.
- 9 10

Table 4-7. Category 2 Issue Applicable to Threatenedor Endangered Species During the Renewal Term

ISSUE—10 CFR Part 51, Subpart A, Appendix B, Table B-1	GEIS Section	10 CFR 51.53(c)(3)(ii) Subparagraph	SEIS Section
THREATENED OR END	ANGERED SPECIES	S (FOR ALL PLANTS)	
Threatened or endangered species	4 1	E	4.6

11 This issue requires consultation with appropriate agencies to determine whether threatened or

12 endangered species are present and whether they would be adversely affected by continued

13 operation of the HNP during the license renewal term. The characteristics and habitats of

14 threatened or endangered species in the vicinity of the HNP site are discussed in Sections 2.2.5

15 and 2.2.6.

16 CP&L contacted the FWS on November 16, 2005, regarding threatened and endangered

17 species at the HNP site and its transmission lines ROWs (Progress Energy 2006b). In its

18 response to CP&L, on February 16, 2006, the United States Fish and Wildlife Service (FWS)

19 indicated that the proposed project would not likely adversely affect any Federally listed

20 endangered or threatened species, formally designated critical habitat or any proposed species

21 for listing under the Endangered Species Act of 1973 (Progress Energy 2006b).

22 On March 27, 2007, the NRC contacted the FWS and the North Carolina Natural Heritage

23 Program to request information on Federally and State listed threatened and endangered

species and critical habitats in the vicinity of HNP. The NRC staff also requested information

that could assist in its assessment of the environmental impacts associated with license renewal

26 (NRC 2007a, 2007b). In response, on April 26, 2007, the North Carolina Natural Heritage

27 Program indicated that, "although many rare plants and animals are know to occur in North

28 Carolina within power line ROWs apparently no such species are know to occur on the HNP

power line ROWs" (North Carolina Heritage 2007). The FWS did not provided any comments in
 response to the March 27, 2007, NRC letter.

3 On June 6, 2007, NRC staff met with North Carolina Wildlife Resources Commission (NCWRC) 4 staff to discuss potential impacts of continued operation on State-listed species. The NCWRC 5 indicated that no habitat has been identified near the HNP site or any of its transmission line 6 corridors. The NCWRC staff has not identified any significant foreseeable impacts on State 7 protected species or areas that would result from continued operation or maintenance activities 8 during the renewal term. The NRC staff contacted FWS on June 25, 2007, and concluded that 9 the proposed project would not adversely affect Federally listed species under the FWS's 10 jurisdiction (FWS 2007).

11 4.6.1 Aquatic Species

- 12 The NRC staff has reviewed information provided by the applicant, information publicly
- 13 available, and has contacted the FWS and the North Carolina Department of Environment and
- 14 Natural Resources (NCDENR). No Federally listed threatened or endangered aquatic species
- 15 or critical habitat occurs in the Harris Reservoir, in the vicinity of the HNP site, or in the streams
- 16 crossed by the transmission line ROWs. Therefore, license renewal of HNP would have no
- 17 effect on any Federally listed aquatic species, therefore mitigation measures need not be
- 18 considered.

19 4.6.2 Terrestrial Species

- 20 Two Federally listed endangered terrestrial species have been identified as occurring or
- 21 historically occurring at or near the HNP site or within the associated transmission line ROWs.
- 22 These are the endangered red-cockaded woodpecker (*Picoides borealis*) and the endangered
- 23 Michaux's sumac (*Rhus michauxii*). These species are described in greater detail in
- 24 Section 2.2.6.2.
- 25 Operation of HNP and its associated transmission lines are not expected to adversely affect any
- 26 threatened or endangered terrestrial species during the license renewal term. Therefore, the
- 27 NRC staff concludes that adverse impacts to threatened or endangered species during the
- 28 license renewal term would be SMALL.
- However, maintenance of forested areas around the HNP site likely provides habitat that could
- 30 be inhabited by a threatened or endangered species during the license renewal term. Mitigation
- 31 measures in the form of wildlife management plans, administrative procedures and best
- 32 management practices are in place to minimize the effects of plant operation on terrestrial
- 33 species. Current measures to mitigate potential impacts of plant operation on endangered
- 34 terrestrial species are found to be adequate.

14.7Evaluation of New and Potentially Significant Information on Impacts of2Operations During the Renewal Term

3 The NRC staff has not identified new and significant information on environmental issues listed 4 in 10 CFR Part 51, Subpart A, Appendix B, Table B-1, related to station operation during the 5 renewal term. The NRC staff also determined that information provided during the public 6 comment period did not identify any new issue that requires site-specific assessment. The NRC 7 staff reviewed the discussion of environmental impacts associated with operation during the 8 renewal term in the GEIS and has conducted its own independent review, including public 9 scoping meetings, to identify issues with new and significant information. Processes for 10 identification and evaluation of new information are described in Section 1.2.2.

11 4.8 Cumulative Impacts

12 The NRC staff considered potential cumulative impacts on the environment resulting from the 13 incremental impact of license renewal when added to other past, present, and reasonably 14 foreseeable future actions. For the purposes of this analysis, past actions are related to the 15 resources when HNP was licensed and constructed, present actions are related to the resources during current operations, and future actions are those that are reasonably 16 17 foreseeable through the end of station operations including the license renewal term. The 18 geographic area over which past, present, and future actions are assessed is dependent on the 19 affected resource. 20 The impacts of the proposed action, license renewal, as described in this chapter of the draft

SEIS, are combined with other past, present, and reasonably foreseeable future actions
 regardless of which agency (Federal or non-Federal) or entity is undertaking the actions. The
 combined impacts are defined as "cumulative" in 40 CFR 1508.7 and include individually minor

but collectively significant actions taking place over a period of time. It is possible that an

25 impact that may be SMALL by itself could result in a MODERATE or LARGE impact when

considered in combination with the impacts of other actions on the affected resource. Likewise,

27 if a resource is regionally declining or imperiled, even a SMALL individual impact could be

28 important if it contributes to or accelerates the overall resource decline.

29 The NRC staff has identified reasonably foreseeable actions occurring in the future that are

30 considered in this review for its cumulative impacts on the environment. Among the identified

31 actions, a significant one involves the submittal of an application to build two new nuclear units

32 at the HNP site.

- 1 A letter of intent to submit a Combined License (COL) application was sent to the NRC by
- 2 CP&L, in February 1, $2006^{(2)}$, as amended on May 31, $2007^{(3)}$. The letter states that a COL
- 3 application for the Harris site could be submitted to the NRC during the first quarter of 2008; it
- 4 further indicated that the proposal calls for two Westinghouse AP 1000 units to be built at the
- 5 site.
- 6 Submitting the COL application does not commit CP&L to build new nuclear units, and does not
- 7 constitute approval of the proposal by the NRC. If such application is submitted, it will be
- 8 evaluated on its merits and after considering and evaluating the environmental and safety
- 9 implications of the proposal, the NRC will decide whether to approve or deny a license.
- 10 Should CP&L submit the application, receive approval by the NRC, and decide to construct one
- 11 or two new nuclear power plant units at the HNP site the cumulative short-term construction
- 12 impacts of this action could range from SMALL to LARGE in the immediate vicinity of the HNP.
- 13 The cumulative long-term impacts related to the operation of the units could range from SMALL
- 14 to MODERATE.
- 15 The specific cumulative impacts of the COL action will depend on the actual design,
- 16 characteristics, and construction practices that could be proposed by the applicant. Such
- 17 details are not available at this time, but if such application is submitted to the NRC the detailed
- 18 environmental impacts of the COL action at the HNP site would be analyzed and addressed in a
- 19 separate NEPA document that would be prepared by the NRC staff.
- 20 The following sections contain a description of the cumulative impacts in the vicinity of HNP.
- 21 While the description might be limited due to the unavailability of specific information, the NRC
- 22 staff based its assessment on scientific principles and professional judgment.

23 **4.8.1 Cumulative Impacts on Aquatic Resources**

- For the purposes of this analysis, the geographic area considered for cumulative impacts on
- aquatic resources at HNP is the Harris Reservoir, the eight tributaries that feed into the reservoir
- 26 upstream of the Harris Dam (Tom Jack Creek, Thomas Creek, Little White Oak Creek, White
- 27 Oak Creek, Utley Creek, Cary Branch, Jim Branch, and Buckhorn Creek), and the section of
- 28 Buckhorn Creek downstream of the Harris Dam.
- As discussed in Section 4.1, the NRC staff found no new and significant information that would
- 30 indicate that the conclusions regarding any of the Category 1 issues related to HNP's closed-
- 31 cycle cooling system are inconsistent with the conclusions in the GEIS (NRC 1996). Because
- 32 the GEIS concludes that the impacts from Category 2 issues, such as entrainment,

² Publicly available in ADAMS under accession number ML060460250.

³ Publicly available in ADAMS under accession number ML071550412.

- 1 impingement, and heat shock are small for closed-cycle cooling systems, operation of the HNP
- 2 cooling system would not contribute significantly to the cumulative impacts for surface water
- 3 quality and aquatic resources of Harris Reservoir and its tributaries.

4 The current and future conditions of local aquatic resources water quality are influenced by the 5 cumulative effects of past actions. Section 2.2.5 discusses the major changes and 6 modifications within Harris Reservoir and its immediate drainage area that have had the 7 greatest impacts on aquatic resources. These changes include the damming of Buckhorn 8 Creek to create Harris Reservoir and fluctuations in nutrient levels due to discharges from HNP. 9 the Harris Energy & Environment Center, and Holly Spring's Utley Creek Wastewater Treatment 10 Plant (WWTP). Since the mid-1990s, nutrient levels in the Harris Reservoir have stabilized to 11 eutrophic condition. Additionally, recreational fishing pressure, as well as the introduction of 12 species by the North Carolina Wildlife Resources Commission in 1987, have likely altered the ecosystem of the Harris Reservoir. Threadfin shad (Dorosoma petenense) was introduced to 13 14 provide prey for largemouth bass (*Micropterus salmoides*), a relationship that led to a productive 15 recreational fishery. Common carp (Cyprinus carpio) was introduced to the auxiliary reservoir to control the spread of nuisance vegetation. 16

- Recreational fishing pressure is likely to continue to affect aquatic resources in the Harris
 Reservoir and associated waterways. Despite the slot limit for largemouth bass instituted by
- 19 North Carolina Wildlife Resources Commission, fishing pressure is high, and creel surveys
- 20 reveal that the reservoir is often crowded with bass fishermen (Jones et al. 2000), especially
- 21 during tournaments. Boating, waterskiing, and other related activities on the reservoir can
- 22 introduce pollutants to the water system, as can runoff from US Route 1 (from Apex to New Hill).
- 23 Water activities can also lead to increased rates of shoreline erosion.
- 24 The construction of the Harris Dam flooded the creeks that now feed into the reservoir,
- 25 changing the immediate area. However, streamflow for the downstream sections of Buckhorn
- 26 Creek did not change dramatically. CP&L is currently assessing if any bathymetric changes
- 27 have occurred due to sedimentation in the reservoir, but they currently have no plans to dredge
- 28 Harris Reservoir.
- 29 The Utley Creek WWTP discharges into Utley Creek, a tributary of White Oak Creek, which
- 30 flows into the Harris Reservoir. The town of Holly Spring plans to expand the WWTP and to
- 31 send treated effluent to the Western Wake Water Reclamation Facility when it becomes
- 32 operational. The new water reclamation facility would discharge into the Cape Fear River below
- the Buckhorn Dam (at the intersection of the Cape Fear River and Buckhorn Creek). According
- to NCDENR, this plan would improve water quality in Utley Creek and downstream waters.
- 35 (NCDENR 2007).
- 36 Several brick companies, including Triangle Brick and Cherokee Brick, which are located in the
- area of HNP, consume water from the surrounding area in their production of brick.

1 Additionally, local agriculture can have impacts on both the consumption and pollution of the 2 area's aquatic resources.

3 Hydrilla (Hydrilla verticillata) and creeping water primrose (Ludwigia grandiflora), two invasive 4 aquatic plants, have been growing in Harris Reservoir and are likely to continue to affect the 5 area. With the exception of the introduction of common carp to the auxiliary reservoir, nothing 6 has been done to check the spread of these species, in part because they provide habitat for 7 largemouth bass and other fish. CP&L discovered the presence of the invasive plant species 8 water hyacinth (Eichohornia crassipes) and water lettuce (Pistia stratiotes) and removed the two 9 species in 2002. Although these species have not been rediscovered, they, or other invasive 10 species, could establish populations in the future.

11 The largest change that is reasonably foreseeable for the area is the possible creation and 12 operation of two additional nuclear units at HNP by CP&L, as indicated in the letter of intent to 13 NRC (Progress Energy 2005b, 2007c). If the units are built, HNP would require additional water for the two new cooling towers. This would require the reservoir level to be raised an estimated 14 15 6 m (20 ft), which would approximately double the acreage of the reservoir. This could lead to 16 an increase in eutrophy in the reservoir. Additionally, HNP would withdraw makeup water from 17 the Cape Fear River, potentially affecting that resource, which currently serves as the water source for the Cape Fear Plant, also owned by CP&L. Evaporation and blowdown levels would 18 19 increase, and the increased footprint of the new units could lead to additional runoff to the 20 reservoir and streams. A decrease in distance from agricultural areas could increase 21 agricultural runoff, which could affect aquatic species. As an example of how runoff can affect 22 aquatic resources, after Hurricane Fran in September 1996, the large-scale flooding caused 23 excess runoff that carried plant nutrients and organic material into the upper Thomas Creek 24 area of Harris Reservoir, resulting in low dissolved oxygen concentrations that killed an 25 estimated 10,000 fish (CP&L 1996, 1997). If the reservoir is indeed raised by 6 m (20 ft), 26 transmission line towers located in or near the reservoir would likely be rebuilt. The associated 27 construction would affect aquatic resources. A complete review of the impacts from two new 28 units would be included in future environmental impact statements (EISs) if CP&L proceeds with 29 its application.

The NRC staff concludes that the minimal aquatic impacts of the continued HNP operations would not contribute to an overall decline in the condition of aquatic resources. However, the impacts of other current and future actions, by CP&L or other entities, could have significant impacts to the aquatic resources, and therefore, the potential cumulative impacts on the Harris Reservoir and associated waterways would be MODERATE to LARGE. Mitigative measures for the potential future actions by CP&L would be addressed in future EISs, if applicable.

36 **4.8.2 Cumulative Impacts on Terrestrial Resources**

This section addresses past, present, and future actions that could result in adverse cumulative impacts on terrestrial resources, including wildlife populations, upland habitats, wetlands,

- 1 riparian zones, invasive species, protected species, and land use. For purposes of this
- 2 analysis, the geographic area considered in the evaluation includes the HNP site, the Harris
- 3 Research Tract, the Shearon Harris Game Lands, the Harris Lake State Park, all forested land
- 4 owned by CP&L and managed for timber production, the ROWs of the seven in-scope
- 5 transmission lines identified in Section 2.1.7, the wetlands on and in the vicinity of the HNP site,
- 6 and the significant natural heritage areas of Wake County discussed in Section 2.2.6.1.
- 7 Initial construction of the HNP site converted approximately 400 ha (1000 ac) of forested land 8 owned by CP&L into cleared land used for industrial purposes, though the majority of the 2000 9 to 2500 ha (5000 to 6000 ac) was left undeveloped and is now managed to ensure forest growth 10 continues (Progress Energy 2006b). During construction, the Harris Reservoir was formed from 11 the creation of a dam on Buckhorn Creek for the purpose of creating a water supply for HNP. 12 Creation of the Harris Reservoir submerged many acres of forested land. Leveling of the land 13 surrounding Harris Reservoir created suitable land for wetland vegetation, and allowed lowland 14 forest vegetation to develop.
- 15 Construction of the seven transmission lines maintained by CP&L for HNP resulted in
- 16 subsequent changes to the wildlife and plant species present within the vicinity of HNP. Due to
- 17 the fragmentation of previously contiguous forested areas, edge effects such as changes in
- 18 light, wind, and temperature, changes in abundance and distribution of interior species, reduced
- 19 habitat ranges for certain species, and an increased susceptibility to invasive species have likely
- 20 occurred in these areas. ROW maintenance has likely had past impacts and is likely to have
- 21 present and future impacts on the terrestrial habitat, which may include bioaccumulation of
- chemicals, prevention of the natural successional stages of the surrounding vegetative
- community due to mowing and cutting, an increase in abundance of edge species, a decrease
- in abundance of interior species, and an increase in invasive species populations.
- 25 Invasive terrestrial species are not managed by CP&L on their land holdings; therefore, a
- 26 potential exists for invasive species to be introduced on or in the vicinity of the HNP site from
- 27 present and future actions. Introduction may contribute to the establishment of an invasive
- 28 species population, which could compete with native populations for resources and degrade
- 29 areas of terrestrial habitat.
- Protected species within the vicinity of HNP, which are discussed in Section 2.2.6, are expected
 to continue to inhabit the area. Management of the Harris Research Tract would ensure the
- 32 existence of the longleaf pine as well as any threatened and endangered species contained
- 33 within this area of land. Hunting is permitted on the Shearon Harris Game Lands; however, the
- 34 FWS, in conjunction with other Federal and State agencies, prohibits hunting of all protected
- 35 species and species of special concern. Population depletion does not pose a foreseeable
- 36 threat to any terrestrial species within the Shearon Harris Game Lands.

The Cape Fear Plant near Moncure, North Carolina, is located within 16 km (10 mi) of the HNP site and has two coal-fired units, four oil-fired units, and two combined-cycle generating units

4-38

1 (Progress Energy 2007b). Fossil plants release carbon dioxide, mercury, nitrous oxides, and

2 sulfur dioxide, among other air emissions. Nitrous oxides and sulfur dioxides can combine with

3 water to form acid rain, which can lead to erosion and changes in soil pH levels. Mercury can

4 deposit on soils and surface water, which may then be taken up by both terrestrial and aquatic

5 plant or animal species, and poses the risk of bioaccumulation. For these reasons, the Cape

6 Fear Plant is likely to have current and future impacts to the environment on the HNP site and

7 surrounding area.

8 Utley Creek Wastewater Treatment Plant is located on Utley Creek, a creek that flows into the 9 Harris Reservoir (NCDENR 2007). Chemical discharges from this wastewater treatment plant 10 that enter Utley Creek and then flow into Harris Reservoir may have current and future impacts 11 on the surrounding vegetation, wetlands, and wildlife. Bioaccumulation of chemicals throughout 12 the terrestrial environment also poses a threat to these habitats, as well as to riparian zones and 13 wildlife species.

14 Prior and continued development of Wake County for residential and industrial purposes may

15 affect the terrestrial habitat within in the vicinity of the HNP site. Significant increases in both

16 commercial and residential development have occurred in Wake County over the past 20 years.

17 With future development, additional runoff from roads and impervious surfaces, development

adjacent to wetlands and riparian zones, and an increase in waste releases could have future

19 impacts on the terrestrial habitat.

20 CP&L intends to apply for combined licenses for two new reactor units in 2008, which would be 21 located on previously disturbed land adjacent to the current unit (Progress Energy 2005b; 22 2007c). The operation of the new units would require CP&L to raise the level of Harris 23 Reservoir by 6 m (20 ft). The increase in the depth of the reservoir would submerge many 24 acres of terrestrial habitat, including wetlands, riparian zones, and lowland forest areas; 25 however, CP&L would likely mitigate the loss of these habitats by creating new areas of wetland 26 vegetation. Other lowland terrestrial habitat would be lost. The Harris Lake County Park may 27 need to be relocated due the rise of Harris Reservoir, and two boat ramps would need to be 28 moved. Additionally, the rise in Harris Reservoir would necessitate the relocation of a highway 29 and the raising of a road and bridge. Therefore, the increase in depth of Harris Reservoir would 30 have future effects on the terrestrial environment.

Though new transmission lines may need to be added to HNP, CP&L does not anticipate the need for additional ROWs with the addition of two new units. However, some transmission line towers in or near Harris Reservoir would need to be elevated due to the increase in depth of the reservoir. No additional impacts are likely from transmission lines than those discussed above

35 concerning ROW maintenance.

The NRC staff believes that the cumulative impacts during the term of license renewal on

37 terrestrial habitat and associated species, when added to past, present, and reasonably

- 1 foreseeable future actions, would be MODERATE to LARGE. Mitigative measures for the
- 2 potential future actions by CP&L would be addressed in future EISs, if applicable.

3 **4.8.3 Cumulative Impacts on Groundwater Use and Quality**

4 HNP does not use groundwater for any purpose. All of the water supply comes from either

- 5 Harris Reservoir or the auxiliary reservoir. In addition, there are no local wells down-gradient of
- 6 HNP that would be affected by plant operations, and no local public water supply uses
- 7 groundwater as a source. Future planned groundwater monitoring should determine if
- 8 radionuclides are present in the groundwater in the power block area. Because the general
- 9 direction of groundwater flow is toward the reservoir and water from the site does not reach any
- 10 known aquifer, no groundwater contamination, if it exists, would reach beyond the HNP
- 11 property.
- 12 The two reservoirs were created to serve as the entire water source for HNP and had a
- 13 measurable impact on local hydrologic conditions when built. Small perennial and intermittent
- 14 streams were converted to limnological conditions with the resulting increase in groundwater
- bank storage and area groundwater levels. The effect on groundwater use was negligible
- because the local aquifer is not capable of producing more than 3 to 76 liters per minute (1 to 20
- 17 gallons per minute). The increase in water levels may have improved the prospect of
- 18 developing local wells.
- 19 There are future plans to build two new power reactor units at HNP. Both of these would likely
- use closed-cycle cooling towers and would use the Harris Reservoir and auxiliary reservoir as
 water supplies. The initial planning indicates the reservoirs would be raised about 6 m (20 ft)
- 21 water supplies. The initial planning indicates the reservoirs would be raised about 6 m (20 m) 22 from current maintained elevations to provide the needed water supply. This would have an
- impact on groundwater levels near the reservoir, but the impact has not been evaluated. It is
- 24 likely local groundwater recharge would increase with enlargement of the reservoirs. Continued
- 25 use of the Harris Reservoir and auxiliary reservoir at HNP, even at higher volumes, would result
- in SMALL adverse cumulative impacts to groundwater use and quality. Mitigative measures for
- the potential future actions by CP&L would be addressed in future EISs, if applicable.

28 **4.8.4 Cumulative Impacts on Surface Water**

- 29 Because HNP uses a cooling tower and does not discharge into a small river, CP&L is not
- 30 required to monitor the thermal discharge for potential impacts to public health from thermophilic
- 31 microorganisms. However, in the future and under certain conditions, localized areas of Harris
- 32 Reservoir at the discharge could potentially increase in temperature, creating an environment
- optimal for the growth of thermophilic microorganisms such as the enteric pathogens
- 34 Salmonella spp. and Shigella spp., the bacterium Pseudomonas aeruginos, thermophilic fungi,
- 35 bacteria *Legionella* spp., and pathogenic strains of the free-living amoebae *Naegleria* spp. and
- 36 Acanthamoeba spp.

- 1 The development of the reservoirs during construction of HNP changed the local surface water
- 2 regime from small perennial and intermittent streams to limnological conditions. This was a
- 3 significant change in local hydrologic conditions, but there is no evidence the impact was
- 4 adverse. The reservoirs have value as recreational venues, wildlife habitat, and limited flood-
- 5 control structures.
- 6 Another significant change to the newly established hydrologic regime would likely be caused by
- 7 the proposed future increase in reservoir water levels by 6 m (20 ft). This change has not been
- 8 evaluated, but water quality may deteriorate at first flooding as increased sediment load and
- 9 bioacculmulation at the reservoir bottom could occur. Erosion control measures could be used
- 10 to mitigate increased turbidity and sedimentation and clear-cutting of potentially flooded
- 11 vegetation may be considered. Studies have not been initiated, but the impact to surface water
- 12 in the area from a 6 m (20 ft) increase in water levels would likely be MODERATE. Mitigative
- 13 measures for the potential future actions by CP&L would be addressed in future EISs, if
- 14 applicable.

15 **4.8.5 Cumulative Radiological Impacts**

- Operation of HNP results in the release of radioactive material into the environment, which
 results in a very small increase in radiation dose to the local population from that received from
- 18 background radiation. Continued operation of HNP for the license renewal term would result in
- 19 irreversible and irretrievable resource commitments, including the following:
- nuclear fuel, which is used in the reactor and is converted to radioactive waste;
- land required to dispose of spent nuclear fuel and low-level radioactive wastes generated as
 a result of plant operations, and sanitary wastes generated from industrial operations;
- elemental materials that become radioactive; and
- materials used for the industrial operations of the plant that cannot be recovered or recycled or that are consumed or reduced to unrecoverable forms.
- 26 Radiation protections standards for protection of the public and workers have been developed 27 by the EPA and NRC to minimize the cumulative impact of acute and long-term exposure to 28 radiation and radioactive material. These radiation standards are codified in 40 CFR Part 190 29 and 10 CFR Part 20, and contain the upper limits of allowable radiation exposure from the 30 existing two reactors at HNP, as well as the proposed two additional reactors. For the purpose 31 of this analysis, the area within a 50-mi radius of the HNP site was included. The REMP 32 conducted by CP&L in the vicinity of the HNP site measures radiation and radioactive material 33 from all sources, including HNP; therefore, the monitoring program is appropriate to measure 34 cumulative radiological impacts. There are four other nuclear power reactors in North Carolina: 35 two at the Brunswick plant and two at the McGuire plant. However, none of those plants are

- 1 within a 50-mi radius of HNP. Out-of-state nuclear power plants are located beyond 50 miles
- 2 from HNP. The annual radiological environmental monitoring operating reports for the 5-year
- 3 period from 2002 to 2006 were reviewed as part of the cumulative impacts assessment
- 4 (Progress Energy 2003a, 2004a; 2005a; 2006d; 2007a). No radiation levels in excess of
- 5 regulatory standards were reported. Additionally, in Sections 2.2.7 and 4.3, the NRC staff
- 6 presented information which supports that the radiological impacts to the public and workers
- 7 from operation of HNP during the renewal term as SMALL. The NRC and the State of North
- 8 Carolina would regulate any future activities in the vicinity of the HNP site that could contribute
- 9 to cumulative radiological impacts.
- 10 Therefore, the staff concludes that cumulative radiological impacts of continued operation of
- 11 HNP are SMALL. NRC and the State of North Carolina will continue to regulate future activities
- 12 of the HNP for radiological impacts.

13 **4.8.6 Cumulative Socioeconomic Impacts**

- 14 As discussed in Section 4.4, the continued operation of HNP during the license renewal term
- 15 would have no impact on socioeconomic conditions in the region beyond those already being
- 16 experienced. Since CP&L has indicated that there would be no major plant refurbishment,
- 17 overall expenditures and employment levels at HNP would remain relatively constant with no
- 18 additional demand for housing, public utilities, and public services. In addition, since
- 19 employment levels and the value of HNP would not change, there would be no population- and
- 20 tax revenue-related land use impacts. There would also be no disproportionately high or
- adverse health or environmental impacts on minority and low-income populations in the region.
 Based on this and other information presented in the draft SEIS, there would be no cumulative
- Based on this and other information presented in the draft SEIS, there would be no cumulative socioeconomic impacts from HNP operations during the license renewal term and mitigation
- 24 measures need not be considered.
- If CP&L decides to construct one or two new nuclear power plant units at the HNP site, the cumulative short-term construction impacts of this action would be MODERATE to LARGE in the immediate vicinity of HNP. These impacts would be caused by the short-term increased demand for rental housing and other commercial and public services by construction workers during the years of plant construction. During peak construction periods there would be a noticeable increase in the number and volume of construction vehicles on roads in the immediate vicinity of the HNP site.
- 32 The cumulative long-term operations impacts of this action during the operation of the new
- 33 power plant unit(s) would be SMALL to MODERATE. These impacts would be caused by the
- 34 increased demand for permanent housing and other commercial and public services, such as
- 35 schools, police and fire, and public water and electric services by operations workers during the
- 36 years of plant operations. During shift changes there would be a noticeable increase in the
- 37 number of commuter vehicles on roads in the immediate vicinity of the HNP site.

- 1 Because Wake County is one of the fastest growing counties in the nation, the cumulative
- 2 socioeconomic construction and operations impacts are likely to be SMALL when combined with
- 3 all of the other ongoing public and commercial development projects in the county and region.
- 4 For the reasonably foreseeable future, members of the public would continue to experience the
- 5 cumulative socioeconomic impacts from the rapid development of Wake County. If CP&L
- 6 constructs these new nuclear power plant units at the HNP site, the cumulative impacts of this
- 7 action would likely be SMALL.
- 8 The specific impact of this action will depend on the actual design, characteristics, and
- 9 construction practices that could be proposed by the applicant. Such details are not available at
- 10 this time, but if such application is submitted to NRC the detailed socioeconomic impacts of this
- 11 action at the HNP site would be analyzed and addressed in a separate NEPA document that
- 12 would be prepared by NRC.

13 **4.9** Summary of Impacts of Operations During the Renewal Term

- 14 The NRC staff has not identified any information that is both new and significant related to any
- 15 of the applicable Category 1 issues associated with the HNP operation during the renewal term.
- 16 Consequently, the NRC staff concludes that environmental impacts associated with these
- 17 issues are bounded by the impacts described in the GEIS. For each of these issues, the GEIS
- 18 concluded that the impacts would be SMALL and that additional plant-specific mitigation
- 19 measures are not likely to be sufficiently beneficial to warrant implementation.
- 20 Plant-specific environmental evaluations were conducted for eight Category 2 issues applicable
- to HNP operation during the renewal term and for environmental justice and chronic effects of
- 22 electromagnetic fields. For four issues (Housing, Public Utilities, Offsite Land Use,
- 23 Transportation), the NRC staff concludes that there are no environmental impacts during the
- 24 license renewal term. For the remaining four issues (Acute Effects-Electromagnetic Fields,
- 25 Historic and Archaeological Resources, Threatened or Endangered Species, Severe Accidents),
- the NRC staff concluded that the potential environmental impacts of renewal term operations of
 HNP would be of SMALL significance in the context of the standards set forth in the GEIS.
- 28 For the issue of environmental justice the NRC staff determined that no disproportionately high
- and adverse impacts would be expected on minority and low income populations. In addition,
- 30 the NRC staff determined that a consensus has not been reached by appropriate Federal health
- 31 agencies regarding chronic adverse effects from electromagnetic fields. Therefore, the NRC
- 32 staff did not conduct an evaluation of this issue.

Environmental Impacts of Operation

1 4.10 References

- 10 CFR Part 20. Code of Federal Regulations, Title 10, *Energy*, Part 20, "Standards for
 Protection Against Radiation."
- 4 10 CFR Part 51. *Code of Federal Regulations*, Title 10, *Energy*, Part 51, "Environmental
 5 Protection Regulations for Domestic Licensing and Related Regulatory Functions."
- 6 10 CFR Part 72. Code of Federal Regulations, Title 10, Energy, Part 72, "Licensing
- 7 Requirements for the Independent Storage of Spent Nuclear Fuel, High-Level Radioactive
- 8 Waste, and Reactor-Related Greater Than Class C Waste."
- 9 36 CFR Part 800. Code of Federal Regulations, Title 36, Parks, Forests, and Public Property,
 10 Part 800, "Protection of Historic Properties."
- 11 40 CFR Part 190. Code of Federal Regulations, Title 40, Protection of Environment, Part 190,
- 12 "Environmental Radiation Protection Requirements for Normal Operations of Activities in the
- 13 Uranium Fuel Cycle."
- 40 CFR Part 1508. *Code of Federal Regulations*, Title 40, *Protection of Environment*, Part
 1508, "Terminology and Index."
- Carolina Power & Light (CP&L). 1996. Report of fish kill in Harris Lake. October 23, 1996.
 Accessible at ML072920082 Page 15.
- 18 Carolina Power & Light (CP&L). 1997. *Shearon Harris Nuclear Power Plant Unit 1, Annual*
- 19 Environmental (Nonradiological) Operating Report, Appendix B, for January 1-December 31,
- 20 1996. Accessible at ML072920082 Page 21.
- Council on Environmental Quality (CEQ). 1997. *Environmental Justice: Guidance Under the National Environmental Policy Act.* Executive Office of the President, Washington, D.C.
- Executive Order 12898. 1994. "Federal Actions to Address Environmental Justice in Minority
 and Low-Income Populations." *Federal Register*, Vol. 59, No. 32.
- 25 HNP 2005. Letter from Dave Corlett HNP, to Jeffrey Crow, NC SHPO. Subject: Shearon Harris
- 26 Nuclear Power Plant License Renewal—Request for Information Historic and Archaeological
- 27 Resources. November 16, 2005. Appendix D, Page D-2 of Shearon Harris Nuclear Plant –
- 28 License Renewal Application, Appendix E: Applicant's Environmental Report, Operating License
- 29 *Renewal Stage.* Accessible at ML063350276.
- Institute of Electrical and Electric Engineers (IEEE). 1997. National Electrical Safety Code
 (NESC). New York.

- 1 Jones, T.W., W.J. Collart, D. Hinshaw, S. Van Horn. 2000. Harris Lake Creel Survey, 1997-
- 2 1998. North Carolina Wildlife Resources Commission Division of Inland Fisheries, Raleigh,
- 3 North Carolina. Accessible at ML072920082 Page 189.
- 4 Lumbee Tribe. 2006. "Who are the Lumbee?" Available URL:
- 5 <u>http://www.lumbeetribe.com/lumbee/index.htm</u> Accessible at ML072920082 Page 119.
- 6 National Environmental Policy Act (NEPA) of 1969. 42 USC 4321, et seq.
- 7 National Historic Preservation Act (NHPA) of 1966. 16 USC 470, et seq.
- 8 National Institute of Environmental Health Sciences (NIEHS). 1999. *NIEHS Report on Health*
- 9 Effects from Exposure to Power Line Frequency and Electrical and Magnetic Fields. Publication
- 10 No. 99-4493, Research Triangle Park, North Carolina.
- 11 North Carolina Department of Cultural Resources (NCDCR). 1978. Letter from North Carolina
- 12 State Historic Preservation Officer, L. E. Tise, to Manager Environmental Technology-Carolina
- 13 Power and Light Company, R. L. Sanders. Subject: Shearon Harris Nuclear Plant, Wake and
- 14 Chatham Counties—Inquiry. March 9, 1978.
- 15 North Carolina Department of Cultural Resources (NCDCR). 1979. Letter from North Carolina
- 16 State Historic Preservation Officer, L. E. Tise, to Manager Environmental Technology-Carolina
- 17 Power and Light Company, W. T. Hogarth. Subject: Archaeological Survey, Shearon Harris
- 18 Makeup Water System, Wake and Chatham Counties. December 27, 1979.
- 19 North Carolina Department of Cultural Resources (NCDCR). 2006. Letter from Renee Gledhill-
- 20 Early to Dave Corlett, Subject: License Renewal, Shearon Harris Nuclear Power Plant, Wake
- 21 County, ER 05-2747. January 26, 2006. Appendix D, Page D-8 of Shearon Harris Nuclear Plant

22 – License Renewal Application, Appendix E: Applicant's Environmental Report, Operating

- 23 *License Renewal Stage.* Accessible at ML063350276.
- 24 North Carolina Department of Environment and Natural Resources (NCDENR). 2007. Finding
- 25 of No Significant Impact and Environmental Assessment. Town of Holly Springs Expansion of

the Utley Creek Wastewater Treatment Plant. February 16, 2007. Accessible at ML072920082

- 27 Page 120.
- North Carolina Natural Heritage Program (NCNHP). 2007. *Heritage Database*. Available at
 URL: <u>http://www.ncnhp.org/Pages/heritagedata.html</u>. Accessible at ML072920082 Page 145.
- 30 Patch, S. 2006. An Archaeological Survey of Portions of the Shearon Harris Nuclear Plant
- 31 *Wake and Chatham Counties, North Carolina.* New South Associates Technical Report # 1372.
- 32 July 17, 2006. Accessible at ML072290481, Pages 430-468.

Environmental Impacts of Operation

- 1 Progress Energy Carolinas Inc., (Progress Energy). 2003a. Harris Nuclear Plant 2002
- Radiological Environmental Operating Report. *January 2002–December 2002.* Raleigh, North
 Carolina. Accessible at ML031200120.
- 4 Progress Energy Carolinas Inc., (Progress Energy). 2004a. 2003 Radiological Environmental
- 5 Operating Report. January 2003–December 2003. Docket Number 50-400, New Hill, North
- 6 Carolina. Accessible at ML041210098.
- 7 Progress Energy Carolinas Inc., (Progress Energy). 2005a. 2004 Radiological Environmental
- 8 *Operating Report. January 2004–December 2004.* Docket Number 50-400, New Hill, North 9 Carolina. Accessible at ML051220229.
- 10 Progress Energy Carolinas Inc., (Progress Energy). 2005b. Letter from C. Hinnant, Senior Vice
- 11 President and Chief Nuclear Officer. Subject: Letter of Intent to Submit an Application for a
- 12 COL. Accessible at ML052440369.

- 14 Progress Energy Carolinas Inc., (Progress Energy). 2006b. Shearon Harris Unit 1, *Applicant's*
- 15 Environmental Report, Operating License Renewal Stage. Raleigh, North Carolina. Accessible
- 16 at ML063350276.
- 17 Progress Energy Carolinas Inc., (Progress Energy). 2006d. 2005 Radiological Environmental
- Operating Report. January 2005-December 2005. Docket Number 50-400, New Hill, North
 Carolina. Accessible at ML061160214.
- Progress Energy Carolinas Inc., (Progress Energy). 2007a. 2006 Radiological Environmental
 Operating Report. January 2006–December 2006. Docket Number 50-400, New Hill, North
- 22 Carolina. Accessible at ML071140335.
- Progress Energy Carolinas Inc., (Progress Energy). 2007b. "Cape Fear Plant." Available URL:
 <u>http://www.progress-energy.com/environment/programs/airquality/capefear.asp</u> Accessible at
 ML072920082 Page 182.
- 26 Progress Energy Carolinas Inc., (Progress Energy). 2007c. Letter from C. Hinnant, Senior Vice
- 27 President and Chief Nuclear Officer. Subject: Progress Energy COL Projects NRC Numbers
- 28 738 and 756. Accessible at ML071550412.
- 29 U.S. Census Bureau (USCB). 2007. North Carolina Data. DP-1. Profile of General
- 30 Demographic Characteristics: 2000 for Wake and Lee Counties, North Carolina. Data Set:
- 31 Census 2000 Summary File 1 (SF-1) 100-Percent Data. Available URL:
- 32 <u>http://factfinder.census.gov</u>.

1 U.S. Nuclear Regulatory Commission (NRC). 1996. *Generic Environmental Impact Statement* 2 *for License Renewal of Nuclear Plants*. NUREG-1437, Volumes 1 and 2. Washington, D.C.

- U.S. Nuclear Regulatory Commission (NRC). 1999. *Generic Environmental Impact Statement* for License Renewal of Nuclear Plants. NUREG-1437, Volume 1, Addendum 1, Washington,
- 5 D.C.
- U.S. Nuclear Regulatory Commission (NRC). 2004c. Policy Statement on the Treatment of *Environmental Justice Matters in NRC Regulatory and Licensing Actions. Federal Register*,
 Vol. 69, pp. 52040–52048. Washington, D.C.
- 9 U.S. Nuclear Regulatory Commission (NRC). 2007a. Letter from U.S. Nuclear Regulatory
- 10 Commission to S. Hamilton, U.S. Fish and Wildlife Service Southeast Regional Office, Request 11 for List of Protected Species Within the Area Under Evaluation for the Shearon Harris Nuclear
- for List of Protected Species Within the Area Under Evaluation for the Shearon Harri
 Power Plant License Renewal Application Review. Accessible at ML070220281.
- 13 U.S. Nuclear Regulatory Commission (NRC). 2007b. Letter from U.S. Nuclear Regulatory
- 14 Commission to L. Pearsall, North Carolina Natural Heritage Program, Request for List of State
- 15 Protected Species Within the Area Under Evaluation for the Shearon Harris Nuclear Power
- 16 Plant License Renewal Application Review. Accessible at ML070220337.
- 17 U.S. Nuclear Regulatory Commission (NRC). 2007c. Letter from U.S. Nuclear Regulatory
- 18 Commission to J. Crow, North Carolina State Historic Preservation Officer, Request for
- 19 Comments Concerning the Shearon Harris Nuclear Power Plant License Renewal Application
- 20 Review. Accessible at ML063600188.
- 21 U.S. Nuclear Regulatory Commission (NRC). 2007d. Letter from U.S. Nuclear Regulatory
- 22 Commission to D. L. Kilma, Advisory Council on Historic Preservation Concerning the Shearon
- 23 Harris Nuclear Power Plant License Renewal Application Review. Accessible at ML070220273
- 24 Ward, T. 1978. Archaeological Survey and Evaluation of the Shearon Harris Nuclear Power
- *Plant Cooling Lake Reservoir.* Research Laboratories of Anthropology, the University of North
 Carolina at Chapel Hill. January 1978.

1 5.0 ENVIRONMENTAL IMPACTS OF POSTULATED ACCIDENTS

Environmental issues associated with postulated accidents are discussed in the Generic
Environmental Impact Statement for License Renewal of Nuclear Plants (GEIS), NUREG-1437,
Volumes 1 and 2 (NRC 1996, 1999).(1) The GEIS includes a determination of whether the
analysis of the environmental issue could be applied to all plants and whether additional
mitigation measures would be warranted. Issues are then assigned a Category 1 or a
Category 2 designation. As set forth in the GEIS, Category 1 issues are those that meet all of
the following criteria:

- 9 (1) The environmental impacts associated with the issue have been determined to apply
 10 either to all plants or, for some issues, to plants having a specific type of cooling system
 11 or other specified plant or site characteristics.
- (2) A single significance level (i.e., SMALL, MODERATE, or LARGE) has been assigned to
 the impacts (except for collective off-site radiological impacts from the fuel cycle and
 from high-level waste [HLW] and spent fuel disposal).
- (3) Mitigation of adverse impacts associated with the issue has been considered in the
 analysis, and it has been determined that additional plant-specific mitigation measures
 are likely not to be sufficiently beneficial to warrant implementation.
- For issues that meet the three Category 1 criteria, no additional plant-specific analysis is
 required unless new and significant information is identified.
- 20 Category 2 issues are those that do not meet one or more of the criteria for Category 1, and
- 21 therefore, additional plant-specific review of these issues is required.
- This chapter describes the environmental impacts from postulated accidents that might occurduring the license renewal term.

24 5.1 Postulated Plant Accidents

- Two classes of accidents are evaluated in the GEIS. These are design-basis accidents (DBAs)
 and severe accidents, as discussed below.
- 27

(1)The GEIS was originally issued in 1996. Addendum 1 to the GEIS was issued in 1999. Hereafter, all references to the "GEIS" include the GEIS and Addendum 1.

December 2007

Postulated Accidents

1 5.1.1 Design-Basis Accidents

2 In order to receive U.S. Nuclear Regulatory Commission (NRC) approval to operate a nuclear 3 power facility, an applicant for an initial operating license (OL) must submit a Safety Analysis 4 Report (SAR) as part of its application. The SAR presents the design criteria and design 5 information for the proposed reactor and comprehensive data on the proposed site. The SAR 6 also discusses various hypothetical accident situations and the safety features that are provided 7 to prevent and mitigate accidents. The NRC staff reviews the application to determine whether 8 the plant design meets the Commission's regulations and requirements and includes, in part, 9 the nuclear plant design and its anticipated response to an accident.

10 Design-basis accidents (DBAs) are those accidents that both the licensee and the NRC staff 11 evaluate to ensure that the plant can withstand normal and abnormal transients, and a broad

- 12 spectrum of postulated accidents, without undue hazard to the health and safety of the public.
- A number of these postulated accidents, without undue nazard to the realith and safety of the public 13 A number of these postulated accidents are not expected to occur during the life of the plant,
- 14 but are evaluated to establish the design basis for the preventive and mitigative safety systems
- 15 of the facility. The acceptance criteria for DBAs are described in Title 10, Part 50 and Part 100,
- 16 of the Code of Federal Regulations (10 CFR Part 50 and 10 CFR Part 100).

17 The environmental impacts of DBAs are evaluated during the initial licensing process, and the

- 18 ability of the plant to withstand these accidents is demonstrated to be acceptable before
- 19 issuance of the OL. The results of these evaluations are found in license documentation such
- 20 as the applicant's Final Safety Analysis Report (FSAR), the NRC staff's Safety Evaluation
- 21 Report (SER), the Final Environmental Statement (FES), and Section 5.1 of this Supplemental 22 Environmental Impact Statement (SEIS). A licensee is required to maintain the acceptable
- Environmental Impact Statement (SEIS). A licensee is required to maintain the acceptable
 design and performance criteria throughout the life of the plant, including any extended-life
- 24 operation. The consequences for these events are evaluated for the hypothetical maximally
- 25 exposed individual; as such, changes in the plant environment will not affect these evaluations.
- 26 Because of the requirements that continuous acceptability of the consequences and aging
- 27 management programs be in effect for license renewal, the environmental impacts as calculated
- for DBAs should not differ significantly from initial licensing assessments over the life of the
- 29 plant, including the license renewal period. Accordingly, the design of the plant relative to DBAs
- during the extended period is considered to remain acceptable, and the environmental impacts
- 31 of those accidents were not examined further in the GEIS.
- 32 The Commission has determined that the environmental impacts of DBAs are of SMALL
- 33 significance for all plants because the plants were designed to successfully withstand these
- 34 accidents. Therefore, for the purposes of license renewal, DBAs are designated as a
- 35 Category 1 issue in 10 CFR Part 51, Subpart A, Appendix B, Table B-1. The early resolution of
- the DBAs makes them a part of the current licensing basis of the plant; the current licensing
- basis of the plant is to be maintained by the licensee under its current license and, therefore,
- 38 under the provisions of 10 CFR 54.30, is not subject to review under license renewal. This
- issue, applicable to Shearon Harris Nuclear Power Plant, Unit 1 (HNP), is listed in Table 5-1.

ISSUE—10 CFR Part 51, Subpart A, Appendix B, Table B-1	GEIS SECTION	
POSTULATED ACCI	DENTS	
Design basis accidents	5.3.2; 5.5.1	

1 **Table 5-1.** Category 1 Issues Applicable to Postulated Accidents During the Renewal Term

2 Based on information in the GEIS, the Commission found that

The NRC staff has concluded that the environmental impacts of design-basis
accidents are of small significance for all plants.

5 Carolina Power & Light Company, doing business as Progress Energy Carolinas, Inc. (CP&L), 6 stated in its Environmental Report (ER) (Progress Energy 2006) that it is not aware of any new 7 and significant information associated with the renewal of the HNP OL. The NRC staff has not 8 identified any new and significant information during its independent review of the CP&L ER, the 9 site visit, the scoping process, or the evaluation of other available information. Therefore, the 10 NRC staff concludes that there are no impacts related to DBAs beyond those discussed in the 11 GEIS.

12 5.1.2 Severe Accidents

Severe nuclear accidents are those that are more severe than DBAs because they could result in substantial damage to the reactor core, regardless of offsite consequences. In the GEIS, the NRC staff assessed the impacts of severe accidents using the results of existing analyses and site-specific information to conservatively predict the environmental impacts of severe accidents

17 for each plant during the renewal period.

18 Severe accidents initiated by external phenomena, such as tornadoes, floods, earthquakes, 19 fires, and sabotage, traditionally have not been discussed in guantitative terms in FESs and 20 were not specifically considered for the HNP site in the GEIS (NRC 1996). However, in the 21 GEIS, the NRC staff did evaluate existing impact assessments performed by the NRC and by 22 the industry at 44 nuclear plants in the United States and concluded that the risk from beyond-23 design-basis earthquakes at existing nuclear power plants is SMALL. Additionally, compliance 24 with the NRC regulatory requirements under 10 CFR Part 73 provide reasonable assurance that 25 the risk from sabotage is SMALL. Even if such events were to occur, the Commission would expect that resultant core damage and radiological releases would be no worse than those 26 27 expected from internally initiated events. Based on the above, the Commission concludes that 28 the risk from sabotage and beyond design-basis earthquakes at existing nuclear power plants is 29 small and additionally, that the risks from other external events, are adequately addressed by a 30 generic consideration of internally initiated severe accidents.

Postulated Accidents

- 1 Based on information in the GEIS, the Commission found that
- 2 The probability weighted consequences of atmospheric releases, fallout onto open
- 3 bodies of water, releases to groundwater, and societal and economic impacts from
- 4 severe accidents are small for all plants. However, alternatives to mitigate severe
- 5 accidents must be considered for all plants that have not considered such alternatives.
- 6 Therefore, the Commission has designated mitigation of severe accidents as a Category 2 issue
- 7 in 10 CFR Part 51, Subpart A, Appendix B, Table B-1. This issue, applicable to HNP, is listed in
- 8 Table 5-2.
- 9 **Table 5-2.** Category 1 Issues Applicable to Postulated Accidents During the Renewal Term

ISSUE—10 CFR Part 51, Subpart A, Appendix B, Table B-1	GEIS SECTION	10 CFR 51.53(c)(3)(III) Subparagraph	SEIS SECTION
	POSTULATED ACCIDEN	ITS	
Severe Accidents	5.3.3; 5.3.3.2; 5.3.3.3; 5.3.3.4; 5.3.3.5; 5.4; 5.5.2	L	5.2

10

11 5.2 Severe Accident Mitigation Alternatives

Section 51.53(c)(3)(ii)(L) requires that license renewal applicants consider alternatives to mitigate severe accidents if the staff has not previously evaluated SAMAs for the applicant's plant in an environmental impact statement (EIS) or related supplement or in an environmental assessment. The purpose of this consideration is to ensure that plant changes (i.e., hardware, procedures, and training) with the potential for improving severe accident safety performance are identified and evaluated. SAMAs have not been previously considered for Shearon Harris Nuclear Plant (HNP); therefore, the remainder of Chapter 5 addresses those alternatives.

19 5.2.1 Introduction

20 This section presents a summary of the SAMA evaluation for HNP conducted by Carolina

21 Power and Light (CP&L) and the NRC staff's review of that evaluation. The NRC staff

- 22 performed its review with contract assistance from Information Systems Laboratories, Inc. The
- 23 NRC staff's review is available in full in Appendix G; the SAMA evaluation is available in full in
- 24 CP&L's ER.
- 25 The SAMA evaluation for HNP was conducted with a four-step approach. In the first step CP&L
- 26 quantified the level of risk associated with potential reactor accidents using the plant-specific
- 27 probabilistic safety assessment (PSA) and other risk models.

- 1 In the second step CP&L examined the major risk contributors and identified possible ways
- 2 (SAMAs) of reducing that risk. Common ways of reducing risk are changes to components,
- 3 systems, procedures, and training. CP&L initially identified 22 potential SAMAs for HNP. CP&L
- 4 screened out two SAMAs from further consideration because they were determined to not be
- 5 applicable to the HNP design or to have estimated costs that would exceed the dollar value
- 6 associated with completely eliminating all severe accident risk at HNP. The remaining 20
- 7 SAMAs were subjected to further evaluation.
- 8 In the third step CP&L estimated the benefits and the costs associated with each of the
- 9 remaining SAMAs. Estimates were made of how much each SAMA could reduce risk. Those
- 10 estimates were developed in terms of dollars in accordance with NRC guidance for performing
- 11 regulatory analyses (NRC 1997). The cost of implementing the proposed SAMAs was also
- 12 estimated.
- 13 Finally, in the fourth step, the costs and benefits of each of the remaining SAMAs were
- 14 compared to determine whether the SAMA was cost-beneficial, meaning the benefits of the
- 15 SAMA were greater than the cost (a positive cost-benefit). CP&L found one SAMA to be
- 16 potentially cost-beneficial in the baseline analysis, and two additional SAMAs to be potentially
- 17 cost-beneficial when analysis uncertainties are considered (Progress Energy 2006).
- 18 The potentially cost-beneficial SAMAs do not relate to adequately managing the effects of aging
- 19 during the period of extended operation; therefore, they need not be implemented as part of
- 20 license renewal pursuant to 10 CFR Part 54. CP&L's SAMA analyses and the NRC's review are
- 21 discussed in more detail below.

22 5.2.2 Estimate of Risk

- 23 CP&L submitted an assessment of SAMAs for HNP as part of the ER (Progress Energy 2006).
- 24 This assessment was based on the most recent HNP PSA available at that time, a plant-specific
- 25 offsite consequence analysis performed using the MELCOR Accident Consequence Code
- 26 System 2 (MACCS2) computer program, and insights from the HNP Individual Plant
- 27 Examination (IPE) (CP&L 1993) and Individual Plant Examination of External Events (IPEEE)
- 28 (CP&L 1995).
- 29 The baseline core damage frequency (CDF) for the purpose of the SAMA evaluation is
- 30 approximately 9.2 x 10-6 per year. This CDF is based on the risk assessment for internally-
- 31 initiated events. CP&L did not include the contribution to risk from external events within the
- 32 HNP risk estimates; however, it did account for the potential risk reduction benefits associated
- 33 with external events by increasing the estimated benefits for internal events by a factor of two.
- 34 The breakdown of CDF by initiating event is provided in Table 5-3.
- 35

A	
1	

Table 5-3.	HNP Core Damage Frequency
------------	---------------------------

Initiating Event	CDF(Per Year)	Percent Contribution to CDF
Loss of Offsite Power	2.8 x 10-6	30
Internal Floods	1.6 x 10-6	17
LOCA	1.3 x 10-6	14
Loss of AC Bus	9.2 x 10-7	10
Steam Generator Tube Rupture	8.3 x 10-7	9
Reactor Trip	4.6 x 10-7	5
Loss of Feedwater	4.6 x 10-7	5
Loss of Instrument Air	3.7 x 10-7	4
Spurious ESFAS	2.8 x 10-7	3
Interfacing System LOCA	1.9 x 10-7	2
Other	9.2 x 10-8	1
Total CDF (internal events)	9.24 x 10-6	100

2

As shown in Table 5-3, events initiated by loss of offsite power (LOOP) and internal flooding are
the dominant contributors to CDF. Although not separately reported, station blackout (SBO)
sequences contribute roughly 2.2 x 10-6 per year (24 percent of the total internal events CDF),
while anticipated transient without scram (ATWS) sequences contribute 2.3 x 10-7 per year

7 (about 2 percent of the total internal events CDF).

8 CP&L estimated the dose to the population within 80 km (50 mi) of the HNP site to be

9 approximately 0.29 person-Sv (29 person-rem) per year. The breakdown of the total population

dose by containment release mode is summarized in Table 5-4. Containment bypass failures
 such as a steam generator tube rupture (SGTR) accident with a stuck open safety relief valve

12 (SRV) on the ruptured steam generator or an unmitigated interfacing-systems loss of coolant

13 accident (ISLOCA) dominate the contributions to the population dose risk at HNP.

Containment Release Mode	Population Dose (Person-Rem ¹ Per Year)	Percent Contribution
Containment Intact	0	0
Late Containment Failure without scrubbing	0.9	3
Large Early Containment Failure without scrubbing	0.1	0
Small Containment Bypass (SGTR or mitigated inter- system LOCA) with scrubbing	0.4	1
Large Containment Bypass (SGTR with stuck open SRV, ruptured SG or unmitigated ISLOCA) with scrubbing	5.4	19
Large Containment Bypass (SGTR with stuck open SRV, ruptured SG or unmitigated ISLOCA) without scrubbing	19.9	69
Very Late Containment Failure (basemat melt through)	0.2	1
Very Late Containment Failure (over pressurization)	1.9	7
Total	29	100

Table 5-4. Breakdown of Population Dose by Containment Release Mode

¹ One person-Rem = 0.01 person-Sv

2 The NRC staff has reviewed CP&L's data and evaluation methods and concludes that the

3 quality of the risk analyses is adequate to support an assessment of the risk reduction potential

4 for candidate SAMAs. Accordingly, the staff based its assessment of offsite risk on the CDFs

5 and offsite doses reported by CP&L.

6 **5.2.3 Potential Plant improvements**

7 Once the dominant contributors to plant risk were identified, CP&L searched for ways to reduce

8 that risk. In identifying and evaluating potential SAMAs, CP&L considered insights from the

9 plant-specific PSA, and SAMA analyses performed for other operating plants that have

10 submitted license renewal applications. CP&L identified 22 potential risk-reducing

11 improvements (SAMAs) to plant components, systems, procedures and training.

Postulated Accidents

- 1 CP&L removed two SAMAs from further consideration because they were determined to not be
- 2 applicable to the HNP design or to have estimated costs that would exceed the dollar value
- 3 associated with completely eliminating all severe accident risk at HNP. A detailed cost-benefit
- 4 analysis was performed for each of the 20 remaining SAMAs.
- 5 The staff concludes that CP&L used a systematic and comprehensive process for identifying
- 6 potential plant improvements for HNP, and that the set of potential plant improvements identified
- 7 by CP&L is reasonably comprehensive and, therefore, acceptable.

8 5.2.4 Evaluation of Risk Reduction and Costs of Improvements

- 9 CP&L evaluated the risk-reduction potential of the remaining 20 SAMAs. The SAMA
- 10 evaluations were performed using realistic assumptions with some conservatism.
- 11 CP&L estimated the costs of implementing the 20 candidate SAMAs through the application of
- 12 engineering judgment, and use of other licensees' estimates for similar improvements. The cost
- 13 estimates conservatively did not include the cost of replacement power during extended
- 14 outages required to implement the modifications, nor did they include contingency costs
- 15 associated with unforeseen implementation obstacles.
- 16 The staff reviewed CP&L's bases for calculating the risk reduction for the various plant
- 17 improvements and concludes that the rationale and assumptions for estimating risk reduction
- 18 are reasonable and generally conservative (i.e., the estimated risk reduction is similar to or
- 19 somewhat higher than what would actually be realized). Accordingly, the staff based its
- 20 estimates of averted risk for the various SAMAs on CP&L's risk reduction estimates.
- 21 The staff reviewed the bases for the applicant's cost estimates. For certain improvements, the
- 22 staff also compared the cost estimates to estimates developed elsewhere for similar
- 23 improvements, including estimates developed as part of other licensees' analyses of SAMAs for
- operating reactors and advanced light-water reactors. The staff found the cost estimates to be
- consistent with estimates provided in support of other plants' analyses.
- 26 The staff concludes that the risk reduction and the cost estimates provided by CP&L are
- 27 sufficient and appropriate for use in the SAMA evaluation.

28 5.2.5 Cost-Benefit Comparison

- 29 The cost-benefit analysis performed by CP&L was based primarily on NUREG/BR-0184 (NRC
- 30 1997) and was executed consistent with this guidance. NUREG/BR-0058 has recently been
- 31 revised to reflect the agency's revised policy on discount rates. Revision 4 of NUREG/BR-0058
- 32 states that two sets of estimates should be developed one at three percent and one at seven
- 33 percent (NRC 2004). CP&L provided both sets of estimates (Progress Energy 2006).

1 CP&L identified one potentially cost-beneficial SAMA in the baseline analysis contained in the 2 ER (using a three percent discount rate). The potentially cost-beneficial SAMAs is:

- 3 SAMA 9 Proceduralize actions to open emergency diesel generator (EDG) room doors
- 4 and implement portable fans on loss of heating ventilation and air-conditioning (HVAC).

5 CP&L performed additional analyses to evaluate the impact of parameter choices and

uncertainties on the results of the SAMA assessment (Progress Energy 2006). If the benefits
 are increased by a factor of 1.5 to account for uncertainties, two additional SAMA candidates

- 8 were determined to be potentially cost-beneficial:
- 9 SAMA 6 Waterproof motor operators for valves 1SW-274 and 1SW-275 to mitigate
 10 floods caused by service water line breaks
- SAMA 8 Provide the capability to align a direct feed to the 1B3-SB transformer to
 preclude battery depletion, and to align the "C" charging/safety injection pump (CSIP) for
 seal injection
- 14 The staff concludes that, with the exception of the potentially cost-beneficial SAMAs discussed 15 above, the costs of the SAMAs evaluated would be higher than the associated benefits.

16 **5.2.6 Conclusions**

The staff reviewed CP&L's analysis and concluded that the methods used and theimplementation of those methods were sound. The treatment of SAMA benefits and costs

- 19 support the general conclusion that the SAMA evaluations performed by CP&L are reasonable
- and sufficient for the license renewal submittal. Although the treatment of SAMAs for external
- events was somewhat limited by the unavailability of an external event PSA, the likelihood of
- there being cost-beneficial enhancements in this area was minimized by improvements that
 have been realized as a result of the IPEEE process, and increasing the estimated SAMA
- 24 benefits for internal events by a factor of two to account for potential benefits in external events.
- Based on its review of the SAMA analysis, the staff concurs with CP&L's identification of areas
 in which risk can be further reduced in a cost-beneficial manner through the implementation of
 all or a subset of potentially cost-beneficial SAMAs. Given the potential for cost-beneficial risk
 reduction, the staff considers that further evaluation of these SAMAs by CP&L is warranted.
 However, none of the potentially cost-beneficial SAMAs relate to adequately managing the
 effects of aging during the period of extended operation. Therefore, they need not be
- 31 implemented as part of the license renewal pursuant to 10 CFR Part 54.

Postulated Accidents

1 5.3 <u>References</u>

2 Carolina Power & Light (CP&L). 1993. Letter from W. R. Robinson, HNP to U.S. Nuclear

Regulatory Commission Document Control Desk. Subject: Shearon Harris Nuclear Power Plant
 Docket No. 50-400/License No. NPF-63 Submittal of Individual Plant Examination (IPE). August

5 20, 1993.

6 Carolina Power & Light (CP&L). 1995. Letter from W. R. Robinson, HNP to NRC Document

- 7 Control Desk. Subject: Shearon Harris Nuclear Power Plant Docket No. 50-400/License No.
- 8 NPF-63 Response to Generic Letter 88-20. Supplement 4 Individual Plant Examination of
- 9 External Events (IPEEE). June 30, 1995.
- Progress Energy Carolinas, Inc. (Progress Energy). 2006 Licensee's Environmental Report–
 Operating License Renewal Stage, Shearon Harris Nuclear Plant. November, 2006.
- U.S. Nuclear Regulatory Commission (NRC). 1997. Regulatory Analysis Technical Evaluation
 Handbook. NUREG/BR-0184, Washington, D.C.
- U.S. Nuclear Regulatory Commission (NRC). 2004. Regulatory Analysis Guidelines of the U.S.
 Nuclear Regulatory Commission. NUREG/BR-0058, Rev. 4, Washington, D.C.

16.0 ENVIRONMENTAL IMPACTS OF THE URANIUM FUEL CYCLE2AND SOLID WASTE MANAGEMENT

Environmental issues associated with the uranium fuel cycle and solid waste management are
discussed in the *Generic Environmental Impact Statement for License Renewal of Nuclear Plants* (GEIS), NUREG-1437, Volumes 1 and 2 (NRC 1996; 1999.)⁽¹⁾ The GEIS includes a
determination of whether the analysis of the environmental issue could be applied to all plants
and whether additional mitigation measures would be warranted. Issues are then assigned a
Category 1 or a Category 2 designation. As set forth in the GEIS, Category 1 issues are those
that meet all of the following criteria:

- (1) The environmental impacts associated with the issue have been determined to apply
 either to all plants or, for some issues, to plants having a specific type of cooling system
 or other specified plant or site characteristics.
- (2) A single significance level (i.e., SMALL, MODERATE, or LARGE) has been assigned to
 the impacts (except for collective off-site radiological impacts from the fuel cycle and
 from high-level waste [HLW] and spent fuel disposal).
- 16 (3) Mitigation of adverse impacts associated with the issue has been considered in the
 analysis, and it has been determined that additional plant-specific mitigation measures
 are likely not to be sufficiently beneficial to warrant implementation.
- For issues that meet the three Category 1 criteria, no additional plant-specific analysis isrequired unless new and significant information is identified.
- 21 Category 2 issues are those that do not meet one or more of the criteria for Category 1, and
- therefore, additional plant-specific review of these issues is required. There are no Category 2
- 23 issues for the uranium fuel cycle and solid waste management.
- 24 This chapter addresses the issues that are related to the uranium fuel cycle and solid waste
- 25 management during the license renewal term that are listed in Table B-1 of 10 CFR Part 51,
- 26 Subpart A, Appendix B, and are applicable to Shearon Harris Nuclear Power Plant, Unit 1
- 27 (HNP) The generic potential impacts of the radiological and nonradiological environmental
- impacts of the uranium fuel cycle and transportation of nuclear fuel and wastes are described in
- 29 detail in the GEIS based, in part, on the generic impacts provided in 10 CFR 51.51(b),
- 30 Table S-3, "Table of Uranium Fuel Cycle Environmental Data," and in 10 CFR 51.52, Table S-4,
- 31 "Environmental Impact of Transportation of Fuel and Waste to and from One Light-Water-

⁽¹⁾ The GEIS was originally issued in 1996. Addendum 1 to the GEIS was issued in 1999. Hereafter, all references to the "GEIS" include the GEIS and its Addendum 1

Fuel Cycle

Cooled Nuclear Power Reactor." The U.S. Nuclear Regulatory Commission (NRC) staff also
 addresses the impacts from radon-222 and technetium-99 in the GEIS.

3 6.1 The Uranium Fuel Cycle

4 Category 1 issues in 10 CFR Part 51, Subpart A, Appendix B, Table B-1 that are applicable to

- 5 HNP from the uranium fuel cycle and solid waste management are listed in Table 6-1.
- 6 7

Table 6-1. Category 1 Issues Applicable to the Uranium Fuel Cycle and Solid WasteManagement During the Renewal Term

ISSUE—10 CFR Part 51, Subpart A, Appendix B, Tab	le B-1 GEIS Section
URANIUM FUEL CYCLE AND WASTE MANAG	GEMENT
Offsite radiological impacts (individual effects from other than the disposal of spent fuel and high level waste)	6.1; 6.2.1; 6.2.2.1; 6.2.2.3; 6.2.3; 6.2.4; 6.6
Offsite radiological impacts (collective effects)	6.1; 6.2.2.1; 6.2.3; 6.2.4; 6.6
Offsite radiological impacts (spent fuel and high level waste disposal)	6.1; 6.2.2.1; 6.2.3; 6.2.4; 6.6
Nonradiological impacts of the uranium fuel cycle	6.1; 6.2.2.6; 6.2.2.7; 6.2.2.8; 6.2.2.9; 6.2.3; 6.2.4; 6.6
Low-level waste storage and disposal	6.1; 6.2.2.2;6.4.2; 6.4.3; 6.4.3.1; 6.4.3.2; 6.4.3.3; 6.4.4; 6.4.4.1; 6.4.4.2; 6.4.4.3; 6.4.4.4; 6.4.4.5; 6.4.4.5.1; 6.4.4.5.2; 6.4.4.5.3; 6.4.4.5.4; 6.4.4.6;6.6
Mixed waste storage and disposal	6.4.5.1; 6.4.5.2; 6.4.5.3; 6.4.5.4; 6.4.5.5; 6.4.5.6; 6.4.5.6.1; 6.4.5.6.2; 6.4.5.6.3; 6.4.5.6.4; 6.6
On-site spent fuel	6.1; 6.4.6; 6.4.6.1; 6.4.6.2; 6.4.6.3; 6.4.6.4; 6.4.6.5; 6.4.6.6; 6.4.6.7; 6.6
Nonradiological waste	6.1; 6.5; 6.5.1; 6.5.2; 6.5.3; 6.6
Transportation	6.1; 6.3.1; 6.3.2.3; 6.3.3; 6.3.4; 6.6, Addendum 1

8 Progress Energy stated in its Environmental Report (ER) for HNP (Progress Energy 2006) that it

9 is not aware of any new and significant information associated with the renewal of the HNP

10 operating licenses. The NRC staff has not identified any new and significant information during

11 its independent review of the HNP ER (Progress Energy 2006), the staff's site visit, the scoping

12 process, or its evaluation of other available information. Therefore, the NRC staff concludes

- 1 that there are no impacts related to these issues beyond those discussed in the GEIS. For
- 2 these issues, the NRC staff concluded in the GEIS that the impacts are SMALL except for the

3 collective offsite radiological impacts from the fuel cycle and from high level waste (HLW) and

4 spent fuel disposal, as discussed below, and that additional plant-specific mitigation measures

- 5 are not likely to be sufficiently beneficial to be warranted.
- 6 A brief description of the staff review and the GEIS conclusions, as codified in Table B-1,
- 7 10 CFR 51, for each of these issues follows:
- Offsite radiological impacts (individual effects from other than the disposal of spent fuel and
 high level waste). Based on information in the GEIS, the Commission found that
- 10 Off-site impacts of the uranium fuel cycle have been considered by the
- 11 Commission in Table S-3 of this part [10 CFR 51.51(b)]. Based on information in

12 the GEIS, impacts on individuals from radioactive gaseous and liquid releases

13 including radon-222 and technetium-99 are small.

The NRC staff has not identified any new and significant information during its independent review of the HNP ER (Progress Energy 2006), the staff's site visit, the scoping process, or its evaluation of other available information. Therefore, the NRC staff concludes that there are no offsite radiological impacts of the uranium fuel cycle during the renewal term beyond those discussed in the GEIS.

- Offsite radiological impacts (collective effects). Based on information in the GEIS, the
 Commission found that
- 21 The 100 year environmental dose commitment to the U.S. population from the fuel cycle, high level waste and spent fuel disposal excepted, is calculated to be 22 23 about 14,800 person-rem, or 12 cancer fatalities, for each additional 20-year 24 power reactor operating term. Much of this, especially the contribution of radon 25 releases from mines and tailing piles, consists of tiny doses summed over large 26 populations. This same dose calculation can theoretically be extended to include 27 many tiny doses over additional thousands of years as well as doses outside the 28 U.S. The result of such a calculation would be thousands of cancer fatalities from 29 the fuel cycle, but this result assumes that even tiny doses have some statistical 30 adverse health effect which will not ever be mitigated (for example no cancer 31 cure in the next thousand years), and that these doses projected over thousands 32 of years are meaningful. However, these assumptions are questionable. In 33 particular, science cannot rule out the possibility that there will be no cancer 34 fatalities from these tiny doses. For perspective, the doses are very small 35 fractions of regulatory limits and even smaller fractions of natural background 36 exposure to the same populations.

Fuel Cycle

- 1 Nevertheless, despite all the uncertainty, some judgment as to the regulatory 2 NEPA [National Environmental Policy Act] implications of these matters should 3 be made and it makes no sense to repeat the same judgment in every case. 4 Even taking the uncertainties into account, the Commission concludes that these 5 impacts are acceptable in that these impacts would not be sufficiently large to 6 require the NEPA conclusion, for any plant, that the option of extended operation 7 under 10 CFR Part 54 should be eliminated. Accordingly, while the Commission 8 has not assigned a single level of significance for the collective effects of the fuel 9 cycle, this issue is considered Category 1.
- 10 The NRC staff has not identified any new and significant information during its independent 11 review of the HNP ER (Progress Energy 2006), the staff's site visit, the scoping process, or 12 its evaluation of other available information. Therefore, the NRC staff concludes that there 13 are no offsite radiological impacts (collective effects) from the uranium fuel cycle during the 14 renewal term beyond those discussed in the GEIS.
- Offsite radiological impacts (spent fuel and high level waste disposal). Based on information
 in the GEIS, the Commission found that
- 17 For the high level waste and spent fuel disposal component of the fuel cycle. 18 there are no current regulatory limits for offsite releases of radionuclides for the current candidate repository site. However, if we assume that limits are 19 20 developed along the lines of the 1995 National Academy of Sciences (NAS) report, "Technical Bases for Yucca Mountain Standards," and that in accordance 21 22 with the Commission's Waste Confidence Decision, 10 CFR 51.23, a repository 23 can and likely will be developed at some site which will comply with such limits, 24 peak doses to virtually all individuals will be 1 mSv (100 millirem) per year or 25 less. However, while the Commission has reasonable confidence that these 26 assumptions will prove correct, there is considerable uncertainty since the limits are yet to be developed, no repository application has been completed or 27 28 reviewed, and uncertainty is inherent in the models used to evaluate possible 29 pathways to the human environment. The NAS report indicated that 1 mSv 30 [100 millirem] per year should be considered as a starting point for limits for 31 individual doses, but notes that some measure of consensus exists among 32 national and international bodies that the limits should be a fraction of the 1 mSv 33 [100 millirem] per year. The lifetime individual risk from 1 mSv [100 millirem] annual dose limit is about 3×10^{-3} . 34
- Estimating cumulative doses to populations over thousands of years is more
 problematic. The likelihood and consequences of events that could seriously
 compromise the integrity of a deep geologic repository were evaluated by the
 Department of Energy in the "Final Environmental Impact Statement:
 Management of Commercially Generated Radioactive Waste," October 1980

1 [DOE 1980]. The evaluation estimated the 70-year whole-body dose 2 commitment to the maximum individual and to the regional population resulting 3 from several modes of breaching a reference repository in the year of closure, 4 after 1,000 years, after 100,000 years, and after 100,000,000 years. 5 Subsequently, the NRC and other federal agencies have expended considerable 6 effort to develop models for the design and for the licensing of a high level waste 7 repository, especially for the candidate repository at Yucca Mountain. More 8 meaningful estimates of doses to population may be possible in the future as 9 more is understood about the performance of the proposed Yucca Mountain 10 repository. Such estimates would involve very great uncertainty, especially with 11 respect to cumulative population doses over thousands of years. The standard 12 proposed by the NAS is a limit on maximum individual dose. The relationship of 13 potential new regulatory requirements, based on the NAS report, and cumulative 14 population impacts has not been determined, although the report articulates the 15 view that protection of individuals will adequately protect the population for a 16 repository at Yucca Mountain. However, U.S. Environmental Protection 17 Agency's (EPA's) generic repository standards in 40 CFR Part 191 generally 18 provide an indication of the order of magnitude of cumulative risk to population 19 that could result from the licensing of a Yucca Mountain repository, assuming the 20 ultimate standards will be within the range of standards now under consideration. The standards in 40 CFR Part 191 protect the population by imposing 21 22 "containment requirements" that limit the cumulative amount of radioactive 23 material released over 10,000 years. Reporting performance standards that will 24 be required by EPA are expected to result in releases and associated health 25 consequences in the range between 10 and 100 premature cancer deaths with 26 an upper limit of 1,000 premature cancer deaths world-wide for a 100,000 metric 27 tonne (MTHM) repository.

28 Nevertheless, despite all the uncertainty, some judgment as to the regulatory 29 NEPA implications of these matters should be made and it makes no sense to 30 repeat the same judgment in every case. Even taking the uncertainties into 31 account, the Commission concludes that these impacts are acceptable in that 32 these impacts would not be sufficiently large to require the NEPA conclusion, for 33 any plant, that the option of extended operation under 10 CFR Part 54 should be 34 eliminated. Accordingly, while the Commission has not assigned a single level of 35 significance for the impacts of spent fuel and high level waste disposal, this issue 36 is considered Category 1.

- On February 15, 2002, based on a recommendation by the Secretary of the Department of
 Energy, the President recommended the Yucca Mountain site for the development of a
 repository for the geologic disposal of spent nuclear fuel and high-level nuclear waste. The
 U.S. Congress approved this recommendation on July 9, 2002, in House Joint
- 41 Resolution 87, which designated Yucca Mountain as the repository for spent nuclear waste.

December 2007

Fuel Cycle

- On July 23, 2002, the President signed House Joint Resolution 87 into law; Public Law 107 200, 116 Stat. 735 (2002) designates Yucca Mountain as the repository for spent nuclear
 waste. This development does not represent new and significant information with respect to
 the offsite radiological impacts from license renewal related to disposal of spent nuclear fuel
 and high-level nuclear waste.
- 6 EPA developed Yucca Mountain-specific repository standards, which were subsequently 7 adopted by the NRC in 10 CFR Part 63. In an opinion, issued July 9, 2004, the U.S. Court 8 of Appeals for the District of Columbia Circuit (the Court) vacated EPA's radiation protection 9 standards for the candidate repository, which required compliance with certain dose limits 10 over a 10,000-year period. The Court's decision also vacated the compliance period in NRC's licensing criteria for the candidate repository in 10 CFR Part 63. In response to the 11 12 Court's decision, EPA issued its proposed revised standards on August 22, 2005 (70 Federal Register [FR] 49014). In order to be consistent with EPA's revised standards, 13 14 NRC proposed revisions to 10 CFR Part 63 on September 8, 2005 (70 FR 53313).
- 15 Therefore, for the high-level waste and spent fuel disposal component of the fuel cycle, 16 there is some uncertainty with respect to regulatory limits for offsite releases of radioactive 17 nuclides for the current candidate repository site. However, prior to promulgation of the 18 affected provisions of the Commission's regulations, we assumed that limits would be 19 developed along the lines of the 1995 NAS report, Technical Bases for Yucca Mountain 20 Standards (NAS 1995), and that in accordance with the Commission's Waste Confidence 21 Decision, 10 CFR 51.23, a repository that would comply with such limits could and likely 22 would be developed at some site.
- Despite the current uncertainty with respect to these rules, some judgment as to the
 regulatory NEPA implications of offsite radiological impacts of spent fuel and high-level
 waste disposal should be made. The NRC staff concludes that these impacts are
 acceptable in that the impacts would not be sufficiently large to require the NEPA conclusion
 that the option of extended operation under 10 CFR Part 54 should be eliminated.
- The NRC staff has not identified any new and significant information during its independent review of the HNP ER (Progress Energy 2006), the staff's site visit, the scoping process, or its evaluation of other available information. Therefore, the NRC staff concludes that there are no offsite radiological impacts related to spent fuel and HLW disposal during the renewal term beyond those discussed in the GEIS.
- Nonradiological impacts of the uranium fuel cycle. Based on information in the GEIS, the
 Commission found that
- The nonradiological impacts of the uranium fuel cycle resulting from the renewal of an operating license for any plant are found to be small.

- 1 The NRC staff has not identified any new and significant information during its independent 2 review of the HNP ER (Progress Energy 2006), the staff's site visit, the scoping process, or 3 its evaluation of other available information. Therefore, the NRC staff concludes that there 4 are no nonradiological impacts of the uranium fuel cycle during the renewal term beyond 5 those discussed in the GEIS.
- Low-level waste storage and disposal. Based on information in the GEIS, the Commission found that
- 8 The comprehensive regulatory controls that are in place and the low public doses
- 9 being achieved at reactors ensure that the radiological impacts to the
- 10 environment will remain small during the term of a renewed license. The
- 11 maximum additional on-site land that may be required for low-level waste storage
- 12 during the term of a renewed license and associated impacts will be small.
- Non-radiological impacts on air and water will be negligible. The radiological and
 non-radiological environmental impacts of long-term disposal of low-level waste
 from any individual plant at licensed sites are small. In addition, the Commission
 concludes that there is reasonable assurance that sufficient low-level waste
 disposal capacity will be made available when needed for facilities to be
 decommissioned consistent with NRC decommissioning requirements.
- The NRC staff has not identified any new and significant information during its independent review of the HNP ER (Progress Energy 2006), the staff's site visit, the scoping process, or its evaluation of other available information. Therefore, the NRC staff concludes that there are no impacts of low-level waste storage and disposal associated with the renewal term beyond those discussed in the GEIS.
- <u>Mixed waste storage and disposal</u>. Based on information in the GEIS, the Commission found that
- 26 The comprehensive regulatory controls and the facilities and procedures that are 27 in place ensure proper handling and storage, as well as negligible doses and 28 exposure to toxic materials for the public and the environment at all plants. 29 License renewal will not increase the small, continuing risk to human health and 30 the environment posed by mixed waste at all plants. The radiological and non-31 radiological environmental impacts of long-term disposal of mixed waste from 32 any individual plant at licensed sites are small. In addition, the Commission 33 concludes that there is reasonable assurance that sufficient mixed waste 34 disposal capacity will be made available when needed for facilities to be 35 decommissioned consistent with NRC decommissioning requirements.

Fuel Cycle

- 1 The NRC staff has not identified any new and significant information during its independent 2 review of the HNP ER (Progress Energy 2006), the staff's site visit, the scoping process, or 3 its evaluation of other available information. Therefore, the NRC staff concludes that there 4 are no impacts of mixed waste storage and disposal associated with the renewal term 5 beyond those discussed in the GEIS.
- <u>On-site spent fuel.</u> Based on information in the GEIS, the Commission found that
- The expected increase in the volume of spent fuel from an additional 20 years of
 operation can be safely accommodated on site with small environmental effects
 through dry or pool storage at all plants if a permanent repository or monitored
 retrievable storage is not available.
- 11 The NRC staff has not identified any new and significant information during its independent 12 review of the HNP ER (Progress Energy 2006), the staff's site visit, the scoping process, or 13 its evaluation of other available information. Therefore, the NRC staff concludes that there 14 are no impacts of onsite spent fuel associated with license renewal beyond those discussed 15 in the GEIS.
- 16 <u>Nonradiological waste</u>. Based on information in the GEIS, the Commission found that
- No changes to generating systems are anticipated for license renewal. Facilities
 and procedures are in place to ensure continued proper handling and disposal at
 all plants.
- The NRC staff has not identified any new and significant information during its independent review of the HNP ER (Progress Energy 2006), the staff's site visit, the scoping process, or its evaluation of other available information. Therefore, the NRC staff concludes that there are no nonradiological waste impacts during the renewal term beyond those discussed in the GEIS.
- <u>Transportation</u>. Based on information contained in the GEIS, the Commission found that
- 26 The impacts of transporting spent fuel enriched up to 5 percent uranium-235 with 27 average burnup for the peak rod to current levels approved by NRC up to 28 62,000 MWd/MTU and the cumulative impacts of transporting high-level waste to 29 a single repository, such as Yucca Mountain, Nevada are found to be consistent 30 with the impact values contained in 10 CFR 51.52, Summary Table S-4-Environmental Impact of Transportation of Fuel and Waste to and from One 31 32 Light-Water-Cooled Nuclear Power Reactor. If fuel enrichment or burnup 33 conditions are not met, the applicant must submit an assessment of the implications for the environmental impact values reported in § 51.52. 34

1 HNP meets the fuel-enrichment and burnup conditions set forth in Addendum 1 to the GEIS.

2 The NRC staff has not identified any new and significant information during its independent

3 review of the HNP ER (Progress Energy 2006), the staff's site visit, the scoping process, or 4

its evaluation of other available information. Therefore, the NRC staff concludes that there

- 5 are no impacts of transportation associated with license renewal beyond those discussed in
- 6 the GEIS.

7 6.2 References

- 8 10 CFR 51. Code of Federal Regulations, Title 10, *Energy*, Part 51, "Environmental Protection 9 Regulations for Domestic Licensing and Related Regulatory Functions."
- 10 10 CFR 54. Code of Federal Regulations, Title 10, *Energy*, Part 54, "Requirements for Renewal 11 of Operating Licenses for Nuclear Power Plants."
- 12 10 CFR 63. Code of Federal Regulations, Title 10, *Energy*, Part 63, "Disposal of High-Level
- 13 Radioactive Wastes in a Geologic Repository at Yucca Mountain, Nevada."
- 14 40 CFR 191. Code of Federal Regulations, Title 40, Protection of Environment, Part 191,
- 15 "Environmental Radiation Protection Standards for Management and Disposal of Spent Nuclear Fuel, High-Level and Transuranic Radioactive Waste." 16
- 17 Carolina Power & Light Company, Progress Energy Carolinas Inc., (Progress Energy). 2006.
- Shearon Harris Unit 1, Applicant's Environmental Report, Operating License Renewal Stage. 18
- 19 Raleigh, North Carolina. Accessible at ML063350276.
- 20 National Academy of Sciences (NAS). 1995. Technical Bases for Yucca Mountain Standards. 21 Washington, D.C.
- 22 National Environmental Policy Act (NEPA) of 1969, as amended, 42 USC 4321, et. seq.
- 23 U.S. Department of Energy (DOE). 1980. Final Environmental Impact Statement: Management 24 of Commercially Generated Radioactive Waste. DOE/EIS-0046F, Washington, D.C.
- 25 U.S. Nuclear Regulatory Commission (NRC). 1996. Generic Environmental Impact Statement 26 for License Renewal of Nuclear Plants. NUREG-1437, Volumes 1 and 2, Washington, D.C.
- 27 U.S. Nuclear Regulatory Commission (NRC). 1999. Generic Environmental Impact Statement
- 28 for License Renewal of Nuclear Plants, Main Report, "Section 6.3 – Transportation, Table 9.1,
- 29 Summary of findings on NEPA issues for license renewal of nuclear power plants, Final Report."
- 30 NUREG-1437, Volume 1, Addendum 1, Washington, D.C.

1 7.0 ENVIRONMENTAL IMPACTS OF DECOMMISSIONING

2 Environmental impacts from the activities associated with the decommissioning of any reactor 3 before or at the end of an initial or renewed license are evaluated in the Generic Environmental 4 Impact Statement on Decommissioning of Nuclear Facilities: Supplement 1, Regarding the 5 Decommissioning of Nuclear Power Reactors, NUREG-0586, Supplement 1 (NRC 2002). The 6 U.S. Nuclear Regulatory Commission (NRC) staff's evaluation of the environmental impacts of 7 decommissioning presented in NUREG-0586, Supplement 1, identifies a range of impacts for 8 each environmental issue. 9 The incremental environmental impacts associated with decommissioning activities resulting 10 from continued plant operation during the renewal term are discussed in the Generic

Environmental Impact Statement for License Renewal of Nuclear Plants (GEIS), NUREG-1437,
 Volumes 1 and 2 (NRC 1996; 1999).⁽¹⁾ The GEIS includes a determination of whether the

13 analysis of the environmental issue could be applied to all plants and whether additional

14 mitigation measures would be warranted. Issues were then assigned a Category 1 or a

15 Category 2 designation. As set forth in the GEIS, Category 1 issues are those that meet all of 16 the following criteria:

- 17 (1) The environmental impacts associated with the issue have been determined to apply
 18 either to all plants or, for some issues, to plants having a specific type of cooling system
 19 or other specified plant or site characteristics.
- (2) A single significance level (i.e., SMALL, MODERATE, or LARGE) has been assigned to
 the impacts (except for collective off-site radiological impacts from the fuel cycle and
 from high level waste and spent fuel disposal).

(3) Mitigation of adverse impacts associated with the issue has been considered in the
 analysis, and it has been determined that additional plant-specific mitigation measures
 are likely not to be sufficiently beneficial to warrant implementation.

For issues that meet the three Category 1 criteria, no additional plant-specific analysis is required unless new and significant information is identified.

Category 2 issues are those that do not meet one or more of the criteria for Category 1, and
 therefore, additional plant-specific review of these issues is required. There are no Category 2

30 issues related to decommissioning.

⁽¹⁾ The GEIS was originally issued in 1996. Addendum 1 to the GEIS was issued in 1999. Hereafter, all references to the "GEIS" include the GEIS and its Addendum 1.

Environmental Impacts of Decommissioning

1 7.1 Decommissioning

2 Category 1 issues in Table B-1 of 10 CFR Part 51, Subpart A, Appendix B that are applicable to 3 Shearon Harris Nuclear Power Plant, Unit 1 (HNP) decommissioning following the renewal term 4 are listed in Table 7-1. Carolina Power and Light Company (CP&L) stated in its Environmental 5 Report (ER) (Progress Energy 2006) that it is aware of no new and significant information regarding the environmental impacts of HNP license renewal. The NRC staff has not identified 6 7 any new and significant information during its independent review of the HNP, the staff's site 8 audit, the scoping process, or its evaluation of other available information. Therefore, the NRC 9 staff concludes that there are no impacts related to these issues beyond those discussed in the 10 GEIS. For all of these issues, the NRC staff concluded in the GEIS that the impacts are SMALL, and additional plant-specific mitigation measures are not likely to be sufficiently 11 12 beneficial to be warranted.

13 14
 Table 7-1.
 Category 1 Issues Applicable to the Decommissioning of HNP Following the Renewal Term

ISSUE—10 CFR Part 51, Subpart A, Appendix B, Table B-1	GEIS Section	
DECOMMISSIONING		
Radiation Doses	7.3.1; 7.4	
Waste Management	7.3.2; 7.4	
Air Quality	7.3.3; 7.4	
Water Quality	7.3.4; 7.4	
Ecological Resources	7.3.5; 7.4	
Socioeconomic Impacts	7.3.7; 7.4	

A brief description of the NRC staff's review and the GEIS conclusions, as codified in Table B-1,
 for each of the issues follows:

- 17 Radiation doses. Based on information in the GEIS, the Commission found that
- 18 Doses to the public will be well below applicable regulatory standards regardless
- 19 of which decommissioning method is used. Occupational doses would increase
- 20 no more than 1 man-rem caused by buildup of long-lived radionuclides during the 21 license renewal term.

The NRC staff has not identified any new and significant information during its independent review of the HNP ER (Progress Energy 2006), the staff's site audit, the scoping process, or its evaluation of other available information. Therefore, the NRC staff concludes that there

Environmental Impacts of Decommissioning

- are no radiation dose impacts associated with decommissioning following the license
 renewal term beyond those discussed in the GEIS.
- <u>Waste management</u>. Based on information in the GEIS, the Commission found that
- Decommissioning at the end of a 20-year license renewal period would generate
 no more solid wastes than at the end of the current license term. No increase in
 the quantities of Class C or greater than Class C wastes would be expected.
- The NRC staff has not identified any new and significant information during its independent
 review of the HNP ER (Progress Energy 2006), the staff's site audit, the scoping process, or
 its evaluation of other available information. Therefore, the NRC staff concludes that there
 are no impacts from solid waste associated with decommissioning following the license
 renewal term beyond those discussed in the GEIS.
- 12 <u>Air quality.</u> Based on information in the GEIS, the Commission found that
- 13Air quality impacts of decommissioning are expected to be negligible either at the14end of the current operating term or at the end of the license renewal term.
- The NRC staff has not identified any new and significant information during its independent review of the HNP ER (Progress Energy 2006), the staff's site audit, the scoping process, or its evaluation of other available information. Therefore, the NRC staff concludes that there are no impacts on air quality associated with decommissioning following the license renewal term beyond those discussed in the GEIS.
- <u>Water quality.</u> Based on information in the GEIS, the Commission found that
- The potential for significant water quality impacts from erosion or spills is no greater whether decommissioning occurs after a 20-year license renewal period or after the original 40-year operation period, and measures are readily available to avoid such impacts.
- The NRC staff has not identified any new and significant information during its independent review of the HNP ER (Progress Energy 2006), the staff's site audit, the scoping process, or its evaluation of other available information. Therefore, the NRC staff concludes that there are no impacts on water quality associated with decommissioning following the license renewal term beyond those discussed in the GEIS.

7-3

- 30 <u>Ecological resources</u>. Based on information in the GEIS, the Commission found that
- Decommissioning after either the initial operating period or after a 20-year
 license renewal period is not expected to have any direct ecological impacts.

Environmental Impacts of Decommissioning

- 1 The NRC staff has not identified any new and significant information during its independent 2 review of the HNP ER (Progress Energy 2006), the staff's site audit, the scoping process, or 3 its evaluation of other available information. Therefore, the NRC staff concludes that there 4 are no impacts on ecological resources associated with decommissioning following the 5 license renewal term beyond those discussed in the GEIS.
- 6 Socioeconomic Impacts. Based on information in the GEIS, the Commission found that
- 7 Decommissioning would have some short-term socioeconomic impacts. The impacts would not be increased by delaying decommissioning until the end of a 8 9 20-year relicense period, but they might be decreased by population and 10 economic growth.
- 11 The NRC staff has not identified any new and significant information during its independent review of the HNP ER (Progress Energy 2006), the staff's site audit, the scoping process, or 12 13 its evaluation of other available information. Therefore, the NRC staff concludes that there 14 are no socioeconomic impacts associated with decommissioning following the license
- 15 renewal term beyond those discussed in the GEIS.

16 7.2 References

- 17 10 CFR Part 51. Code of Federal Regulations, Title 10, Energy, Part 51, "Environmental
- 18 Protection Regulations for Domestic Licensing and Related Regulatory Functions."
- 19 Carolina Power & Light Company, Progress Energy Carolinas Inc., (Progress Energy). 2006.
- 20 Shearon Harris Unit 1, Applicant's Environmental Report, Operating License Renewal Stage. 21
- Raleigh, North Carolina. Accessible at ML063350276.
- 22 U.S. Nuclear Regulatory Commission (NRC). 1996. Generic Environmental Impact Statement
- 23 for License Renewal of Nuclear Plants. NUREG-1437, Volumes 1 and 2, Office of Nuclear 24 Regulatory Research, Washington, D.C.
- 25 U.S. Nuclear Regulatory Commission (NRC). 1999. Generic Environmental Impact Statement
- for License Renewal of Nuclear Plants, Main Report. NUREG-1437, Volume 1, Addendum 1. 26
- 27 Office of Nuclear Regulatory Research, Washington, D.C.
- 28 U.S. Nuclear Regulatory Commission (NRC). 2002. Generic Environmental Impact Statement
- on Decommissioning of Nuclear Facilities: Supplement 1, Regarding the Decommissioning of 29
- 30 Nuclear Power Reactors. NUREG-0586, Supplement 1, Volumes 1 and 2. Washington, D.C.

1 2

8.0 ENVIRONMENTAL IMPACTS OF ALTERNATIVES TO LICENSE RENEWAL

3 In this chapter, U.S. Nuclear Regulatory Commission (NRC) staff examines the potential 4 environmental impacts associated with alternatives to renewing the Shearon Harris Nuclear 5 Power Plant, Unit 1 (HNP) operating license. NRC staff considers the following alternatives: 1) 6 denying the renewal of an operating license (i.e., the no-action alternative); 2) implementing 7 electric generating sources other than HNP; 3) relying on conservation to offset an amount of 8 electric demand equal to HNP's capacity; 4) purchasing electric power from other sources; and 9 5) implementing a combination of generation and conservation measures. In addition, NRC 10 staff briefly discusses other generation alternatives that they deemed incapable of individually 11 replacing the power generated by HNP. As NRC staff determined in the Generic Environmental 12 Impact Statement for License Renewal of Nuclear Plants (GEIS) NUREG-1437, Volumes 1 and 13 2 (NRC 1996; 1999)⁽¹⁾, NRC staff will assume that Progress Energy requires power generation 14 capability to meet system generating needs beyond the end of the current HNP operating 15 license.

16 Since the GEIS assumes that CP&L needs the power currently generated by HNP, NRC staff

17 assumes that CP&L would resort to other forms of power supply or demand reduction (i.e.,

18 conservation) if NRC elects the no-action alternative. NRC staff discusses the impacts of these

19 alternatives in Section 8.2. The alternatives considered in Section 8.2 represent other, distinct

20 alternatives to license renewal that allow CP&L to meet future system needs. Though the

21 environmental impacts of these alternatives may also be considered potential consequences of

the no-action alternative, they provide options that CP&L may elect to pursue regardless of

23 whether NRC renews the HNP license.

The NRC staff evaluates environmental impacts across 11 categories (land use, ecology, water use and quality, air quality, waste, human health, socioeconomics, transportation, aesthetics, historical and archaeological resources, and environmental justice) using the NRC's three-level standard of significance—SMALL, MODERATE, or LARGE. NRC developed these standards by using Council on Environmental Quality guidelines. NRC staff outlines these standards in the footnotes to Table B-1 of Title 10, Part 51, of the *Code of Federal Regulations* (10 CFR Part 51), Subpart A, Appendix B:

SMALL - Environmental effects are not detectable or are so minor that they will neither
 destabilize nor noticeably alter any important attribute of the resource.

⁽¹⁾ The GEIS was originally issued in 1996. Addendum 1 to the GEIS was issued in 1999. Hereafter, all references to the "GEIS" include the GEIS and its Addendum 1.

Alternatives

- MODERATE Environmental effects are sufficient to alter noticeably, but not to destabilize
 important attributes of the resource.
- LARGE Environmental effects are clearly noticeable and are sufficient to destabilize
 important attributes of the resource.
- 5 The impact categories NRC staff used in this chapter are the same categories NRC staff used in
- 6 the GEIS, with the additional impact category of environmental justice.

7 8.1 No-Action Alternative

8 NRC regulations implementing the National Environmental Policy Act (NEPA) of 1969 require

- 9 NRC staff to discuss the no-action alternative in any NRC environmental impact statement (EIS,
- 10 see 10 CFR Part 51, Subpart A, Appendix A(4)). For license renewal, the no-action alternative
- 11 means that NRC does not renew the HNP operating license. The HNP operating license would
- 12 then expire in 2026, causing CP&L to cease plant operations.
- 13 If, after performing safety and environmental reviews of HNP's license renewal application, NRC
- 14 acts to renew HNP's operating license, then CP&L may choose to continue operating HNP
- 15 throughout the renewal term. If this occurs, then shutdown of the unit and decommissioning
- 16 activities would be postponed for up to an additional 20 years. NRC staff expects that the
- 17 impacts of decommissioning after 60 years of operation would not differ significantly from those
- 18 that would occur after 40 years of operation.
- 19 NRC staff addresses the environmental impacts of decommissioning in several documents,
- 20 including the Final Generic Environmental Impact Statement on Decommissioning of Nuclear
- 21 Facilities, NUREG-0586, Supplement 1 (NRC 2002); the license renewal GEIS (chapter 7;
- 22 NRC 1996); and Chapter 7 of this draft supplemental environmental impact statement (SEIS).
- These analyses either directly address or bound the environmental impacts of decommissioning
 whenever CP&L ceases operating HNP.
- The aforementioned documents do not, however, address environmental impacts that occur after plant shutdown and before the actual decommissioning process begins. In the following section, NRC staff considers the immediate impacts from plant shutdown. The impacts are summarized in Table 8-1.
- 29 Land Use

Onsite land use would not be affected immediately by the cessation of operations. Plant
 structures and other facilities would likely remain in place until decommissioning. CP&L
 plans to keep transmission lines associated with the project in service after the plant stops
 Draft NUREG-1437, Supplement 33
 8-2

operating. As a result, maintenance of the rights-of-way would continue as before. Since
the NRC staff concluded in Chapter 4 that continued operations would have a SMALL
impact on land use, and as plant shutdown would have little or no immediate effect on land
use practices, the NRC staff concludes that the impacts to land use from plant shutdown
would be SMALL.

6 • Ecology

7 Ecology would be minimally affected by plant shutdown. HNP utilizes a cooling tower rather 8 than once-through cooling, which makes aquatic ecology impacts from operations SMALL. 9 CP&L would continue to maintain Harris Reservoir after shutdown. CP&L staff may allow 10 access to the auxiliary reservoir following shutdown, which would increase fishing pressure 11 on this impoundment and may introduce invasive species. Impacts to ecology in the 12 auxiliary reservoir, though, would probably not be noticeable. Decreased withdrawals from 13 Harris Reservoir may increase flows to Buckhorn Creek and the Cape Fear River. These 14 effects would be positive, though also likely SMALL. CP&L would continue to use HNP's transmission lines and maintain right-of-way corridors. CP&L would generally continue to 15 16 maintain the site until decommissioning. Since NRC staff determined that continued 17 operation of HNP into the license renewal term would have SMALL impacts to ecology, and since few changes would occur to ecological resources following shutdown, the NRC staff 18 19 concludes that ecological impacts from shutdown of the plant would be SMALL.

20 • Water Use and Quality—Surface Water

21 When the plant stops operating, consumptive water use for cooling tower makeup would 22 immediately decrease and HNP would discharge much less blow-down water to Harris 23 Reservoir. As CP&L would maintain Harris Reservoir even in the event of plant shutdown, 24 this net reduction in consumptive water use would increase the amount of water flowing out 25 of Harris Reservoir and into Buckhorn Creek, as well as to the Cape Fear River. This would 26 have a positive impact to surface water use and quality. Since NRC staff determined in 27 Chapter 4 that continued operation would have a SMALL impact on surface water quality 28 and use, cessation of a portion of these impacts would also be SMALL.

29 • Water Use and Quality—Groundwater

HNP currently relies on surface water from Harris Reservoir for all domestic, process, and
 makeup water. Though construction crews developed 20 wells between 1973 and 1981,
 none of the wells remain in use. If CP&L shuts the plant down, it is possible that water flows
 out of Harris Reservoir and into Buckhorn Creek would increase, and groundwater recharge
 from the stream may also increase. It is unlikely, however, that this effect would be
 noticeable. Since NRC staff determined in Chapter 4 that continued operation of HNP
 December 2007
 8-3
 Draft NUREG-1437, Supplement 33

Alternatives

would have no impact on groundwater resources, a small, positive impact from plant
 shutdown would result in a SMALL overall impact to groundwater use and quality from plant
 shutdown.

4 • Air Quality

5 When the plant stops operating, there would be a reduction in emissions from activities 6 related to plant operation such as use of diesel generators and workers' vehicles. In 7 Chapter 4, NRC staff determined that these emissions would have a SMALL impact on air 8 quality during the renewal term. Therefore, if the emissions decrease, the impact to air 9 quality would also decrease and would be SMALL.

10 • Waste

When the plant stops operating, it would stop generating high-level waste, and it would generate fewer low-level and mixed waste from plant operation and maintenance. Since the NRC staff determined in Chapter 6 that continued low-level and mixed waste generation would have a SMALL impact, a reduction in waste generation would have an even smaller impact. Therefore, the NRC staff concludes that waste impacts from plant shutdown would be SMALL, and less than during operation.

17 • Human Health

18 After shutdown the plant would release smaller amount of radioactive gaseous and liquid 19 materials to the environment than it did while operating. In addition, the variety of potential 20 accidents at the plant would decline to a limited set associated with shutdown events and 21 fuel handling. Since NRC staff determined in Chapter 4 that continued plant operations 22 would have a SMALL impact on human health, and since NRC staff also determined in 23 Chapter 5 that potential accidents during the renewal term would have a SMALL impact, 24 then reducing the amounts of gaseous and liquid releases while simplifying and limiting the 25 types of potential accidents the plant may experience would further reduce impacts to 26 human health. Impacts to human health from plant shutdown, then, are SMALL.

27 • Socioeconomics

There would be immediate socioeconomic impacts associated with the shutdown of the
plant because of the reduction in staff at the plant. These effects would likely not be
noticeable, however, given the region's rapid growth rate and variety of economic activities.
Decommissioning activities or construction and operation of an alternative at the current site
would offset these impacts. There also may be an immediate, though relatively small,

Draft NUREG-1437, Supplement 33

December 2007

1 reduction in property tax revenues for Wake County, which could also be offset by an

2 alternative. In Chapter 4, the NRC staff determined that continued plant operations would

3 have no effect on socioeconomics. Since the socioeconomic effects of plant shutdown

4 would likely not be noticeable, plant shutdown would have a SMALL impact. See

5 Appendix J to NUREG-0586, Supplement 1 (NRC 2002), for additional discussion of the

6 potential socioeconomic impacts of plant decommissioning.

7 • Transportation

8 Cessation of operations would be accompanied by reduced traffic in the vicinity of the plant. 9 This reduction occurs largely because the post-shutdown workforce would be smaller than 10 the operating workforce. Shipments of materials to and from the plant would also decrease. 11 As the NRC staff determined in Chapter 4 that continued operational transportation impacts 12 would have a SMALL impact, a reduction in these effects means that impacts remain 13 SMALL if the plant shuts down.

14 • Aesthetics

Plant structures and other facilities are likely to remain in place until decommissioning.
 Plumes from the cooling tower would cease or greatly decrease after shutdown. Therefore,

17 the NRC staff concludes that the aesthetic impacts of plant closure would be SMALL.

18 • Historic and Archaeological Resources

Onsite lands and underlying archaeological resources would not be affected immediately by
 shutdown, as plant structures and other facilities are likely to remain in place until
 decommissioning. CP&L would continue to operate the plant's transmission lines and
 maintain Harris Reservoir. Transmission line right-of-way maintenance would continue. As
 NRC staff determined in Chapter 4 that these practices would have a SMALL impact on
 historic and archaeological resources, then continuation of these practices after plant
 shutdown would also have SMALL impacts.

26 • Environmental Justice

Impacts on minority and low-income populations due to the shutdown of HNP would depend
on the number of jobs and the amount of tax revenue lost to the communities surrounding
the power plant. Closure of HNP would reduce the overall number of jobs and tax revenue
generated in the region that was directly and indirectly attributed to plant operations.
However, given the rapid economic growth of Wake County and the Raleigh-Durham area, it
is likely that these losses would be replaced by the development of new businesses and

December 2007

Draft NUREG-1437, Supplement 33

Alternatives

new sources of tax revenue in the region. Since CP&L's tax payments represent a small
 percentage of Wake County's total annual property tax revenue, it is unlikely that social
 services would be seriously affected. Therefore, minority and low-income populations in the
 vicinity of HNP would not likely experience any disproportionately high and adverse
 socioeconomic impacts from the shutdown of HNP.

The environmental effect of plan shutdown would reduce the amount of operational impacts
 on the environment. Therefore, minority and low-income populations in the vicinity of HNP
 would not likely experience any disproportionately high and adverse environmental impacts
 from the shutdown of HNP.

Impact Category	Impact	Comment	
Land Use	SMALL	Impacts are expected to be SMALL because plan shutdown is not expected to result in changes to o or offsite land use.	
Ecology	SMALL	Impacts from shutdown are expected to be SMAL because aquatic impacts are generally reduced a terrestrial impacts are not expected because there would not be any land use or maintenance change	nd e
Water Use and Quality— Surface Water	SMALL	Impacts are expected to be SMALL because surfative water intake and discharges would decrease.	ace
Water Use and Quality— Groundwater	No Change	The current plant uses no groundwater and no mo would be extracted if CP&L shuts the plant down.	
Air Quality	SMALL	Impacts are expected to be SMALL because emis related to plant operation and worker transportation would decrease.	
Waste	SMALL	Impacts are expected to be SMALL because gene of high-level waste would stop, and generation of level and mixed waste would decrease.	
Human Health	SMALL	Impacts are expected to be SMALL because radiological doses to workers and members of the public, which are currently within regulatory limits, would be reduced.	
Socioeconomics	SMALL	Impacts are expected to be SMALL because of sr relative decreases in employment and tax revenue Regional growth would likely offset most, if not all impacts.	es.
Socioeconomics (Transportation)	SMALL	Impacts are expected to be SMALL because of th decrease in commuter traffic to the plant.	ie
Aesthetics	SMALL	Impacts are expected to be SMALL because plan	ıt
Draft NUREG-1437, Supplen	nent 33	8-6 Decembe	er 200

Table 8-1. Summary of Environmental Impacts of the No-Action Alternative

Impact Category	Impact	Comment		
		structures would remain in place.		
Historic and Archaeological Resources	SMALL	Impacts are expected to be SMALL because shutdown of the plant would not change land use or disturbance.		
Environmental Justice	SMALL	Impacts are expected to be SMALL because plant shutdown is unlikely to disproportionately affect minority or low-income populations.		

1 8.2 <u>Alternative Energy Sources</u>

In this section, NRC staff discusses the environmental impacts of alternatives to license renewal that would meet system energy needs after the expiration of HNP's current license or whenever CP&L elects to cease operating HNP. These alternatives include alternate sources of electric power (generation alternatives and purchased power), as well as an equivalent amount of conservation. If NRC renews the HNP operating license, the decision of whether to continue operating HNP or whether to rely on an alternative is left to Progress Energy and state-level energy decision makers.

- 9 The NRC staff considers the following generation alternatives in detail:
- Supercritical coal-fired generation at the HNP site and at an alternate site (Section 8.2.1)
- Integrated gasification combined-cycle coal-fired generation at the HNP site and at an alternate site (Section 8.2.2)
- Natural gas combined-cycle generation at the HNP site and at an alternate site
 (Section 8.2.3)
- New nuclear generation at the HNP site and at an alternate site (Section 8.2.4)
- 16 The NRC staff considers the following non-generation alternatives to license renewal in detail:
- Utility-sponsored conservation programs (Section 8.2.5)
- 18 Purchased power (Section 8.2.6)

The order of alternatives does not imply which alternatives the NRC staff considers most likelyor most environmentally benign.

21 The NRC staff addresses other alternatives considered and found not to be reasonable

22 replacements for HNP in Section 8.2.7. Section 8.2.8 presents the environmental impacts of a

23 combination of generation and conservation alternatives. This combination includes several

24 alternatives that the NRC staff determined to be insufficient as stand-alone alternatives to HNP

25 license renewal.

1 Each year the Energy Information Administration (EIA), a branch of the U.S. Department of

2 Energy (DOE), issues the updated Annual Energy Outlook (AEO). The AEO is a forecasting

3 document that analyzes trends and issues in energy production, supply, and consumption in

order to project future energy developments. The projections in the AEO vary from year to year
 based on current events. Its comprehensiveness and policy-neutrality is unique among

based on current events. Its comprehensiveness and policy-neutrality is unique among
 forecasting documents. In the *Annual Energy Outlook 2007 with Projections to 2030*, EIA

projects a continued nationwide increase in energy consumption and generating capacity

8 (DOE/EIA 2007). Early in this period, through 2010, EIA projects that gas-fired combined-cycle

9 or combustion turbine technology will account for most generating capacity additions. As

10 natural gas prices increase, coal-fired generation begins to account for the largest share of

11 capacity additions. EIA projects that coal will account for the majority (54%) of new capacity

12 through 2030. EIA also projects that advanced coal technologies, like coal-fueled integrated

13 gasification combined-cycle generation, will decline in cost relative to improved natural-gas-fired

14 combined-cycle technologies. EIA projections indicate that U.S. generators will increase total

15 nuclear and renewable generation capacity throughout the forecast term, due partly to tax

16 credits and other incentives. As a proportion of installed capacity, however, nuclear generation

17 will decrease slightly through 2030, while renewables' share will remain relatively constant

18 (DOE/EIA 2007). EIA indicates that changes in electricity generation costs, which are highly

19 dependent on emissions-control costs, will drive utilities' choices in generating technologies.

20 EIA asserts that oil-fired plants will account for virtually no new generation capacity in the U.S.

21 through 2030, and furthermore projects a 0.6% annual decrease in electric sector oil

22 consumption because of higher fuel costs and lower efficiencies relative to other technologies

23 (DOE/EIA 2007). Given EIA's analysis, NRC staff will not consider an oil-fired alternative for

24 HNP.

25 HNP has a net rating of 900 megawatts electric output (MWe) net. To simplify alternatives

26 analysis in the HNP ER, CP&L developed a set of fossil-fueled alternatives that would

approximately, but not exactly, replace this capacity (Progress Energy 2006b). CP&L selected

alternative capacity based on the commercially available combined-cycle gas generators that

29 would best approximate HNP's capacity. After reviewing several manufacturers' product lines

30 (e.g., Siemens and General Electric), NRC staff determined that CP&L's approximation of 879

31 MWe provides an adequate estimate of potential environmental impacts and also noted that this

32 approximation may understate impacts by approximately 2.4% in cases where plant output and

environmental impact correlate directly and linearly. NRC staff also employed this capacity as a
 suitable approximation of both supercritical and integrated gasification combined-cycle coal-

54 suitable approximation of both superchitical and integrated gasification (

35 fired alternatives.⁽²⁾

 ⁽²⁾ While supercritical coal-fired plants rely on conventional boiler technology operated at higher pressures and temperatures, integrated gasification combined-cycle (IGCC) plants use coal (or other solid or liquid feedstocks) to produce syngas that burns in a combined-cycle plant similar to that used for Draft NUREG-1437, Supplement 33
 8-8

1 In the HNP ER, CP&L identified several possible alternatives, all of which would be constructed 2 at the current HNP site. Given that the current site includes approximately 4370 ha (10,800 ac), 3 of which 1680 ha (4150 ac) is Harris Reservoir, (Progress Energy 2006b) as well as cooling 4 water, plant auxiliary buildings and infrastructure, and transmission lines, NRC staff believes 5 that the HNP site allows adequate area for construction of all proposed alternatives. CP&L also 6 owns additional land around the HNP site that it does not consider part of the site. NRC staff 7 notes that CP&L's potential plans for two additional nuclear units at the site would raise the 8 reservoir level to flood an additional 1540 ha (3800 ac). Even if CP&L raises the Harris 9 Reservoir level to support two potential new nuclear plants onsite, NRC staff believes sufficient 10 land would exist to construct an alternative to the existing unit, though it may be necessary to 11 convert nearby CP&L-owned land to plant use to support some of the more land-intensive 12 alternatives. In addition to considering impacts from alternatives at the HNP site, the NRC staff 13 will also generally characterize impacts for alternate sites.

14 8.2.1 Supercritical Conventional Coal-Fired Generation

In this section, NRC staff analyzes a new supercritical coal-fired boiler, the first of two coal-fired alternatives. Supercritical coal-fired plants are similar to conventional coal boilers, except they operate at slightly higher temperatures and higher pressures, which allows for greater thermal efficiency. Supercritical coal-fired boilers are commercially proven and represent an increasing proportion of new coal-fired power plants. In Section 8.2.2, NRC staff presents the second coalfired alternative, a new integrated gasification combined-cycle (IGCC) coal-fired plant.

NRC staff considers constructing a supercritical coal-fired power plant at both the HNP site and at an alternate site. Construction of a coal-fired plant at an alternate site may necessitate the construction of new transmission lines to transmit power to CP&L's system. Transmission line length would vary with distance to suitable existing lines. In addition, construction at an alternate site would necessitate the construction of an appropriate railroad spur (or other transportation infrastructure) for coal and lime deliveries.

27 NRC staff has re-evaluated CP&L's analysis assuming a better plant efficiency or heat rate of 28 8844 British thermal units (BTU) of heat per kilowatt-hour (kWh), the value EIA reports as the 29 heat rate for new, scrubbed coal plants in 2005, the most recent year for which NRC staff identified data (DOE/EIA 2006b). This would reduce by approximately 13.3% the level of 30 31 emissions CP&L calculated in the HNP ER for some impact areas. NRC staff accepts CP&L's 32 proposed coal-fired alternative configuration, which consists of two 439.5 MWe net coal-fired 33 units (approximately 468 MW gross electric power each, assuming 6% onsite power 34 consumption). NRC staff notes that this may understate some impacts, like air emissions, by

natural gas. Thus, an approximation of this sort is also necessary for the IGCC alternative. Boilerbased coal plants of this size are typically built-to-specifications.

- 1 2.4% versus a plant equal in output to HNP. The NRC staff compared this information to
- 2 environmental impact information in the GEIS, as well as to reference information available from
- 3 EIA, the Environmental Protection Agency (EPA), and electric industry sources.
- 4 Although the operating license renewal period is only 20 years, NRC staff analyzed the impact
- 5 of operating the coal-fired alternative for 40 years, as this is a reasonable projection of the
- 6 operating life of a coal-fired plant. This means that only half of certain impacts (land use for
- 7 waste disposal and coal mining, for example) are directly attributable to the 20 year license
- 8 renewal period.
- 9 The supercritical coal-fired plant, with a gross output of slightly more than 935 MWe would
- 10 consume approximately 2.27 million metric tons (MT) (2.50 million tons) per year of pulverized
- bituminous coal with an ash content of approximately 11.6 percent (based on averages for
- 12 North Carolina coal consumption) (EIA/DOE 2006c) and sulfur content of 0.88 percent. As in
- 13 Progress Energy's analysis, NRC staff assumed a capacity factor⁽³⁾ of 0.85 for the supercritical
- 14 coal-fired alternative (Progress Energy 2006b).
- At the HNP site, a coal-fired alternative would likely receive coal and lime (used to scrub sulfur oxides from flue gases) by rail. The coal-fired option would require approximately 5 coal unit trains per week (assuming each train has 100 cars with 100 tons of coal per car). CP&L would
- 18 have to improve HNP's existing rail spur to allow for these deliveries. Impacts from improving
- 19 the rail spur would be SMALL, as the area is already disturbed and used for industrial purposes.
- In evaluating the supercritical coal-fired alternative, the NRC staff assumed that a new plant
 located at either the HNP site or an alternate site would use a closed-cycle cooling system, like
 the current HNP unit does. NRC staff discusses the overall impacts of the supercritical coal-
- fired generating alternative in the following sections and summarizes these impacts in
- 24 Table 8-2. The extent of impacts at an alternate site would depend on the location and
- characteristics of the particular site selected.
- 26 Land Use
- A supercritical coal-fired alternative would use the existing facilities and infrastructure at the HNP site to the extent practicable, limiting the amount of new construction. This alternative may be able to use the existing cooling tower system, switchyard, offices, and transmission line rights-of-way. Much of the land the new plant may use has been previously disturbed.

⁽³⁾ The capacity factor is the ratio of electricity generated, for the period of time considered, to the energy that could have been generated at continuous full-power operation during the same period.

1 In the GEIS (NRC 1996), NRC staff noted that workers would need to convert roughly 2 700 ha (1700 ac) of land to industrial uses to support a 1000 MWe coal-fired plant. Since 3 some of this area includes space for offices, parking lots, and other auxiliary structures that 4 would be reused from the existing plant, an alternative on the HNP site would require much 5 less land than at a previously undeveloped site. A coal-fired alternative at the HNP site 6 would likely require several hundred acres for new structures, rather than the 655 ha 7 (1590 ac) the GEIS would indicate. CP&L, for example, estimated 102 ha (250 ac) in the 8 HNP ER. Mining operators would create additional land-use changes offsite in an 9 undetermined coal-mining area to supply coal for the plant. Assuming a mix of coal supply 10 similar to North Carolina's current coal supply, this land disturbance would occur mostly in West Virginia (EIA/DOE 2006c). In the GEIS, the NRC staff estimated that supplying coal to 11 12 a 1000 MWe plant would disturb approximately 8900 ha (22,000 ac) of land for mining the coal and disposing of the wastes during the 40-year operational life. A coal-fired alternative 13 14 to replace HNP would thus require approximately 8321 ha (20,600 ac) of land, 59.9 ha 15 (148 ac) of which the plant would use for onsite waste disposal over the 40 year life⁽⁴⁾. Coal 16 mining would likely take place in existing coal-mining regions and in accordance with 17 applicable mining regulations. Partially offsetting this offsite land use would be the 18 elimination of the need for uranium mining to supply fuel for HNP. In the GEIS, the NRC staff estimated that approximately 400 ha (1000 ac) would be affected for mining the 19 20 uranium and processing it during the operating life of a 1000 MW nuclear power plant. 21 Depending on when this land area would be needed, it would be possible that some would 22 include areas previously disturbed by nuclear plant structures removed after shutdown or 23 decommissioning, thus minimizing the extent to which any additional land would be 24 required. Should CP&L move ahead with potential plans to construct new nuclear units on 25 the HNP site, a coal-fired alternative may disturb areas that CP&L may not have previously 26 disturbed because the nuclear units would be built first and use the area the coal plant 27 otherwise may have used. Impacts from converting several hundred acres onsite, as well 28 as up to 8321 ha (20,600 ac) for coal and limestone mining and disposal of coal waste, 29 would occur mostly in previously disturbed areas or in existing mining land. NRC staff estimates that these impacts would be LARGE. Improving the rail spur to allow frequent 30 31 coal and lime deliveries would incur short-lived impacts along the existing rail corridor. 32 These impacts would be SMALL. The overall impact on land use of a coal-fired generating 33 unit at the existing HNP site would be best characterized as LARGE, and would be greater 34 than the operating license renewal alternative.

Construction of the coal-fired generation alternative at an alternate site would impact up to 655 ha (1617 ac) for plant structures (NRC 1996) and 8321 ha (20,600 ac) for mining and waste disposal (59.9 ha [148 ac] of which would occur onsite for waste disposal), and

⁽⁴⁾ Only half of the land area needed for mining and by-product disposal is directly attributable to providing an alternative to renewing HNP's operating license for 20 years.

impacts would be LARGE due not only to plant structures, but also construction of a rail
 spur, transmission lines, and their respective rights-of-way.

3 • Ecology

Locating a coal-fired plant at the HNP site would affect ecological resources, but existing
site maintenance practices and the site's industrial nature would minimize additional impacts
from a new supercritical coal-fired plant. Plant structures, coal storage, and waste disposal
would create SMALL to MODERATE impacts. At an alternate site, constructing
transmission lines and a rail spur would incur additional impacts, which would be
MODERATE to LARGE, depending on the length of corridors required.

Aquatic impacts of a supercritical coal-fired alternative would likely be similar to the impacts
of the existing HNP, as the on-site option would make use of the existing plant's cooling,
intake, and outflow structures. The lower heat rate of the coal-fired alternative compared to
the existing nuclear unit means that less water would be consumed for cooling and
blowdown than in the license renewal alternative. Since continued operation of the existing
HNP unit would result in SMALL impacts to aquatic ecology, the supercritical coal-fired
option would also result in a SMALL impact.

A coal plant at an alternate site would likely also make use of cooling towers, and would
 incur similar aquatic impacts, which would range from SMALL to MODERATE, depending on
 characteristics of the water body used for cooling makeup.

Impact		HNP Site	Alternate Site	
Category	Impact	Comments	Impact	Comments
Land Use	MODERATE	Uses several hundred acres for plant and waste disposal, though much of this would have been previously disturbed; additional offsite land impacts for coal and limestone mining affects thousands of acres.	MODERATE to LARGE	Uses approximately 714 ha (1770 ac) for plant, offices, parking, and waste disposal; additional impacts from transmission line, and rail spur, as well as coal and limestone mining.
Ecology	SMALL to MODERATE	Uses undeveloped areas at current HNP site, plus existing rail and transmission corridors; impacts also dependent on land used for coal and limestone mining.	MODERATE to LARGE	Impact depends on location and ecology of the site, surface water body used for intake and discharge, and transmission line and rail routes; may cause habitat loss and fragmentation, as well as reduced productivity and biological diversity; impact also dependent on coal and limestone mining.
Water Use and Quality—Surface Water	SMALL	Uses existing cooling tower system, while reduced heat rate means the supercritical coal-fired alternative requires less water than the existing plant.	SMALL to MODERATE	With closed-cycle cooling, the impact would likely be SMALL, though it would depend on the volume of water withdrawn and discharged and the characteristics of the surface water body; impacts would be MODERATE.
Water Use and Quality— Groundwater	SMALL	A new plant onsite would likely continue to rely on Harris Reservoir for all water.	SMALL to MODERATE	Impacts would depend on the volume of water withdrawn and discharged and the characteristics of the aquifers, though groundwater would not likely be used for cooling tower makeup purposes.

Table 8-2. Summary of Environmental Impacts of Coal-Fired Generation at HNP Site and an Alternate Site Using Closed-Cycle Cooling

Impact Category	HNP Site		Alternate Site		
	Impact	Comments	Impact	Comments	
Air Quality	MODERATE	Sulfur oxides 1900 MT/yr (2090 tons/yr)	MODERATE	Potentially the same impacts as the Harris site, although pollution-control standards may vary.	
		 Nitrogen oxides 567 MT/yr (625 tons/yr) 			
		 Total suspended particulates 132 MT/yr (145 tons/yr) 			
		 PM₁₀ 30.3 MT/yr (33.4 tons/yr) 			
		 Carbon monoxide 567 MT/yr (625 tons/yr) 			
		 Small amounts of mercury and other hazardous air pollutants. 			
Waste	MODERATE	Total waste production would be approximately 249,000 MT/yr (274,000 tons/yr) of ash (after some is recycled) and scrubber sludge requiring approximately 59.9 ha (148 ac) for disposal during the 40-year life of the plant. The plant would also generate relatively small amounts of conventional, hazardous, and universal wastes during operation.	MODERATE	Same impacts as at HNP site; waste disposal constraints may vary.	
Human Health	SMALL	Impacts are uncertain, but considered SMALL as the plant would comply with health-informed standards in the Clean Air Act and other relevant emissions regulations.	SMALL	Similar impacts to those at the HNP site.	

Impact		HNP Site	Alternate Site		
Category	Impact	Comments	Impact	Comments	
Socioeconomics	SMALL to MODERATE	During construction, impacts would be SMALL to MODERATE. Up to 2340 workers would be onsite during the peak period of the 4-year construction period, followed by a reduction from the current HNP work force of 720 to 234. Tax base would generally be preserved in Wake County. Impacts during operation would be SMALL.	SMALL to LARGE	Construction impacts depend on location, but would be LARGE if the plant is located in an area that is rural or is growing less quickly than areas near the HNP site. Wake and surrounding counties may lose tax revenue and employment, though economic growth would likely offset much of this loss. Impacts at a site near to an urban area may be SMALL.	
Socioeconomics (Transportation)	SMALL to MODERATE	Transportation impacts would likely be SMALL to MODERATE, primarily with construction activities.	SMALL to LARGE	Transportation impacts could be SMALL to LARGE, primarily during construction.	
		For rail transportation of coal and lime, the impact would likely be SMALL, depending on the routing of coal trains.		For rail transportation of coal and lime, the impact is likely to be SMALL, but dependent on the routing of coal trains.	
Aesthetics	thetics SMALL to Aesthetic impact due to plant MODERATE to Units and stacks would be SMALL to MODERATE given current site usage and structures. Rail transportation of coal and lime would likely have SMALL to MODERATE aesthetic impacts, depending on rail traffic routing and noise effects.	units and stacks would be SMALL to MODERATE given current site usage and	MODERATE to LARGE	The greatest impacts would be from new transmission lines, plant stacks, and rail lines to transport coal and lime. Impacts range from	
			MODERATE to LARGE depending on the nature of the site.		
		Plant noise impact would be SMALL given the size and usage of the HNP site.			

Impact	HNP Site		Alternate Site		
Category	Impact	Comments	Impact	Comments	
Historic and Archeological Resources	SMALL	Most construction would affect previously developed parts of the HNP site; a cultural resource inventory and mitigation measures would minimize any impacts on previously undeveloped lands.	SMALL to MODERATE	An alternate location would necessitate cultural resource studies; construction would likely avoid highly sensitive areas. Impacts likely would be managed or mitigated.	
Environmental Justice	SMALL	Impacts on minority and low- income communities would be similar to those experienced by the population as a whole, which are SMALL. Some additional impacts on rental housing may occur during construction, though these likely would not be noticeable.	SMALL to MODERATE	Impacts would vary depending on population distribution and location of the site.	

1 • Water Use and Quality

Surface Water. NRC staff assumes that the coal-fired generation alternative at the HNP
 site would use the existing cooling tower system and rely on Harris Reservoir for all its water
 needs. Given the supercritical coal-fired alternative's heat rate, it would use less cooling
 makeup water than the existing HNP unit, and discharge smaller volumes of tower
 blowdown to Harris Reservoir. Surface-water impacts would be SMALL, and slightly smaller
 than the proposed action.

8 The supercritical coal-fired alternative at an alternate site would likely use a closed-cycle 9 cooling system with cooling towers. For alternate sites, impacts on the surface water would 10 depend on the volume of water needed for makeup volume discharge and the 11 characteristics of the water body. Intake from and discharge to any surface body of water 12 would be regulated by the North Carolina Department of Environment and Natural 13 Resources (NCDENR), Division of Water Quality. These impacts would range from SMALL 14 to MODERATE.

Groundwater. HNP currently uses no groundwater. A coal-fired alternative on the Harris
site would likely continue to rely on Harris Reservoir for all water needs. Disposal of coal
wastes, however, could have an impact on groundwater resources, especially if onsite
disposal results in any leakage to groundwater. NRC staff expects, however, that the
wastes would be handled in accordance with state and Federal law. This would keep
impacts SMALL.

Draft NUREG-1437, Supplement 33 8-16

- 1 At an alternate site, impacts to groundwater would depend on the extent to which the plant
- 2 would utilize groundwater, though NRC finds it unlikely that a coal-fired plant would depend
- on groundwater for cooling purposes. Given that a plant would likely use groundwater only
 for domestic and some service purposes, the impact could be SMALL to MODERATE,
- 4 Ior domestic and some service purposes, the impact of 5 depending on the nature of the aquifers used
 - 5 depending on the nature of the aquifers used.
 - 6 Air Quality

The air-quality impacts of coal-fired generation can be substantial and include emissions of
 sulfur oxides (SO_x), nitrogen oxides (NO_x), particulates, carbon monoxide, hazardous air
 pollutants such as mercury, and naturally occurring radioactive materials. Many of these
 pollutants, however, can be effectively controlled by various technologies.

11 Currently, Wake County and the neighboring counties of Johnston, Chatham, Durham, 12 Franklin and Nash exceed Federal ozone standards, as so are nonattainment areas for 13 ozone under the Clean Air Act (EPA 2007b). These counties are either in attainment or 14 unclassified for other criteria pollutants⁽⁵⁾ (EPA 2007b). A new supercritical coal-fired plant 15 located in an ozone nonattainment area would need to purchase emissions credits from 16 existing emitters of ozone-causing chemicals, including NO_x.

17 A new supercritical coal-fired generating plant located at the HNP site would need a Non-18 Attainment Area permit and a Title V operating permit under the Clean Air Act. A new coal-19 fired generating plant would also need to comply with the new source performance 20 standards for coal-fired plants set forth in 40 CFR 60 Subpart D(a). The standards establish 21 limits for particulate matter and opacity (40 CFR 60.42(a)), SO₂ (40 CFR 60.43(a)), and NO_x 22 (40 CFR 60.44(a)). A coal-fired power plant constructed elsewhere in North Carolina or 23 CP&L's territory would need to comply with applicable provisions of the Clean Air Act, as well, based on those areas attainment statuses. 24

25 Section 169A of the Clean Air Act (42 USC 7491) establishes a national goal of preventing 26 future and remedying existing impairment of visibility in mandatory Class I Federal areas 27 when impairment results from man-made air pollution. EPA issued a new regional haze rule 28 in 1999 (64 FR 35714) (EPA 1999). The rule specifies that for each mandatory Class I 29 Federal area located within a state, the State must establish goals that provide for 30 reasonable progress towards achieving natural visibility conditions. The reasonable 31 progress goals must provide for an improvement in visibility for the most-impaired days over 32 the period of the implementation plan and ensure no degradation in visibility for the leastimpaired days over the same period (40 CFR 51.308(d)(1)). If a coal-fired plant were 33

⁽⁵⁾ Listed criteria pollutants are particulate matter, ground-level ozone, carbon monoxide, sulfur oxides, nitrogen oxides, and lead.

- 1 located close to a mandatory Class I area, additional air pollution control requirements 2 would be imposed. North Carolina contains five Class I areas, one of which. Swanguarter 3 Wilderness Area, is potentially downwind of a coal-fired alternative at HNP (EPA 2007a). 4 Swanquarter, however, is approximately 298 km (185 mi) from the HNP site, and thus is 5 unlikely to be affected by a coal-fired alternative. A coal-fired alternative located near 6 Swanguarter or any of North Carolina's other Class 1 Areas may need to install additional 7 emissions controls. EPA more generally protects visibility with regulations in 40 CFR 51, 8 Subpart P.
- In addition to Clean Air Act regulations, North Carolina restricts utilities' aggregate emissions
 of NO_x and SO_x from coal-fired power plants (NC General Statutes 143-215.107D; known
 as the "Clean Smokestacks Act"). To date, CP&L has met the aims of the legislation by
 installing emissions controls technologies at older coal-fired plants (NCDENR and NCUC
 2006). Constructing a new coal-fired power plant may result in emissions levels that require
 CP&L to install emissions controls on older coal-fired power plants in order to remain in
 compliance with the law.
- 16 The supercritical coal-fired alternative would produce the following quantities of air 17 pollutants:
- 18 **Sulfur oxides emissions.** This coal-fired alternative at the HNP site would likely use wet, 19 lime-based scrubbers to remove SO_x . EPA indicates that this technology can remove up to 20 95% of SO_x from flue gases (EPA 1998a). NRC staff projects total SO_x emissions would be 21 1900 MT (2090 tons) per year.
- 22 SO_x emissions from a new coal-fired power plant would be subject to the requirements in 23 Title IV of the Clean Air Act. Title IV was enacted to reduce emissions of SO₂ and NO_x, the 24 two principal precursors of acid rain, by restricting emissions of these pollutants from power 25 plants. Title IV caps aggregate annual power plant SO₂ emissions and imposes controls on 26 SO₂ emissions through a system of marketable allowances. EPA issues one allowance for 27 each ton of SO₂ that a unit is allowed to emit. New units do not receive allowances, but are 28 required to have allowances to cover their SO₂ emissions. Owners of new units must 29 therefore purchase allowances from owners of other power plants or reduce SO₂ emissions 30 at other power plants they own. Allowances can be banked for use in future years. Thus, 31 provided a new coal-fired power plant is able to purchase sufficient allowances to operate, it 32 would not add to net regional SO₂ emissions, although it might do so locally.
- North Carolina's Clean Smokestacks Act restricts utility-level aggregate emissions of SO_x
 from coal-fired power plants. A new coal-fired power plant in North Carolina may result in
 emissions levels that require CP&L to reduce emissions from other, older power plants.
- Nitrogen oxides emissions. This new coal-fired plant would likely use a variety of NO_x control technologies, including low-NO_x burners, overfire air, and selective catalytic

Draft NUREG-1437, Supplement 33 8-18

1 reduction. EPA notes that when these emissions controls are used in concert, they can 2 reduce NO_x emissions by up to 95% (EPA 1998a), for total annual emissions of 577 MT 3 (625 tons).

Section 407 of the Clean Air Act establishes technology-based emission limitations for NO_x
emissions. A new coal-fired power plant would be subject to the new source performance
standards for such plants as indicated in 40 CFR 60.44a(d)(1). This regulation, issued on
September 16, 1998 (63 FR 49453) (EPA 1998b), limits the discharge of any gases that
contain nitrogen oxides (expressed as NO₂) in excess of 200 nanograms (ng) per joule (J) of
gross energy output (equivalent to 1.6 lb/MWh), based on a 30-day rolling average.

NRC staff estimates that the total annual NO_x emissions for a new coal-fired power plant
 would be approximately 11.2 percent of the new source performance standard emission
 rate. As HNP is located in an ozone non-attainment area, the plant operator would need to
 purchase emissions allowances to offset this amount of emissions.

EPA further restricts the total amount of NO_x that can be emitted on a State level basis. In
the 2007 ozone season (May 1–September 30) North Carolina may emit 150,000 MT
(165,306 tons) of NO_x. A new coal-fired power plant would need to offset emissions
through credit purchases or from a set-aside pool.

North Carolina's Clean Smokestacks Law restricts utility-level aggregate emissions of NO_x
 from coal-fired power plants. A new coal-fired power plant in North Carolina may result in
 emissions levels that require CP&L to reduce emissions from other coal-fired power plants.

21 **Particulate emissions.** This new coal-fired power plant would use fabric filters or 22 electrostatic precipitators to remove particulates from flue gases. CP&L indicates that these 23 technologies, in concert with emissions controls, would remove 99.9% of particulate matter 24 (Progress Energy 2006b). EPA notes that filters or precipitators are each capable of 25 removing in excess of 99% of particulate matter, and that SO₂ scrubbers further reduce 26 particulate matter emissions (EPA 1998a). As such, NRC staff believes CP&L's removal 27 factor is appropriate. Based on this, the new supercritical coal-fired plant would emit 28 132 MT (145 tons) of total suspended particulates and approximately 30.3 MT (33.4 tons) of particulate matter having an aerodynamic diameter less than or equal to 10 microns (PM₁₀) 29 (40 CFR 50.6) annually. In addition, coal-handling equipment would introduce fugitive 30 31 particulate emissions.

During the construction of a coal-fired plant, on-site activities would generate fugitive dust.
 In addition, vehicles and motorized equipment would create exhaust emissions during the
 construction process. These impacts would be intermittent and short-lived, however. In
 addition, to minimize dust generation, construction crews would use applicable dust-control
 measures.

8-19

Carbon monoxide emissions. Based on EPA emission factors (EPA 1998a), NRC staff
 estimates that the total carbon monoxide emissions would be approximately 567 MT
 (625 tons) per year.

4 Hazardous air pollutants including mercury. In December 2000, EPA issued regulatory 5 findings on emissions of hazardous air pollutants from electric utility steam-generating units 6 (EPA 2000b). EPA determined that coal- and oil-fired electric utility steam-generating units 7 are significant emitters of hazardous air pollutants. Coal-fired power plants were found by 8 EPA to emit arsenic, beryllium, cadmium, chromium, dioxins, hydrogen chloride, hydrogen 9 fluoride, lead, manganese, and mercury (EPA 2000). EPA concluded that mercury is the 10 hazardous air pollutant of greatest concern. EPA found that (1) there is a link between coal 11 consumption and mercury emissions; (2) electric utility steam-generating units are the 12 largest domestic source of mercury emissions; and (3) certain segments of the 13 U.S. population (e.g., the developing fetus and subsistence fish-eating populations) are 14 believed to be at potential risk of adverse health effects due to mercury exposures resulting 15 from consumption of contaminated fish (EPA 2000). Accordingly, on March 15, 2005, EPA 16 issued the Clean Air Mercury Rule to permanently cap and reduce mercury emissions from 17 coal-fired power plants (EPA 2007c). A new coal-fired power plant would need to comply 18 with performance standards contained in 40 CFR 60.45(a), requiring that the plant emit no more than 0.0025 nanograms per Joule output (20 x 10⁻⁶ lbs. per MWh). In addition, to the 19 20 extent the plant would emit any mercury, the plant owners would need to purchase mercury 21 allowances or reduce emissions to ensure that North Carolina emits no more than 1.133 tons of mercury containing gases in 2010, and 0.447 tons of mercury containing gases in 22 23 2018 (EPA 2006).

24 **Uranium and thorium.** Coal contains uranium and thorium, among other naturally occurring 25 elements. Alex Gabbard, a researcher at Oak Ridge National Laboratory, indicates that 26 uranium concentrations are generally in the range of 1 to 10 parts per million (ppm) and 27 thorium concentrations are generally about 2.5 times this level (Gabbard 1993). The U.S. 28 Geological Survey (USGS) indicates that Western and Illinois Basin coals contain uranium 29 and thorium at roughly equal concentrations, mostly between 1 and 4 ppm, but also 30 indicates that some coals may contain concentrations as high as 20 ppm of both elements 31 (USGS 1997). Gabbard indicates that a 1000 MWe coal-fired plant would release roughly 32 4.7 MT (5.2 tons) of uranium and 11.6 MT (12.8 tons) of thorium annually (Gabbard 1993). 33 Both USGS and Gabbard indicate that almost all of the uranium, thorium, and most decay 34 products remain in solid coal wastes, especially in the fine glass spheres that constitute 35 much of coal's fly ash. Modern emissions controls, such as those included for this coal-fired 36 alternative, allow for recovery of greater than 99% of these solid wastes (EPA 1998a), thus 37 retaining most of coal's radioactive elements in solid form rather than releasing it to the 38 atmosphere. Even after concentration in coal waste, the level of radioactive elements 39 remains relatively low (typically 10 to 100 ppm) and consistent with levels found in naturally 40 occurring granites, shales, and phosphate rocks (USGS 1997). The level of uranium and

Draft NUREG-1437, Supplement 33

thorium contained in coal wastes and disposed of in the environment exceed the levels of
 uranium and thorium released to the environment by the existing nuclear power plant.

Carbon dioxide. A coal-fired plant would also have unregulated carbon dioxide emissions
 during operations as well as during coal mining and processing, and coal and lime
 transportation. Burning bituminous coal in the U.S. emits roughly 205.3 lbs CO₂ per million
 Btu (Hong and Slatick 1994). The supercritical coal-fired plant would emit approximately
 6,320,000 tons of CO₂ per year (5,730,000 MT).

8 **Summary.** The GEIS analysis did not quantify emissions from coal-fired power plants, but implied that air impacts would be substantial. The GEIS also mentioned global warming 9 10 from unregulated carbon dioxide emissions and acid rain from SO_x and NO_x emissions as 11 potential impacts (NRC 1996). The above analysis shows that emissions of air pollutants, 12 including SO_x , NO_x , carbon monoxide, and particulates, exceed those produced by the 13 existing nuclear power plant, as well as those of the other alternatives considered in this 14 section. Operational emissions of carbon dioxide are also much greater under the coal-fired alternative.⁽⁶⁾ 15

Adverse human health effects such as cancer and emphysema have also been associated with air emissions from coal combustion. NRC analysis for a coal-fired alternative at the HNP site and an alternative site indicates that impacts from the coal-fired alternative would have clearly noticeable effects, but given existing regulatory regimes, permit requirements, and emissions controls, the coal-fired alternative would not destabilize air quality. Thus, the appropriate characterization of air impacts from coal-fired generation would be MODERATE.

Siting a coal-fired generation plant at a site other than HNP would not significantly change
 air-quality impacts, although it would result in installing more- or less-stringent pollution control equipment to meet applicable local requirements, or cause the plant's owner to
 more- or less-actively participate in various emissions trading schemes. Impacts to air
 quality at an alternate site would be MODERATE.

• Waste

28 Coal combustion generates waste in the form of ash, and emissions controls collect

- 29 additional ash while converting gaseous pollutants to liquid or semisolid sludge. Two
- 30 439.5-MWe, net, coal-fired units would generate approximately 357,000 MT (393,000 tons)
- of this waste annually for 40 years. Of this waste, approximately 108,000 MT (119,000 tons)
- 32 (41% of the ash content) would be recycled, according to CP&L, leaving a total of

⁽⁶⁾ Table S-3 in 10 CFR 51.51 indicates that electrical energy consumed during the uranium fuel cycle to supply a 1000 MWe is equivalent to the electricity produced by a 45 MWe coal-fired power plant.

approximately 249,000 MT (274,000 tons) that would be landfilled onsite. This waste would
require approximately 59.9 ha (148 ac) of land area over the 40-year plant life (assuming a
waste pile 9.15 m [30.0 ft] high). As mentioned in the air quality section, this waste would
also contain levels of uranium and thorium in concentrations similar to those found in
naturally occurring granites, shales, and phosphate rocks (USGS 1997). In addition to coal
combustion wastes, a supercritical coal-fired alternative would also produce small amounts
of domestic and hazardous wastes.

- 8 Waste impacts to groundwater and surface water would extend beyond the operating life of 9 the plant if leaching and runoff from the waste storage area makes way into groundwater or 10 surface water. Disposal of the waste would noticeably affect land use and groundwater 11 quality if not properly managed, but with appropriate management and monitoring, effects 12 on groundwater water resources would be prevented. After closure of the waste site and 13 revegetation, the land would be available for other uses. Waste impacts from operating this 14 coal-fired alternative, then, are MODERATE, as waste impacts would be noticeable, but 15 they would not destabilize any resources.
- 16 Debris would be generated during construction activities. These would likely be disposed 17 onsite, when possible. Overall, this amount of waste would be small compared to 18 operational waste generated, and many construction wastes can be recycled. As such, 19 construction-stage waste impacts would be SMALL.
- For all of the preceding reasons, the appropriate characterization of impacts from waste generated by the supercritical coal-fired alternative would be MODERATE; the impacts would be clearly noticeable, but would not destabilize any important resource.
- Siting the facility at a site other than HNPS would not alter waste generation, although other
 sites might have more constraints on disposal locations. If a coal facility was sited on a
 previously developed location, then there may also be fewer constraints on waste disposal,
 but the overall impact level would not likely change. Therefore, the impacts would remain
 MODERATE.

28 • Human Health

29 Coal-fired power generation introduces worker risks from coal and limestone mining, from 30 coal and lime transportation, and from disposal of coal combustion waste. In addition there 31 are public risks from inhalation of stack emissions. Emission impacts can be widespread 32 and health risks difficult to quantify. The coal-fired alternative also introduces the risk of 33 coal-pile fires and attendant inhalation risks.

Regulatory agencies, including EPA and State agencies, set air emission standards and
 requirements based on human health impacts. These agencies also impose site-specific
 emission limits as needed to protect human health. As discussed previously, EPA has
 Draft NUREG-1437, Supplement 33
 8-22
 December 2007

1 concluded that certain segments of the U.S. population (e.g., the developing fetus and

- 2 subsistence fish-eating populations) are believed to be at potential risk of adverse health
- 3 effects due to mercury exposures from sources such as coal-fired power plants and has
- 4 taken action to address mercury emissions from coal-fired power plants. In the absence of
- 5 more quantitative data, human health impacts from radiological doses and inhaling toxins
- 6 and particulates generated by burning coal would be characterized as SMALL.

7 • Socioeconomics

8 Construction of the supercritical coal-fired alternative would take approximately 4 years 9 (DOE/EIA 2006b). The NRC staff assumed that construction would take place while HNP 10 continues operation and would be completed by the time it permanently ceases operations 11 in 2026. The construction work force would be expected to include up to 2340 workers 12 (NRC 1996). These workers would be in addition to the approximately 720 workers 13 currently employed at HNP. During construction, the surrounding communities would 14 experience an increased demand for rental housing and public services, though this would be moderated by the proximity of the site to urban areas. After construction, the 15 16 communities may be affected by the loss of construction jobs, though this would likely be 17 offset by the area's rapid growth.

18 If the coal-fired replacement plant were constructed at the HNP site and HNP were to be 19 decommissioned, the area would experience a loss of approximately 486 permanent high-20 paying jobs (from 720 employees for HNP to 234 for the coal-fired plant), with a 21 commensurate, relatively minor reduction in demands on socioeconomic resources and tax contributions to the regional economy. The coal-fired plant would provide a new tax base to 22 23 offset the loss of tax base associated with decommissioning of the HNP unit in Wake 24 County. Other counties would likely experience little impact, as HNP pays 90% of its local 25 taxes to Wake County. Since the region's growing economy effectively mitigates most socioeconomic impacts of both construction and operation, the appropriate characterization 26 27 of non-transportation socioeconomic impacts for a coal-fired plant constructed at the HNP 28 site would be SMALL to MODERATE.

29 During the 4-year construction period of replacement coal-fired units, up to 2340 construction workers would be commuting to the site in addition to the current 720 workers 30 31 at HNP. The addition of these workers would increase traffic loads on existing highways. 32 particularly on surface roads in and around the plant. Given that the area has good access 33 to highways, however, these impacts would be SMALL to MODERATE. Transportation-34 related impacts associated with commuting construction workers at an alternate site are site dependent, but would be SMALL to LARGE. Transportation impacts related to commuting 35 of plant operating personnel would also be site dependent, but would be characterized as 36 37 SMALL to MODERATE.

- For transportation related to commuting of plant operating personnel, the impacts would be
 considered SMALL. The maximum number of plant operating personnel would be
 approximately 234 compared to the current HNP work force of 720. Therefore, traffic
 impacts associated with plant personnel commuting to a coal-fired plant would be expected
 to be SMALL, and smaller than the impacts of HNP license renewal.
- 6 For rail transportation related to coal and lime delivery to the HNP site, the impacts would be 7 SMALL, depending on coal train routes. Approximately 250 coal unit trains per year (each 8 with 100 cars carrying 100 tons of coal each) would be needed to deliver the coal and lime 9 for the two coal-fired units. A total of 10 train trips would be expected per week, or nearly 10 2 trips per day on the spur leading to the plant, because for each full train delivery there 11 would be an empty train returning from the plant. At an alternate site, coal and lime would 12 likely be delivered by rail as well. Transportation impacts would depend upon the site 13 location. Socioeconomic impacts associated with rail transportation would be SMALL. 14 Socioeconomic impacts associated with rail transportation on a previously developed site 15 would be SMALL.
- 16 Construction of a supercritical coal-fired power plant at an alternate site would relocate 17 some socioeconomic impacts, but would not eliminate them. The communities around HNP 18 would experience relatively minor impacts of HNP operational job loss, and the communities 19 around the new site would have to absorb the impacts of a large, temporary work force (up 20 to 2340 workers at the peak of construction) and a permanent work force of approximately 21 234 workers. In the GEIS, the NRC staff stated that socioeconomic impacts at a rural site 22 would be larger than at an urban site, because more of the peak construction work force would need to move to the area to work. The HNP site is in the Raleigh-Durham-Chapel Hill 23 24 metropolitan area and is therefore not considered a rural site. Alternate sites would need to 25 be analyzed on a case-by-case basis. Alternate industrial sites, however, tend to be close 26 to metropolitan areas, and may still have remaining transportation infrastructure nearby. 27 Socioeconomic impacts at a rural site would be LARGE, while impacts at previously 28 developed industrial site would be SMALL to MODERATE.

29 • Aesthetics

30 If sited at the current HNP location, the coal-fired power plant units would be as much as 31 60 m (200 ft) tall and would likely not be visible offsite due to extensive forestation. The two 32 exhaust stacks would be somewhere in the range of 120 to 185 m (400 to 600 ft) high and 33 would be visible offsite for many miles. Given the current presence of a cooling tower and 34 its plumes, as well as other plant structures on-site, the addition of plant stacks would not drastically increase visual impacts. These would be noticeable, but would not likely 35 36 destabilize the resource. The units and associated stacks would also be visible at night 37 because of outside lighting. Visual impacts of a new coal-fired plant could be mitigated by 38 landscaping and color selection for buildings that is consistent with the environment. Visual

Draft NUREG-1437, Supplement 33

impact at night could be mitigated by reduced lighting where possible and appropriate
 shielding. Overall, the addition of a coal-fired unit and the associated stack at the HNP site
 would likely have a SMALL to MODERATE aesthetic impact.

4 Coal-fired generation would introduce mechanical sources of noise that would be audible 5 offsite, although given the low population near the plant's property, offsite noise is unlikely to 6 be obtrusive. Sources contributing to total noise produced by plant operation would be 7 classified as continuous or intermittent. Continuous sources include the mechanical 8 equipment associated with normal plant operations. Intermittent sources include the 9 equipment related to coal handling, solid-waste disposal, transportation related to coal and 10 lime delivery, use of outside loudspeakers, and the commuting of plant employees. The 11 incremental noise impacts of a coal-fired plant compared to existing HNP operations would 12 be SMALL.

Noise impacts associated with rail delivery of coal and lime to a plant at the HNP site would
be most significant for residents living in the vicinity of the facility and along the rail route.
Although noise from passing trains significantly raises noise levels near the rail corridor, the
short duration of the noise reduces the impact. Given the frequency of train transport and
the potential for many residents within hearing distance of the rail route, the impacts of noise
would be SMALL to MODERATE, depending on train routes.

19 At an alternate site, plant buildings, exhaust stacks, cooling towers, and cooling tower 20 plumes would create aesthetic impacts. There would also be an aesthetic impact 21 associated with construction of a new transmission line to connect to other lines to enable 22 delivery of electricity. Noise and light from the plant would be detectable offsite. Aesthetic 23 impacts at the plant site would be mitigated if the plant were located in an industrial area 24 adjacent to other power plants or industrial facilities. Noise impacts from a rail spur, if 25 required, would be similar to the impacts at the existing site. Overall the aesthetic impacts 26 associated with locating at an alternate site would be categorized as MODERATE to 27 LARGE. Some of these issues would be rectified if the coal plant was sited at a previously 28 developed site, as many contain some level of rail infrastructure, and would be in areas 29 previously developed for industrial uses. Impacts at a previously developed site would be 30 SMALL to MODERATE.

31 • Historic and Archaeological Resources

At the HNP site or an alternate site, a cultural resource inventory would be needed for any onsite property that has not been previously surveyed. Other lands, if any, that are acquired to support the plant would also need an inventory of field cultural resources, identification and recording of existing historic and archaeological resources, and possible mitigation of adverse effects from subsequent ground-disturbing actions related to physical expansion of the plant site.

8-25

Before beginning construction at an alternate site, surveys would likely be needed to
identify, evaluate, and address mitigation of the potential impacts of new plant construction
on cultural resources. The studies would likely be needed for all areas of potential
disturbance at the proposed plant site and along associated corridors where new
construction would occur (e.g., roads, transmission corridors, rail lines, or other rights-ofway).

Historic and archaeological resource impacts can generally be effectively managed and as
such would be considered SMALL for the existing site and likely SMALL to MODERATE at a
new site. For a previously developed site, most of which have already been intensively
developed, impact on cultural and historic resources would also be SMALL. Previous
development would likely have either removed or surveyed items of archaeological interest.

12 • Environmental Justice

No environmental impacts were identified that would result in disproportionately high and
 adverse environmental impacts on minority and low-income populations if a replacement
 coal-fired plant were built at the HNP site. Some impacts on rental and other temporary
 housing availability and lease prices during construction might occur, and this could
 disproportionately affect the minority and low-income populations.

18 Impacts on minority and low-income populations due to the shutdown of HNP would depend 19 on the number of jobs and the amount of tax revenue lost to the communities surrounding 20 the power plant. Closure of HNP would reduce the overall number of jobs and tax revenue 21 generated in the region that was directly and indirectly attributed to plant operations. 22 However, given the rapid economic growth of Wake County and the Raleigh-Durham area, it 23 is likely that these losses would be replaced by the development of new businesses and new sources of tax revenue in the region. Since CP&L's tax payments represent a small 24 25 percentage of Wake County's total annual property tax revenue, it is unlikely that social 26 services would be seriously affected. Therefore, minority and low-income populations in the 27 vicinity of HNP would not likely experience any disproportionately high and adverse 28 socioeconomic impacts from the shutdown of HNP.

The environmental effect of plan shutdown would reduce the amount of operational impacts on the environment. Therefore, minority and low-income populations in the vicinity of HNP would not likely experience any disproportionately high and adverse environmental impacts from the shutdown of HNP.

33 Impacts at other sites would depend upon the site chosen and the nearby population

- 34 distribution, but would be SMALL to MODERATE for alternate sites. For previously
- developed industrial sites, impacts would be slightly larger, depending on where low-income
 populations are located.

Draft NUREG-1437, Supplement 33

1 8.2.2 Coal-Fired Integrated Gasification Combined-Cycle (IGCC) Generation

2 The second coal-fired option considered by NRC as an alternative to HNP license renewal is an 3 integrated gasification combined-cycle (IGCC) plant. IGCC plants operate very differently from 4 conventional coal plants, and were not considered by NRC staff in the GEIS. An IGCC coal-5 fired plant first heats coal in a gasifier with carefully controlled amounts of water and oxygen. The resulting gas stream (called synthesis gas, or syngas) contains primarily carbon monoxide 6 7 and hydrogen. Most coal impurities remain in gasifier waste material, called slag, while 8 gasifiers convert sulfur-containing compounds to either elemental sulfur or sulfuric acid, both of 9 which can be marketed as commodities. Gaseous pollutants, mercury among them, can be 10 removed from the syngas stream prior to combustion. Following gasification and pollutant 11 removal, the gas stream travels to a conventional combined-cycle power plant, similar in 12 construction to a natural-gas-fired combined-cycle power plant. First, the gas stream burns in a 13 combustion turbine. Then, the still-hot gas mixture gives up most of the remaining heat to water 14 in a heat recovery steam generator. While IGCC plants can theoretically achieve thermal 15 efficiencies approaching 50% (DOE/EIA 2006a), the technology is still relatively young from a utility-scale commercial perspective. No IGCC plant with a capacity as large as HNP has yet 16 17 been constructed in the U.S., though NRC staff notes considerable utility interest in this 18 technology for the ability to effectively reduce emissions of many air pollutants as well as to 19 potentially produce a separate carbon dioxide stream for eventual sequestration. Given IGCC's limited commercial implementation in the U.S., EPA has not yet developed detailed emissions 20 21 factors for the technology. In general, NRC staff has adopted emissions factors from DOE 22 (DOE 1999) as cited in the HNP ER in order to characterize emissions from the IGCC coal-fired

alternative.

In the HNP ER, CP&L adopts a heat rate of 6870 BTU/kWh for an IGCC coal-fired alternative.

25 NRC staff notes that this heat rate is significantly lower than the 8309 Btu/kWh reported by EIA

26 for forecasting purposes (DOE/EIA 2006a). NRC staff will adopt EIA's assumed heat rate for

27 this analysis, as it more-closely approximates existing IGCC plants (e.g., Tampa Electric

- 28 Company's Polk Plant and the Wabash River Coal Gasification Repowering Project; see DOE
- 29 2004 and DOE 2000). CP&L's analysis assumed three gas turbine units each with net outputs

30 of 293 MWe each (nearly 326 MWe gross output assuming 10% onsite power consumption; this

31 level of onsite consumption is consistent with experience at the Wabash River site) (DOE 2000).

32 Although the operating license renewal period is only 20 years, NRC staff analyzed the impact

33 of operating the IGCC coal-fired alternative for 40 years, as this may be a reasonable projection

of the operating life of an IGCC coal-fired plant and is consistent with the analysis NRC staff

35 conducted for the supercritical coal-fired alternative.

36 The IGCC coal-fired plant, with a gross output of 977 MWe, would consume approximately

37 2.23 million MT (2.45 million tons) per year of pulverized bituminous coal with an ash content of

38 approximately 11.6 percent based on averages for North Carolina coal consumption (EIA/DOE

8-27

39 2006c). In an IGCC coal-fired-plant, the gasifier consolidates solid waste in vitrified slag,

- 1 instead of producing ash as in a coal-fired boiler. For HNP, the IGCC coal-fired alternative
- 2 would produce approximately 258,000 MT (285,000 tons) of slag and 19,200 MT (21,200 tons)
- 3 of elemental sulfur in a year. CP&L indicated that the elemental sulfur as well as 90% of slag
- 4 would be marketed. Based on IGCC's ability to remove wastes prior to syngas combustion,
- 5 CP&L also indicated that no additional scrubbing of exhaust streams would be necessary
- 6 (Progress Energy 2006b).
- At the HNP site, coal would likely be delivered by rail, while slag and sulfur for reuse would likely
 be removed by rail or by truck. The IGCC coal fired option would likely require approximately
 245 100-car unit trains per year, or roughly 5 trains or 10 trips per week. As such, the existing
 rail spur would need to be improved to allow for these deliveries. Impacts from improving the
 rail spur would be SMALL, as the spur already exists and is currently used for industrial
 purposes.
- 13 For purposes of this section, the NRC staff assumed that an IGCC coal-fired plant located at
- 14 either the HNP site or an alternate site would use a closed-cycle cooling system, as the current
- 15 HNP unit does. CP&L did not analyze an alternate site for an IGCC coal-fired plant in the ER.
- 16 The NRC staff discusses the overall impacts of the IGCC coal-fired generating system in the
- 17 following sections and summarizes the analysis in Table 8-3. The extent of impacts at an
- 18 alternate site would depend on the location of the particular site selected.
- 19 Land Use

The existing facilities and infrastructure at the HNP site would be used to the extent practicable, limiting the amount of new construction necessary. A new IGCC coal-fired plant may be able to use the existing cooling tower system, switchyard, offices, and transmission line rights-of-way. Much of the land that would be used has been previously disturbed. As noted above, a coal-fired plant on-site would require improvements to the existing rail line in order to support coal and lime deliveries.

26 NRC noted in the GEIS (NRC 1996) that a 1000 MW coal-fired alternative would necessitate 27 converting approximately 700 ha (1700 ac) of land to industrial uses. NRC staff recognizes 28 that, as IGCC plants tend to be more mechanically similar to gas-fired power plants than to 29 coal-fired power plants. Therefore, the amount of land conversion required by a 30 conventional coal plant is likely greater than the IGCC alternative would require. In addition, 31 NRC staff recognizes that some amount of existing HNP auxiliary structures, like offices and 32 parking lots, as well as intake and cooling tower systems, would also be used by the IGCC alternative. NRC staff thus indicates that the IGCC alternative would likely require several 33 34 hundred acres, but fewer than the supercritical coal-fired alternative (Progress Energy 35 indicated that the IGCC option would require 80.9 ha [200 ac], which is 20.2 ha [50 ac] fewer 36 than the conventional coal alternative) (Progress Energy 2006b).

Draft NUREG-1437, Supplement 33

- 1 Additional land-use changes would occur offsite in an undetermined coal-mining area to 2 supply coal for the plant. Assuming a mix of coal supply similar to North Carolina's current 3 coal supply, this land disturbance would likely occur mostly in West Virginia (EIA/DOE 4 2006c). In the GEIS, the NRC staff estimated that approximately 8900 ha (22,000 ac) would 5 be affected for mining the coal and disposing of the waste to support a 1000 MWe coal plant 6 during the operational life. An IGCC coal-fired alternative to replace HNP would thus require 7 approximately 8700 ha (21,500 ac) of land, 4.37 ha (10.8 ac) of which the plant would use 8 for onsite slag disposal over the 40-year life. Coal mining would likely take place in existing 9 coal-mining regions and in accordance with applicable mining regulations. Partially
- offsetting this offsite land use would be the elimination of the need for uranium mining to
 supply fuel for HNP. In the GEIS, the NRC staff estimated that approximately 400 ha
 (1000 ac) would be affected for mining the uranium and processing it during the operating
 life of a 900 MW nuclear power plant.
- As mentioned earlier, while the existing rail spur could be used to deliver coal to the site, it
 would be likely that the spur would require improvements to support the significant increase
 in traffic involved in servicing the IGCC.
- The impact of an IGCC coal-fired generating unit on land use located at the existing HNP
 site would be best characterized as MODERATE, and would be greater than the proposed
 action.

Construction of the IGCC coal-fired generation alternative at an alternate site would impact
significantly more than 80.9 ha (200 ac) for plant and auxiliary structures, as well as tens to
thousands of acres for transmission lines and a rail spur. Waste disposal would require
4.37 ha (10.8 ac). An IGCC alternative at a different site would also require approximately
8700 ha (21,500 ac) for coal mining. Thus, impacts would range from MODERATE to
LARGE, depending on length of transmission line corridors and the rail spur.

26 • Ecology

27 Locating an IGCC coal-fired plant at the HNP site would affect ecological resources, but 28 existing site maintenance practices and the site's industrial nature would minimize additional 29 impacts from the new plant. Given the IGCC plant's easily-marketed waste streams, 30 impacts from onsite waste disposal are smaller than for the supercritical coal-fired plant. Impacts to terrestrial ecology would be SMALL to MODERATE. At an alternate site, 31 32 constructing transmission lines and a rail spur would incur additional impacts, along with the 33 land used to construct plant facilities and infrastructure. These impacts would be 34 MODERATE to LARGE.

Aquatic ecology impacts would be smaller than the impacts of the HNP unit, as the lower
 heat rate of the IGCC coal-fired option means less water would be consumed for cooling.
 December 2007
 8-29
 Draft NUREG-1437, Supplement 33

- 1 The on-site option would make use of the existing plant's cooling, intake, and outflow
- 2 structures. Since the existing HNP unit already has a SMALL impact on aquatic ecology,
- 3 and the IGCC alternative has a smaller impact, the impact level remains SMALL. An IGCC
- 4 coal-fired plant at an alternate site would likely also make use of cooling towers, and would
- 5 incur similar aquatic impacts, which would range from SMALL to MODERATE, depending on
- 6 the characteristics of the water body used for cooling.

Impact		HNP Site	Alternate Site		
Category	Impact	Comments	Impact	Comments	
Land Use	MODERATE	May use 80.9 ha (200 ac) for plant structures and 4.37 ha (10.8 ac) for waste disposal; impact would be less than the supercritical coal-fired alternative; additional offsite land impacts for coal mining.	MODERATE to LARGE	Uses several hundred acres for plant, offices, parking, and plant facilities. Transmission line, rail spur, and coal mining require additional land.	
Ecology	SMALL to MODERATE	Uses undeveloped areas at current HNP site, plus existing rail and transmission corridors.	MODERATE to LARGE	Impacts depend on the location and ecology of the site, characteristics of the surface water body used for intake and discharge, and transmission line and rail routes. Construction may result in habitat loss and fragmentation; reduced productivity and biological diversity.	
Water Use and Quality—Surface Water	SMALL	Uses existing cooling tower system, and uses less water than the existing HNP.	SMALL to MODERATE	With closed-cycle cooling, impact likely to be SMALL, though it would depend on the volume of water withdrawn and discharged, as well as the characteristics of the surface water body.	
Water Use and Quality— Groundwater	SMALL	A new plant onsite would likely continue to rely on Harris Reservoir for all water. NRC staff expects groundwater impacts only if coal slag contaminates groundwater.	SMALL to MODERATE	Impact would depend on the volume of water withdrawn and discharged and the characteristics of the aquifers, though NRC staff assumes groundwater would not be used for cooling makeup water.	

 Table 8-3.
 Summary of Environmental Impacts of IGCC Coal-Fired Generation at HNP Site and

 an Alternate Site Using Closed-Cycle Cooling

Impact		HNP Site	Alternate Site		
Category	Impact	Comments	Impact	Comments	
Air Quality	MODERATE	Sulfur oxides 466 MT/yr (514 tons/yr)	MODERATE	Potentially the same impacts as at the HNP site,	
		 Nitrogen oxides 658 MT/yr (725 tons/yr) 		although pollution-control standards may vary.	
		 Total suspended particulates 52.1 MT/yr (57 tons/yr) 			
		 PM₁₀ 52.1 MT/yr (57 tons/yr) 			
		 Carbon monoxide 822 MT/yr (906 tons/yr) 			
		 Mercury removed by syngas-stage controls 			
Waste	SMALL	Total slag disposed onsite would be approximately 25,800 MT (28,500 tons) per year, since most slag, 232,000 MT/yr (256,000 tons/yr), would be reused. Over the plant's lifespan, 4.37 ha (10.8 ac) would be required for waste disposal.	SMALL to MODERATE	Same impacts as at the HNP site; waste disposal constraints may vary.	
Human Health	SMALL	Impacts are uncertain, but considered SMALL as the plant would comply with health- informed standards in the Clean Air Act and other relevant emissions regulations.	SMALL	Similar impacts as at the HNP site.	

Impact		HNP Site	Alternate Site		
Category	Impact	Comments	Impact	Comments	
Socioeconomics	SMALL to MODERATE	During construction, impacts would be MODERATE. Between 1170 and 2440 workers during the peak period of the 4-year construction period, followed by reduction from current HNP work force of 720 to between 147 and 244 workers. Tax base would generally be preserved in Wake County. Impacts during operation would be SMALL.	SMALL to LARGE	Construction impacts depend on location, but would be LARGE if the plant is located in an area that is rural or is growing less quickly than areas near the HNP site. Wake and surrounding counties may lose tax revenue and employment, though economic growth would likely offset much of this loss. Impacts at a site near to an urban area may be SMALL.	
Socioeconomics (Transportation)	SMALL to MODERATE	Transportation impacts would be SMALL to MODERATE, primarily due to construction activities.	SMALL to LARGE	Transportation impacts would be SMALL to LARGE, primarily due to construction activities.	
		For rail transportation of coal and lime, the impact would likely be SMALL, depending on the routing of coal trains.		For rail transportation of coal, the impact would be SMALL, but dependent on the routing of coal trains.	
Aesthetics	SMALL to MODERATE	Aesthetic impact due to plant units and stacks would be SMALL.	SMALL to LARGE	Overall impacts could vary widely, with the greatest impacts from new	
		Rail transportation of coal would have a SMALL to MODERATE aesthetic impact.		transmission lines, rail lines to transport coal, and cooling towers.	
		Noise impact would be SMALL given the size of the site.			
Historic and Archeological Resources	SMALL	Some construction would affect previously developed parts of the HNP site; cultural resource inventory would minimize any impacts on undeveloped lands.	SMALL to MODERATE	Alternate location would necessitate cultural resource studies; construction would likely avoid highly sensitive areas. Impacts would be managed.	

Impact Category	HNP Site		Alternate Site		
	Impact	Comments	Impact	Comments	
Environmental Justice	SMALL	Impacts on minority and low- income communities would be similar to those experienced by the population as a whole. Some impacts on rental housing may occur during construction; loss of 476 to 573 operating jobs could reduce employment prospects for minority and low-income populations, though this would likely be offset by economic growth.	SMALL to MODERATE	Impacts would vary depending on population distribution and location of the site.	

1 • Water Use and Quality

Surface Water. The IGCC coal-fired generation alternative at the HNP site is assumed to
 use the existing cooling tower system, which would minimize incremental water-use and
 quality impacts. Given the IGCC coal plant's heat rate, it would likely use less water than
 the existing HNP unit. As such, impacts to surface water use and quality would be SMALL.

Alternate sites would likely use a closed-cycle cooling system with cooling towers. For
alternate sites, the impact on the surface water would depend on the volume of water
needed for makeup water, the discharge volume, and the characteristics of the water body
used for intake and discharge. Intake from and discharge to any surface body of water
would be regulated by NCDENR. The impacts would be SMALL to MODERATE.

Groundwater. HNP uses no groundwater. An IGCC coal-fired alternative on the HNP site
 would likely continue to rely on Harris Reservoir for all water needs and not use any
 groundwater. Provided operators properly landfill leftover slag, the impact to groundwater
 would be SMALL.

At an alternate site, impacts to groundwater would depend on the extent to which the plant utilizes groundwater, though NRC finds it unlikely that a coal-fired IGCC plant would depend on groundwater for cooling purposes. Given that a plant would likely use groundwater only for domestic and some service purposes, the impact could be SMALL to MODERATE, depending on the nature of the aquifers used

19 depending on the nature of the aquifers used.

1 • Air Quality

The air-quality impacts of IGCC coal-fired generation can be substantial, though markedly less than conventional coal technologies in several important areas. These include lower emissions of mercury as well as particulate matter. Pre-scrubbed levels of sulfur oxides (SO_x) and nitrogen oxides (NO_x) are also typically much lower than conventional coal technologies. In addition, naturally occurring radioactive materials would likely remain in slag much as they remain in solid ash products in conventional coal plants.

- 8 Currently, Wake County and the neighboring counties of Johnston, Chatham, Durham,
 9 Franklin and Nash are ozone nonattainment areas under the Clean Air Act (EPA 2007b).
 10 These counties are either in attainment or unclassified for other criteria pollutants (EPA
 11 2007b). A new IGCC coal-fired plant located in an ozone non-attainment area would need
 12 to purchase emissions credits from existing emitters of ozone-causing chemicals, including
 13 NO_x.
- 14 A new IGCC coal-fired generating plant located at the HNP site would also need a Nonattainment Area permit and a Title V operating permit under the Clean Air Act. A new 15 16 coal-fired generating plant located at an alternate site would also need to comply with the 17 new source performance standards for coal-fired plants set forth in 40 CFR 60 Subpart D(a). 18 The standards establish limits for particulate matter and opacity (40 CFR 60.42(a)), SO₂ (40 19 CFR 60.43(a)), and NO_x (40 CFR 60.44(a)). A coal-fired power plant constructed elsewhere 20 in North Carolina or CP&L's territory would need to comply with applicable provisions of the 21 Clean Air Act, as well, based on those areas attainment statuses.
- 22 Section 169A of the Clean Air Act (42 USC 7491) establishes a national goal of preventing 23 future and remedying existing impairment of visibility in mandatory Class I Federal areas 24 when impairment results from man-made air pollution. EPA issued a new regional haze rule 25 in 1999 (64 FR 35714) (EPA 1999). The rule specifies that for each mandatory Class I 26 Federal area located within a state, the State must establish goals that provide for 27 reasonable progress towards achieving natural visibility conditions. The reasonable 28 progress goals must provide for an improvement in visibility for the most-impaired days over 29 the period of the implementation plan and ensure no degradation in visibility for the least-30 impaired days over the same period (40 CFR 51.308(d)(1)). If a coal-fired plant were 31 located close to a mandatory Class I area, additional air pollution control requirements 32 would be imposed. North Carolina contains five Class I areas, one of which, Swanguarter 33 Wilderness Area, is potentially downwind of a coal-fired alternative at HNP (EPA 2007a). 34 Swanguarter, however, is approximately 298 km (185 mi) from the HNP site, and thus is 35 unlikely to be affected by a coal-fired alternative. A coal-fired alternative located near 36 Swanguarter or any of North Carolina's other Class 1 Areas may need to install additional 37 emissions controls. EPA more generally protects visibility with regulations in 40 CFR 51, 38 Subpart P.

- 1 In addition to Clean Air Act regulations, North Carolina restricts utilities' aggregate emissions
- 2 of NO_x and SO_x from coal-fired power plants (NC General Statutes 143-215.107D;
- 3 commonly known as the Clean Smokestacks Act). To date, Progress Energy has met the
- 4 aims of the legislation by installing emissions controls technologies at older coal-fired plants
- 5 (NCDENR and NCUC 2006). Constructing a new IGCC coal-fired power plant may result in
- 6 emissions levels that require CP&L to install emissions controls on older coal-fired power
- 7 plants in order to remain in compliance with the law.
- 8 The IGCC coal-fired alternative would produce the following quantities of air pollutants:

Sulfur oxides emissions. DOE indicated that a coal-fired IGCC plant would emit 0.0077
 kg (0.017 lb) of SO_x per million BTU of thermal input (DOE 1999). Based on this emissions
 rate, NRC staff projects total SO₂ emissions are of 466 MT (514 tons) per year without any
 additional emissions control technology.

- 13 A new coal-fired power plant would be subject to the requirements in Title IV of the Clean Air 14 Act. Title IV was enacted to reduce emissions of SO_2 and NO_x , the two principal precursors 15 of acid rain, by restricting emissions of these pollutants from power plants. Title IV caps 16 aggregate annual power plant SO₂ emissions and imposes controls on SO₂ emissions through a system of marketable allowances. EPA issues one allowance for each ton of SO2 17 18 that a unit is allowed to emit. New units do not receive allowances, but are required to have 19 allowances to cover their SO₂ emissions. Owners of new units must therefore purchase 20 allowances from owners of other power plants or reduce SO₂ emissions at other power 21 plants they own. Allowances can be banked for use in future years. Thus, a new coal-fired 22 power plant would not add to net regional SO₂ emissions, although it might do so locally.
- North Carolina's Clean Smokestacks Law restricts utility-level aggregate emissions of SO_x
 from coal-fired power plants. A new coal-fired power plant in North Carolina may result in
 emissions levels that require CP&L to reduce emissions from other, older power plants.
- Nitrogen oxides emissions. In the absence of additional control technologies, the IGCC
 alternative would produce 658 MT (725 tons) of NO_x per year, based on DOE emissions
 projections (DOE 1999).
- 29 Section 407 of the Clean Air Act establishes technology-based emission limitations for NO_X
- 30 emissions. The market-based allowance system used for SO₂ emissions is not used for
- 31 NO_x emissions. A new coal-fired power plant would be subject to the new source
- performance standards for such plants as indicated in 40 CFR 60.44a(d)(1). This
 regulation, issued on September 16, 1998 (63 FR 49453) (EPA 1998b), limits the discharge
- 34 of any gases that contain nitrogen oxides (expressed as NO₂) in excess of 200 ng/J of gross
- 35 energy output (1.6 lb/MWh), based on a 30-day rolling average.

- Even without additional control technologies, NRC staff estimates that the total annual NO_x
 emissions for a new coal-fired power plant would be approximately 658 MT/yr (725 tons/yr)
 or approximately 12.4 percent of the new source performance standard emission rate. This
 level of NO_x emissions would be greater, however, than the operating license renewal
 alternative.
- EPA further restricts the total amount of NO_x that can be emitted on a State level basis. In
 the 2007 ozone season (May 1–September 30) North Carolina may emit 150,000 MT
 (165,306 tons) of NO_x. A new IGCC coal-fired power plant would need to offset emissions
 through credit purchases or from a set-aside pool.
- North Carolina's Clean Smokestacks Law restricts utility-level aggregate emissions of NO_x
 from coal-fired power plants. A new IGCC power plant in North Carolina may result in
 emissions levels that require CP&L to reduce emissions from other coal-fired power plants.
- Particulate emissions. NRC staff estimates that the total annual stack emissions would
 include approximately 52.1 MT (57 tons) of filterable total suspended particulates, all of
- 15 which have an aerodynamic diameter less than or equal to $10 \ \mu m (PM_{10})$ (40 CFR 50.6). In
- addition, coal-handling equipment would introduce fugitive particulate emissions.
 Particulate emissions would be greater under the coal alternative than the operating license
- 18 renewal alternative.
- During the construction of an IGCC coal-fired plant, fugitive dust would be generated. In
 addition, exhaust emissions would come from vehicles and motorized equipment used
 during the construction process. These impacts are intermittent and short-lived. To
 minimize dust generation, construction crews would use applicable dust-control measures.
- Carbon monoxide emissions. In the absence of DOE or EPA emissions data, NRC staff
 adopts CP&L's emissions rate, which indicates that the total carbon monoxide emissions
 would be approximately 822 MT (906 tons) per year. This level of emissions would be
 greater than the operating license renewal alternative.
- 27 **Hazardous air pollutants including mercury.** In December 2000, EPA issued regulatory 28 findings on emissions of hazardous air pollutants from electric utility steam-generating units 29 (EPA 2000b). EPA determined that coal- and oil-fired electric utility steam-generating units 30 are significant emitters of hazardous air pollutants. Coal-fired power plants were found by 31 EPA to emit arsenic, beryllium, cadmium, chromium, dioxins, hydrogen chloride, hydrogen 32 fluoride, lead, manganese, and mercury (EPA 2000b). EPA concluded that mercury is the hazardous air pollutant of greatest concern. EPA found that (1) there is a link between coal 33 34 consumption and mercury emissions; (2) electric utility steam-generating units are the 35 largest domestic source of mercury emissions; and (3) certain segments of the U.S. population (e.g., the developing fetus and subsistence fish-eating populations) are 36 37 believed to be at potential risk of adverse health effects due to mercury exposures resulting

1 from consumption of contaminated fish (EPA 2000b). Accordingly, EPA added coal- and oil-2 fired electric utility steam-generating units to the list of source categories under Section 3 112(c) of the Clean Air Act for which emission standards for hazardous air pollutants will be 4 issued (EPA 2000b). Accordingly, on March 15, 2005, EPA issued the Clean Air Mercury 5 Rule to permanently cap and reduce mercury emissions from coal-fired power plants (EPA 6 2007c). A new IGCC coal-fired power plant would need to comply with performance 7 standards contained in 40 CFR 60.45(a), requiring that the plant emit no more than 0.0025 nanograms per Joule output (20 x 10⁻⁶ lbs. per MWh). In addition, to the extent the plant 8 would emit any mercury, the plant owners would need to purchase mercury allowances or 9 reduce emissions to ensure that North Carolina emits no more than 1.133 tons of mercury 10 containing gases in 2010, and 0.447 tons of mercury containing gases in 2018 (EPA 2006). 11

IGCC units minimize mercury emissions by allowing control technologies to extract mercury
 from syngas prior to combustion in the combined-cycle power plant.

14 **Uranium and thorium.** Coal contains uranium and thorium, among other naturally occurring 15 elements. Alex Gabbard, a researcher at Oak Ridge National laboratory, indicates that 16 uranium concentrations are generally in the range of 1 to 10 parts per million (ppm) and 17 thorium concentrations are generally about 2.5 times this level (Gabbard 1993). The USGS 18 indicates that Western and Illinois Basin coals contain uranium and thorium at roughly equal 19 concentrations, mostly between 1 and 4 ppm, but also indicates that some coals may 20 contain concentrations as high as 20 ppm of both elements (USGS 1997). Gabbard 21 indicates that a 1000 MWe coal-fired plant would release roughly 4.7 MT (5.2 tons) of 22 uranium and 11.6 MT (12.8 tons) of thorium annually (Gabbard 1993). Both USGS and 23 Gabbard indicate that almost all of the uranium, thorium, and most decay products remain in 24 solid coal wastes, especially in the fine glass spheres that constitute much of coal's fly ash. 25 Modern emissions controls allow for recovery of greater than 99% of these solid wastes 26 (EPA 1998a), thus retaining most of coal's radioactive elements in solid form rather than 27 releasing it to the atmosphere. In an IGCC plant, uranium and thorium would remain in slag 28 material. Even after concentration in coal slag, the level of radioactive elements remains 29 relatively low (typically 10 to 100 ppm) and consistent with levels found in naturally occurring 30 granites, shales, and phosphate rocks (USGS 1997). The level of uranium and thorium 31 contained in coal wastes and disposed of in the environment exceed the levels of uranium 32 and thorium released to the environment by the existing nuclear power plant.

Carbon dioxide. A coal-fired IGCC plant would also have unregulated carbon dioxide
 emissions during operations of the plant itself as well as during coal mining and processing,
 as well as coal transportation. Burning bituminous coal in the U.S. emits roughly 205.3 lbs
 CO₂ per million Btu (Hong and Slatick 1994). The IGCC plant would emit approximately
 6,200,000 tons of CO₂ per year (5,630,000 MT)

Summary. The GEIS analysis did not quantify emissions from coal-fired power plants, but
 did imply that air impacts would be substantial. The GEIS also mentioned global warming

Draft NUREG-1437, Supplement 33

- from unregulated carbon dioxide emissions and acid rain from SO_x and NO_x emissions as potential impacts (NRC 1996). Adverse human health effects such as cancer and emphysema have been associated with the products of coal combustion. NRC staff analysis for an IGCC coal-fired alternative at the HNP site and an alternative site indicates that impacts from the coal-fired alternative would have clearly noticeable effects, but would not destabilize air quality. Thus, the appropriate characterization of air impacts from coalfired generation would be MODERATE.
- 8 Siting an IGCC coal-fired generation plant at a site other than HNP would not significantly
 9 change air-quality impacts, although it would result in installing more or less stringent
 10 pollution-control equipment to meet applicable local requirements. Therefore, the impacts
 11 would be MODERATE.

12 • Waste

- 13 IGCC combustion of coal generates waste in slag, a vitreous, sand-like material. The IGCC 14 alternative would generate 258,000 MT (285,000 tons) of slag annually for 40 years. Of this waste, approximately 232,000 MT (256,000 tons) (90%) would be recycled, according to 15 16 CP&L, leaving a total of approximately 25,800 MT (28,500) tons that would be landfilled 17 onsite. Slag disposal would require 4.37 ha (10.8 ac) of land area over the 40-year plant 18 life. Waste impacts to groundwater and surface water would extend beyond the operating 19 life of the plant if leachate and runoff from the waste storage area occurs, though proper 20 management can prevent this pollution. In addition, the small size of the waste disposal 21 area makes other waste impacts less likely. IGCC slag would need to be handled in 22 accordance with state and national regulations. After closure of the waste site and 23 revegetation, the land would be available for other uses
- Debris would be generated during construction activities. This would likely be disposed
 onsite, when possible. Overall, this amount of waste would be small compared to
 operational waste generated, and many construction wastes can be recycled. As such,
 construction-stage waste impacts would be SMALL.
- For all of the preceding reasons, the appropriate characterization of impacts from waste generated by a coal-fired IGCC plant located at the HNP site would be SMALL.
- 30 Siting the facility at a site other than HNP would not alter waste generation, although other
- 31 sites might have more constraints on disposal locations. If a coal facility was sited on a
- 32 previously developed location, then there may also be fewer constraints on waste disposal.
- 33 Therefore, the impacts would likely be SMALL to MODERATE.

1 • Human Health

IGCC coal-fired power generation introduces worker risks from coal mining, from coal
transportation, and from disposal of slag as well as transportation of reusable byproducts.
In addition there are public risks from inhalation of stack emissions. Emission impacts can
be widespread and health risks difficult to quantify. The coal-fired IGCC alternative also
introduces the risk of coal-pile fires and attendant inhalation risks.

In the GEIS, the NRC staff stated that there would be human health impacts (cancer and
emphysema) from inhalation of toxins and particulates, but it did not identify the significance
of these impacts (NRC 1996).

10 Regulatory agencies, including EPA and State agencies, set air emission standards and 11 requirements based on human health impacts. These agencies also impose site-specific 12 emission limits as needed to protect human health. As discussed previously, EPA has 13 recently concluded that certain segments of the U.S. population (e.g., the developing fetus 14 and subsistence fish-eating populations) are believed to be at potential risk of adverse health effects due to mercury exposures from sources such as coal-fired power plants. 15 16 though these emissions are likely to be smaller from IGCC plants than from conventional 17 coal-fired plants. In the absence of more quantitative data, human health impacts from 18 radiological doses and inhaling toxins and particulates generated by burning coal would be 19 characterized as SMALL.

20 • Socioeconomics

21 Construction of the IGCC coal-fired alternative would take approximately 4 years (DOE/EIA 22 2006b). The NRC staff assumed that construction would take place while HNP continues 23 operation and would be completed by the time it permanently ceases operations in 2026. 24 The work force would be expected to include between 1170 and 2440 workers (based on estimates for natural gas and coal-fired power plants in NRC 1996). These workers would 25 26 be in addition to the approximately 720 workers currently employed at HNP. During construction, the surrounding communities would experience an increased demand for 27 28 rental housing and public services, though this would be moderated by the proximity of the 29 site to urban areas. After construction, the communities would be impacted by the loss of 30 the construction jobs, though rapid economic growth in the area would mitigate these 31 impacts.

32 If the coal-fired IGCC plant were constructed at the HNP site and HNP were 33 decommissioned, there would be a loss of approximately 473 to 576 permanent high-paying 34 jobs (720 for HNP to between 147 and 244 for the IGCC coal-fired plant), with a 35 commensurate reduction in demand on socioeconomic resources and tax contribution to the 36 regional economy. The coal-fired IGCC plant would provide a new tax base to offset the 37 loss of tax base associated with decommissioning of the HNP unit in Wake County. Other 38 Draft NUREG-1437, Supplement 33 8-40 December 2007

- counties would likely experience little impact, as HNP pays 90% of its local taxes to Wake
 County. Since the region's growing economy effectively mitigates most socioeconomic
 impacts of both construction and operation, the appropriate characterization of non transportation socioeconomic impacts for an IGCC coal-fired plant constructed at the HNP
 site would be SMALL to MODERATE
- During the 4-year construction period of the IGCC coal-fired units, between 1172 and
 2440 construction workers would be commuting to the site in addition to the 720 workers at
 HNP. The addition of these workers would increase traffic loads on existing highways,
 particularly on surface roads in and around the plant. These transportation impacts would
 be SMALL to MODERATE.
- For transportation related to commuting of plant operating personnel, the impacts would be considered SMALL. The maximum number of plant operating personnel would be approximately 244. The current HNP work force is approximately 720. Therefore, traffic impacts associated with plant personnel commuting to an IGCC coal-fired plant would be expected to be SMALL, and smaller than the impacts of renewing the license for HNP.
- For rail transportation related to coal delivery to the HNP site, the impacts would be considered SMALL. NRC staff estimates that approximately 245 unit trains per year would deliver coal for IGCC alternative, while trains or trucks would remove sulfur and slag for marketing. Approximately 5 unit trains would deliver coal each week, or more than one trip per day on the spur leading to the plant, because for each full train delivery there would be an empty train.
- 22 Construction of a replacement coal-fired IGCC power plant at an alternate site would 23 relocate some socioeconomic impacts. The communities around HNP would experience the 24 relatively minor impact of HNP operational job loss, and the communities around the new 25 site would have to absorb the impacts of a large, temporary work force (up to 2440 workers 26 at the peak of construction) and a permanent work force ranging from 147 to 244 workers. 27 In the GEIS, the NRC staff stated that socioeconomic impacts at a rural site would be larger 28 than at an urban site, because more of the peak construction work force would need to 29 move to the area to work. The HNP site is in the Raleigh-Durham-Chapel Hill metropolitan 30 area and is therefore not considered a rural site. Alternate sites would need to be analyzed 31 on a case-by-case basis. Alternate industrial sites, however, tend to be close to 32 metropolitan areas, and may still have remaining transportation infrastructure nearby. 33 Socioeconomic impacts at a rural site would be LARGE, while impacts at previously 34 developed industrial site would be SMALL to MODERATE.
- Transportation-related impacts associated with commuting construction workers at an
 alternate site are site dependent, but could be SMALL to LARGE. Transportation impacts
 related to commuting of plant operating personnel would also be site dependent, but would
 be best characterized as SMALL.

At an alternate site, coal would also likely be delivered by rail. Transportation impacts would
 depend upon the site location. Socioeconomic impacts associated with rail transportation
 would likely be SMALL, though dependent on coal train routing. Socioeconomic impacts
 associated with rail transportation on a previously developed industrial site would likely be
 SMALL.

6 • Aesthetics

7 If sited at the current HNP location, the IGCC coal-fired power plant units would be as much 8 as 60 m (200 ft) tall. Given the site's heavy forestation, these units would likely not be 9 visible offsite. The two exhaust stacks would be similar in height to those of a natural gas-10 fired combined cycle plant, and shorter than the 122 to 183 m (400 to 600 ft) estimated for a 11 supercritical coal-fired plant. Given the current presence of a cooling tower and its plume, as well as other plant structures on-site, the addition of plant stacks would not drastically 12 13 increase visual impacts. The units and associated stacks would also be visible at night 14 because of outside lighting. Visual impacts of a new coal-fired plant could be mitigated by landscaping and color selection for buildings that is consistent with the environment. Visual 15 16 impact at night could be mitigated by reduced lighting and appropriate shielding. The visual 17 impacts at the HNP site would be SMALL.

18 Coal-fired IGCC generation would introduce mechanical sources of noise at the site. Given 19 the low population offsite of the plant's property and the screening effect of trees onsite. 20 offsite noise would be unlikely to be obtrusive. Sources contributing to total noise produced 21 by plant operation are classified as continuous or intermittent. Continuous sources include 22 the mechanical equipment associated with normal plant operations. Intermittent sources 23 include the equipment related to coal handling, solid-waste disposal, transportation related 24 to coal and lime delivery, use of outside loudspeakers, and the commuting of plant 25 employees. The incremental noise impacts of a coal-fired plant compared to existing HNP 26 operations would be considered SMALL.

Noise impacts associated with rail delivery of coal to a plant at the HNP site would be most
significant for residents living in the vicinity of the facility and along the rail route. Although
noise from passing trains significantly raises noise levels near the rail corridor, the short
duration of the noise reduces the impact. The number of people affected by transportation
would depend on the rail route. As such, the impacts of train noise on residents in the
vicinity of the facility and the rail line would be SMALL to MODERATE.

At an alternate site, there would be an aesthetic impact from the buildings, exhaust stacks, cooling towers, and the plume associated with the cooling towers. There would be a significant aesthetic impact associated with construction of a new transmission line to connect to other lines to enable delivery of electricity. Noise and light from the plant may be detectable offsite, depending on plant characteristics. Aesthetic impacts at the plant site

Draft NUREG-1437, Supplement 33

1 would be mitigated if the plant were located in an industrial area adjacent to other power 2 plants. Noise impacts from a rail spur, if required, would be similar to the impacts at the 3 existing site. Overall the aesthetic impacts associated with locating at an alternate site 4 could range from SMALL to LARGE, depending on site characteristics. Some of these 5 issues would be rectified if the IGCC coal plant were sited at a previously developed site, as 6 many contain some level of rail or transmission infrastructure, and would be in areas 7 accustomed to industrial uses. Impacts at a previously developed site would be SMALL to 8 MODERATE.

9 • Historic and Archaeological Resources

At the HNP site, a cultural resource inventory would likely be needed for any onsite property that has not been previously surveyed. Other lands, if any, that are acquired to support the plant would also likely need an inventory of field cultural resources, identification and recording of existing historic and archaeological resources, and possible mitigation of adverse effects from subsequent ground-disturbing actions related to physical expansion of the plant site.

16 Before construction at an alternate, undeveloped site, studies would be needed to identify, 17 evaluate, and develop mitigation measures for the potential impacts of new plant 18 construction on cultural resources. The studies would be needed for all areas of potential 19 disturbance at the proposed plant site and along associated corridors where new 20 construction would occur (e.g., roads, transmission corridors, rail lines, or other rights-of-21 way). Historic and archaeological resource impacts can generally be effectively managed 22 and as such would be considered SMALL for the existing site and would be SMALL to 23 MODERATE at a new site. For a previously developed site, impacts on cultural and historic 24 resources would be SMALL, as the area has previously been developed, and previous 25 development either removed or surveyed items of archaeological interest.

26 • Environmental Justice

No environmental impacts were identified that would result in disproportionately high and
adverse environmental impacts to minority and low-income populations if a replacement
IGCC coal-fired plant were built at the HNP site. Some impacts on housing availability and
lease prices during construction would occur, and this could disproportionately affect the
minority and low-income populations.

Impacts on minority and low-income populations due to the shutdown of HNP would depend
 on the number of jobs and the amount of tax revenue lost to the communities surrounding
 the power plant. Closure of HNP would reduce the overall number of jobs and tax revenue
 generated in the region that was directly and indirectly attributed to plant operations.
 However, given the rapid economic growth of Wake County and the Raleigh-Durham area, it

December 2007 8-43 Draft NUREG-1437, Supplement 33

- is likely that these losses would be replaced by the development of new businesses and
 new sources of tax revenue in the region. Since CP&L's tax payments represent a small
 percentage of Wake County's total annual property tax revenue, it is unlikely that social
 services would be seriously affected. Therefore, minority and low-income populations in the
 vicinity of HNP would not likely experience any disproportionately high and adverse
 socioeconomic impacts from the shutdown of HNP.
- 7 The environmental effect of plan shutdown would reduce the amount of operational impacts
 8 on the environment. Therefore, minority and low-income populations in the vicinity of HNP
 9 would not likely experience any disproportionately high and adverse environmental impacts
 10 from the shutdown of HNP.
- 11 Impacts at other sites would depend upon the site chosen and the nearby population
- distribution, but would be SMALL to MODERATE for alternate sites. For previously
- 13 developed industrial sites, impacts would be larger, depending on the locations of low-
- 14 income populations.

15 8.2.3 Natural Gas-Fired Combined-Cycle Generation

- 16 In this section, NRC staff examines the environmental impacts of the natural gas-fired
- 17 alternative at both the HNP site and at an alternate site. The NRC staff assumed that a natural
- 18 gas-fired plant would use a closed-cycle cooling system. At the HNP site, the NRC staff
- 19 assumed that the new plant would make use of the existing cooling system, including cooling 20 tower intake and outlet
- 20 tower, intake, and outlet.
- 21 If a new natural gas-fired plant were built on the existing property to replace HNP, approximately
- 22 3.2 km (2 mi) of new, 20-cm (8-in.) gas pipeline would be necessary to connect the plant to
- 23 existing gas pipelines north of the plant (Progress Energy 2006b). This would require a 15-m
- 24 (50-ft) wide corridor, resulting in disturbance to as much as 4.9 ha (12 ac) of land. CP&L
- 25 indicates that this new pipeline may necessitate additional improvements to the statewide
- 26 pipeline system.
- 27 NRC staff assumed that a replacement natural gas-fired plant would use combined-cycle
- technology. Compared to simple-cycle combustion turbines, combined cycle plants are
- significantly more efficient, and thus provide electricity at lower levelized costs. Typically, they
- 30 support intermediate loads, but they are capable of supporting a baseload duty cycle and thus
- 31 provide an alternative to the renewed operating license.
- 32 In a combined-cycle unit, hot combustion gases in a combustion turbine rotate the turbine to
- 33 generate electricity. Waste combustion heat from the combustion turbine is routed through a

8-44

34 heat-recovery steam generator, which then powers a steam turbine electrical generator.

- 1 In the HNP ER, CP&L asserts that three units based on existing Siemens combined cycle
- 2 systems would be constructed to replace HNP (Progress Energy 2006b). After reviewing
- 3 commercially available combined cycle power plant, the NRC staff assumed that these units
- 4 would be Siemens SCC6-5000F units with heat rates of 5990 Btu/kWh. NRC staff believes
- 5 these units appropriately reflect modern combined-cycle power plant technology, and also note
- 6 that examining these units for the purpose of environmental impact analysis does not mean that
- 7 they are the units most likely to be chosen by CP&L or other relevant authorities should they
- 8 choose to implement a gas-fired alternative.
- 9 The NRC staff reviewed this information and compared it to environmental impact information in
- 10 the GEIS. Although the operating license renewal period is only 20 years, the impact of
- 11 operating the natural gas-fired alternative for 40 years is considered (though this may modestly
- 12 exceed the expected lifetime of a combined-cycle plant, it is consistent with impacts for the
- 13 other fossil-fueled alternatives).
- 14 NRC staff discusses the overall impacts of the natural gas-fired generating system in the
- 15 following sections and summarizes them in Table 8-4. The extent of impacts at an alternate site
- 16 would depend on the location of the site selected.
- 17 Land Use

18 For siting at HNP, existing facilities and infrastructure would be used to the extent 19 practicable, limiting the amount of new construction that would be required. Specifically, the 20 NRC staff assumed that the natural gas-fired replacement plant alternative would use the 21 cooling tower system, switchvard, offices, and transmission line rights-of-way. Much of the 22 land that would be used has been previously disturbed. NRC staff in the GEIS asserted that 23 a 1000 MWe gas-fired plant would require 45 ha (110 ac). As such, a plant of the size 24 proposed for replacing HNP's capacity would require 40 ha (100 ac). NRC staff notes that 25 by using structures from the existing HNP unit, land use impacts would be minimized. CP&L estimated a land-use impact of 24 ha (60 ac) for a gas-fired alternative constructed on the 26 27 HNP site (Progress Energy 2006b). There would be an additional impact of up to 28 approximately 4.9 ha (12 ac) for construction of a gas pipeline.

- For construction at an alternate site, the NRC staff assumed that 40 ha (100 ac) would be needed for the plant and associated infrastructure. In addition, anywhere from tens to
- thousands of acres would be disturbed by installing gas pipelines and electric transmission
- lines. NRC staff expects that this area would be reduced if a gas-fired alternative was
 constructed on a previously-developed industrial site. Many former industrial sites have
- 34 easier access to pipelines and transmission capacity than undeveloped sites.

Regardless of where a gas-fired alternative is built, additional land would be required for natural gas wells and collection stations. According to the GEIS, a 1000 MWe gas-fired plant requires approximately 1500 ha (3600 ac) for wells, collection stations, and pipelines (NRC 1996). Much

- 1 of the land area necessary for the gas-fired alternative would be in existing gas-extraction
- 2 areas. Partially offsetting these offsite land requirements would be the elimination of the need
- 3 for uranium mining to supply fuel for HNP. In the GEIS (NRC 1996), the NRC staff estimated
- 4 that approximately 400 ha (1000 ac) would be affected for mining the uranium and processing it
- 5 during the operating life of a 1000 MWe nuclear power plant. Overall, land-use impacts would
- 6 be SMALL to MODERATE for an alternative at the HNP site. Impacts would generally be
- 7 similar at an undeveloped site, as the primary driver for these impacts would be the large area
- 8 of land necessary for natural gas infrastructure. At an alternate site, additional pipelines or
- 9 transmission lines may also be necessary. As such, impacts would be SMALL to LARGE

Impact Category		HNP Site	Alternate Site	
	Impact	Comments	Impact	Comments
Land Use	SMALL to MODERATE	Less than 40 ha (100 ac) for powerblock, offices, roads, and parking areas, some of which would be reused from the existing HNP site. Additional impact of up to approximately 4.9 ha (12 ac) for construction of an underground gas pipeline.	SMALL to LARGE	Approximately 40 ha (100 ac) for power block, offices, roads, and parking areas. Power line and gas pipeline impacts may vary widely, from tens of acres to thousands of acres. Previously developed sites would experience lower impacts than undeveloped sites.
Ecology	SMALL	As the alternative would use undeveloped areas at the current HNP site, terrestrial impacts would be minimal. Relatively little land would be disturbed for a pipeline, though actual land characteristics would drive pipeline impacts. Aquatic ecology actually benefits from gas-fired alternative, as the combined- cycle plant requires significantly less makeup water and discharges less blowdown than HNP.	SMALL to MODERATE	Impact depends on location and ecology of the site, surface water body used for intake and discharge, and transmission and pipeline routes; potential habitat loss and fragmentation; reduced productivity and biological diversity. These issues would be much smaller on a previously developed site.
Water Use and Quality—Surface Water	SMALL	Uses a closed-cycle cooling system with natural gas-fired combined-cycle units. This would result in a significant reduction in water use due to lower levels of heat rejection.	SMALL to MODERATE	Impact depends on volume of water withdrawn and discharged, as well as characteristics of the surface water body.
Water Use and Quality— Groundwater	SMALL	HNP uses no groundwater. A combined-cycle alternative would continue to use Harris Reservoir for all water needs rather than use groundwater.	SMALL to MODERATE	Impact depends on volume of water withdrawal, though, though it is not likely to be used for cooling makeup.

Table 8-4. Summary of Environmental Impacts of Natural Gas-Fired Generation at HNP Site and an Alternate site Using Closed-Cycle Cooling

Impact Category	HNP Site		Alternate Site	
	Impact	Comments	Impact	Comments
Air Quality	SMALL to MODERATE	Emissions: • Sulfur oxides 62.3 MT (69 tons/yr)	SMALL to MODERATE	Same emissions as at HNP site.
		 Nitrogen oxides 200 MT (220 tons/yr) 		
		Carbon monoxide 41.5 MT (46 tons/yr)		
		 PM₁₀ particulates 34.8 MT (38 tons/yr) 		
		 Small amounts of hazardous air pollutants 		
Waste	SMALL	Solid waste primarily due to emission controls and plant operations.	SMALL	Same waste produced as at the HNP site.
Human Health	SMALL	Impacts are uncertain, but considered SMALL as the plant would comply with health- informed standards in the Clean Air Act and other relevant emissions regulations.	SMALL	Similar impacts to those at the HNP site.
Socioeconomics	SMALL	During construction, impacts would be SMALL. Up to 1090 additional workers during the peak of the 3-year construction period, followed by reduction from current HNP work force of 720 to 136; tax base preserved. Impacts during operation would be SMALL.	SMALL to MODERATE	During construction, impacts would be SMALL to MODERATE, depending on site. Up to 1090 addi- tional workers during the peak of the 3-year construction period. Wake county would lose jobs and tax base, while other counties would lose jobs. Impacts during operation would be SMALL.
Socioeconomics (Transportation)	SMALL to MODERATE	Transportation impacts would likely be SMALL to MODERATE, primarily with construction activities.	SMALL to MODERATE	Transportation impacts could be SMALL to MODERATE, primarily with construction activities.

Draft NUREG-1437, Supplement 33

Impact Category		HNP Site	Alternate Site	
	Impact	Comments	Impact	Comments
Aesthetics	SMALL	Aesthetic impact due to plant units and stacks would be minor compared to exiting HNP structures.	SMALL to MODERATE	Greatest impact would be from the new transmission line and pipeline right-of- way that would be needed. Overall impact would be SMALL for previously developed sites and SMALL to MODERATE for undeveloped sites.
Historic and Archeological Resources	SMALL	Any potential impacts could be effectively managed given the plant's small footprint.	SMALL to MODERATE	Any potential impacts would be effectively managed, though pipeline and transmission line may have SMALL to MODERATE impacts.
Environmental Justice	SMALL	Impacts on minority and low- income communities would be similar to those experienced by the population as a whole, which are SMALL. Some additional impacts on rental housing may occur during construction, though these would not be noticeable.	SMALL to MODERATE	Impacts would vary depending on population distribution and location of the site.

1 • Ecology

2 At the HNP site, there would be ecological impacts to land use for siting of the gas-fired 3 plant, though these are likely to be small since the disturbed area of the plant would likely 4 accommodate a new combined-cycle gas plant. There would also be some ecological 5 impacts associated with bringing a new underground gas pipeline to the HNP site, though 6 this is dependent upon habitat disturbed during construction, which is, in turn, dependent on 7 pipeline routing. Since CP&L estimates this pipeline would require only 4.9 ha (12 ac) to 8 reach the plant, this impact is unlikely to noticeably affect important ecological features. 9 Aquatic ecology actually benefits from gas-fired alternative, as the combined-cycle plant requires significantly less makeup water and discharges less blowdown than HNP. 10 11 Ecological impacts at an alternate site would depend on the nature of the land converted for 12 the plant and the possible need for a new gas pipeline and/or transmission line. 13 Construction of the transmission line and construction and/or upgrading of the gas pipeline 14 to serve a plant at an alternate site would have temporary ecological impacts, though these 15 would be substantial. Ecological impacts to the plant site and utility rights of way would

include impacts on threatened or endangered species, wildlife habitat loss and reduced
 productivity, habitat fragmentation, and a local reduction in biological diversity. At an
 alternate site, the cooling makeup water intake and discharge would have aquatic resource
 impacts. These impacts would be smaller at a previously developed site, owing to generally
 closer access to pipelines and transmission lines than at greenfield sites. Overall, the
 ecological impacts would be considered SMALL at the HNP site and SMALL to MODERATE

- 7 at a different location.
- 8 Water Use and Quality

9 Surface Water. Combined-cycle gas-fired plants are highly efficient and require less 10 cooling water than other generation alternatives, including the existing plant. Plant 11 discharge would consist mostly of cooling tower blowdown, with the discharge having a 12 slightly higher temperature and increased concentration of dissolved solids relative to the 13 receiving body of water, as well as intermittent low concentrations of biocides (e.g., 14 chlorine). In addition to the cooling tower blowdown, process waste streams and sanitary 15 waste water would also be discharged, though these discharges would be much smaller 16 than at the existing plant since a gas-fired alternative would employ many fewer people. All 17 discharges would be regulated through a NPDES permit, which is administered by 18 NCDENR. Finally, some erosion and sedimentation would probably occur during 19 construction (NRC 1996), though the GEIS indicates this would be SMALL. Overall, the 20 impacts to water use and quality at the HNP site from a gas-fired alternative would be 21 considered SMALL, and would be less than the proposed action.

22 A natural gas-fired plant at an alternate site is assumed to use a closed-cycle cooling 23 system with cooling towers. The NRC staff assumed that surface water would be used for 24 cooling makeup water and discharge. Intake and discharge would involve relatively small 25 quantities of water compared to once-through cooling. The impact on the surface water would depend on the volume of water needed for makeup water, the discharge volume, and 26 27 the characteristics of the receiving body of water. Intake from and discharge to any surface 28 body of water would be regulated by the NCDENR. The impacts would be SMALL to 29 MODERATE.

Groundwater. HNP currently uses no groundwater. It is likely that a gas-fired alternative
 would also not use groundwater. Impacts at the HNP site would thus be SMALL.
 Groundwater impacts at an alternate site may vary widely depending on whether the plant
 uses groundwater for any of its water needs, though it would be unlikely that a plant on an
 alternate site would use groundwater for cooling system makeup water. Impacts at an
 alternate site would be SMALL to MODERATE.

1 Air Quality

2 Natural gas is a relatively clean-burning fuel. The gas-fired alternative would release similar 3 types of emissions, but in lesser quantities, than the coal-fired alternative.

4 Currently, Wake County and the neighboring counties of Johnston, Chatham, Durham, 5 Franklin and Nash are non-attainment areas for ozone under the Clean Air Act (EPA 6 2007b). These counties are either in attainment or unclassified for other criteria pollutants 7 (EPA 2007b). A new gas-fired plant located in an ozone non-attainment area would need to 8 purchase emissions credits from existing emitters of ozone-causing chemicals, including

- 9 NO_x.
- 10 A gas-fired alternative at the HNP site or another non-attainment area site would require
- 11 Non-Attainment Area permit and a Title V operating permit under the Clean Air Act. A new
- 12 combined-cycle natural gas power plant would also be subject to the new source
- 13 performance standards for such units at 40 CFR 60, Subparts Da and GG. These
- 14 regulations establish emission limits for particulates, opacity, SO₂, and NO_x.
- 15 EPA has various regulatory requirements for visibility protection in 40 CFR 51, Subpart P,
- 16 including a specific requirement for review of any new major stationary source in an area
- 17 designated attainment or unclassified under the Clean Air Act.
- 18 Section 169A of the Clean Air Act (42 USC 7491) establishes a national goal of preventing 19 future and remedying existing impairment of visibility in mandatory Class I Federal areas 20 when impairment results from man-made air pollution. EPA issued a new regional haze rule 21 in 1999 (64 FR 35714) (EPA 1999). The rule specifies that for each mandatory Class I 22 Federal area located within a State, the State must establish goals that provide for 23 reasonable progress towards achieving natural visibility conditions. The reasonable 24 progress goals must provide for an improvement in visibility for the most impaired days over 25 the period of the implementation plan and ensure no degradation in visibility for the least-26 impaired days over the same period (40 CFR 51.308(d)(1)). If a natural gas-fired plant were 27 located close to a mandatory Class I area, additional air pollution control requirements 28 would be imposed. North Carolina contains five Class I areas, one of which, Swanquarter 29 Wilderness Area, is potentially downwind of a coal-fired alternative at HNP (EPA 2007a). 30 Swanquarter is approximately 298 km (185 mi) east of the HNP site. A gas-fired alternative 31 at HNP may need additional pollution controls to keep from impairing visibility in this area. 32 Additionally, a gas-fired plant at an alternate site nearer to a Class I area may require even 33 more stringent controls.
- 34 NRC staff projects the following emissions for a gas-fired alternative based on EPA 35 emissions factors (EPA 2000a):
- 36 Sulfur oxides – 62.3 tons/yr
- 37
- Nitrogen oxides 200 tons/yr 0

December 2007

8-51

2

- 1 o Carbon monoxide 41.5 tons/yr
 - PM₁₀ particulates 34.8 tons/yr

The total amount of nitrogen oxides which can be emitted by North Carolina in the 2007
ozone season (May 1–September 30) is set out at 40 CFR 51.121(e). For North Carolina,
the amount is 150,000 MT (165,306 tons). A new gas-fired power plant would need to buy
credits if it was likely to cause North Carolina to exceed this amount.

A natural gas-fired plant would also have unregulated carbon dioxide emissions. An IGCC
plant would emit approximately 2,330,000 tons of CO₂ per year (2,110,000 MT) (DOE/EIA
2007a).

In December 2000, EPA issued regulatory findings on emissions of hazardous air pollutants
 from electric utility steam-generating units (EPA 2000b). Natural gas-fired power plants
 were found by EPA to emit arsenic, formaldehyde, and nickel (EPA 2000b). Unlike coal and
 oil-fired plants, EPA did not determine that emissions of hazardous air pollutants from
 natural gas-fired power plants should be regulated under Section 112 of the Clean Air Act.

Construction activities would also result in some air effects, including those from temporary
 fugitive dust, though construction crews would employ dust-control practices to limit this
 impact. Exhaust emissions would also come from vehicles and motorized equipment used
 during the construction process, though these emissions are likely to be intermittent in
 nature and will occur over a limited period of time. As such, construction stage impacts
 would be SMALL.

The overall air-quality impact for a new natural gas-fired plant sited at HNP or at an alternate site would be SMALL to MODERATE, depending on control technology employed during the operating stage.

• Waste

Burning natural gas fuel generates small amounts of waste, though a plant using selective catalytic reduction (SCR) to control NO_x will generate spent SCR catalyst from NO_x emissions control and small amounts of solid-waste products (i.e., ash). In the GEIS, the NRC staff concluded that waste generation from gas-fired technology would be minimal (NRC 1996). Waste-generation impacts would be so minor that they would not noticeably alter any important resource attribute.

- Constructing a gas-fired alternative would generate small amounts of waste, though many construction wastes can be recycled, and land-clearing debris would be disposed of onsite.
- Overall, the waste impacts would be SMALL for a natural gas-fired plant sited at HNP or atan alternate site.

Draft NUREG-1437, Supplement 33

1 • Human Health

2 In Table 8-2 of the GEIS, the NRC staff identifies cancer and emphysema as potential 3 health risks from gas-fired plants (NRC 1996). The risk may be attributable to NO_{x} 4 emissions that contribute to ozone formation, which in turn contribute to health risks. NO_x 5 emissions from any gas-fired plant would be regulated as mentioned in the Air Quality 6 section. Human health effects would not be detectable or would be sufficiently minor that 7 they would neither destabilize nor noticeably alter any important attribute of the resource. Overall, the impacts on human health of the natural gas-fired alternative sited at HNP or at 8 9 an alternate site would be considered SMALL.

10 • Socioeconomics

11 Construction of a natural gas-fired plant would take approximately 3 years (DOE/EIA 12 2006b). Peak employment would be approximately 1090 workers (NRC 1996). NRC staff assumed that construction would take place while HNP continues operation and would be 13 14 completed by the time it permanently ceases operations. During construction, the communities surrounding the HNP site would experience an increased demand for rental 15 16 housing and public services that would have SMALL impacts given the area's population. 17 These impacts could be reduced by construction workers commuting to the site from other 18 parts of the Raleigh-Durham-Chapel Hill area. The natural gas-fired plant would provide a 19 new tax base to offset the loss of tax base associated with decommissioning of the HNP unit 20 in Wake County. Other counties would likely experience little impact, as HNP pays 90% of 21 its local taxes to Wake County. Since the region's growing economy effectively mitigates 22 most socioeconomic impacts of both construction and operation, the appropriate 23 characterization of non-transportation socioeconomic impacts for a natural gas-fired plant 24 constructed at the HNP site would be SMALL to MODERATE. For siting at an alternate site, 25 impacts in Wake County would be SMALL from loss of tax base.

Compared to the coal-fired and nuclear alternatives, the smaller size of the construction
 work force, the shorter construction time frame, and the smaller size of the operations work
 force would mitigate socioeconomic impacts. In addition, the communities around HNP
 would experience relatively minor impacts of HNP operational job loss and loss of tax
 revenue. For these reasons, socioeconomic impacts associated with construction and
 operation of a natural gas-fired power plant would be SMALL for siting at HNP, and SMALL
 to MODERATE at an alternate site.

Transportation impacts associated with construction and operating personnel commuting to the plant site would depend on the population density and transportation infrastructure in the vicinity of the site. The impacts would be SMALL to MODERATE for siting at either HNP or an alternate site.

1 • Aesthetics

At the HNP site, the two turbine buildings (100 ft tall) and four exhaust stacks (approximately
150 ft tall) would not be visible during daylight hours from offsite due to extensive site
forestation. The gas pipeline compressors may be visible if they are located near roads,
though they are relatively small. Noise and light from the plant may be detectable offsite,
but would also be screened by the site's trees. The visual impact, then from a new
combined-cycle plant on the current HNP site, would be SMALL.

8 At an alternate site, the buildings, cooling towers, cooling tower plumes, and the associated transmission line and gas pipeline compressors may be visible offsite. Visual impacts from 9 10 new transmission lines or a pipeline right-of-way would also be significant, though these 11 may be minimized by building near transmission or on previously-developed land. 12 Additionally, aesthetic impacts would be mitigated if the plant were located in an industrial 13 area adjacent to other power plants. Unlike the coal-fired alternatives, the gas-fired plant 14 lacks a coal pile, rail spur, and frequent coal deliveries. Overall, the aesthetic impacts 15 associated with an alternate site would be SMALL to MODERATE.

16 • Historic and Archaeological Resources

At HNP, a cultural resource inventory would likely be needed for any onsite property that
has not been previously surveyed. Other lands, if any, that are acquired to support the plant
would also need an inventory of cultural resources, identification and recording of existing
historic and archaeological resources, and possible mitigation of adverse effects from
subsequent ground-disturbing actions related to physical expansion of the plant site. Since
the gas-fired alternative uses little land, and most of it would have been previously
disturbed, the impact of the gas-fired alternative at the HNP site would be SMALL.

24 Before construction at an alternate site, studies would likely be needed to identify, evaluate, 25 and address mitigation of the potential impacts of new plant construction on cultural 26 resources. The studies would be needed for all areas of potential disturbance at the 27 proposed plant site and along associated corridors where new construction would occur 28 (e.g., roads, transmission and pipeline corridors, or other rights-of-way). Building on a 29 previously developed site would minimize the likelihood of affecting historical or 30 archaeological resources, as previous development either removed these resources or 31 previous studies identified their locations. At an alternate, undeveloped site, the impact 32 would be SMALL to MODERATE

- 33 Environmental Justice
- No environmental impacts were identified that would result in disproportionately high and adverse environmental impacts on minority and low-income populations if a replacement

Draft NUREG-1437, Supplement 33

natural gas-fired plant were built at the HNP site. Some impacts on housing availability and
 lease prices during construction might occur, and this could affect minority and low-income
 populations.

4 Impacts on minority and low-income populations due to the shutdown of HNP would depend 5 on the number of jobs and the amount of tax revenue lost to the communities surrounding the power plant. Closure of HNP would reduce the overall number of jobs and tax revenue 6 7 generated in the region that was directly and indirectly attributed to plant operations. 8 However, given the rapid economic growth of Wake County and the Raleigh-Durham area, it 9 is likely that these losses would be replaced by the development of new businesses and 10 new sources of tax revenue in the region. Since CP&L's tax payments represent a small 11 percentage of Wake County's total annual property tax revenue, it is unlikely that social 12 services would be seriously affected. Therefore, minority and low-income populations in the 13 vicinity of HNP would not likely experience any disproportionately high and adverse 14 socioeconomic impacts from the shutdown of HNP.

The environmental effect of plan shutdown would reduce the amount of operational impacts
 on the environment. Therefore, minority and low-income populations in the vicinity of HNP
 would not likely experience any disproportionately high and adverse environmental impacts
 from the shutdown of HNP.

Impacts at an alternate site would depend upon the site chosen, nearby population
 characteristics, and economic opportunity. These impacts would range from SMALL to

21 MODERATE, depending on the distribution of low-income and minority population.

22 8.2.4 New Nuclear Generation

23 Since 1997 the NRC has certified four new standard designs for nuclear power plants under 24 10 CFR 52, Subpart B. These designs are the 1300 MWe U.S. Advanced Boiling Water 25 Reactor (10 CFR 52, Appendix A), the 1300 MWe System 80+ Design (10 CFR 52, Appendix 26 B). the 600 MWe AP600 Design (10 CFR 52, Appendix C), and the 1100 MWe AP1000 Design 27 (10 CFR 52, Appendix C). One additional design is awaiting certification, and five others are 28 undergoing pre-application reviews. All of the designs currently certified or awaiting certification 29 are light-water reactors. Several designs in pre-application review are not light water reactors; 30 these include the helium-cooled Pebble Bed Modular Reactor and the heavy water moderated 31 and cooled Advanced Candu Reactor, ACR-700. Although NRC has received no applications 32 for a construction permit or a combined license based on certified designs, NRC has received 33 several early site permit (ESP) applications, and has approved the first ESPs at the Clinton site 34 near Clinton, Illinois (ESP issued on March 15, 2007), and the Grand Gulf site, in Claiborne 35 County, Mississippi (ESP issued on March 27, 2007). These ESP applications and design certification applications indicate continuing interest in the possibility of licensing new nuclear 36 37 power plants. In addition, recent escalation in natural gas and electricity prices have made new

December 2007

Draft NUREG-1437, Supplement 33

- 1 nuclear power plant construction more attractive from a cost standpoint, though academic and
- 2 investment communities remain uncertain as to what new nuclear plants will actually cost.
- 3 Given current uncertainty and expressed industry interest in new nuclear construction, NRC
- 4 staff will evaluate the new nuclear generation option in depth for both the HNP site and an
- 5 alternate site. CP&L did not consider a new nuclear reactor at an alternate site in the HNP ER.
- 6 The NRC staff assumed that the new nuclear plant would have a 40-year lifetime. This allows
- 7 for comparisons between a new nuclear plant and other alternatives, and also coincides with
- 8 the initial licensing period for a new nuclear plant.
- 9 NRC has summarized environmental data associated with the uranium fuel cycle in Table S-3 of
- 10 CFR 51.51. The impacts shown in Table S-3 are representative of the impacts that would be
- 11 associated with a replacement nuclear power plant built to one of the certified designs, sited at
- 12 HNP or an alternate site. The impacts shown in Table S-3 are for a 1000-MWe reactor and
- 13 would need to be adjusted to reflect impacts of 900 MW of new nuclear power.⁽⁷⁾ The
- environmental impacts associated with transporting fuel and waste to and from a light-water
- 15 cooled nuclear power reactor are summarized in Table S-4 of 10 CFR 51.52. NRC staff
- 16 summarize findings on National Environmental Policy Act (NEPA) issues for license renewal of
- 17 nuclear power plants in Table B-1 of 10 CFR 51 Subpart A, Appendix B.
- 18 NRC staff notes that this analysis addresses the potential impacts of a reactor constructed at
- the current HNP site for the purposes of replacing the existing HNP unit. This analysis is not
- 20 meant to be indicative of the impacts one would expect from the two units that CP&L has
- indicated they may possibly construct at the HNP site should they file a combined construction
 and operating license (COL) application and receive approval from NRC. NRC staff would
- 23 initiate a separate, detailed environmental impact statement to address the design-specific and
- site-specific impacts from those units if and when CP&L submits a COL.
- NRC staff discusses the overall impacts of a new nuclear generating alternative in the following
 sections, and summarizes impacts in Table 8-5. The extent of impacts at an alternate site
 would depend on the location of the particular site selected.
- 28 Land Use
- The existing facilities and infrastructure at the HNP site would be used to the extent
 practicable, limiting the amount of new construction that would be required. Specifically, the

⁽⁷⁾ NRC staff notes that while Table S-3 does not estimate impacts from unregulated CO₂ emissions during the nuclear fuel cycle, Table S-3 does indicate that energy consumed during the cycle is roughly equal to that generated by a 45 MWe conventional coal-fired plant, and thus provides a means of approximating unregulated CO₂ emissions.

NRC staff assumed that a replacement nuclear power plant would use the existing cooling
 tower system, switchyard, offices, and transmission line rights-of-way. Much of the land that
 would be used has been previously disturbed.

A replacement nuclear power plant at the HNP site would alter approximately 200 to 400 ha (500 to 1000 ac) of land to plant use (NRC 1996). Some of this land may already have been converted into parking lots or other auxiliary structures and can be modified to support the new plant. There would be little net change in land needed for uranium mining because land needed for the new nuclear plant would offset land needed to supply uranium for fuel HNP, though the GEIS indicates that new reactor designs may require more uranium than existing plants.

11 The impact of a replacement nuclear generating plant on land use at the existing HNP site 12 would be best characterized as MODERATE. This impact would be greater than the 13 operating license renewal alternative, as well as greater than the gas-fired alternative and 14 likely similar to that of the coal-fired alternatives.

15 Land-use impacts at an alternate site would be similar to siting at HNP except for the land 16 needed for transmission lines necessary to connect to existing lines, and a rail spur to allow 17 deliver of major components and fuel. Depending on the site, anywhere from tens to 18 thousands of acres may be necessary. The need to construct transmission and rail capacity 19 would likely be reduced at a previously developed industrial site, though it would not 20 necessarily be eliminated. Depending particularly on transmission line routing and rail spur 21 siting, siting a new nuclear plant at an alternate site would result in MODERATE to LARGE 22 land-use impacts.

23 • Ecology

Locating a new nuclear unit at the HNP site would affect ecological resources, but existing site maintenance practices and the site's industrial nature would minimize additional impacts from the new plant on terrestrial ecology.

Siting at HNP would have a SMALL to MODERATE ecological impact that would be greater
 than renewal of the HNP operating license. Impacts become greater if more undeveloped
 land is converted to industrial uses.

At an alternate site, there would be construction impacts and new incremental operational impacts. Even assuming siting at a previously disturbed area, the impacts may include wildlife habitat loss, reduced productivity, habitat fragmentation, and a local reduction in biological diversity, depending on the degree to which the site was previously disturbed and how much remediation has taken place. A new nuclear plant at an alternate site would likely also make use of cooling towers, and would incur similar aquatic impacts to the existing HNP unit. At a new site, these impacts would likely be MODERATE, due primarily to

terrestrial impacts, but also depending on the characteristics of the water body used for cooling.

3 4 **Table 8-5**. Summary of Environmental Impacts of New Nuclear Power Generation at the HNP

 Site and an Alternate Site Using Closed-Cycle Cooling

Impact Category		HNP Site	Alternate Site	
	Impact	Comments	Impact	Comments
Land Use	MODERATE	Requires approximately 200 to 400 ha (500 to 1000 ac) for the plant. Fuel cycle effects are similar to the current plant.	MODERATE to LARGE	Same as HNP site plus land for transmission line and rail spur.
Ecology	SMALL to MODERATE	Uses undeveloped areas at current HNP site and may use offsite Progress Energy-owned areas. Aquatic ecology impacts would be similar to existing plant.	MODERATE	Impact depends on location and ecology of the site, surface water body used for intake and discharge, and transmission line route; potential habitat loss and fragmentation; reduced productivity and biological diversity.
Water Use and Quality—Surface water	SMALL	Uses existing cooling tower system.	SMALL to MODERATE	Impact would depend on the volume of water withdrawn and discharged and the characteristics of the surface water body.
Water Use and Quality— Groundwater	SMALL	Would likely use Harris Reservoir for all onsite water. A new nuclear plant would also use the existing cooling system.	SMALL to MODERATE	Impact would depend on the volume of water withdrawn, as well as characteristics of the aquifer. Groundwater would not be used for cooling system makeup water.
Air Quality	SMALL	Fugitive emissions and emissions from vehicles and equipment during construction; small amount of emissions from diesel generators and possibly other sources during operation.	SMALL	Same impacts as HNP site.

Impact		HNP Site	Alternate Site	
Category	Impact	Comments	Impact	Comments
Waste	SMALL	Waste impacts for an operating nuclear power plant are set out in 10 CFR 51, Appendix B, Table B-1. Debris would be generated and removed during construction.	SMALL	Same impacts as HNP site.
Human Health	SMALL	Human health impacts for an operating nuclear power plant are set out in 10 CFR 51, Appendix B, Table B-1.	SMALL	Same impacts as HNP site.
Socioeconomics	SMALL to MODERATE	During construction, impacts would be MODERATE, with up to 2250 workers during peak period of the 6-year construc- tion period. The operating work force assumed to be similar to HNP; tax base preserved in Wake County, but may change in surrounding counties if workers don't transfer from one plant to another. Impacts during operation would be SMALL.	SMALL to LARGE	Construction impacts depend on location. Impacts at a rural location would be LARGE. Wake County would experience a loss of tax revenue while surrounding counties would lose employment, though rapid growth in the region would offset these impacts.
Socioeconomics (Transportation)	MODERATE	Transportation impacts would be MODERATE, due primarily to construction activities. Transportation impacts of commuting plant personnel would be SMALL even if their commuting patterns differ from current plant employees.	SMALL to LARGE	Transportation impacts would be MODERATE to LARGE, primarily with construction activities. Transportation impacts of commuting plant personnel would be SMALL to MODERATE.
Aesthetics	SMALL	No new exhaust stacks or cooling towers would be needed. New containment and turbine buildings would be visible in the immediate vicinity of the plant. Visual impact at night would be mitigated by reduced use of lighting and appropriate shielding. Noise impacts would be relatively small and would be mitigated.	MODERATE to LARGE	Greatest impact is likely from new cooling towers. Also, transmission lines or a rail spur would also have significant impacts. Impacts from containment and other buildings would also be noticeable.

Impact Category	HNP Site		Alternate Site	
	Impact	Comments	Impact	Comments
Historic and Archeological Resources	SMALL	Any potential impacts can likely be effectively managed. Any offsite land acquired would need to be surveyed.	SMALL to MODERATE	Any potential impacts can likely be effectively managed. Land would need to be surveyed. Impact likely smaller at previously developed site.
Environmental Justice	SMALL	Impacts on minority and low- income communities would be similar to those experienced by the population as a whole. Some impacts on rental housing may occur during construction, though most personnel are expected to travel from nearby urban areas.	SMALL to MODERATE	Impacts would vary depending on population distribution and location of the site. Impacts to minority and low-income populations from the closure of HNP would likely to be offset by the area's economic growth.

1 • Water Use and Quality

Surface Water. The replacement nuclear plant alternative at the HNP site is assumed to
 use the existing closed-cycle cooling tower system, which would minimize incremental
 water-use and quality impacts. Harris Reservoir would likely remain the source of other
 water required by the plant. Surface-water impacts are expected to remain SMALL.

6 Cooling towers would likely be used at alternate sites. For alternate sites, the impact on the
7 surface water would depend on the volume of water needed for makeup water, the
8 discharge volume, and the characteristics of the water body. Intake from and discharge to
9 any surface body of water would be regulated by the DENR. The impacts would be SMALL
10 to MODERATE.

- Groundwater. The NRC staff assumed that a new nuclear power plant located at HNP
 would continue to obtain all water from Harris Reservoir.
- 13 Use of groundwater for a nuclear power plant located at an alternate site is a possibility.
- 14 Any groundwater withdrawal would require a permit from the local permitting authority. A
- 15 new plant is unlikely to use groundwater for cooling makeup water, however, given the
- 16 volume of water necessary.
- Overall, groundwater impacts at the current site would be SMALL, and at an alternate sitewould be SMALL to MODERATE.

1 • Air Quality

2 Construction of a new nuclear plant sited at HNP or an alternate site would result in fugitive 3 dust emissions during the construction process. These impacts are intermittent and short-4 lived. To minimize dust generation, construction crews would use applicable dust-control 5 measures. Exhaust emissions would also come from vehicles and motorized equipment 6 used during the construction process, but these would also be of limited duration. An 7 operating nuclear plant would have minor air emissions associated with diesel generators 8 and other small-scale intermittent sources. Overall, air emissions and associated impacts 9 would be SMALL.

10 • Waste

11 The waste impacts associated with operation of a nuclear power plant are set out in

12 Table B-1 of 10 CFR 51, Subpart A, Appendix B. Construction-related debris would be

13 generated during construction activities and removed to an appropriate disposal site.

14 Overall, waste impacts would be SMALL.

Siting the replacement nuclear power plant at a site other than HNP would not alter wastegeneration. Therefore, the impacts would be SMALL.

17 • Human Health

Human health impacts for an operating nuclear power plant are set out in 10 CFR 51
 Subpart A, Appendix B, Table B-1. Overall, human health impacts would be SMALL.

20 Siting the replacement nuclear power plant at a site other than HNP would not alter human 21 health impacts. Therefore, the impacts would also be SMALL.

22 • Socioeconomics

23 The construction period and the peak work force associated with construction of a new 24 nuclear power plant are currently unquantified (NRC 1996). In the absence of quantitative 25 data, NRC staff assumed a construction period of 6 years (based on DOE/EIA 2006b) and a 26 peak work force of 2250 (based on peak workforce for a 1000 MWe coal-fired plant and 27 extrapolated to the current plant size). The NRC staff assumed that construction would take 28 place while the existing nuclear unit continues operation and would be completed by the 29 time HNP permanently ceases operations. During construction, the communities 30 surrounding the HNP site would experience an increase demand for rental housing and 31 public services that would have SMALL to MODERATE impacts. These impacts could be 32 reduced by construction workers commuting to the site from other parts of the Raleigh-

December 2007

Draft NUREG-1437, Supplement 33

Durham-Chapel Hill area or from other counties. After construction, the communities would
 be impacted by the loss of the construction jobs. An alternative site would experience
 SMALL to LARGE impacts, depending on characteristics of the surrounding community and
 local economy.

5 The replacement nuclear unit is assumed to have an operating work force comparable to the 720 workers currently working at HNPS. The replacement nuclear unit would provide new 6 7 tax revenue to offset the loss of revenue associated with the decommissioning of HNP. 8 New employment, as well as the area's economic growth, would also likely offset loss of 9 HNP jobs. For all of these reasons, the appropriate characterization of non-transportation 10 socioeconomic impacts for a replacement nuclear unit constructed at HNP would be 11 SMALL; the socioeconomic impacts would be noticeable, but would be unlikely to 12 destabilize the area.

During the 6-year construction period, up to 2250 construction workers would commute to
the HNP site in addition to the 720 workers at HNP. The addition of the construction
workers, equipment, and material would increase traffic loads on existing roads around the
plant. Such impacts would be MODERATE. Transportation impacts related to commuting
of plant operating personnel would be similar to current impacts associated with operation of
HNP and would be SMALL.

19 Construction of a replacement nuclear power plant at an alternate site would relocate some 20 socioeconomic impacts, but would not eliminate them. The communities around the HNP 21 site would still experience the impact of operational job loss, though this would be offset by 22 economic growth. The communities around the new site would have to absorb the impacts 23 of a large, temporary work force (up to 2250 workers at the peak of construction) and a 24 permanent work force of approximately 720 workers. In the GEIS (NRC 1996), the NRC 25 staff indicated that socioeconomic impacts at a rural site would be larger than at an urban 26 site because more of the peak construction work force would need to move to the area to 27 work. The HNP site is within commuting distance of the Raleigh-Durham-Chapel Hill urban 28 area and is therefore not considered a rural site. Alternate sites would need to be analyzed 29 on a case-by-case basis. Non-transportation socioeconomic impacts at a rural site would be 30 LARGE. Transportation-related impacts associated with commuting construction workers at 31 an alternate site are site dependent, but would be MODERATE to LARGE. These may be mitigated somewhat if built on a previously developed site nearer to population, but such a 32 33 site would likely face opposition from urban populations. Transportation impacts related to 34 commuting of plant operating personnel at an alternate site would also be site dependent, but would be characterized as SMALL to MODERATE. 35

1 • Aesthetics

2 The containment building for a replacement nuclear power plant sited at HNP, existing 3 cooling tower, and as other associated buildings would be visible in daylight hours over 4 many miles, though extensive forestation on site may help screen these structures. The 5 replacement nuclear unit may be visible at night because of outside lighting. Visual impacts 6 could be mitigated by landscaping and selecting a color for buildings that is consistent with 7 the environment. Visual impact at night could be mitigated by reduced use of lighting and appropriate use of shielding. No exhaust stacks would be needed. Visual impacts would 8 9 likely be SMALL.

Noise impacts from a new nuclear plant would be similar to those from the existing HNP
 unit. Given the land area available around the plant, and potential noise mitigation
 measures, such as reduced use of outside loudspeakers, the impact of noise would be
 SMALL.

14 At an alternate site, there would be an aesthetic impact from the buildings, cooling towers, and the plume associated with the cooling tower. There would also be a significant 15 16 aesthetic impact associated with construction of a new transmission line to connect to other 17 lines to enable delivery of electricity to Progress Energy's transmission system. Noise and 18 light from the plant would be detectable offsite. The impact of noise and light would be 19 mitigated if the plant is located in an industrial area adjacent to other power plants or 20 industrial land uses. Overall the aesthetic impacts associated with locating at an alternative 21 site would be categorized as MODERATE to LARGE, depending on the site's 22 characteristics. The greatest contributor to this categorization would be the aesthetic impact 23 of the cooling towers and transmission lines.

• Historic and Archaeological Resources

At the HNP site, a cultural resource inventory would likely be needed for any onsite property that has not been previously surveyed. Other lands, if any, that are acquired to support the plant would also need an inventory of field cultural resources, identification and recording of existing historic and archaeological resources, and possible mitigation of adverse effects from subsequent ground-disturbing actions related to physical expansion of the plant site.

30 Before beginning construction at an alternate site, studies would be needed to identify,

31 evaluate, and address mitigation of the potential impacts of new plant construction on

- 32 cultural resources over the 200 to 400 ha (500 to 1000 ac) necessary for plant construction.
- 33 The studies would be needed for all areas of potential disturbance at the proposed plant site
- and along associated corridors where new construction would occur (e.g., roads,
- 35 transmission corridors, rail lines, or other rights-of-way). Historic and archaeological
- resource impacts can generally be effectively managed and as such would be. Effects at anundeveloped site would be SMALL to MODERATE.

1 • Environmental Justice

No environmental impacts were identified that would result in disproportionately high and
adverse environmental impacts on minority and low-income populations if a replacement
nuclear plant were built at the HNP site. Some impacts on housing availability and lease
prices during construction might occur, and this could disproportionately affect the minority
and low-income populations.

7 Impacts on minority and low-income populations due to the shutdown of HNP would depend 8 on the number of jobs and the amount of tax revenue lost to the communities surrounding 9 the power plant. Closure of HNP would reduce the overall number of jobs and tax revenue generated in the region that was directly and indirectly attributed to plant operations. 10 11 However, given the rapid economic growth of Wake County and the Raleigh-Durham area, it 12 is likely that these losses would be replaced by the development of new businesses and 13 new sources of tax revenue in the region. Since CP&L's tax payments represent a small 14 percentage of Wake County's total annual property tax revenue, it is unlikely that social 15 services would be seriously affected. Therefore, minority and low-income populations in the 16 vicinity of HNP would not likely experience any disproportionately high and adverse 17 socioeconomic impacts from the shutdown of HNP.

The environmental effect of plan shutdown would reduce the amount of operational impacts
 on the environment. Therefore, minority and low-income populations in the vicinity of HNP
 would not likely experience any disproportionately high and adverse environmental impacts
 from the shutdown of HNP.

Impacts at other sites would depend upon the site chosen and the nearby populationdistribution, but would be SMALL to MODERATE.

24 8.2.5 Utility-sponsored Conservation

In the following section, NRC staff will evaluate the environmental impacts of a conservation⁽⁸⁾ alternative to license renewal. Though CP&L currently employs a variety of conservation, energy efficiency, and other demand-side management measures, the NRC staff finds it reasonable to consider a conservation-based alternative to HNP license renewal based on several recent developments. First, in May 2007, CP&L announced plans to institute utilitybased energy efficiency programs aimed at eliminating the need for 2000 MW of electrical generating capacity in the North and South Carolina service territories (Murawski 2007, Beattie

⁽⁸⁾ NRC staff notes that conservation typically refers to all programs that reduce energy consumption, while energy efficiency refers to programs that reduce consumption without reducing services. For this section, NRC staff will use the terms interchangeably.

1 2007). Second, earlier in the same month, North Carolina's largest utility, Duke Energy 2 Carolinas, indicated that an energy efficiency program would allow it to retire 800 MW of coal 3 capacity, and would allow it to offset up to 1700 MW of capacity over four years (Fordney 2007). 4 Duke also indicated that the cost of the program would be less than the cost of constructing new 5 generation capacity. Third, the North Carolina Utilities Commission released a report in 6 December 2006 indicating that North Carolina has a statewide potential to reduce projected 7 energy consumption by 32.7% of total projected utility sales per year by 2017. The report 8 deemed approximately 25.132 gigawatt-hours (GWh) of this savings (13.9% of statewide electricity sales) to be cost-effectively achievable⁽⁹⁾ (GDS Associates 2006). Though much of 9 this savings potential likely exists during peak demand times, the magnitude of potential savings 10 11 significantly exceeds HNP's capacity, and several major efficiency measures identified in the 12 GDS Associates report would affect baseload generation needs. These announcements all 13 indicate robust opportunities for energy efficiency or conservation in North Carolina, as well as 14 costs consistent with other alternatives. As such, NRC staff will evaluate utility-sponsored 15 conservation as a feasible and commercially-available alternative to HNP license renewal. 16 Given the terminology used in the GDS Associates report, in announcements from CP&L, and in 17 the GEIS, NRC staff will use "conservation" and "energy efficiency" interchangeably. 18 The GEIS notes that a conservation alternative would have mostly SMALL or negligible

environmental impacts. NRC staff, in the GEIS, established that resource extraction and
 material disposal would be the most visible lifecycle impacts, and that some conservation

- 21 measures may also affect indoor air quality. The GEIS noted, however, that studies had not
- 22 identified direct impacts from conservation measures to indoor air quality, and that pre-existing
- contamination is a major determinant in determining post-weatherization pollution levels. The
- GEIS also noted that production of conservation measures would not require large amounts of
- 25 materials, and those it does require are common to many manufacturing processes. In addition,
- 26 the GEIS established that disposal involves normal procedures with sufficiently effective
- disposal methods and small enough amounts of hazardous compounds that no adverse health
- 28 effects would result (NRC 1996).
- 29 According to the GDS Associates in their A Study of the Feasibility of Energy Efficiency as an
- 30 Eligible Resource as Part of a Renewable Portfolio Standard for the State of North Carolina,
- 31 conducted for the North Carolina Utilities Commission, energy efficiency potential varies across
- 32 residential, commercial, and industrial building sectors (GDS Associates 2006). In each sector,
- 33 GDS provided technical potential (an indication of complete and total implementation of all
- 34 possible efficiency measures); achievable potential (an implementation level achieved by an
- aggressively funded and sustained campaign); and achievable cost-effective potential (an
 implementation level achieved by targeting aggressive and sustained implementation
- 37 campaigns toward efficiency measures with a lifetime cost of \$.05 per kWh or less).

⁽⁹⁾ GDS Associates determined \$.05 per lifetime kWh produced to be the cost-effectiveness threshold.

- 1 In the residential sector, GDS Associates determined that most achievable cost-effective
- 2 potential energy savings result from a combination of building insulation and weatherization,
- 3 Energy Star windows, Energy Star programmable thermostats, and compact fluorescent light
- 4 installation. Other energy reductions come from low-flow shower heads, water heater blankets,
- 5 and insulation and weatherization programs targeted toward low-income populations. In the
- 6 commercial sector, improved HVAC controls and motors, higher efficiency lighting and lighting
- 7 controls, improved refrigeration, better compressed air systems, and upgraded transformers
- 8 reduce energy consumption. In the industrial sector, improved lighting, motors, pumps,
- 9 lubricants, controls, and system designs, as well as system optimization and upgraded
- 10 transformers contribute to increased efficiency (GDS Associates 2006).
- 11 GDS Associates' analysis assumed that program administrators would have ten years to
- 12 implement the programs, reaching full effect by 2017. NRC staff notes that HNP's operating
- 13 license expires in 2026, and thus would allow for sufficient time to develop a suitable energy
- 14 efficiency program.
- 15 NRC staff discusses the overall impacts of a new nuclear generating alternative in the following
- 16 sections, and summarizes impacts in Table 8-6.
- 17 Land Use

18 Since CP&L would continue to use the existing transmission lines, and would continue to 19 maintain Harris Reservoir, land use impacts of an energy efficiency alternative would be 20 SMALL. It would be possible that equipment replacements would increase waste 21 generation and increased resulting landfill disposal, but given a ten-year timeline for 22 program development and implementation, it would be likely that some proportion of 23 replacements would occur at the end of the existing equipment's life (especially in the case 24 of frequently replaced items, like lightbulbs). Many replaced items (like home appliances or industrial equipment) have substantial recycling value and would likely not be landfilled. 25

26 • Ecology

27 Ecological impacts would be SMALL, but positive, as withdrawals from and discharges to 28 Harris Reservoir would cease. As no power generation alternative would take the plant's 29 place, water levels in Harris Reservoir may rise and contribute additional water to Buckhorn 30 Creek, which currently is nearly dry for part of the year, and to the Cape Fear River 31 downstream of Harris Reservoir. These impacts would be SMALL, however. Also, there 32 would be SMALL, but positive effects if plant staff stops controlling vegetation at the plant 33 site. If CP&L allowed boat access to the auxiliary reservoir after plant shutdown, aquatic 34 ecology may be affected by potential introduction of invasive species and increased boat 35 traffic as well as fishing access, though this effect would be SMALL, as well.

Draft NUREG-1437, Supplement 33

Impact Category	Impact	Comments
Land Use	SMALL	Existing reservoir, transmission lines remain in use; possible minor, speculative effects on landfill area.
Ecology	SMALL	Withdrawal from and discharge to reservoir ceases; some land may revert to other habitats; fishing may increase in former auxiliary reservoir and invasive species may be introduced, though this would have SMALL effects.
Water Use and Quality—Surface Water	SMALL	Water withdrawal and discharge would cease; additional water may flow into Buckhorn Creek downstream of Harris Reservoir, perhaps reducing stream intermittency.
Water Use and Quality— Groundwater	SMALL	Plant currently uses no groundwater; increased flow may affect groundwater around Buckhorn Creek, but aquifers are not currently used for water supply.
Air Quality	SMALL	Commuter vehicle emissions and diesel emissions would decrease, positively affecting air quality. This effect would be SMALL.
Waste	SMALL	Waste volumes generated by conservation programs would be mitigated by lengthening the program implementation timeline and through recycling. In addition, significance of other waste streams would likely swamp waste generated by an energy efficiency program.
Human Health	SMALL	Changes may occur to indoor air quality, but these are not well- established, and usually stem from pre-existing air quality issues.
Socioeconomics	SMALL	Loss of jobs offset by economic growth in area; speculative potential for additional contractor employment across North Carolina.
Socioeconomics (Transportation)	SMALL	Commuter traffic to the plant would decrease; additional traffic associated with efficiency programs would be widely distributed and would likely not be noticeable.
Aesthetics	SMALL	The existing plant would be decommissioned and an alternative structure would replace it; no noticeable impacts from energy efficiency improvements.
Historic and Archeological Resources	SMALL	No known effects.
Environmental Justice	SMALL	Depending on program design and enrollment, minority and low- income populations could benefit from energy efficiency programs.

Table 8-6. Summary of Environmental Impacts of a Conservation Alternative

2 • Water Use and Quality

Impacts to water use and quality from an energy efficiency program would be SMALL but
 positive, as withdrawals from Harris Reservoir would cease. Additional water may be
 December 2007
 8-67
 Draft NUREG-1437, Supplement 33

1 available downstream from HNP in both Buckhorn Creek and the Cape Fear River as the

2 plant would no longer evaporate water for cooling. As the plant uses no groundwater, a

3 conservation alternative would not directly affect groundwater, though increased flow to

- 4 Buckhorn Creek may affect groundwater in the immediate vicinity. As no one uses this
- 5 groundwater, the effect would not be noticeable.

6 • Air Quality

Air quality impacts from a utility-sponsored energy efficiency program would be SMALL and
positive. Emissions from commuter vehicles and diesel generators would decrease. The
GEIS noted that indoor air quality may suffer from weatherization programs that fail to
balance air quality concerns. The GEIS also noted that indoor air quality after
weatherization is most strongly affected by pre-existing air quality issues.

12 • Waste

Waste impacts from energy efficiency programs would likely be SMALL, but somewhat
 dependent on the nature of the program. Improvements to heating and cooling systems
 would generate construction wastes, while appliance replacements may also generate
 wastes. Some of these replacements may occur in the course of normal retirement over the
 10-year implementation period and thus constitute no change to normal waste streams.

18 This would be particularly the case for frequently replaced items like light bulbs.

19 While projections of waste amounts from a conservation program are speculative, statewide 20 equipment replacements and upgrades spread over 10 or more years, many of which would 21 generate several pounds of waste per resident (e.g., lightbulbs, new shower heads, new 22 thermostats), along with some which would generate hundreds to thousands of pounds of 23 waste spread over many residents (replacing commercial ventilation systems or industrial 24 motors), would keep impacts SMALL when compared to the 1.23 MT (1.36 tons) of waste 25 disposed per resident in fiscal year 2005-2006 (NCDENR/DWM 2006). Furthermore, many 26 replacements or upgrades generate waste materials with substantial recycling value (such 27 as metal scrap from appliances, ductwork, and motors) and would thus not increase the 28 burden on landfills. Some wastes, like fluorescent light bulbs, would need to be recycled as 29 they contain hazardous compounds, though they generally operate much longer than their incandescent counterparts. The GEIS noted that amounts of hazardous compounds are 30 31 small, and disposal methods are effective. Also, facilities to recycle these items currently 32 exist in North Carolina. Waste impacts from the conservation alternative, then, would be 33 SMALL.

1 • Human Health

An energy efficiency program is unlikely to have a significant effect on human health.
Changes to most building appliances would not affect health, though upgrades to HVAC
systems, insulation, and weatherization (including windows) may affect indoor air quality.
The GEIS noted that this issue has not been sufficiently studied, but that mitigation
measures would be available to correct problems. The GEIS also noted that hazardous
chemicals in the waste stream would not affect human health. As such, NRC staff
determines that these effects would be SMALL.

9 • Socioeconomics

10 Socioeconomic effects of an energy efficiency program would be SMALL. As in the no-11 action alternative, loss of jobs at HNP would be offset by economic growth in the area. 12 Additionally, a conservation program would likely employ additional workers, as noted in the 13 GEIS. Low-income populations could benefit from weatherization and insulation programs. 14 This effect would be greater than the effect for the general population because low-income 15 households experience home energy burdens more than four times larger than the average 16 household (OMB 2007). Transportation impacts would also be SMALL as fewer employees 17 commute to the plant site. Any transportation effects from the energy efficiency alternative would be widely distributed across the state, and would not be noticeable. 18

19 • Aesthetics

Impacts from energy efficiency programs would be positive, though small, as the plant is
 decommissioned and no alternative would replace it. The transmission lines and Harris
 Reservoir would remain after plant decommissioning. Traffic to the plant would decrease,
 however, as would the attendant noise and emissions. Noise impacts would occur in
 instances of upgrades to major building systems, though this impact would be highly
 intermittent and short-lived.

26 • Historic and Archaeological Resources

Impacts to archaeological resources from energy efficiency programs would be SMALL, if
 any, as a conservation alternative would not affect land use or the historical or cultural
 resources contained onsite or elsewhere in the state.

1 • Environmental Justice

GDS Associates identified weatherization programs targeting low-income residents as a
 cost-effective energy efficiency option (GDS 2006). Since low-income populations tend to
 spend a larger proportion of their incomes paying utility bills (according to the Office of
 Management and Budget, low income populations experience energy burdens more than
 four times as large as those of average households [OMB 2007]). Impacts to environmental
 justice from energy efficiency programs would be SMALL, depending on program design
 and enrollment.

9 8.2.6 Purchased Electrical Power

10 CP&L currently relies on purchased power from a variety of generators. In the summer of 2007, CP&L indicated a net purchased power capacity of 1442 MW. Through 2016, CP&L anticipates 11 12 at least 1147 MW of purchased capacity (Progress Energy 2006a). Thus, NRC staff believes 13 purchased power represents a reasonable alternative to license renewal. In the HNP ER, CP&L 14 indicated that purchased power capacity would likely be available within the Carolinas. Impacts 15 would likely be similar to those of the above generating options; if CP&L's purchased power 16 causes currently existing capacity to operate at higher capacity factors, rather than triggering 17 new construction, then construction stage impacts would be eliminated. It is possible, however, that purchased power would then come from older, less efficient plants, plants with once 18 19 through cooling, or plants without modern emissions controls. In addition, if power purchased to 20 replace HNP's capacity came from plants built specifically to supply CP&L's needs, the impacts 21 would be the same as for the alternatives already discussed and constructed at alternate sites. 22 As such, impacts are difficult to quantify, though likely similar to other alternatives considered in 23 Sections 8.2.1 through 8.2.5 in this draft SEIS, as well as in the GEIS. 24 Given the location of HNP, it would be unlikely that CP&L would be able to purchase power from

25 Canada or Mexico to replace HNP's capacity, regardless of whether either country has sufficient

- 26 existing export capacity.
- 27 Since purchased power may come from a variety of generating resources, including coal,
- 28 natural gas, nuclear, hydroelectric, and perhaps oil-fired installations, NRC staff believes
- 29 impacts from the purchased power alternative would be generally greater than the impacts of
- 30 license renewal, and similar to impacts of the other generation alternatives staff considered in
- 31 this section.

32 8.2.7 Other Alternatives

Other generation technologies NRC staff considered but determined to be individually
 inadequate to serve as alternatives to HNP are discussed in the following paragraphs.

1 8.2.7.1 Oil-Fired Generation

2 EIA projects that oil-fired plants will account for very little of the new generation capacity in the

3 United States during the 2007 to 2030 time period, and overall oil consumption for electricity

4 generation will decrease because of higher fuel costs and lower efficiencies (DOE/EIA 2007).

5 Oil-fired generation is more expensive to operate than nuclear or coal-fired plants, though it is

6 less expensive than either to construct. Future increases in oil prices are expected to make oil-

7 fired generation increasingly more expensive than coal-fired generation. The high cost of oil

8 has prompted a steady decline for use in electricity generation. For these reasons, oil-fired

9 generation will not be evaluated at an alternative to HNP license renewal.

10 8.2.7.2 Wind Power

11 Wind power, by itself, is not suitable for large base-load capacity. As discussed in Section 8.3.1

12 of the GEIS, wind has a high degree of intermittency, and average annual capacity factors for

13 wind plants are relatively low (of the order of 30 to 40 percent). Wind power, in conjunction with

14 energy storage mechanisms or another, readily dispatchable power source, like hydropower,

15 might serve as a means of providing base-load power. However, current energy storage

16 technologies are too expensive for wind power to serve as a large base-load generator, and

opportunities to pair a sufficient volume of wind with hydropower do not exist in North Carolina

18 (INEEL 1997).

19 The State of North Carolina is mostly a wind power Class 1 region, though some areas,

20 particularly along ridgelines in the western part of the state, contain wind resources in Classes 4

21 through 7. Offshore areas in the east also offer wind power potential, and some areas provide

22 wind classes ranging from 4 to 6 (DOE/NREL 2007a). While wind turbines tend to be

23 economical in wind resources Class 4 and above, both ridgeline and coastal areas of the state

are protected by state law, under the Mountain Ridge Protection Act (MRPA) and the Coastal

25 Area Management Act, respectively (Bell 2006). La Capra Associates, in its 2006 report to the

26 North Carolina Utilities Commission, indicated 500 MW of practical wind potential in North

27 Carolina if one excludes prohibited western wind resources (La Capra 2006). Should

28 interpretation of the MRPA change in the future, 1000 MW of additional practical wind potential

29 is available in western North Carolina.

30 Given limitations on potential wind power sites, as well as relatively low capacity factors, NRC

31 staff does not consider wind power to be a suitable stand-alone alternative to HNP license

32 renewal. NRC staff does, however, recognize that North Carolina likely has utility-scale wind

resources, and will include wind power in a combination alternative addressed in Section 8.2.8.

1 8.2.7.3 Solar Power

2 Solar technologies use the sun's energy to produce electricity. Currently, the HNP site receives 3 an average of 4.5 to 5 kWh of solar radiation per square meter per day, as does much of the 4 state of North Carolina (DOE 2007). Since photovoltaic cells, the most likely alternative given 5 North Carolina's potential, tend to be roughly 15% efficient, a solar-powered alternative would require approximately at least 2390 ha (5910 ac) to provide an equivalent amount of electricity 6 7 to that generated by gas- and coal-fired alternatives (DOE/NREL 2006). In the GEIS, the NRC 8 staff noted that solar power is intermittent; therefore, additional collectors would be necessary to 9 account for shading. In addition, a solar powered alternative would require energy storage or a 10 backup power supply to provide electric power at night. Solar power is currently significantly 11 more costly than most other alternatives for a given amount of capacity, and as adding energy 12 storage technologies only increases the cost of solar power. NRC staff will not evaluate solar 13 power in-depth as a feasible alternative to license renewal of HNP.

14 8.2.7.4 Hydropower

- 15 The Idaho National Energy and Environmental Laboratory (INEEL) estimates that North
- 16 Carolina has 508 MW of technically available, undeveloped hydroelectric resources (INEEL
- 17 1997). This amount occurs entirely in installations of 100 MW or less. This potential is 44%
- 18 less than HNP's capacity, and thus is insufficient to serve as an alternative to license renewal.
- 19 As such, hydropower would not be considered as a feasible alternative to HNP license renewal.

20 8.2.7.5 Geothermal Energy

- 21 Geothermal plants are most likely to be sited in the western continental United States, Alaska,
- and Hawaii where hydrothermal reservoirs are prevalent (NRC 1998). There is no feasible
- 23 eastern location for geothermal capacity to serve as an alternative to HNP. As such, NRC staff
- 24 concludes that geothermal energy would not be a feasible alternative to renewal of the HNP
- 25 operating license.

26 8.2.7.6 Wood Waste

- 27 DOE notes that North Carolina has good biomass resource potential (DOE 2007). Pulp, paper,
- and paperboard industries in North Carolina consume wood and wood waste for energy
- 29 production.
- 30 In 1999, DOE researchers estimated that North Carolina has biomass fuel resources consisting
- of urban, mill, agricultural and forest residues, as well as speculative potential for energy crops.
- 32 Excluding potential energy crops, DOE projected that North Carolina had 8,367,600 MT
- 33 (9,223,700 tons) of plant-based biomass at \$50 a ton delivered (Walsh et al. 1999; costs are in

Draft NUREG-1437, Supplement 33

1 1995 dollars). The National Renewable Energy Laboratory estimates that each dry ton of wood 2 residue produces approximately 1100 kWh of electricity (DOE/NREL 2004). Assuming this

3 conversion efficiency, using all biomass available in North Carolina at \$50 per ton would

4 generate roughly 10 TWh of electricity. This is greater than the output of HNP (operating at a

5 0.9 capacity factor) by roughly 43%. Walsh notes, however, that these estimates of biomass

6 capacity contain substantial uncertainty, and that potential availability does not mean they would

actually be available at the prices indicated or that resources would be free of contamination.

8 Some of these plant wastes already have reuse value, and would likely be more costly to

9 deliver. Others, such as forest residues, may prove unsafe and unsustainable to harvest on a

10 regular basis.

11 While the GEIS notes that wood-waste plants are able to operate in a baseload duty cycle, the

12 larger wood-waste power plants are currently only 40 to 50 MWe in size. Thus, up to 23 wood

13 waste plants may be necessary to replace the capacity of HNP. Estimates in the GEIS suggest

14 that the overall level of construction impact per MW of installed capacity would be approximately

15 the same as that for a coal-fired plant, although facilities using wood waste for fuel would be

16 built at smaller scales. Like coal-fired plants, wood-waste plants require large areas for fuel

17 storage and processing and involve the same type of combustion equipment.

18 NRC staff believes North Carolina has utility-scale wood waste resources, but given

19 uncertainties in supply estimates, as well as the small size and high number of installed facilities

20 necessary to replace HNP, NRC staff does not believe wood biomass is a suitable alternative to

21 HNP license renewal. NRC staff will include wood waste facilities in a combination alternative

addressed in Section 8.2.8.

23 8.2.7.7 Municipal Solid Waste

24 Currently there are approximately 89 waste-to-energy plants operating in the United States.

25 These plants generate approximately 2700 MWe, or an average of approximately 30 MWe per

26 plant (Integrated Waste Services Association 2007). Assuming average size waste

27 incinerators, approximately 30 plants would be necessary to replace HNP.

28 Estimates in the GEIS suggest that the overall level of construction impact from a waste-fired

29 plant would be approximately the same as that for a coal-fired plant. Additionally, waste-fired

30 plants have the same or greater operational impacts than coal-fired technologies (including

31 impacts on the aquatic environment, air, and waste disposal). The initial capital costs for

municipal solid waste plants are greater than for comparable steam turbine technology at coal
 facilities or at wood waste facilities, due to the need for specialized waste separation and

34 handling equipment (NRC 1996).

The decision to burn municipal waste to generate energy is usually driven by the need for an alternative to landfills rather than by energy considerations. The use of landfills as a waste

December 2007

Draft NUREG-1437, Supplement 33

- 1 disposal option is likely to increase in the near term; with energy prices increasing, however, it is
- 2 possible that municipal waste combustion facilities may become attractive again.
- 3 Regulatory structures that once supported municipal solid waste incineration no longer exist.
- 4 For example, the Tax Reform Act of 1986 made capital-intensive projects such as municipal
- 5 waste combustion facilities more expensive relative to less capital-intensive waste disposal
- 6 alternative such as landfills. Also, the 1994 Supreme Court decision *C&A Carbone, Inc. v.*
- 7 *Town of Clarkstown* struck down local flow control ordinances that required waste to be
- 8 delivered to specific municipal waste combustion facilities rather than landfills that may have
- 9 had lower fees. In addition, increasingly stringent environmental regulations have increased the
- capital cost necessary to construct and maintain municipal waste combustion facilities
 (DOE/EIA 2001).
- 12 Given the small average installed size of municipal solid waste plants and unfavorable
- 13 regulatory environment, NRC staff does not consider municipal solid waste combustion to be a
- 14 feasible alternative to license renewal.

15 8.2.7.8 Other Biomass Derived Fuels

- 16 In addition to wood and municipal solid-waste fuels, there are several other concepts for fueling
- 17 electric generators, including burning crops, converting crops to a liquid fuel such as ethanol,
- 18 and gasifying crops (including wood waste). In the GEIS, the NRC staff points out that none of
- 19 these technologies has progressed to the point of being competitive on a large scale or of being
- 20 reliable enough to replace a baseload plant such as HNP. For these reasons, such fuels do not
- 21 offer a feasible alternative to renewal of the HNP operating license.

22 8.2.7.9 Fuel Cells

- Fuel cells work without combustion and the accompanying environmental side effects. Power is produced electrochemically by passing a hydrogen-rich fuel over an anode and air (or oxygen)
- 25 over a cathode and separating the two by an electrolyte. The only by-products are heat, water,
- and carbon dioxide. Hydrogen fuel can come from a variety of hydrocarbon resources by
- subjecting them to steam under pressure. Natural gas is typically used as the source ofhydrogen.
- 29 At the present time, fuel cells are not economically or technologically competitive with other
- 30 alternatives for baseload electricity generation. EIA projects that by 2008, fuel cells will cost
- 31 \$3,787 per installed kW, and projects a 10 MWe unit size (DOE/EIA 2006b). While it may be
- 32 possible to use a distributed array of fuel cells to provide an alternative to HNP, it would be

8-74

33 extremely costly to do so.

1 8.2.7.10 Delayed Retirement

- 2 CP&L has no plans to retire any generating units at this time (Progress Energy 2006a), and thus
- 3 delayed retirement would not be a feasible alternative to license renewal.

4 8.2.8 Combination of Alternatives

- 5 Even though individual alternatives to license renewal might not be sufficient on their own to
- 6 replace the capacity of HNP due to the small size of the resource or lack of cost-effective
- 7 opportunities, it is conceivable that a combination of alternatives might be cost-effective.
- 8 There are many possible combinations of alternatives. NRC staff believes a combination that
- 9 includes, for example, 293 MWe of combined-cycle natural gas-fired capacity, six 50-MW
- 10 biomass-fired plants, a 100 MWe wind park, and 250 MW of conservation programs would
- 11 provide an alternative that roughly approximates the amount of power produced by HNP with
- 12 some degree of overcapacity to compensate for wind capacity factors. The biomass-fired plants
- 13 would operate on wood residues and would exist throughout the state, while the natural gas
- 14 combined-cycle plant would operate at the HNP site or at an alternate site.
- 15 The GEIS indicates that wood-fired plants would serve baseload capacity, but that they tend to
- 16 operate at low efficiencies and are economic only when feedstocks are very inexpensive. In
- addition, the GEIS notes that gathering fuel for wood-fired plants can have significant
- 18 environmental impacts. NRC staff believes it is likely that 300 MWe of wood-fired generation
- 19 would have SMALL to MODERATE impacts, depending on the fuel source. If the plants were
- 20 widely distributed and feedstocks were primarily pre-existing waste streams, operational
- 21 impacts would be SMALL. Construction impacts of six wood-fired plants would be SMALL to
- MODERATE depending on plant cooling configurations and plant locations. These impacts would be mitigated by locating plants on previously disturbed land near other industrial
- 24 applications, including paper/pulp mills or other forest-products operations.
- 25 Siting a single, 293 MWe gas-fired unit at the HNP site would likely have SMALL impacts,
- similar to, but smaller than those of the gas-fired alternative NRC staff considered in Section
- 8.2.3. Initiating 250 MW of conservation programs would have overall SMALL impacts, as
- 28 determined for a larger amount of conservation capacity in Section 8.2.5.
- 29 NRC staff notes that it may be difficult to site 100 MW of wind capacity in North Carolina (Bell
- 30 2006), but such a project may be possible in unrestricted areas, such as land on the western
- 31 sides of North Carolina's sounds. A 100 MW wind park using 1.5 MW turbines (a common
- 32 commercially available size) would require roughly 6.9 to 14 ha (17 to 35 ac) of land for turbine
- 33 footprints based on DOE's Wind Farm Area Calculator (DOE/NREL 2007b), with some
- 34 additional land use for infrastructure. The total area for the park would be larger, but land
- 35 between turbines would continue to be used for agricultural purposes. Construction impacts for

- 1 the 67 turbines required would be SMALL to MODERATE, depending on the amount of land
- 2 disturbance required for installation.
- 3 The impacts of this alternative would be mostly SMALL, though potential exists for several
- 4 MODERATE impacts. Therefore, the impact of this combination alternative would be greater
- 5 than impacts of continued HNP operation or of the conservation alternative.

6 8.3 Summary of Alternatives Considered

- 7 NRC staff considered alternative actions including the no-action alternative (discussed in
- 8 Section 8.1), new generation or conservation alternatives (coal-fired supercritical and IGCC
- 9 generation, natural gas, nuclear, and conservation alternatives discussed in Sections 8.2.1
- 10 through 8.2.5, respectively), purchased electrical power (discussed in Section 8.2.6), alternative
- 11 technologies NRC staff considered inadequate to serve as alternatives (discussed in Section
- 12 8.2.7), and a combination of alternatives (discussed in Section 8.2.8).
- 13 As established in the GEIS, the need for power from HNP is assumed by NRC in the license
- 14 renewal process. Should NRC not renew HNP's license, this amount of generating capacity or
- 15 load reduction would have to come from an alternative to license renewal. In addition, even if
- 16 NRC renews the HNP operating license, CP&L could elect to meet this need with an alternative
- 17 other than continued HNP operation. Decisions about which alternative to implement,
- 18 regardless of whether NRC renews the HNP operating license, are left to utility and state-level
- 19 decisionmakers (or non-NRC Federal level decisionmakers) where applicable.
- 20 The environmental impacts from most alternatives to license renewal that NRC staff considered
- 21 would be greater than the impacts of continued HNP operation under a renewed license, which
- would have all SMALL impacts except for collective offsite radiological impacts from the fuel
- cycle and from high-level waste (HLW) and spent fuel disposal. The conservation alternative to
- 24 HNP renewal, however, also has all SMALL impacts, and some of these impacts are likely to be
- smaller than the impacts of HNP license renewal.
- 26 The NRC staff concludes, then, that conservation has the lowest levels of environmental impact
- 27 among all alternatives considered. Thus, conservation is the environmentally preferred
- alternative to the proposed federal action of renewing the HNP operating license.
- 29

1 8.4 <u>References</u>

- 10 CFR 50. Code of Federal Regulations, Title 10, *Energy*, Part 50, "Domestic Licensing of
 Production and Utilization Facilities."
- 4 10 CFR 51. Code of Federal Regulations, Title 10, *Energy*, Part 51, "Environmental Protection
 5 Regulations for Domestic Licensing and Related Functions."
- 6 10 CFR 52. Code of Federal Regulations, Title 10, *Energy,* Part 52, "Early Site Permits;
 7 Standard Design Certifications; and Combined Licenses for Nuclear Power Plants."
- 40 CFR 50. Code of Federal Regulations, Title 40, *Protection of Environment*, Part 50,
 "National Primary and Secondary Ambient Air Quality Standards."
- 10 40 CFR 51. Code of Federal Regulations, Title 40, *Protection of Environment*, Part 51,
- 11 "Requirements for Preparation, Adoption, and Submittal of Implementation Plans."
- 12 40 CFR 60. Code of Federal Regulations, Title 40, *Protection of Environment*, Part 60,
- 13 "Standards of Performance for New Stationary Sources."
- Beattie, Jeff. 2007. "Progress Push on Conservation to Delay New Nuke." *The Energy Daily.*June 1, 2007.
- 16 Bell, Steven G. 2006. "The Way the Winds are Blowing These Days: The Rapid Growth of
- 17 Wind Energy and Legal Hurdles of North Carolina's General Statutes." *North Carolina Journal*
- 18 of Law and Technology. 8 N.C. J.L. & Tech. 117 (2006). Available URL:
- 19 <u>http://www.ncjolt.org/images/stories/issues/8 1/8 nc jl tech 117.pdf</u>.
- 20 *C&A Carbone, Inc. v. Town of Clarkstown, New York*, 511 U.S. 383, (U.S. Supreme Court 1994).
- 22 Clean Air Act (CAA). 42 USC 7401, et seq.
- Fordney, Jason. 2007. "Duke Efficiency Charge to Cover Lost Power Sales." *The Energy Daily.* May 8, 2007.
- 25 Gabbard, Alex. 1993. "Coal Combustion: Nuclear Resource or Danger," Oak Ridge National
- 26 Laboratory Review. Oak Ridge National Laboratory: Oak Ridge, Tennessee. Summer/Fall
- 27 1993. Available URL: <u>http://www.ornl.gov/ORNLReview/rev26-34/text/colmain.html</u>.
- Accessible at ML072920082 Page 76.
- 29 GDS Associates. 2006. "A Study of the Feasibility of Energy Efficiency as an Eligible Resource
- 30 as Part of a Renewable Portfolio Standard for the State of North Carolina: Report for the North
- Carolina Utilities Commission." December 2006. Raleigh, NC.
 December 2007
 8-77
 Draft NUREG-1437, Supplement 33

- 1 Hong, B.D., and E.R. Slatick (Hong and Slatick). 1994. Energy Information Administration,
- 2 Quarterly Coal Report, January-April 1994, DOE/EIA-0121. Available URL:
- 3 <u>http://www.eia.doe.gov/cneaf/coal/quarterly/co2_article/co2.html</u>. Accessible at ML072920082
- 4 Page 89.
- 5 Idaho National Engineering and Environmental Laboratory (INEEL). 1997. U.S. Hydropower
- 6 Resource Assessment for North Carolina. DOE/ID-10430(NC). Idaho Falls, Idaho. October
- 7 1997. Available URL: <u>http://hydropower.inl.gov/resourceassessment/pdfs/states/nc.pdf</u>.
- 8 Accessible at ML072920082 Page 103.
- 9 Integrated Waste Services Association. 2007. "Waste to Energy and the Production Tax Credit."
- 10 Fact Sheet. Washington, DC. Available URL: <u>http://www.wte.org/docs/factsheetptc.pdf</u>.
- 11 Accessible at ML072920082 Page 115.
- 12 La Capra Associates, Inc. 2006. Analysis of a Renewable Portfolio Standard for the State of
- 13 North Carolina. Boston, MA. Available URL:
- 14 <u>http://www.ncuc.commerce.state.nc.us/rps/NC%20RPS%20Report%2012-06.pdf</u>
- Murawski, John. 2007. "Nuclear Reactor Plan on Hold." *Raleigh News and Observer*.
 May 31, 2007.
- 17 National Environmental Policy Act of 1969 (NEPA). 42 USC 4321, et seq.
- 18 North Carolina Department of Environment and Natural Resources, Division of Waste
- 19 Management (NCDENR/DWM). 2006. "North Carolina Solid Waste Management Annual Report:
- July 1, 2005–June 30, 2006." Available URL: <u>http://www.wastenotnc.org/swhome/AR05-06.pdf</u>.
- 21 North Carolina Department of Environment and Natural Resources and North Carolina Utilities
- Commission (NCDENR and NCUC). 2006. "Implementation of the 'Clean Smokestacks Act'."
 Available URL: http://www.ncuc.net/reports/csa2006.pdf.
- 24 North Carolina General Statutes. Chapter 143: State Departments, Institutions and
- 25 Commissions. Section 215.107D. "Emissions of oxides of nitrogen (NO_x) and sulfur dioxide
- 26 (SO₂) from certain coal-fired generating units." Available URL:
- http://www.ncga.state.nc.us/EnactedLegislation/Statutes/pdf/BySection/Chapter_143/GS_143 215.107D.pdf.
- 29 Progress Energy Carolinas. 2006a. "Progress Energy Carolinas Resource Plan." Prepared for
- 30 North Carolina Utilities Commission Docket No. E-100, Sub 109. September, 2006. Available
- 31 URL: http://ncuc.commerce.state.nc.us/cgi-
- 32 <u>bin/webview/senddoc.pgm?dispfmt=&itype=Q&authorization=&parm2=BAAAAA94260B&parm3</u>
 33 <u>=000125616</u>.

Alternatives

- 1 Progress Energy Carolinas Inc., (Progress Energy). 2006b. Shearon Harris Unit 1, Applicant's
- 2 Environmental Report, Operating License Renewal Stage. Raleigh, North Carolina. Accessible
- 3 at ML063350276.
- 4 U.S. Department of Energy (DOE). 1999. "Market-Based Advanced Coal Power Systems Final
- 5 Report." DOE/FE-0400. May. Available URL:
- 6 <u>http://www.netl.doe.gov/technologies/coalpower/refshelf/marketbased_systems_report.pdf</u>.
- U.S. Department of Energy (DOE). 2000. "The Wabash River Coal Gasification Repowering
 Project: An Update." Available URL:
- 9 <u>http://www.fossil.energy.gov/programs/powersystems/publications/Clean_Coal_Topical_Reports</u>
 10 /topical20.pdf.
- 11 U.S. Department of Energy (DOE). 2004. "Tampa Electric Integrated Gasification Combined
- 12 Cycle Project: Project Performance Summary." Available URL:
- 13 http://www.netl.doe.gov/technologies/coalpower/cctc/resources/pdfs/tampa/Tampa_PPS.pdf.
- 14 U.S. Department of Energy (DOE). 2007. "State Energy Alternatives: Alternative Energy
- 15 Resources in North Carolina." Available URL:
- http://www.eere.energy.gov/states/alternatives/resources_nc.cfm Accessible at ML072920082
 Page 39.
- 18 U.S. Department of Energy, Energy Information Administration (DOE/EIA). 2001. Renewable
- 19 Energy 2000: Issues and Trends. DOE/EIA-0628(2000). Washington, D.C. Available URL:
- 20 <u>http://www.eia.doe.gov/cneaf/solar.renewables/rea_issues/contents.html</u>.
- 21 U.S. Department of Energy, Energy Information Administration (DOE/EIA). 2006a. Annual
- 22 Energy Review 2005. DOE/EIA-0384(2006). Washington, D.C. Available URL:
- 23 <u>http://tonto.eia.doe.gov/FTPROOT/multifuel/038405.pdf</u>
- 24 U.S. Department of Energy, Energy Information Administration (DOE/EIA). 2006b.
- 25 Assumptions to the Annual Energy Outlook 2006 With Projections to 2030.
- 26 DOE/EIA-0554(2006). Washington, D.C. Available URL:
- 27 http://tonto.eia.doe.gov/FTPROOT/forecasting/0554(2006).pdf
- 28 U.S. Department of Energy, Energy Information Administration (DOE/EIA). 2006c. "Cost and
- 29 Quality of Fuel for Electric Plants." DOE/EIA-0191(2006). Washington, D.C. Available URL:
- 30 <u>http://www.eia.doe.gov/cneaf/electricity/cq/cqa2005.pdf</u>.
- 31 U.S. Department of Energy, Energy Information Administration (DOE/EIA). 2007. Annual
- 32 Energy Outlook 2007 With Projections to 2030. DOE/EIA-0383(2007). Washington, D.C.
- 33 Available URL: <u>http://tonto.eia.doe.gov/FTPROOT/forecasting/0383(2007).pdf</u>.

34

December 2007

Alternatives

- 1 U.S. Department of Energy, Energy Information Administration (DOE/EIA). 2007a. "Voluntary
- 2 Reporting of Greenhouse Gases Program Fuel and Energy Source codes and Emission
- 3 Coefficients." Available URL: <u>http://www.eia.doe.gov/oiaf/1605/coefficients.html</u>. Accessible at
- 4 ML072920082 Page 41.
- 5 U.S. Department of Energy, National Renewable Energy Laboratory (DOE/NREL). 2004.
- 6 "Biomass and Biofuels." Available URL: <u>http://www.nrel.gov/gis/il_biomass.html</u> (accessed
 7 May 23, 2007).
- 8 U.S. Department of Energy, National Renewable Energy Laboratory (DOE/NREL). 2006.
- 9 "Power Technologies Energy Data Book. NREL/TP-620-36729. Available URL:
- 10 <u>http://www.nrel.gov/analysis/power_databook/docs/pdf/39728_complete.pdf</u>.
- 11 U.S. Department of Energy, National Renewable Energy Laboratory (DOE/NREL). 2007a.
- 12 "United States Atlas of Renewable Resources." GIS mapping software. Available URL:
- 13 <u>http://www.nrel.gov/gis/maps.html#resource_atlas</u> (accessed March 19, 2007).
- 14 U.S. Department of Energy, National Renewable Energy Laboratory (DOE/NREL). 2007b.
- 15 "Wind Farm Area Calculator." Available URL:
- 16 <u>http://www.nrel.gov/analysis/power_databook/calc_wind.php</u> (accessed July 11, 2007).
- 17 U.S. Environmental Protection Agency (EPA). 1998a. Compilation of Air Pollutant Emission
- 18 Factors, Volume 1: Stationary Point and Area Sources: AP 42, Fifth Edition. "Section 1.1:
- 19 Bituminous and Subbituminous Coal Combustion: Final Section Supplement E." Available URL:
- 20 <u>http://www.epa.gov/ttn/chief/ap42/ch01/final/c01s01.pdf</u>.
- 21 U.S. Environmental Protection Agency (EPA). 1998b. "Revision of Standards of Performance
- 22 for Nitrogen Oxide Emissions From New Fossil-Fuel Fired Steam Generating Units; Revisions to
- 23 Reporting Requirements for Standards of Performance for New Fossil-Fuel Fired Steam
- 24 Generating Units, Final Rule. Federal Register Vol. 63, No. 179, pp. 49442-49455.
- 25 Washington, D.C. (September 16, 1998.)
- U.S. Environmental Protection Agency (EPA). 1999. "Regional Haze Regulations, Final Rule"
 Federal Register Vol. 64, No. 126, pp. 35714-3577. Washington, D.C. (July 1, 1999).
- 28 U.S. Environmental Protection Agency (EPA). 2000a. Compilation of Air Pollutant Emission
- 29 Factors, Volume 1: Stationary Point and Area Sources: AP 42, Fifth Edition. "Section 3.1:
- 30 Stationary Gas Turbines: Final Section Supplement F." Available URL:
- 31 <u>http://www.epa.gov/ttn/chief/ap42/ch03/final/c03s01.pdf</u>.
- 32 U.S. Environmental Protection Agency (EPA). 2000b. "Regulatory Finding on the Emissions of
- 33 Hazardous Air Pollutants from Electric Utility Steam Generating Units." Federal Register.
- 34 Vol. 65, No. 245, pp. 79825-79831. Washington, D.C. (December 20, 2000.)

Draft NUREG-1437, Supplement 33

- 1 U.S. Environmental Protection Agency (EPA). 2006. "Revision of December 2000 Clean Air
- 2 Act Section 112(n), Finding Regarding electric Utility Steam Generating Units; and standards of
- 3 Performance for New and Existing Electric Utility Steam Generating Units." Available URL:
- 4 <u>http://www.epa.gov/camr/pdfs/camr_recon_fr_final_053106.pdf</u>
- 5 U.S. Environmental Protection Agency (EPA). 2007a. "List of 156 Mandatory Class I Federal
- Areas." Available URL: <u>http://www.epa.gov/visibility/class1.html</u> Accessible at ML072920082
 Page 53.
- 8 U.S. Environmental Protection Agency (EPA). 2007b. "Nonattainment Areas Map Criteria Air
- 9 Pollutants." Available URL: <u>http://www.epa.gov/air/data/nonat.html?us~USA~United%20States</u>
- 10 (accessed June 27, 2007).
- 11 U.S. Environmental Protection Agency (EPA). 2007c. "Clean Air Mercury Rule." Available
- 12 URL: <u>http://www.epa.gov/camr</u> (accessed July 9, 2007).
- 13 U.S. Geological Survey (USGS). 1997. "Radioactive Elements in Coal and Fly Ash:
- 14 Abundance, Forms, and Environmental Significance; USGS Fact Sheet FS-163-97." Available

URL: <u>http://greenwood.cr.usgs.gov/energy/factshts/163-97/FS-163-97.pdf</u>. Accessible at
 ML072920082 Page 237.

- U.S. Nuclear Regulatory Commission (NRC). 1996. *Generic Environmental Impact Statement for License Renewal of Nuclear Plants*. NUREG-1437, Volumes 1 and 2, Washington, D.C.
- 19 U.S. Nuclear Regulatory Commission (NRC). 1999. Generic Environmental Impact Statement
- 20 for License Renewal of Nuclear Plants: Main Report Section 6.3--Transportation, Table 9.1
- 21 Summary of findings on NEPA issues for license renewal of nuclear power plants, Final Report.
- 22 NUREG-1437, Volume 1, Addendum 1, Washington, D.C.
- 23 U.S. Nuclear Regulatory Commission (NRC). 2002. Final Generic Impact Statement on
- 24 Decommissioning of Nuclear Facilities, Supplement 1. NUREG-0586, Washington, D.C.
- 25 U.S. Office of Management and Budget (OMB). 2007. ExpectMore.gov. "Detailed Information
- 26 on the Low Income Home Energy Assistance Program Assessment." Available URL:

http://www.whitehouse.gov/omb/expectmore/detail/10001059.2003.html (accessed
 July 10, 2007).

- 29 Walsh, Marie E., Robert L. Perlack, Anthony Turhollow, Daniel de la Torre Ugarte,
- 30 Denny A. Becker, Robin L. Graham, Stephen A. Slinsky, and Daryll E. Ray. 1999. "Biomass
- 31 Feedstock Availability in the United States: 1999 State Level Analysis." Available URL:
- 32 http://bioenergy.ornl.gov/resourcedata/index.html. Accessible at ML072920082 Page 245.

December 2007

9.0 SUMMARY AND CONCLUSIONS

2 By letter dated November 14, 2006, Carolina Power and Light Company, doing business as 3 Progress Energy Carolinas, Inc., (CP&L) submitted an application to the U.S. Nuclear Regulatory Commission (NRC) to renew the operating license (OL) for the Shearon Harris 4 5 Nuclear Power Plant, Unit 1 (HNP) for an additional 20-year period. If the OL is renewed, State regulatory agencies and CP&L will ultimately decide whether the plant will continue to operate 6 7 based on factors such as the need for power or other matters within the State's jurisdiction or 8 the purview of the owners. If the OL is not renewed, then the plant must be shut down on or 9 before the expiration date of the current OL, which is October 24, 2026.

Section 102 of the National Environmental Policy Act (NEPA) (42 USC 4321) directs that an environmental impact statement (EIS) is required for major Federal actions that significantly affect the quality of the human environment. The NRC has implemented Section 102 of NEPA in Part 51 of Title 10 of the *Code of Federal Regulations* (10 CFR Part 51). Part 51 identifies licensing and regulatory actions that require an EIS. In 10 CFR 51.20(b)(2), the Commission requires preparation of an EIS or a supplement to an EIS for renewal of a reactor OL; 10 CFR

16 51.95(c) states that the EIS prepared at the OL renewal stage will be a supplement to the

17 Generic Environmental Impact Statement for License Renewal of Nuclear Plants (GEIS),

18 NUREG-1437, Volumes 1 and 2 (NRC 1996; 1999).⁽¹⁾

19 Upon acceptance of the CP&L application, the NRC began the environmental review process 20 described in 10 CFR Part 51 by publishing on March 20, 2007, a Notice of Intent to prepare an 21 EIS and conduct scoping (NRC 2007b). The NRC staff held public scoping meetings on April 22 18, 2007, in Apex, North Carolina (NRC 2007c), and conducted a site audit at HNP in June 23 2007 (NRC 2007d). In the preparation of this draft supplemental environmental impact 24 statement (SEIS) for HNP, the NRC staff reviewed the CP&L Environmental Report (ER) and 25 compared it to the GEIS, consulted with other agencies, conducted an independent review of 26 the issues following the guidance set forth in NUREG-1555, Supplement 1, Standard Review 27 Plans for Environmental Reviews for Nuclear Power Plants, Supplement 1: Operating License 28 Renewal (NRC 2000), and considered the public comments received during the scoping 29 process. The NRC staff also considered the public comments received during the scoping process for preparation of this draft SEIS for HNP (NRC 2007a). The public comments received 30 31 during the scoping process that were considered to be within the scope of the environmental 32 review are provided in Appendix A, Part 1, of this draft SEIS.

33 The NRC staff will hold two public meetings in Apex, North Carolina, in January 2008, to

34 describe the preliminary results of the NRC environmental review, to answer questions, and to

35 provide members of the public with information to assist them in formulating comments on this

1

⁽¹⁾ The GEIS was issued in 1996, and Addendum 1 to the GEIS was issued in 1999. Hereafter, all references to GEIS include Addendum 1.

Summary and Conclusions

- 1 draft SEIS. When the comment period ends, the NRC staff will consider and address all of the
- 2 comments received. These comments will be addressed in Appendix A, Part 2, of the final3 SEIS.
- 4 This draft SEIS includes the NRC staff's preliminary analysis that considers and weighs the
- 5 environmental effects of the proposed action, including cumulative impacts, the environmental
- 6 impacts of alternatives to the proposed action, and mitigation measures available for reducing or
- 7 avoiding adverse effects. This draft SEIS also includes the NRC staff's preliminary
- 8 recommendation regarding the proposed action.
- 9 The NRC has adopted the following statement of purpose and need for license renewal from the 10 GEIS:
- 11 The purpose and need for the proposed action (renewal of an operating license) is to
- 12 provide an option that allows for power generation capability beyond the term of a current
- 13 nuclear power plant operating license to meet future system generating needs, as such
- 14 needs may be determined by State, utility, and, where authorized, Federal (other than NRC)
- 15 decision makers.
- 16 The evaluation criterion for the NRC staff's environmental review, as defined in 10 CFR
- 17 51.95(c)(4) and the GEIS, is to determine
- 18 ... whether or not the adverse environmental impacts of license renewal are so great that
 19 preserving the option of license renewal for energy planning decision makers would be
 20 unreasonable.
- 21 Both the statement of purpose and need and the evaluation criterion implicitly acknowledge that
- there are factors, in addition to license renewal, that will ultimately determine whether an
- 23 existing nuclear power plant continues to operate beyond the period of the current OL.
- NRC regulations (10 CFR 51.95(c)(2)) contain the following statement regarding the content of
 SEISs prepared at the license renewal stage:
- 26 The supplemental environmental impact statement for license renewal is not required to 27 include discussion of need for power or the economic costs and economic benefits of the 28 proposed action or of alternatives to the proposed action except insofar as such benefits 29 and costs are either essential for a determination regarding the inclusion of an alternative in 30 the range of alternatives considered or relevant to mitigation. In addition, the supplemental 31 environmental impact statement prepared at the license renewal stage need not discuss 32 other issues not related to the environmental effects of the proposed action and the 33 alternatives, or any aspect of the storage of spent fuel for the facility within the scope of the 34 generic determination in § 51.23(a) and in accordance with § 51.23(b).

1 The GEIS contains the results of a systematic evaluation of the consequences of renewing an

- 2 OL and operating a nuclear power plant for an additional 20 years. It evaluates
- 3 92 environmental issues using the NRC's three-level standard of significance—SMALL,
- 4 MODERATE, or LARGE—developed using the Council on Environmental Quality guidelines.
- 5 The following definitions of the three significance levels are set forth in the footnotes to
- 6 Table B-1 of 10 CFR Part 51, Subpart A, Appendix B:
- SMALL Environmental effects are not detectable or are so minor that they will neither
 destabilize nor noticeably alter any important attribute of the resource.
- 9 MODERATE Environmental effects are sufficient to alter noticeably, but not to destabilize,
 10 important attributes of the resource.
- LARGE Environmental effects are clearly noticeable and are sufficient to destabilize
 important attributes of the resource.
- For 69 of the 92 issues considered in the GEIS, the NRC staff analysis in the GEIS shows thefollowing:
- (1) The environmental impacts associated with the issue have been determined to apply
 either to all plants or, for some issues, to plants having a specific type of cooling system
 or other specified plant or site characteristics.
- (2) A single significance level (i.e., SMALL, MODERATE, or LARGE) has been assigned to
 the impacts (except for collective off-site radiological impacts from the fuel cycle and
 from high-level waste [HLW] and spent fuel disposal).
- (3) Mitigation of adverse impacts associated with the issue has been considered in the
 analysis, and it has been determined that additional plant-specific mitigation measures
 are likely not to be sufficiently beneficial to warrant implementation.
- These 69 issues were identified in the GEIS as Category 1 issues. In the absence of new and significant information, the NRC staff relied on conclusions in the GEIS for issues designated Category 1 in Table B-1 of 10 CFR Part 51, Subpart A, Appendix B. The NRC staff also determined that information provided during the public comment period did not identify any new issue that requires site appreciate appreciate.
- 28 issue that requires site-specific assessment.
- 29 Of the 23 issues that do not meet the criteria set forth above, 21 are classified as Category 2
- 30 issues requiring analysis in a plant-specific supplement to the GEIS. The remaining two issues,
- 31 environmental justice and chronic effects of electromagnetic fields, were not categorized.
- 32 Environmental justice was not evaluated on a generic basis in the GEIS and must be addressed
- 33 in the draft SEIS. Information on the chronic effects of electromagnetic fields was not
- 34 conclusive at the time the GEIS was prepared.

Summary and Conclusions

- 1 This draft SEIS documents the NRC staff's consideration of all 92 environmental issues
- 2 identified in the GEIS. The NRC staff considered the environmental impacts associated with
- 3 alternatives to license renewal and compared the environmental impacts of license renewal and
- 4 the alternatives. The alternatives to license renewal that were considered include the no-action
- 5 alternative (not renewing the OL for HNP) and alternative methods of power generation. These
- 6 alternatives were evaluated assuming that the replacement power generation plant is located at
- 7 either the HNP site or some other unspecified location.

8 9.1 Environmental Impacts of the Proposed Action-License Renewal

9 The NRC staff has an established process for identifying and evaluating the significance of any 10 new information on the environmental impacts of license renewal. No information has been 11 identified as being new and significant related to Category 1 issues that would call into question 12 the conclusions in the GEIS. Similarly, no new environmental issues applicable to HNP were 13 identified by the NRC staff through its review process or the public scoping process. Therefore,

14 the NRC staff relies upon the conclusions of the GEIS for all Category 1 issues that are

- 15 applicable to HNP.
- 16 CP&L's ER presents an analysis of the Category 2 issues that are applicable to HNP, plus 17 environmental justice. The NRC staff has reviewed the CP&L analysis for each issue and has 18 conducted an independent review of each issue plus environmental justice. Nine Category 2 19 issues are not applicable because they are related to plant design features or site 20 characteristics not found at HNP. Three Category 2 issues are not discussed in this draft SEIS 21 because they are specifically related to refurbishment. CP&L has stated that its evaluation of 22 structures and components, as required by 10 CFR 54.21, did not identify any major plant 23 refurbishment activities or modifications as necessary to support the continued operation of 24 HNP, for the license renewal period. In addition, any replacement of components or additional 25 inspection activities are within the bounds of normal plant component replacement and, 26 therefore, are not expected to affect the environment outside of the bounds of the plant 27 operations evaluated in the Final Environmental Statement Related to Operation of Shearon 28 Harris Nuclear Power Plant (NRC 1983).

29 Eight Category 2 issues related to operational impacts and postulated accidents during the 30 renewal term, as well as environmental justice and chronic effects of electromagnetic fields, are 31 discussed in detail in this draft SEIS. Five of the Category 2 issues and environmental justice 32 apply to both refurbishment and to operation during the renewal term and are only discussed in 33 this draft SEIS in relation to operation during the renewal term. For all eight Category 2 issues 34 and environmental justice, the NRC staff concludes that the potential environmental effects are 35 of SMALL significance in the context of the standards set forth in the GEIS. In addition, the NRC staff determined that appropriate Federal health agencies have not reached a consensus 36 37 on the existence of chronic adverse effects from electromagnetic fields. Therefore, no further 38 evaluation of this issue is required. For severe accident mitigation alternatives (SAMAs), the

- 1 NRC staff concludes that a reasonable, comprehensive effort was made to identify and evaluate
- 2 SAMAs. Based on its review of the SAMAs for HNP, and the plant improvements already
- 3 made, the NRC staff concludes that several candidate SAMAs are potentially cost-beneficial.
- 4 However, none of these SAMAs relate to adequately managing the effects of aging during the
- 5 period of extended operation. Therefore, they need not be implemented as part of license
- 6 renewal pursuant to 10 CFR Part 54.
- Mitigation measures were considered for each Category 2 issue. For most issues, current
 measures to mitigate the environmental impacts of plant operation were found to be adequate.
- 9 Cumulative impacts of past, present, and reasonably foreseeable future actions were
- 10 considered, regardless of what agency (Federal or non-Federal) or person undertakes such
- 11 other actions. For purposes of this analysis, where HNP license renewal impacts are deemed
- 12 to be SMALL, the NRC staff concluded that these impacts would not result in significant
- 13 cumulative impacts on potentially affected resources.
- 14 The following sections discuss unavoidable adverse impacts, irreversible or irretrievable
- 15 commitments of resources, and the relationship between local short-term use of the
- 16 environment and long-term productivity.

17 9.1.1 Unavoidable Adverse Impacts

- 18 An environmental review conducted at the license renewal stage differs from the review
- 19 conducted in support of a construction permit because the plant is in existence at the license
- 20 renewal stage and has operated for a number of years. As a result, adverse impacts associated
- 21 with the initial construction have been avoided, have been mitigated, or have already occurred.
- 22 The environmental impacts to be evaluated for license renewal are those associated with
- 23 refurbishment and continued operation during the renewal term.
- 24 The adverse impacts of continued operation identified are considered to be of SMALL
- 25 significance. The adverse impacts of likely power-generation alternatives if HNP ceases
- 26 operation at or before the expiration of the current OL will not be smaller than those associated
- 27 with continued operation of this unit, and they may be greater for some impact categories in
- 28 some locations.

29 9.1.2 Irreversible or Irretrievable Resource Commitments

- 30 The commitment of resources related to construction and operation of the HNP during the
- 31 current license period was made when the plant was built. The resource commitments to be
- 32 considered in this draft SEIS are associated with continued operation of the plant for an
- additional 20 years. These resources include materials and equipment required for plant
- 34 maintenance and operation, the nuclear fuel used by the reactors, and ultimately, permanent
- 35 offsite storage space for the spent fuel assemblies.

Summary and Conclusions

- 1 The likely power-generation alternatives if HNP ceases operation on or before the expiration of
- 2 the current OL will require a commitment of resources for construction of the replacement plants
- 3 as well as for fuel to run the plants.

4 9.1.3 Short-Term Use Versus Long-Term Productivity

An initial balance between short-term use and long-term productivity of the environment at the HNP site was set when the plant was approved and construction began. That balance is now well established. Renewal of the OL for HNP and continued operation of the plant will not alter the existing balance but may postpone the availability of the site for other uses. Denial of the application to renew the OL will lead to shutdown of the plant and will alter the balance in a manner that depends on subsequent uses of the site. For example, the environmental consequences of turning the HNP site into a park or an industrial facility are quite different.

12 9.2 <u>Relative Significance of the Environmental Impacts of License Renewal</u> 13 <u>and Alternatives</u>

14 The proposed action is renewal of the OL for HNP. Chapter 2 describes the site, power plant,

and interactions of the plant with the environment. As noted in Chapter 3, no refurbishment and

16 no refurbishment impacts are expected at HNP. Chapters 4 through 7 discuss environmental

issues associated with renewal of the OL. Environmental issues associated with the no-action
 alternative and alternatives involving power generation and conservation are discussed in

19 Chapter 8.

20 The significance of the environmental impacts from the proposed action (approval of the

- 21 application for renewal of the OL), the no-action alternative (denial of the application),
- 22 alternatives involving nuclear, gas-fired or coal-fired generation of power at the HNP site and an

23 unspecified "alternate site," and a combination of alternatives are compared in Table 9-1.

24 Continued use of a closed-cycle cooling system at the HNP site is assumed for Table 9-1.

25 Table 9-1 shows that the significance of the environmental effects of the proposed action is

26 SMALL for all impact categories (except for collective offsite radiological impacts from the fuel

27 cycle and from high-level waste and spent fuel disposal, for which a single significance level

28 was not assigned [see Chapter 6]). Similarly, the environmental effects of the no-action and

- 29 conservation alternatives are SMALL for all impact categories. Other considered power-
- 30 generating alternative actions may have environmental effects in at least some impact
- 31 categories that reach MODERATE or LARGE significance.

and Other Alternatives	ernatives					
		No-Action Alternative	Coal-Fired	Coal-Fired Generation	IGCC Coal-F	IGCC Coal-Fired Generation
Impact Category	Proposed Action License Renewal	Denial of Renewal	HNP Site	Alternate Site	HNP Site	Alternate Site
Land Use	SMALL	SMALL	SMALL	SMALL to MODERATE	SMALL	SMALL to MODERATE
Ecology	SMALL	SMALL	SMALL	SMALL to MODERATE	SMALL	SMALL to MODERATE
Water Use and Quality – Surface Water	SMALL	SMALL	SMALL to MODERATE	MODERATE to LARGE	SMALL to MODERATE	SMALL to LARGE
Water Use and Quality– Groundwater	SMALL	SMALL	SMALL to MODERATE	SMALL to LARGE	SMALL to MODERATE	SMALL to LARGE
Air Quality	SMALL	SMALL	SMALL to MODERATE	SMALL to LARGE	SMALL to MODERATE	SMALL to LARGE
Waste	SMALL ^(a)	SMALL	SMALL	SMALL	SMALL	SMALL
Human Health	SMALL	SMALL	MODERATE	MODERATE	SMALL	SMALL to MODERATE
Socioeconomics	SMALL	SMALL	MODERATE	MODERATE	MODERATE	MODERATE
Transportation	SMALL	SMALL	SMALL	SMALL to MODERATE	SMALL	SMALL to MODERATE
Aesthetics	SMALL	SMALL	SMALL	SMALL to MODERATE	SMALL	SMALL to MODERATE
Historic & archaeological Resources	SMALL	SMALL	SMALL to MODERATE	MODERATE to LARGE	SMALL to MODERATE	MODERATE to LARGE
Environmental Justice	SMALL	SMALL	MODERATE	MODERATE to LARGE	MODERATE	MODERATE to LARGE
(a) Except for collect not assigned. Se	Except for collective offsite radiological impacts from the fuel cycle and from HLW and spent fuel disposal, for which a significance level was not assigned. See Chapter 6 for details	npacts from the fue	l cycle and from HLV	V and spent fuel disp	osal, for which a	significance level was

9-7

Table 9-1. Summary of Environmental Significance of License Renewal, the No Action Alternative, and
Other Alternatives

Impact	Proposed Action	Conservation	Natural Gas-F	Natural Gas-Fired Generation	New Nuclear Po	New Nuclear Power Generation
Category	License Renewal		HNP Site	Alternative Site	HNP Site	Alternate Site
Land Use	SMALL	SMALL	SMALL to MODERATE	SMALL to LARGE	MODERATE	MODERATE to LARGE
Ecology	SMALL	SMALL	SMALL	SMALL to MODERATE	SMALL to MODERATE	MODERATE
Water Use and Quality – Surface Water	SMALL	SMALL	SMALL	SMALL to MODERATE	SMALL	SMALL to MODERATE
Water Use and Quality– Groundwater	SMALL	SMALL	SMALL	SMALL to MODERATE	SMALL	SMALL to MODERATE
Air Quality	SMALL	SMALL	SMALL to MODERATE	SMALL to MODERATE	SMALL	SMALL
Waste	SMALL	SMALL	SMALL	SMALL	SMALL	SMALL
Human Health	SMALL ^(a)	SMALL	SMALL	SMALL	SMALL	SMALL
Socioeconomics	SMALL	SMALL	SMALL	SMALL to MODERATE	SMALL to MODERATE	SMALL to LARGE
Transportation	SMALL	SMALL	SMALL to MODERATE	SMALL to MODERATE	MODERATE	SMALL to LARGE
Aesthetics	SMALL	SMALL	SMALL	SMALL to MODERATE	SMALL	MODERATE to LARGE
Historic & archaeological Resources	SMALL	SMALL	SMALL	SMALL to MODERATE	SMALL	SMALL to MODERATE
Environmental Justice	SMALL	SMALL	SMALL	SMALL to MODERATE	SMALL	SMALL to MODERATE
(a) Except for collective	ective offsite radio	ological impacts from	the fuel cycle and fr	offsite radiological impacts from the fuel cycle and from HLW and spent fuel disposal, for which a significance level was	sposal, for which a sign	nificance level was

Summary and Conclusions

Draft NUREG-1437, Supplement 33

not assigned. See Chapter 6 for details.

1 9.3 NRC Staff Conclusions and Recommendations

- 2 Based on (1) the analysis and findings in the GEIS, (2) the ER submitted by CP&L,
- 3 (3) consultation with Federal, State, and local agencies, (4) the NRC staff's own independent
- 4 review, and (5) the NRC staff's consideration of public comments received, the preliminary
- 5 recommendation of the NRC staff is that the Commission determine that the adverse
- 6 environmental impacts of license renewal for HNP are not so great that preserving the option of
- 7 license renewal for energy planning decision makers would be unreasonable.

8 9.4 <u>References</u>

- 9 10 CFR Part 51. *Code of Federal Regulations*, Title 10, *Energy*, Part 51, "Environmental
- 10 Protection Regulations for Domestic Licensing and Related Regulatory Functions."
- 10 CFR Part 54. *Code of Federal Regulations*, Title 10, *Energy*, Part 54, "Requirements for 12 Renewal of Operating Licenses for Nuclear Power Plants."
- Progress Energy Carolinas Inc., (Progress Energy). 2006. Shearon Harris Unit 1, *Applicant's Environmental Report, Operating License Renewal Stage*. Raleigh, North Carolina. Accessible at ML063350276.
- 16 National Environmental Policy Act of 1969 (NEPA). 42 USC 4321, et seq.
- 17 U.S. Nuclear Regulatory Commission (NRC). 1983. Final Environmental Statement Related to
- 18 the Operation of Shearon Harris Nuclear Power Plant. NUREG-0972. Office of Nuclear
- 19 Reactor Regulation, Washington, D.C. Accessible at ML071340292.
- U.S. Nuclear Regulatory Commission (NRC). 1996. Generic Environmental Impact Statement
 for License Renewal of Nuclear Plants. NUREG-1437, Volumes 1 and 2, Washington, D.C.
- 22 U.S. Nuclear Regulatory Commission (NRC). 1999. Generic Environmental Impact Statement
- for License Renewal of Nuclear Plants Main Report, "Section 6.3 Transportation, Table 9.1,
- 24 Summary of findings on NEPA issues for license renewal of nuclear power plants, Final Report."
- NUREG-1437, Volume 1, Addendum 1. Office of Nuclear Regulatory Research, Washington,D.C.
- 27 U.S. Nuclear Regulatory Commission (NRC). 2000. Standard Review Plans for Environmental
- 28 Reviews for Nuclear Power Plants, Supplement 1: Operating License Renewal. NUREG-1555,
- 29 Supplement 1, Washington, D.C.

Summary and Conclusions

- 1 U.S. Nuclear Regulatory Commission (NRC). 2007a. "Environmental Scoping Summary
- 2 Report Associated with the Staff's Review of the Shearon Harris Nuclear Power Plant License
 3 Renewal Application". Accessible at ML071980195.
- 4 U.S. Nuclear Regulatory Commission (NRC). 2007b. "Notice of Opportunity for Hearing and
- 5 Notice of Intent to prepare an Environmental Impact Statement and Conduct Scoping Process
- 6 of Facility Operating License No. NPF-63 for an Additional 20-year Period, Carolina Power and
- 7 Light Company, Shearon Harris Nuclear Power Plant." Federal Register: Vol. 72, No. 53, pp.
- 8 13139-13142. Washington, D.C. Accessible at ML070790140.
- 9 U.S. Nuclear Regulatory Commission (NRC). 2007c. "Summary of public meetings related to
- the review of the Shearon Harris nuclear power plant license renewal application." Accessibleat ML071200434.
- 12 U.S. Nuclear Regulatory Commission (NRC). 2007d. "Summary of site audit related to the
- 13 review of the license renewal application for Shearon Harris nuclear power plant, Unit 1."
- 14 Accessible at ML071700428.

Comments Received on the Environmental Review

1 2

Comments Received on the Environmental Review

3 Part I – Comments Received During Scoping

4 On March 20, 2007, the U.S. Nuclear Regulatory Commission (NRC) published a Notice of 5 Intent in the Federal Register (72 FR 13139) to notify the public of the NRC staff's intent to prepare a plant-specific supplement to the Generic Environmental Impact Statement for License 6 7 Renewal of Nuclear Plants (GEIS), NUREG-1437, Volumes 1 and 2 (NRC 1996; 1999),^(a) 8 related to the renewal application for the Shearon Harris Nuclear Power Plant (HNP) operating 9 license and to conduct scoping. This plant-specific supplement to the GEIS has been prepared 10 in accordance with the National Environmental Policy Act (NEPA), Council on Environmental 11 Quality (CEQ) guidance, and Title 10 of the Code of Federal Regulations, Part 51 (10 CFR 12 Part 51). As outlined by NEPA, the NRC initiated the scoping process with the issuance of the 13 Federal Register Notice. The NRC invited the applicant; Federal, State, and local government 14 agencies; Native American tribal organizations; local organizations; and individuals to 15 participate in the scoping process by providing oral comments at the scheduled public meetings 16 and/or submitting comments by May 19, 2007.

17 The scoping process included two public scoping meetings, which were held at the New 18 Horizons Fellowship in Apex, North Carolina, on April 18, 2007. The NRC issued press

19 releases and announced the meetings in local newspapers. Approximately 180 members of the

20 public attended the meetings. Both sessions began with NRC staff members providing a brief

overview of the license renewal process. Following the NRC's prepared statements, the

22 meetings were open for public comments. Thirty-four attendees provided either oral comments 23 or written statements that were recorded and transcribed by a certified court reporter. The

or written statements that were recorded and transcribed by a certified court reporter. The
 meetings transcripts can be found as an attachment to the meeting summary, which was issued

on May 14, 2007 (meeting transcripts, ML071300371 and ML071300377; meeting summary,

26 ML071200434). The documents are publicly available and can be found at the Agencywide

27 Documents Access and Management System (ADAMS) at

28 http://adamswebsearch.nrc.gov/dologin.html or through the NRC's Electronic Reading Room

29 link at http://www.nrc.gov. Persons who do not have access to ADAMS or who encounter

30 problems in accessing the documents located in ADAMS should contact the NRC's Public

Document Room staff at 1-800-397-4209, or 301-415-4737, or by e-mail at pdr@nrc.gov.

32 At the conclusion of the scoping period, the NRC staff reviewed the transcripts and all written

33 material received and identified individual comments. Each set of comments from a given

⁽¹⁾ The GEIS was originally issued in 1996. Addendum 1 to the GEIS was issued in 1999. Hereafter, all references to the "GEIS" include the GEIS and its Addendum 1.

1 commenter was given a unique alpha identifier (Commenter ID letter), allowing each set of

2 comments from a commenter to be traced back to the transcript, letter, or email in which the

3 comments were submitted. Specific comments were numbered sequentially within each

4 comment set. All of the comments received and the NRC staff responses are included in the

5 HNP Scoping Summary Report dated August 9, 2007 (ML071980195).

6 Comments were consolidated and categorized according to the topic within the proposed

7 supplement to the GEIS or according to the general topic if outside the scope of the GEIS.

8 Comments with similar specific objectives were combined to capture the common essential

9 issues that had been raised in the source comments. Once comments were grouped according

10 to subject area, the NRC staff determined the appropriate action for the comment.

11 Table A-1 identifies the individuals who provided comments applicable to the environmental

12 review and the Commenter ID associated with each person's set(s) of comments. The

13 individuals are listed in the order in which they spoke at the public meeting, and in the

14 alphabetical order for the comments received by letter. To maintain consistency with the

15 Scoping Summary Report, the unique identifier used in that report for each set of comments is

16 retained in this appendix. The Commenter ID is preceded by HNP, which stands for Shearon

17 Harris Nuclear Power Plant. Accession numbers indicate the location of the written comments

18 in ADAMS.

19 The comments fall into one of the following general groups:

- Specific comments that address environmental issues within the purview of the NRC
 environmental regulations related to license renewal. These comments address
 Category 1 or Category 2 issues or issues that were not addressed in the GEIS. They
 also address alternatives and related Federal actions.
- General comments (1) in support of or opposed to nuclear power or license renewal or
 (2) on the renewal process, the NRC's regulations, and the regulatory process. These
 comments may or may not be specifically related to the HNP license renewal
 application.
- Questions that do not provide new information.
- Specific comments that address issues that do not fall within or are specifically excluded from the purview of NRC environmental regulations related to license renewal. These comments typically address issues such as the need for power, emergency preparedness, security, current operational safety issues, and safety issues related to operation during the renewal period.

Comments applicable to this environmental review and the NRC staff's responses are
 summarized in this appendix. The parenthetical alpha-numeric identifier after each comment
 refers to the comment set (Commenter ID) and the comment number. This information, which

- 1 was extracted from the HNP Scoping Summary Report, is provided for the convenience of those
- 2 interested in the scoping comments applicable to this environmental review. The ADAMS
- 3 accession number for the Scoping Summary Report is ML071980195.
- 4 Comments in this section are grouped into the following categories:
- 5 A.1.1 Request for Information
- 6 A.1.2 Opposition to Nuclear Power
- 7 A.1.3 Support for Nuclear Power
- 8 A.1.4 License Renewal and Its Processes
- 9 A.1.5 Opposition to License Renewal at Shearon Harris Nuclear Power Plant, Unit 1
- 10 A.1.6 Support for License Renewal at Shearon Harris Nuclear Power Plant, Unit 1
- 11 A.1.7 Water Quality and Use Issues
- 12 A.1.8 Human Health Issues
- 13 A.1.9 Socioeconomic Issues
- 14 A.1.10 Uranium Fuel Cycle and Waste Management Issues
- 15 A.1.11 Alternatives
- 16 A.1.12 Environmental Justice
- 17 A.1.13 Global Warming
- 18 A.1.14 Issues Outside the Scope of License Renewal: Operational Safety, Security, &
- Emergency Preparedness; Safeguards and Security; Need for Power; and Cost ofPower
- 21

Table A-1. Individuals Providing Comments During Scoping Comment Period

Commenters ID	Commenter	Affiliation (If Stated)	Comment Source and ADAMS Accession Number ^(a)
HNP-A	John Rukavina	Director of Public Safety, Wake County	Afternoon Scoping Meeting
HNP-B	Lynn Bauchkey	Local Citizen	Afternoon Scoping Meeting
HNP-C	Herman Jaffe	Local Citizen	Afternoon Scoping Meeting
HNP-D	David McNellis	Research Professor, University of North Carolina, Chapel Hill	Afternoon Scoping Meeting
HNP-E	John Byrne	Mayor, Fuquay-Varina	Afternoon Scoping Meeting
HNP-F	Paul Fisher	Alderman, City of Southport; Chairman, North Carolina Municipal Power Agency	Afternoon Scoping Meeting

Commenters ID	Commenter	Affiliation (If Stated)	Comment Source and ADAMS Accession Number ^(a)
HNP-G	Robert J. Ahlert	Mayor pro tem, Town of Clayton	Afternoon Scoping Meeting
HNP-H	David Finger	Chairman, Cary Chamber of Commerce Board of Directors	Afternoon Scoping Meeting
HNP-I	Scoop Green	Executive Director, Holly Springs Chamber of Commerce	Afternoon Scoping Meeting
HNP-J	Harvey Schmitt	President, Greater Raleigh Chamber of Commerce	Afternoon Scoping Meeting
HNP-K	Liz Cullington	Local Citizen	Afternoon Scoping Meeting
HNP-L	Michael Leach	Raleigh-Apex branch of the National Association for the Advancement of Colored People (NAACP)	Afternoon Scoping Meeting
HNP-M	Robert Duncan	Site Vice President, HNP	Afternoon Scoping Meeting
HNP-N	Keith Sutton	President, Triangle Urban League	Afternoon Scoping Meeting
HNP-O	Tom Oxholm	Chief Financial Officer, Wake Stone Corporation	Afternoon Scoping Meeting
HNP-P	Carl Wilkins	Past President, North Carolina Chapter of the American Association of Blacks in Energy	Afternoon Scoping Meeting
HNP-Q	Nelle Hotchkiss	Senior Vice President of Corporate Relations, North Carolina Electric Membership Corporation	Afternoon Scoping Meeting
HNP-R	Ken Atkins	Executive Director, Wake County Economic Development	Afternoon Scoping Meeting
HNP-S	Hilda Pinnix- Ragland	Vice President, Progress Energy's Northern Region	Afternoon Scoping Meeting
HNP-T	Dick Sears	Mayor, Holly Springs	Evening Scoping Meeting
HNP-U	Gina Dean	State Advisor, NAACP	Evening Scoping Meeting

Commenters ID	Commenter	Affiliation (If Stated)	Comment Source and ADAMS Accession Number ^(a)
HNP-V	Ann Turnbill	Local Citizen	Evening Scoping Meeting
HNP-W	Lee Craig	Professor of Economics, North Carolina State University	Evening Scoping Meeting
HNP-X	Lou Ebert	President, North Carolina State Chamber of Commerce	Evening Scoping Meeting
HNP-Y	John Rukavina	Director of Public Safety, Wake County	Evening Scoping Meeting
HNP-Z	Marvin Furman	Local Citizen	Evening Scoping Meeting
HNP-AA	Sandy Jordan	Vice President of Economic Development, Cary Chamber of Commerce	Evening Scoping Meeting
HNP-BB	Bernie Hodges	President, Wade Manufacturing Company	Evening Scoping Meeting
HNP-CC	Elizabeth Rooks	Executive Vice President, Research Triangle Foundation	Evening Scoping Meeting
HNP-DD	William D. Lynch	People's Channel	Evening Scoping Meeting
HNP-EE	Ed Bonner	Member, Board of Directors of the Raleigh Chamber of Commerce	Evening Scoping Meeting
HNP-FF	Scott Lasell	Chairman, Eastern Carolina Section of the American Nuclear Society	Evening Scoping Meeting
HNP-GG	Tony Gurley	Chairman, Wake County Board of Commissioners	Evening Scoping Meeting
HNP-HH	Donna Alexander	Employee, Progress Energy	Evening Scoping Meeting
HNP-II	Herman Jaffe	Local Citizen	Evening Scoping Meeting
HNP-JJ	Jackie Clements	Retired Employee, Progress Energy	Evening Scoping Meeting
HNP-KK		Town of Clayton	Resolution (ML071300371)

Appendix A

Commenters ID	Commenter	Affiliation (If Stated)	Comment Source and ADAMS Accession Number ^(a)
HNP-LL		Holly Springs Chamber of Commerce	Resolution (ML071300371)
HNP-MM		Cary Chamber of Commerce	Resolution (ML071300371)
HNP-NN		Fuquay-Varina Chamber of Commerce	Resolution (ML071300371)
HNP-OO		Wake County Mayor's Association	Resolution (ML071300371)
HNP-PP		Greater Raleigh Chamber of Commerce	Resolution (ML071300371)
HNP-QQ		Wake County Economic Development Commission	Resolution (ML071300371)
HNP-RR		Board of Commissioners of the North Carolina Eastern Municipal Power Agency	Resolution (ML071300371)
HNP-SS		Raleigh-Apex NAACP	Resolution (ML071300024)
HNP-TT		Wendell-Wake Br. NAACP	Resolution (ML071300024)
HNP-UU		American Association of Blacks in Energy North Carolina Chapter	Resolution (ML071300024)
HNP-VV	Keith Sutton	President and CEO, Triangle Urban League	Letter (ML071300024)
HNP-WW	Liz Cullington	Local Citizen	Letter (ML071150313)
HNP-XX	Rudolph Williams	Local Citizen	Letter (ML071210160)

(a) The afternoon and evening transcripts can be found under accession numbers ML071300371 and ML071300377, respectively.

1 Comments Received During Scoping

2 A.1.1 Request for Information

- 3 **Comment:** I'm asking the NRC to provide a copy of the generic environmental impact statement
- 4 to the Cary library. I also request that the NRC allow another 60 days to allow for adequate
- 5 comment. (HNP-K-15)

Draft NUREG-1437, Supplement 33

1 **Comment:** The NRC is urged to allow another 60 days to allow for adequate comment. We also

2 request that the GEIS be provided to the Cary Library and Eva Perry Library. Without these

3 documents it is impossible for interested members of the public to know what environmental

4 impacts are supposed to be considered in which process, the adequacy of current scoping

5 plans, or how the process affects the future of their environment. (HNP-WW-7)

6 **Response:** The NRC staff believes that 60 days is an appropriate time frame to conduct the

7 environmental scoping process for License Renewal. A scoping period extension of 60

8 additional days in this case was not warranted. In the past the NRC staff has accepted late

9 comments on the scope of the environmental review to the extent that it was practicable to do

so. In response to this comment received during the scoping meeting, the NRC staff placed a

11 copy of the GEIS in the local libraries and also provided a copy of the GEIS to the commenter.

12 A.1.2 Opposition to Nuclear Power

13 **Comment:** I like to put the onus, the responsibility on the public, on us, to figure an issue. I

14 worked for ABC News for many years. That doesn't mean a thing. I have the benefit of their

15 library, and when Three Mile Island happened, and when the arms build-up in the '80s

16 happened, I got involved in the anti-nuclear movement, and the anti-weapons movement.

17 But I realized, when somebody said to me, on the street, handing out a leaflet, you don't know

18 what you are talking about. All the literature out there is a lot to read, isn't it? But to study the

beast, or the benefit, is something we must do, right? That is why we are here. It is really

20 serious. People joke. Like I was talking with one of the engineers from the NRC about the

21 Simpsons being something that jokes about glowing reactors, and all this.

22 This is true. Why is this? Because are we scared of our ignorance of the issue, are we scared of

the potential? When I drive across 64, and I see the cooling tower steaming away, and think of

all the people boating, and having fun in the lake, and just the risk that exists, that is a gut fear.
 Apex had the chemical fire, Three Mile Island had their thing, Love Canal had their thing,

26 Virginia Tech had their thing. The unexpected can happen. And that is why I'm actually more in

the side of the military running plants than commercial ventures, because of the risk of profit

28 overriding safety. (HNP-DD-2)

1 **Response**: The comment is noted. The comment opposes nuclear power and does not provide

2 any new information. This comment is not within the scope of 10 CFR Part 51 for the

3 environmental review associated with the application for license renewal at Shearon Harris

4 Nuclear Power Plant, Unit 1. Therefore, this comment will not be considered further in this SEIS.

5 A.1.3 Support for Nuclear Power

6 Comment: And I agree with DOE assistant secretary Dennis Bergen, who recently said, any
 7 serious efforts to stabilize greenhouse gases in the atmosphere, while providing the increasing
 8 amount of energy for economic development and growth must include expanded use of nuclear
 9 energy. That, obviously, includes the retention of current capabilities through the license

10 renewal process. (HNP-M-2)

11 **Comment:** In a broader context, nuclear energy is essential to a balanced portfolio for any

12 energy company operating in North Carolina. North Carolina Electric Membership Corporation

13 has interest in a nuclear plant as well, and supports the continuation and development of

14 nuclear resources in our state. (HNP-Q-2)

15 **Comment:** I entered my profession because I believe that nuclear technology provides many

16 benefits to our society, and improves our quality of life. I also believe, from many years of

17 interactions with nuclear professionals, from Progress Energy and the NRC, that nuclear

18 technology is being used safely for the generation of power here in North Carolina. (HNP-FF-1)

19 **Comment:** In my 12 years of experience, working at three different nuclear research reactor

20 facilities, I have been continually impressed with the dedication and commitment of the nuclear

21 professionals with whom I have come in contact. This includes the scientists and staff

responsible for the operation and utilization of the facilities, and the NRC inspectors, and

examiners, that regularly visit the facility, to assure the safe operation, and regulatory

24 compliance. (HNP-FF-3)

25 **Response:** The comments are noted. The comments are in favor of nuclear power and do not

26 provide any new information. The comments are not within the scope of 10 CFR Part 51 for the

27 environmental review associated with the application for license renewal at Shearon Harris

28 Nuclear Power Plant, Unit 1. Therefore, these comments will not be considered further in this

29 SEIS.

30 A.1.4 License Renewal and Its Processes

31 **Comment:** The generic environmental impact statement is not adequate to address future

32 environmental impacts 40 years into the future, since it was only prepared in the 1990s.

33 Significant new mechanisms have been discovered since that time, which have drastically

34 altered both projected impacts and timeliness of climate change effects.

Any issue that was covered inadequately in the GEIS, or not covered at all, but which involves
 future environmental impacts, in this case, should be allowed into the scope of the plant specific

3 environmental impact statement. (HNP-K-14)

4 **Response:** The NRC staff will base its analysis of environmental impacts of license renewal on 5 the GEIS which was issued in 1996 as amended in 1999. As part of its review the NRC staff will 6 look for any new and additional information that might call into question the conclusions reached 7 in the GEIS for Category 1 issues. The review for Category 2 issues will take into account 8 available site specific data and analysis to base its conclusions. While the commenter argues 9 that the GEIS is outdated and should not be used as a base for the assessment, the NRC staff 10 believes that the current process assures that any new information that comes to light will be 11 used to make the final assessment of the environmental impacts of the proposed action.

Comment: Scoping issues that ought to be included in the supplemental plant specific EIS, specific environmental and public health impacts that are supposed to be analyzed in the EIS seem very hard to predict in the future, but I tried to come up with a list of things that should be analyzed, and what is wrong with the current analysis. (HNP-K-4)

16 **Comment:** The vast majority of the public only had a few days notice from Sunday's April the 17 17th News and Observer, or possibly a week from one or more of the local papers. That is a 18 certain amount of information, but probably not full or adequate. Without these documents it is 19 impossible for interested members of the public to know what environmental impacts are 20 supposed to be considered, and which process the adequacy of current scoping plans, or how 21 the process affects the future of their environment. The entire relicensing process is a 22 premature action which is unwise and unnecessary. What is the hurry? The Harris plant 23 operating license is good for another 20 years, and does not need to be renewed at this time. 24 To rule on aging and safety issues, 20 years in the future, is both risky and absurd. The licensee 25 has not even attempted to frame these issues in the required future years of 2026 to 2046. 26 Instead they have prepared a report that could be guickly adapted for other purposes, such as 27 to support a combined operating and siting license, construction license, for one or two new 28 reactors at the Harris site, since it covers conditions in the year 2006, not 2026, let alone 2046. 29 (HNP-K-16)

30 **Comment:** Why are you all here? Are your heads tired, a lot of science, politics, economics? It 31 may be because I'm a new resident to Chatham County, who is anti-nuclear, but is also curious 32 about the whole issue, which isn't just are you against or for the plant, the renewal, another 33 plant. Are you scared of the plant, are you wanting the plant? Or maybe because this opportunity to come to a meeting, to speak with the NRC, to speak with and listen to other 34 35 community members who are very well versed in what their agenda is, to present to the public. 36 What I have seen of the public's discussion of the issue is impassioned, desperate perhaps. 37 fearful, and unfortunately not as informed as we could be. (HNP-DD-1)

Comment: But thank God the NRC is there, and that there are people who oversight, and that
 there is oversight, and there is review. But as we know, from Katrina, as we know from so many

- 1 things, it is not enough. The responsibility is on us. As Progress Energy rate payers, as future
- 2 rate payers if there is a new plant, as parents, citizens, Americans, taxpayers. (HNP-DD-3)
- 3 **Response:** The comments are noted. These comments oppose license renewal and speak to
- 4 NRC's license renewal review process in general, but do not provide new and significant
- 5 information. The comments do not raise any issues within the scope of this license renewal
- 6 review. Therefore, the comments will not be evaluated further.

7 A.1.5 Opposition to License Renewal at HNP

8 **Comment:** It is their future, for our sins. And I'm just asking you to please consider it. People

9 don't want alternative. I lived in Wales for a year and a half. Actually I thought the windmills

10 looked pretty good. I would rather look at a windmill than look at nothing, or know that I lived

- and gave these sins of us, to our children. And that is about all I have to say, thank you.
- 12 (HNP-B-2)
- 13 **Comment:** Shearon Harris has stalled on replacing known unsafe firewalls, and wiring, and
- 14 does not really qualify as a responsible operator. The corrections must be made before you, the
- 15 NRC, consider a license extension that Shearon Harris has asked for. (HNP-C-3)

Comment: For this reason alone it is dangerous and unnecessary for the NRC to proceed with
 considering extending the Harris plant license at this time. (HNP-K-7)

18 **Comment:** Because it is that important. The fire safety issues, the bizarre potential of an 19 evacuation being jammed up, and any kind of a reaction to get away from an accident to me is 20 crazy. But I have a lot more to learn about it. It is easy to say stuff. People talk a lot, there is not 21 much real dialogue. American Idol is what people watch, isn't it? But do they watch the news, do 22 they stay with an issue? I hope that everybody leaves here, tonight, with a different perspective. 23 It is not about who is sitting here, or sitting there, or talking. It is what do we do at this point in our history about our energy use, and the safe development of it. Because this place is 24 25 developing, North Carolina, the country, at an incredible rate. And is nuclear going to be one of 26 the answers? (HNP-DD-4)

- Comment: There are several other reasons, I said, that let's us want to consider not the
 extension at this time, but to wait ten years. We may be, by that time, considering shutting
 Shearon Harris down, and that is a fact of life. I know I heard about 11 people praising Progress
 Energy to the hilt, and I can appreciate why. But, you know, the world changes, things change,
 and it is time that you guys got out there and looked a little bit beyond your rose colored lenses.
 (HNP-II-2)
- **Comment:** Progress Energy's Environmental Report is an arrogant insult to the public that pays their bills, drinks their radioactive water, and has to put up with their legitimate concerns being
- routinely dismissed as scaremongering, attacks on the workers, or sheer ignorance. It is clear
 that Progress Energy assumes that no one will read the report, a pretty fair assumption, but also

- 1 that no one at the NRC will either. That is how low an opinion they have of the NRC. They
- 2 apparently believe that they can submit any sort of document, as long as it is of suitable
- 3 thickness, to support any new decision they are asking for. (HNP-WW-8)
- 4 **Response**: The comments are noted. The comments oppose license renewal at Shearon Harris
- 5 Nuclear Power Plant, Unit 1 and do not provide new and significant information. These
- 6 comments are not within the scope of 10 CFR Part 51 for the environmental review associated
- 7 with the license renewal application for HNP. Therefore, these comments will not be evaluated
- 8 further in this SEIS.

9 A.1.6 Support for License Renewal at HNP

- 10 **Comment:** I'm here to speak in favor of extending the license for the Shearon Harris nuclear 11 power plant. (HNP-D-1)
- 12 **Comment:** I have toured the facility and, periodically, talked with some of the plant's staff and
- 13 employees. They have earned my confidence, over the years, and I'm pleased to speak in
- 14 support of this application to extend the license, for the Harris facility, for an additional 20 years.
- 15 (HNP-D-7)
- 16 **Comment:** Many of the employees who work at the Shearon Harris plant live in, and are a part
- 17 of, our community. I am confident that their commitment to safe operation of the plant, and their
- strong commitment to the environment, are there. There are numerous activities that the lake,
- and the Harris park, offers, to citizens, including hiking, and nature trails. (HNP-E-2)
- 20 **Comment:** While we face challenges in meeting the demands of growth, certainly our region
- 21 has, and will continue, to meet those challenges while we work together. In that spirit of team
- work, cooperation, the Wake County Mayors Association has unanimously, there are 12
- municipalities in Wake County, and they support this renewal, unanimously, with a resolution.
 I'm also a member of the Board of Directors of the Fuguay Chamber of Commerce, and its
- 24 The also a member of the Board of Directors of the Fuquay Chamber of Commerce, and its 25 support was unanimous. I truly believe that we will have a continued safe and reliable operation
- 26 at the Harris plant, with the 20 year license renewal. (HNP-E-4)
- Comment: Progress Energy has an outstanding track record and is recognized, world-wide, as
 an industry leader in safe and reliable nuclear operations. The North Carolina Municipal Power
- Agency supports the continued safe and secure operations of the Harris plant, and encourages
- 30 favorable considerations of the license renewal extension. I have left a copy, with your
- 31 receptionist, of my remarks, plus the Resolution of the 32 cities in support of this license
- 32 renewal favorably. I thank you for the opportunity to speak to you this afternoon. (HNP-F-2)
- 33 **Comment:** In closing, the town of Clayton, and the Eastern Municipal Power Agency, endorse
- 34 the application of Progress Energy to renew the operating license for Shearon Harris nuclear
- 35 generating plant. Premature closing of the plant would have a negative impact for the more than
- 36 425,000 citizens in the agency municipalities, and the more than 250,000 electric customers

- 1 they serve. We encourage you to give favorable consideration to a safe and secure operating
- 2 license renewal of the Shearon Harris plant for the economic and environmental reasons
- 3 previously stated. (HNP-G-3)
- 4 **Comment:** The Cary Chamber fully supports the continued safe and secure operation of the
- 5 Harris plant, and encourages the NRC to extend the Harris plant's operating license an
- 6 additional 20 years. (HNP-H-1)
- 7 **Comment:** To the NRC we ask that you take whatever steps are necessary to facilitate the
- 8 operating license extension, and thank you for allowing us to participate in this hearing today.
- 9 And I would also like to leave, with you, a resolution that was unanimously approved by our
- 10 Board of Directors and our Executive Board. (HNP-H-5)
- 11 **Comment:** On January 24th, 2007, with one hundred percent support, the Holly Springs
- 12 Chamber of Commerce Board of Directors passed a resolution in support of the continued safe
- 13 and secure operations of the Shearon Harris nuclear plant. Besides Progress Energy's proven
- 14 track record and safety, we also recognize their tremendous economic impact, and the
- 15 environmental resources that Progress Energy has in Holly Springs, as well as within Wake
- 16 County. Please support the necessary steps to facilitate the operating license extension.
- 17 (HNP-I-1)
- 18 **Comment:** Obviously it has a big impact. Greater Raleigh Chamber of Commerce would
- 19 support this relicensing request, and would ask that the agency consider the fact that this
- 20 growth has taken place in the market, and will have an impact on the need for electricity in our
- 21 community for some time to come. (HNP-J-2)
- 22 **Comment:** And I have submitted a resolution in support of the Harris license renewal. I work
- with Progress Energy on various projects over the years. And I'm familiar with its Harris plant.
- 24 (HNP-L-1)
- Comment: Therefore I support to ensure the Harris plant continues to operate in the future,
 providing safe, reliable, and affordable energy. (HNP-L-3)
- 27 **Comment:** It is important to clarify that if our application is approved, that doesn't give us carte
- 28 blanche to operate for another 20 years. We have to earn that license every minute, of every
- day, through our performance. We are a good neighbor, and a capable corporate citizen. And
- 30 we intend to preserve what has been entrusted to us, and that is our commitment. (HNP-M-5)
- 31 **Comment:** Like other community leaders I have worked closely with Progress Energy since
- 32 2000, and I know first hand the commitment this company has to the community that it serves.
- 33 As that community continues to grow, with these accolades and others, so will the demand for
- 34 electricity. Therefore I advocate for safe, affordable, and reliable electricity. And in my
- 35 observation Progress Energy is capable of providing such and, therefore, I support moving
- 36 forward with the license renewal of the Harris plant. (HNP-N-1)

- 1 **Comment:** With demand for our products growing in Wake county, and eastern North Carolina,
- 2 failure to renew the license of the Harris plant would threaten the reliability of our needed power
- 3 source, and affordability of our products. (HNP-O-4)
- Comment: Thank you for the opportunity to speak, and to ask you to please renew the Harris
 plant license. (HNP-O-7)
- 6 **Comment:** We have lived with the Shearon Harris nuclear power plant in our region since 1987
- 7 and have observed that it is operated without a major incident. We also know that it operates at
- 8 a low cost of production, which helps keep our local electric rates low. In addition we have
- 9 observed that it has operated reliably and safely. Therefore it is the opinion of the North
- 10 Carolina Chapter of the American Association of Blacks in Energy, that Progress Energy's
- application to extend this operating license for Shearon Harris nuclear power plant be granted
- 12 by the Nuclear Regulatory Commission. (HNP-P-3)
- 13 **Comment:** North Carolina Electric Membership Corporation is a wholesale customer of
- 14 Progress Energy Carolinas. The Harris plant is an important part of Progress Energy's
- 15 resources. Extending the life of a well run, existing plant, in today's global environment of rising
- 16 energy costs, and environmental sensitivity, provides for the continuation of emission free,
- 17 reliable power, at the lowest possible cost to the citizens of North Carolina, including our electric
- 18 cooperative membership. (HNP-Q-1)
- Comment: We strongly support the relicensing of the Harris plant and encourage the Nuclear
 Regulatory Commission to do so as well. (HNP-Q-3)
- 21 **Comment:** I'm here to support the extension of the license for Progress Energy. North Carolina
- and Research Triangle Region is recognized as one of the most dynamic economies in the
- 23 U.S., we heard some of the earlier accolades. (HNP-R-1)
- 24 **Comment:** It is for that reasons, and many of the others that you heard today, that Wake
- 25 County Economic Development strongly supports the extension of the license. We feel it is a
- critical part of our vibrant economy and must be in place for us to move forward. (HNP-R-3)
- 27 **Comment:** Now, as I close, I'm extremely pleased to announce that we have support from 13 28 different entities. These are resolutions. Some of them have been mentioned already. I will 29 mention just the 13. The Raleigh Apex branch of the NAACP, the American Association of 30 Blacks in Energy; the Wendell Wake branch of the NAACP, the Triangle Urban League, the 31 Holly Springs Chamber of Commerce, the Fuguay-Varina Area Chamber of Commerce, Wake 32 County Economic Development, Town of Clayton, the Greater Raleigh Chamber of Commerce, 33 the North Carolina Economic Developers Association, the North Carolina Eastern Municipal 34 Power Agency, and the Wake County Mayors Association.
- Again, I thank you for allowing me this opportunity, and I definitely endorse the renewal of the plant. (HNP-S-4)

1 **Comment:** And I'm pleased to support, pleased to support, Progress Energy's request for

2 license renewal. Briefly, which is difficult for mayors, the reasons behind that would include I

3 met with both of these gentlemen, several months ago, and we talked about this in detail. The

4 plant has been part of our area, now, for almost 20 years. And, in my opinion, they have

5 supplied safe, reliable, efficient, and clean electricity to our town, region, and state. (HNP-T-1)

6 **Comment:** We have just been impressed with the diversity initiatives that Progress Energy has 7 shown us, as well as their relationships with the community. And so it is with great pleasure that 8 I lend our support, and the NAACP, and to the Harris plant, but in short, we have the confidence 9 that will tend to the growth, and everything else, as they always have, and will continue to do.

10 (HNP-U-1)

11 **Comment:** And we are just very fortunate that we live in Wake County, in experiencing the

12 growth, and the prosperity here. And having said that, I would like to tell you that I hope that you

13 grant the renewal for the license for the Shearon Harris nuclear plant so we can continue to

14 grow and prosper in Wake County. (HNP-V-2)

15 **Comment:** I'm pleased to stand here tonight in support of Progress Energy's application for

16 reauthorizing the Shearon Harris plant. The State Chamber, the North Carolina Chamber, and

17 its 25,000 members across the state, support a growing and competitive economy, which

18 creates opportunities for all North Carolina citizens. (HNP-X-1)

19 **Comment:** We expect that that relationship will continue, and we look forward to working with

20 Progress Energy in maintaining those emergency response plans, and exercising them so that if

something were to occur we would be ready to respond appropriately in the interest of the

22 community. (HNP-Y-1)

23 **Comment:** For 20 years the Shearon Harris nuclear plant has helped provide the region with

reliable electrical energy. It is a facility that has operated safely, and efficiently, during those 20

25 years, and is extremely important, as our region looks to its future prosperity. Accordingly I

would ask the Commission to positively act on the license renewal request requested by

27 Progress Energy. (HNP-AA-2)

28 Comment: I am not aware of any environmental or safety issues caused by the Shearon Harris 29 plant. I believe the past record, and rules and regulations that the plant operates under, are

30 evidence of a well run and properly regulated facility. I simply believe the word nuclear has bad

31 connotations. I wish we could change the word. I certainly believe the majority of homeowners

32 and industrial customers want the lowest rate for electricity. I further believe that all North

33 Carolinians want to do our best to save manufacturing jobs in our state.

34 For these reasons I support and strongly encourage the office of Nuclear Reactor Regulation, to

35 fully investigate and extend the requested operating license for the Shearon Harris plant.

36 (HNP-BB-3)

1 **Comment:** The Research Triangle Foundation is the developer of the Research Triangle Park,

- 2 a 7,000 acre science park, which houses 157 companies, and over 20 million square feet of
- 3 buildings, and employs more than 39,000 people. RTF has been a major economic engine for
- 4 the Triangle area, and for North Carolina as a whole. Provision of adequate, clean, cost-
- 5 effective, reliable electricity is crucial to the maintenance, and future expansion, of companies in
- 6 RTP. For these reasons we support the license renewal of the Harris plant. (HNP-CC-1)
- 7 **Comment:** And I would like to respectfully submit, for the record, a resolution passed
- 8 unanimously, by the general membership of the Raleigh Chamber, supporting the extension of
- 9 Progress Energy's license to operate the Shearon Harris nuclear plant. (HNP-EE-1)
- 10 **Comment:** And, finally, Progress Energy's commitment to our community. The membership of
- 11 our chamber recognizes that extending the operating license of the Harris plant is an important
- 12 part of meeting our community's growing electricity needs, and asks this Commission to extend
- 13 the license of the Shearon Harris nuclear plant. (HNP-EE-4)
- 14 **Comment:** I would, therefore, like to go on record as supporting the relicensing of the Shearon
- 15 Harris plant, by the NRC, because I believe that nuclear energy is a reliable and
- 16 environmentally sound, and above all else, a safe form of power generation. (HNP-FF-2)
- 17 **Comment:** So, to summarize, my professional experience has given me an appreciation of the
- 18 clear benefits of nuclear technology. And, as importantly, trust and respect for the people that
- 19 are responsible for ensuring its safe deployment and utilization here in North Carolina. In closing
- 20 I simply ask the NRC to carefully and thoughtfully execute your responsibilities as related to the
- 21 renewal of the Harris plant license, and support the ongoing generation of electricity with
- 22 nuclear power. (HNP-FF-5)
- 23 **Comment:** I would like to express my personal support for the license renewal for Progress
- 24 Energy's Shearon Harris facility. My responsibility as a county commissioner is to prepare for
- the growth in our county, while improving the quality of life for all citizens. I have found Progress
- 26 Energy to be a willing and capable partner in my efforts, over the past five years. Progress
- Energy, through its capable employees, have contributed in a very positive manner, as a
- responsible corporate citizen. Most importantly the services and the energy produced by
- Progress Energy are needed and are essential to the continued growth of this area. I'm proud to
- 30 offer my support and gladly offer my thanks for the many contributions from Progress Energy to
- 31 the citizens of Wake County. (HNP-GG-1)
- 32 **Comment:** I am -- I can personally attest to the company's commitment to the environmental
- protection, both from a radiological and non-radiological programs. I am proud to work with a
- 34 dedicated team of individuals at the plant. Many long time employees that provide the essential
- energy for the area. And I can say that decisions made at the plant safety is considered first and
- 36 foremost in all decisions that are made, both personal safety and nuclear safety. And I'm excited
- to be a part of the extended operating license for the Harris plant. (HNP-HH-1)

- 1 **Comment:** And I'm here to personally attest to my complete confidence and trust in the ability of
- 2 Progress Energy to continue to operate the Shearon Harris plant, which we need, in the most
- 3 safe, reliable, efficient operation. I have worked with the management teams, and employees of
- 4 the Shearon Harris plant, during the construction of the plant, as well as after it went into
- 5 commercial operation. (HNP-JJ-1)
- 6 Comment: I appreciate the opportunity to speak tonight, to you. And, again, I'm in favor the
- 7 license renewal. We need the plant to meet customer growth. It is clean power. The
- 8 management team at Progress Energy, as well as the employees, have a culture of acting with
- 9 integrity, and the commitment to nuclear power is there on a daily basis, 24/7. (HNP-JJ-3)
- 10 **Comment:** NOW, THEREFORE, BE IT RESOLVED that the Town of Clayton supports the
- 11 continued safe and secure operation of the Harris Plant and encourages the Nuclear Regulatory
- 12 Commission to extend the Harris Nuclear Plant's operating license an additional 20 years.
- 13 (HNP-KK-5)
- 14 **Comment:** Now, Therefore, Be It Resolved that the Holly Springs Chamber of Commerce
- 15 supports the continued safe and secure operation of the Harris Plant and encourages the
- 16 Nuclear Regulatory Commission to extend the Harris Nuclear Plant's operating license an
- 17 additional 20 years. (HNP-LL-5)
- 18 **Comment:** Now, Therefore, Be It Resolved that the Cary Chamber of Commerce supports the
- 19 continued safe and secure operation of the Harris Plant and encourages the Nuclear Regulatory
- 20 Commission to extend the Harris Nuclear Plant's operating license an additional 20 years.
- 21 (HNP-MM-5)
- 22 **Comment:** Now, Therefore, Be It Resolved that the Fuquay-Varina Area Chamber of
- 23 Commerce supports the continued safe and secure operation of the Harris Plant and
- encourages the Nuclear Regulatory Commission to extend the Harris Nuclear Plant's operating
- 25 license an additional 20 years. (HNP-NN-5)
- 26 **Comment:** Now, Therefore, Be It Resolved that the Wake County Mayor's Association supports
- 27 the continued safe and secure operation of the Harris Plant and encourages the Nuclear
- 28 Regulatory Commission to extend the Harris Nuclear Plant's operating license an additional 20
- 29 years. (HNP-OO-5)
- 30 **Comment:** Now, Therefore, Be It Resolved that the Greater Raleigh Chamber of Commerce
- 31 supports the continued safe and secure operation of the Harris Plant and encourages the
- 32 Nuclear Regulatory Commission to extend the Harris Nuclear Plant's operating license an
- 33 additional 20 years. (HNP-PP-7)
- 34 **Comment:** Now, Therefore, Be It Resolved that the Wake County Economic Development
- 35 Commission supports the continued safe and secure operation of the Harris Plant and
- 36 encourages the Nuclear Regulatory Commission to extend the Harris Nuclear Plant's operating

A-16

37 license an additional 20 years. (HNP-QQ-7)

- 1 **Comment:** Now, therefore, be it resolved that the Board of Commissioners of the North
- 2 Carolina Eastern Municipal Power Agency supports the continued safe and secure operation of
- 3 the Harris Plant and encourages the Nuclear Regulatory Commission to extend the Harris
- 4 Plant's operating license an additional 20 years. (HNP-RR-6)
- 5 **Comment:** Now, Therefore, Be It Resolved that the Raleigh-Apex NAACP supports the
- 6 continued safe and secure operation of the Harris Plant and encourages the Nuclear Regulatory
- 7 Commission to extend the Harris Nuclear Plant's operating license an additional 20 years.
- 8 (HNP-SS-5)
- 9 **Comment:** Now, Therefore, Be It Resolved that the Wendell-Wake Br. NAACP supports the
- 10 continued safe and secure operation of the Harris Plant and encourages the Nuclear Regulatory
- 11 Commission to extend the Harris Nuclear Plant's operating license an additional 20 years.
- 12 (HNP-TT-5)
- 13 **Comment:** Now, Therefore, Be It Resolved that the American Association of Blacks in Energy
- 14 North Carolina Chapter supports the continued safe and secure operation of the Harris Plant
- 15 and encourages the Nuclear Regulatory Commission to extend the Harris Nuclear Plant's
- 16 operating license an additional 20 years. (HNP-UU-5)
- 17 **Comment:** We support the continued safe and secure operation of the Harris Nuclear Plant and
- 18 encourage the Nuclear Regulatory Commission to extend the plant's operating license an
- 19 additional 20 years. (HNP-VV-3)
- 20 **Response**: The comments are noted. The comments support license renewal at Shearon Harris
- 21 Nuclear Power Plant, Unit 1 and do not provide new and significant information. These
- 22 comments are not within the scope of 10 CFR Part 51 for the environmental review associated
- 23 with the license renewal application for HNP. Therefore, these comments will not be evaluated
- 24 further in this SEIS.

25 A.1.7 Water Quality and Use Issues

26 **Comment:** I urge the NRC to reject Progress Energy's application for license extension at this 27 time. If the NRC insists on proceeding along this relicensing track, then I urge the NRC to reject 28 the company's draft EIS and require them to attempt to meet their legal requirements for the 29 future period in question. Secondly, the NRC must not begin consideration of an application for one or two new reactors at the Harris site, until the relicensing process for the first reactor is 30 31 finalized, and all the water supply, and other issues, described above, are resolved. The NRC 32 must not allow a separate track process under which the company could allocate the same 33 resource to several different safety and environmental impact analysis without the left hand 34 counting what the right hand is doing. (HNP-K-17)

- 1 **Comment:** The first one is water supply for reactor cooling. There are significant water supply
- 2 issues with the plant now, with water having to be pumped from the lower Harris lake reservoir,
- 3 to the upper lake reservoir, during dry months. The source for this information is Progress
- 4 Energy's application for renewal of its North Carolina NPDES permit in 2006. Harris lake,
- 5 compared to some other lakes in our state, has a relatively small and poor cachement area. It is
- 6 not fed by a single major river. To what extent is Progress Energy double dipping in regards to
- 7 the possibility of raising the water level in the lower reservoir of Harris Lake? The company has
- 8 said that this could be done to serve two additional reactors. That water supply, if that is done,
- 9 that water supply would not be available for additional reactors if it turns out that it is needed for
- 10 the current reactor, and vice versa. (HNP-K-5)
- **Comment:** In addition to actual water volume use of the lake for makeup water for a nuclear reactor, raises its temperature. And so a usable water body can be temperature limited, and affected by increasingly hot summers. The availability of Harris lake as a heat sink not just for routine cooling for the period of 2026 to 2046 would need to be evaluated in light of this water supply factors, and may need to be evaluated for the current term of the operating license. (HNP-K-6)
- Response: The comments are noted. Water use conflicts and Cumulative Impacts are
 discussed in Chapter 4 of this SEIS.
- Comment: The high level waste storage, i.e., the fuel pools and the water supply, a separate analysis would need to be done for future scenarios of climate change on the fuel pools, including the possibility of no repository. This analysis must include the availability of the lake to provide cooling, and the heat sink, to the fuel pools, and the reactor, simultaneously, under the most severe drought conditions, and the most catastrophic accident conditions. (HNP-K-8)
- 24 **Comment:** Issue number 4, water impacts and water pathways to humans and other species.
- 25 An environmental impact statement for an additional 20 years of operation beyond 2026, would
- have to be able to adequately predict, under uncertain climate change scenarios, all the water
- 27 pollution aspects of all those activities just discussed above. (HNP-K-10)
- 28 **Response:** While climate change is a legitimate concern, the specific impacts of climate change
- within a particular region or watershed are still highly speculative, and are, therefore, beyond the
- 30 scope of a NEPA review for reactor license renewal. Furthermore, any changes in watershed
- 31 characteristics would likely be gradual, allowing water-use conflicts to be resolved as needed.
- 32 The comment does not provide new and significant information; therefore, it will not be
- 33 evaluated further.

34 A.1.8 Human Health Issues

- 35 **Comment:** Tritium is currently released at the Harris lake, and thus into the Cape Fear river
- 36 downstream, which is used as a drinking water source by a number of counties and
- 37 municipalities. Harnett county is merely the first intake downstream. And water from that intake

A-18

1 is currently sold to other water needy counties and municipalities. Tritium cannot be filtered out

2 of water, and is incorporated into the body of humans and other animals. Analysis would have to

3 include increased emissions of tritium, under aging and accident scenarios, and include higher

4 concentration under drought conditions, and the concentration and consequent exposures

5 during simultaneous catastrophic accident and severe drought conditions. (HNP-K-11)

6 **Comment:** Anyway, I want to talk about the safety issue. And I'm not talking about nuclear 7 meltdowns, and we can forget about the adverse environmental factors, and we also can forget 8 about the terrorist factor here. What I'm talking about is that if you have parents who live in this 9 area, and you have children, your children are in danger of getting leukemia. There is a better 10 chance they will get leukemia because there is a nuclear power plant here. And I have pulled 11 evidence off the internet to show this here, and I will just point out that there is so much 12 evidence on this here, and I'm only going to point out two things to you. First I'm going to tell you 13 that Canada, France, Germany, and the Soviet Union, there were high incidence of leukemia in 14 the proximity of nuclear power plant among children. And another example of evidence that I'm 15 going to give you, is that SEER, that is surveillance and epidemiology and end result program, 16 of the United States Center for Disease Control and Prevention, came out with figures that from 17 1975, to 2000, cancer rates in children, near nuclear power plants, went up 40 percent. If you are a parent, but more important Mayor are you here? Do you have grandchildren? Are you 18 19 concerned about your grandchildren? Okay, think about that, look it up. Those children are in

20 danger, I'm telling you. Wake up. (HNP-Z-1)

Comment: All exposure analyses to humans would have to be able to predict demographic
 patterns 20-40 years into the future (currently predicted to be increasing sharply.) (HNP-WW-2)

Comment: (v) Additional operational exposures: An EIS would have to predict accurately the
 range of the additional future radiation exposures through all pathways from an additional 20
 years of plant operation forty years into the future to:

- 26 (A) nuclear plant workers including contract workers
- 27 (B) the public near the nuclear plant
- 28 (C) uranium miners
- 29 (D) the public near or downstream of uranium mining
- 30 (E) fuel fabrication workers
- 31 (F) the public near fuel fabrication facilities
- 32 (G) spent fuel handling workers
- 33 (H) the public along spent fuel transportation routes
- 34 (I) low-level waste transport workers

December 2007

- 1 (J) the public along low-level transport routes
- 2 (K) low-level waste incineration and compaction workers
- 3 (L) the public near low-level waste incineration and compaction facilities
- 4 (M) low-level waste disposal workers
- 5 (N) the public near low-level waste disposal facilities
- 6 (HNP-WW-3)

7 Comment: (vi) Air, ingestion, direct and other pathways: An EIS for an additional 20 years of 8 operation during the period 2026-2046 would also have to consider all other exposure pathways 9 to humans. All pathways of radioactive emissions/releases/pollution through food animals and 10 fish to humans would have to be analyzed. Progress Energy's annual or periodic environmental 11 reports state that there are no food animals impacted by the Harris Plant, but in fact there are 12 deer and ducks that can migrate from Harris Lake to adjacent game land and Jordan Lake and 13 which are seasonally hunted for food. Harris Lake is open to fishing and fish caught in the lake 14 are consumed as food. The EIS should also consider future conditions under various fuel 15 constraint and economic downturn scenarios under which there is an increase in the utilization 16 of these food sources. (HNP-WW-4)

17 **Response:** The comments are noted. The GEIS evaluated radiation exposures to the public for 18 all plants including HNP, and concluded that the impact was small. During the plant-specific 19 environmental review, the NRC will search for new and significant information that causes the 20 NRC to question this generic conclusion for HNP. The information provided by the comments 21 will be reviewed as part of that search. In addition, evaluation of new studies and analyses of 22 the health effects of radiation exposure, such as BEIR VII, is an ongoing effort at the NRC. If 23 significant new information is found, the NRC will perform a plant-specific analysis of this 24 environmental impact. This issue is addressed in Chapter 4.

25 A.1.9 Socioeconomic Issues

- 26 **Comment:** Shearon Harris is also a member of the local community. Its management
- 27 communicates with, and advises, local and state officials, on matters related to its operation. It
- communicates with the public through its visitor centers, and outreach programs, and
- 29 participates with local and state organizations, in safety related drills and exercises. (HNP-D-6)
- 30 **Comment:** Aside from benefiting from the plant's safe and productive operation, our community
- 31 realizes a tremendous positive and economic impact from Progress Energy and the Harris plant
- 32 by virtue of the tax revenues generated, salaries generated, and the company's strong
- 33 philanthropic contributions to Cary and Wake County. (HNP-H-4)

1 **Comment:** We are a 37 year customer of Progress Energy, spending close to a million dollars 2 per year for power to crush our products to state specifications. We count on them to always 3 provide our stone crushing plants with a reliable power. A power outage in our business means 4 equipment that locks up, full of thousands of tons of raw material. A lockup might take us a full 5 day to unclog. When we do have a power problem they get right on it, helping us get back in business as quickly as possible. The Harris plant is an important part of Progress Energy plan to 6 7 ensure reliable power at the lowest possible cost to us, and to other business customers. 8 (HNP-O-1)

Comment: I would also like to add that I'm a former member of the Wake county Board of
 Education, serving from 1999 to 2003. And there is no better partner for public education than
 Progress Energy. School children's safety is always their top priority. And Wake County public
 schools confidently depend on their reliability record. (HNP-O-5)

13 **Comment:** I will leave the complete list with you, but I think you are getting a feel for what we 14 are saying. These new companies, and the others that came in, represent 29,759 net new jobs 15 for the citizens of Wake County. We must continue to grow our jobs, and investment, for us to 16 continue having a dynamic economy. My staff and I were involved in every one of the projects I 17 just mentioned. And I can tell you a key factor in their decision to come here was the availability 18 of reasonably priced reliable energy. And it is extremely important to us that this license be 19 renewed, because many of these companies, particularly Novardas [Novartis], the vaccine 20 producer, it will take them five to six years even to get their facility up and operating. They are 21 very concerned that there is a long term plan in place to continue having a good steady supply 22 of electricity, and a very vibrant market. (HNP-R-2)

23 **Comment:** Now, we are also mindful of making an impact in our communities. In fact, there are 24 two great examples. Our employees, and our customers, since 1982, have contributed more 25 than 16 million dollars to our energy neighbor fund. Now, that fund was created by us to make sure those customers who can't afford to pay their bills, have that opportunity. And they can do 26 27 so by applying for this Energy Neighbor Fund dollars. Furthermore, in 2006, Progress Energy 28 contributed more than 12 million dollars to support our community, to enhance education, to 29 protect the environment, to promote economic development. And, of course, we are supportive 30 of our communities, because we have more than 10,000 employees, out and about in our 31 communities. Now, we have a major tax impact on this community. I think someone mentioned 32 it earlier. In Wake County the tax revenue is about 15.1 million dollars, of which 7.4 million is 33 directly attributable to the Harris plant. (HNP-S-3)

34 **Comment:** We also need roads, which is another subject that we will talk about at a different 35 time, for the traffic that all these people bring to our area. (HNP-T-4)

36 **Comment:** Whether we realize it or not, Progress Energy touches all of our lives. Not just when

37 we flip on the light switch, or drive down the street at night, but they are a member of our

38 community, and an excellent corporate citizen. If you are not aware, Progress Energy supports

this community in many, many ways. And I know this because I do some volunteer work with my

40 PTA, through my son's school, and through other educational programs and organizations.

- 1 They are a generous supporter of public education, and they demonstrate a true, true
- 2 commitment to the high quality that we experience here in Wake County. (HNP-V-1)

3 Comment: As I just mentioned, my report tonight summarizes an economic impact study. There 4 are two ways in which one can interpret an economic impact study of this type. One way is to

- 5 interpret it in a way that would let us view and answer the following question. Holding all other
- 6 economic variables constant, what does the plant in question contribute to the local economy?
- 7 Another way to interpret a study like this would be to see it as an answer to a slightly different,
- 8 but related, question. Which is, if this plant had never been constructed, or if it were to be
- 9 closed, or otherwise go missing, then how would that impact the local economy? (HNP-W-1)
- 10 **Comment:** The economic impact report that I'm summarizing contains at least five key
- 11 economic indicators. These are: One, the value of economic output; two, employment; three,
- 12 personal income, which is to say primarily wages and salaries; four, all other income; and five,
- 13 tax revenues. As of calendar year 2005 Dr. Erickson estimates that the Shearon Harris plant
- 14 generates the following economic impacts for these five categories. The plant generates roughly
- 15 700 million dollars in economic output. The plant supports more than 2,100 jobs in the Triangle
- 16 region. The plant generates 86 million dollars in personal income, and nearly 40 million dollars
- in other income. And the report estimates that the plant generates roughly ten million dollars in
- 18 indirect business taxes, which in North Carolina are largely sale taxes, and 20 million dollars in 19 property taxes. In concluding this summary I offer one additional and final impact, which was
- 19 property taxes. In concluding this summary I offer one additional and final impact, which was 20 estimated in the report. At current property tax rates, in the Triangle Region, the property value
- required to generate 20 million dollars in property taxes is approximately 2.8 billion dollars,
- which is greater than one percent of the value of the assessed property in the Triangle, at the
- time of the study. (HNP-W-2)
- Comment: WHEREAS, the Harris Plant provides approximately \$10 million dollars in taxes to
 Wake County each year; (HNP-PP-6 through RR-5)
- Comment: The Harris Plant has been a part of the local community for two decades and has proved to be an outstanding corporate citizen, providing significant economic benefits to the surrounding community. Since 1987, the plant has been generating safe and efficient electricity
- to more than 550,000 homes and businesses. More than 600 people work at the Harris Plant
- and live in the surrounding communities in Wake, Chatham, Harnett and Lee counties.
- 31 (HNP-VV-1)
- 32 **Response:** The comments are noted. Socioeconomic issues are Category 2 issues which are
- addressed in Chapter 2 and 4 of this SEIS.

34 A.1.10 Uranium Fuel Cycle and Waste Management Issues

35 **Comment:** Let me start by saying that I'm not here saying I know everything, I know nothing.

36 I'm just a mom, I'm a grandmother, I'm a wife. I'm very concerned about what we are going to do

37 with the spent rods, before we do any renewal of license. I have been here for two years.

- 1 Previous to that I lived in a small town called Bayville, New Jersey. We were right outside
- 2 Oyster Creek. You guys renewed their license, I cried that day. If you could renew Oyster Creek
- 3 license, you could renew your license. But anyone that opposes it, I feel for you, I truly do feel
- 4 for you. And what I'm doing is I'm begging that you do look into disposing of these used rods.
- 5 When we first started nuclear energy we never expected to keep them on the facilities, and we
- 6 have. They don't want them out there in the desert, in Nevada. They are very, very dangerous
- 7 in our backyards. (HNP-B-1)
- 8 **Comment:** The Progress Energy staff has demonstrated, over the past 20 plus years, that it is
- 9 fully capable of safely operating the facility, and storing the spent assemblies in pools, and in
- 10 dry casks. I am convinced that they are fully capable of also preparing the assemblies for
- shipment, when the repository, or an interim storage facility is available. (HNP-D-2)
- Comment: The global nuclear power industry has now, according to my estimates, over 12,000 reactor years of operation, or operational experience. The storage pools at Shearon Harris was originally built to store the assemblies, from the four reactors for which the site was originally designed. There is, of course, only one reactor in operation at the site, and the pool holds, of its own fuel, again according to my estimates, less than 25 percent of its capacity of 8,400 rods, or assemblies. And with its own fuel will only be approximately at 75 percent of capacity, at the end
- 18 of the relicense period. (HNP-D-3)
- 19 **Comment:** Uranium supply, analysis of remaining global uranium supply does not support the 20 feasibility of operating the Harris plant for an additional 20 years under current assumptions 21 regarding fuel availability, or price. Uranium prices are projected, by industry analysts, to 22 continue to rise with global scarcity, and increasing global demand for uranium, for both fuel 23 fabrication and nuclear feed stock, until they reach 500 dollars a pound, and then conceivably people would just stop paying. The price advantage cited by Progress Energy and the nuclear 24 25 industry, generally, over other alternatives, often relies on old uranium prices, such as when 26 several years it was 8 dollars a pound, now it is 113 dollars a pound, and shows no sign of 27 slowing down. It has risen 57 percent since the start of 2007. Uranium mining is dependent on a 28 supply of water very nearby. The environmental impact statement would have to consider the 29 effects of uranium mining using alternative water supply methods because, basically, that water 30 supply future is not assured. (HNP-K-13)
- 31 Comment: The EIS would have to project the environmental effects of alternative methods of 32 uranium mining, in the 2026-2046 period, and its effects on price of uranium mining/operational 33 cost factors of HNP compared to alternative sources under futuristic pricing scenarios.
- 34 (HNP-WW-6)
- 35 **Response:** The comments are noted. All of the environmental impacts associated with the
- 36 *uranium fuel cycle are addressed in the GEIS. The GEIS concluded that all of those impacts*
- 37 including the offsite radiological impact of storage, transportation, and disposal of spent fuel and
- 38 other radioactive waste are Category 1 issues. The impact of all these Category 1 issues was
- 39 judged to be small in the GEIS. During the plant-specific environmental review of HNP, the NRC
- 40 will search for new and significant information that causes the NRC to question the generic

December 2007

- 1 conclusion for HNP. If significant new information is found, the NRC will perform a plant-specific
- 2 analysis of these environmental impacts. These issues are addressed in Chapter 6.0 of this
- 3 SEIS.

4 A.1.11 Comments Concerning Alternatives

Comment: An environmental scoping process is not a popularity contest. The environmental impact statement is supposed to analyze the effect of a no-action alternative, which would mean an NRC denial to extend the operating license beyond 2026 to 2046, or deciding not to do so at this time. It also has to consider alternative sources for power. We are talking about a very early extension of the license. The license doesn't expire for 20 years. We won't have the same staff, we won't have the same environmental conditions, we won't have the same population.

- 11 (HNP-K-1)
- 12 **Response:** Chapter 8 of the HNP SEIS will contain the analysis related to alternatives to the

13 proposed action. The National Environmental Policy Act (NEPA) requires the consideration of

14 alternatives to the proposed action in an environmental impact statement (EIS). NEPA also

15 requires the alternatives analysis in the EIS to include the alternative of no action. In the case of

16 *license renewal not renewing the operating license.*

17 **Comment:** Seeking other sources, without the Shearon Harris plant, would undoubtedly direct 18 the agency to other higher costs, fossil fuel generating plants, in the southeastern, part of the 19 United States. That is, of course, assuming there is transmission capacity in order to get that 20 power to our member cities. In addition to economic impact, consideration should be given to 21 the negative impact of replacing clean nuclear power with fossil fuel power, that generates 22 greenhouse gases, carbon monoxide, sulfur dioxide, mercury, and nitrogen oxide. Likewise, 23 conservation measures would not be sufficient to offset the loss output from the Harris plant. 24 (HNP-G-2)

Comment: The alternative energy sources that Progress Energy has considered, in its report, are limited to those that are available now, in terms of electricity demand now, not in 2026. And on their claim that energy demand is simply going to increase for the foreseeable future. They only consider, in their report, power generation sources that they consider viable now, a new nuclear or new fossil fuel plant, or purchase power from such dirty sources, rather than what might be available, and viable, in 2026. (HNP-K-2)

31 **Comment:** Alternatives, any discussion of available alternative energy generation must be done

32 for a period beginning 20 years into the future, and not based on currently available

technologies or prices. Reasonable assumptions, which are not found in Progress Energy's

34 report, include wind, solar, and current clean renewable alternatives will be cheaper than at

35 present, and possibly have lower impacts than at present. Additional renewable energy options

will be developed in the future, beyond what is considered in Progress Energy's report, or
 basically in any of our minds right now. Thirdly, coal fired power plants may not be an available

basically in any of our minds right now. Thirdly, coal fired power plants may not be an available or viable option in 2026, and natural gas supplies via pipeline may not be available either. If the 1 environmental impact statement is still to include alternatives such as new nuclear, coal or

- 2 natural gas generation, then their environmental impacts would have to be evaluated,
- 3 thoroughly, for the period 2026 to 2046, for their entire fuel cycle, not just utility operation. From

4 exploration and mining, through transportation, and up to disposal of wastes, it would also have

- 5 to include all the resources committed and used, those would be impacted in the full range of
- 6 water and air emissions, resulting in deep stage. (HNP-K-12)

7 **Comment:** The newspaper article stated that Shearon Harris supplies 12 percent of Progress 8 Energy's capacity now. That is a small amount when I look at the study done for the North 9 Carolina State Utility Commission, as directed by the State. The study states that we can get ten 10 percent of our electric needs from solar and wind if we develop them. The associate, Mr. 11 Jonathan Winter, also agreed with me that the new environmentally sound compact fluorescent 12 light bulbs, now on the market, will reduce demand by at least 25 percent over the next few 13 years. Progress, two years ago, reported capacity on hand to us through 2016, with no increase in capacity needed. Now you take these numbers, and they tell us that we really don't need 14 15 Shearon Harris, or any other nuclear or coal plants at this time. By 2016 California's public gas 16 and electric, which is one of the largest, if not the largest in the United States, is instituting a 17 program, right now, to boost electric car power for the grid, on demand, and will be in operation 18 within the next four or five years. They are planning on using something like the new Honda 19 electric car that is due for sale to the public in 2009. You can read about this in this article here, 20 in the newspaper, but you folks don't get this kind of newspaper, it is a weekly that goes out 21 world-wide, it is called the Epic Times. That is why this is not the time to consider a license 22 extension, as I said earlier. Progress should be spending time studying places like Wakeland, 23 Florida's utility plant, where they have leasing solar hot water heaters to their rate payers. 24 (HNP-II-1)

25 **Comment:** Progress Energy's Environmental Report (Draft EIS). The Environmental Impact

26 Statement is supposed to analyze the effect of the "no action alternative" which means the NRC

27 denying to extend the operating license for the period of 2026 to 2046, or deciding not to do so

- at this time. Progress energy has not provided any evidence or compelling argument that the
- 29 operating license needs to be renewed, or more accurately, extended, now, 20 years in
- 30 advance of when that action might be needed.
- Progress Energy has rounded up a number of resolutions in favor of license extension from local chambers of commerce, and their glossy brochure might lead you to think that this action is needed now to allow the plant to operate for the next twenty years. However, the company makes it clear in their 476 page "Environmental Report" that, in the unlikely event of the NRC not renewing the operating license, the plant could still operate until 2026.
- In addition that brochure uses an old technique illustrated in that old but still relevant book "How to Lie with Statistics" in comparing nuclear energy to other sources. Leaving aside for the moment the misleading nature of only considering the fuel component, the figure used to illustrate these costs adds in two misleading features. One is the reference to a processed uranium pellet rather than the many pounds of raw uranium ore, but the other is that as the
- 41 height of the little picture grows, so does the width. So you might take away the idea that other

December 2007

3

4

5

6

sources of large centralized power are seven times as costly, rather than merely slightly higher,
 were these figures actually total costs, which they are not.

- Worse, Progress Energy claims in the material that they are not handing out, but burying within hundreds of pages in the Apex Library, that since the impacts of decommissioning the plant in 2026 would be the same as decommissioning it in 2046 there is no difference, conveniently leaving out the significant and varied additional public health and environmental impacts of 20 were as a decimate a plant releases, and 20 were more worth of high and law.
- 7 years of additional uranium mining, plant releases, and 20 years more worth of high and low-
- 8 level radioactive waste.
- 9 The alternative energy sources that Progress considers are limited to those that "meet system
- 10 needs" based on electricity demand now, not in 2026-2046, saying that energy demand is going
- 11 to increase "for the forseeable (sic) future." They only consider power generation sources that
- they consider viable now, a new nuclear or fossil fuel plant, or purchased power from such
- 13 sources, rather than what might be available and viable in 2026.
- 14 Progress Energy describes "incentive programs that encourage customers to replace old,
- 15 inefficient appliances or equipment with new high-efficiency appliances or equipment" as if it
- 16 were a current program, but there is no such program in the company's NC service area, and
- 17 there has never been one. If there's one just started in Florida, that's outside this analysis.
- 18 Progress Energy actually projects DECREASING impacts of conservation, in spite of national
- 19 trends favoring more efficiency. And those trends are used as an argument that there's nothing
- 20 left to do: "...The adoption of increasingly stringent national appliance standards for most major
- energy-using equipment and the adoption of energy efficiency requirements in state building
- codes. These mandates have further reduced the potential for cost-effective utility-sponsoredmeasures."
- 24 What is this supposed to mean? That governments and states have done so much there's
- nothing left for a poor utility to do in this area? On the contrary, what remains is the gigantic gap
 between the brand new appliances and systems and actually getting them into customer's
- 27 homes, thus reducing their demand, or getting the customers into more energy efficient homes,
- 28 or upgrading their homes to these new codes.
- 29 The past, present or future creation of new codes for building and/or appliances create
- 30 increasing gaps between current use and future use of electricity. Without some incentive to
- 31 increase the rate of adoption these standards and requirements don't have a large immediate
- 32 impact on overall demand. However, they may well have a significant impact by 2026-2046
- 33 which is the period this report is supposed to cover. (HNP-WW-1)
- 34 **Comment:** Conservation: Conservation options should consider what might be feasible 20
- 35 years from now, and not based on what is available today, under various adoption rate
- 36 scenarios, including with incentives, and what could be developed in future. (HNP-WW-5)

37

1 **Comment:** I have been doing my best to get in touch with you. But I do believe that some 2 companys have done their best to hide me from you. Right down to N.C. News & Observer, I 3 have written them (N&O) 5 straight times trying to get them to put me in touch with the right 4 people. I have invented a power source that is inexpensive and 95% safe to the consumer & the 5 world. It is a fully self sustaining electrical power/generator, this invention will power anything & everything electrical that we have created thus far. But I believe for the sake of the companys 6 7 losing out on millions of dollars they have made up their minds to try and hide this discovery 8 from you & the rest of the world. So I have been fighting against all odds to get national 9 attention to what I have named I AM COIL. This engine/generator will change the way we suppy 10 power to our homes, offices & business. Because instead of wires running for miles & miles, we 11 will be able to place one small I Am Coil (3 feet wide x 4 feet high x 7 feet long) on the building 12 or home lot of land in which it sits on. And I need not tell you how great a benefit that will be in 13 storms, floods & summer. This is a great invention and it should be put into full production 14 starting now. If you truly (sic) do care about our safety & making the world a great place to live 15 for our kids, then I will see you at this prison no later than 3 days after you have received this 16 letter. Then I will take you through the whole system of the I Am Coil, and explain to you how it 17 works from top to bottom. And when I finish you will know for yourself that it truely works and 18 works good, forget about me being in prison & look at what I have invented, that is the most 19 important subject here. I stay off to myself & I don't let to (sic) many people know what I have 20 created in here, because it is a multi billion dollar invention. And like my Grandfather use to say 21 talk is cheap, action is more, so come & see this invention for yourself. I will be waiting for you 22 to show up. (HNP-XX-1)

Response: The comment is noted. Impacts from reasonable alternatives for the Shearon Harris
 Nuclear Power Plant, Unit 1, will be evaluated in Chapter 8 of the SEIS.

25 A.1.12 Environmental Justice Issues

Comment: We learned that African-Americans, and other minorities, pay a disproportionate share of their income for energy, and these groups to be more acutely affected by air emissions from our transportation and energy sectors. We also learned that our communities tend to live in older housing stock, which isn't energy efficient, and usually has older, less efficient appliances, and heating and cooling systems. With these observations, as a back drop, we have determined that our constituents, and our communities, would be greatly served from measures that would ensure low cost, clean and reliable energy sources. (HNP-P-1)

33 **Response:** In order to perform a review of environmental justice in the vicinity of a nuclear 34 power plant, the NRC staff examines the geographic distribution of minority and low-income 35 populations within 80 kilometers (50 miles) of the site. The NRC staff uses the most recent 36 census data available. The NRC staff also supplements its analysis by field inquiries to such 37 groups as county planning departments, social service agencies, agricultural extension 38 personnel, and private social service agencies. Once the locations of minority and low-income 39 populations are identified, the staff evaluates whether any of the environmental impacts of the

December 2007

- proposed action could affect these populations in a disproportionately high and adverse
 manner.
- 3 The comments relate to environmental justice issues and will be considered in the preparation
- 4 of the SEIS. The NRC conducts an independent analysis of the impacts of license renewal with
- 5 regard to environmental justice; potential impacts which are discussed in Chapter 4 of this SEIS.

6 A.1.13 Global Warming Issues

- 7 Comment: ...its operation is not contributing to the tropospheric loading of green house gases.
 8 (HNP-D-5)
- 9 **Comment:** Third issue, greenhouse gas emissions from the entire fuel cycle, from an additional
- 10 20 years of operation. Progress Energy, in its report said if we decommission the plant in 2026,
- 11 or if we decommission the plant in 2046, oh what is the difference? Well, the difference is,
- 12 among other things, significant quantities of various greenhouse gases are released during the
- 13 entire fuel cycle, uranium fuel cycle, some of which are many times more damaging than carbon
- 14 dioxide, such as those emitted during fuel fabrication. The plant specific environmental impact
- 15 statement should consider all the greenhouse gas emissions, not just carbon dioxide,
- 16 associated with extended operation for 20 years, beyond 2026, such as uranium mining, fuel
- 17 fabrication, fuel transport, repair, replacement, manufacture and transport, to maintain the
- 18 reactor, spent fuel transport, low level radioactive waste transport, low level radioactive waste
- 19 incineration, and so on. (HNP-K-9)
- 20 **Comment:** The Harris plant is essential to meeting the needs of our customers and we meet
- 21 those needs with zero greenhouse gas emissions. With very real concerns about global
- 22 warming it is good for our customers and good for the environment to take steps now to ensure
- that the Harris plant continues to be that clean air energy source well into the future. Renewing
- 24 the plant's license will allow us to do exactly that. A recent Bisconti research national survey
- determined that 85 percent of the public believe that the U.S. should take advantage of all low
- carbon energy opportunities in the future, including nuclear power. (HNP-M-1)
- Comment: In addition, it is my belief that there is less environmental pollution from nuclear
 generation than a coal fired, or natural gas fired electricity generation source. There are no air
 pollutants being emitted. In an age where global warming appears a real issue, certainly nuclear
- 30 power is the correct means of electricity generation for the future. (HNP-BB-2)
- Comment: WHEREAS, nuclear energy produces no greenhouse gas emissions that contribute
 to global climate change; (HNP-KK-3)
- 33 **Comment:** WHEREAS, nuclear energy produces no greenhouse gas emissions that contribute 34 to global climate change; (HNP-LL-3 through OO-3; SS-3 through UU-3)

- 1 **Comment:** WHEREAS, nuclear energy produces no greenhouse gas emissions that can lead to ozone formation or acid rain; (HNP-PP-3; QQ-3)
- 3 **Comment:** WHEREAS, nuclear energy produces no greenhouse gas emissions; (HNP-RR-3)
- 4 **Response:** While climate change is a legitimate concern, the specific impacts of climate change
- 5 within a particular region is still highly speculative, and is, therefore, beyond the scope of a
- 6 NEPA review for reactor license renewal. The comments do not provide new and significant
- 7 *information; therefore, they will not be evaluated further.*

8 A.1.14 Issues Outside the Scope of License Renewal

9 Operational Safety, Security, & Emergency Preparedness

10 **Comment:** Since the initial licensing efforts, for the plant, Wake County and, at the time, CP&L,

11 and subsequently Progress Energy, have had a continuing relationship. And that relationship

- 12 includes financial planning, and work support, in development and maintenance of our
- 13 emergency response plans, and other preparedness activities. And, as a result of that
- 14 continuing collaborative effort, when we've ted our emergency response activities, it has been
- 15 determined that we meet NRC and FEMA standards for emergency response external to the
- 16 plant. In Wake County we actually conduct annual tests of that plan. In alternating years we
- 17 either test the activation of the EOC only, or we activate the EOC and the field activities
- 18 response for exercise purposes. And what I wanted to establish, for the record, was that current
- 19 relationship with Progress Energy, in emergency planning and testing, and managing the
- 20 emergency plan for Shearon Harris. (HNP-A-1)
- 21 **Comment:** I have had a chance to visit the plant and interface with Bob Duncan, and his
- management team. I have seen, first-hand, the security measures in place, and the dedication,
 and the commitment, of the entire Progress Energy team. (HNP-E-1)
- 24 **Comment:** This is a very safe plant, it has proven that it has stood the test of time, and it meets
- a very, very important part of our community and region's needs. (HNP-E-5)
- Comment: Progress Energy has a proven 35 year track record of operating nuclear plants
 safely and securely. (HNP-H-2)
- 28 **Comment:** I'm here today representing 650 employees who work at the Harris plant, many of
- 29 who are in the audience today to show their support. These are highly skilled, extensively
- 30 trained professionals, who are dedicated and committed to their work. Understandably these
- 31 employees, including me, are held to very high expectations. We are responsible for safely
- 32 operating a nuclear reactor, and that is a huge responsibility. We come to work every day with
- 33 our first priority not simply to generate electricity, but to make sure that we are generating
- 34 electricity in a sustainable way, that ensures the health and safety of the public, and the

- 1 environment. It is my responsibility to ensure that safety for our employees, and for our public.
- 2 Safety has, and always will be, a top priority for the Harris plant. (HNP-M-3)
- 3 **Comment:** We do need to be environmentally responsible to concerns about global warming,
- 4 and we need to be safe. One of our plants is about ten miles from the Harris plant. We are very
- 5 pleased with Progress Energy's outstanding safety record, and are very confident in their ability
- 6 to keep our employees safe. (HNP-O-3)
- Comment: I have toured the plant at least four to five times, the total plant, inside, out, the
 whole nine yards. And I, personally, am very pleased and comfortable with their safety
 precautions. I would also encourage any elected officials who might be here, or others, to do the
 same thing that I have done, take a look at the plant, go through the whole thing, you will be
- 11 impressed. (HNP-T-2)
- 12 **Comment:** The Harris plant has been operating for 18 years and, over that time, has
- 13 consistently been ranked, by its peers, as among the top nuclear plants in the country, in terms
- 14 of safety, production, and cost. Progress Energy has a 35 year track record of operating nuclear
- 15 plants safely, and securely. The Harris plant continuously updates equipment, and undergoes
- 16 constant oversight and scrutiny by the Nuclear Regulatory Commission. (HNP-EE-3)
- 17 **Comment:** In the past three years I have had the opportunity to become involved with the local 18 section of the American Nuclear Society. In the numerous society functions and meetings I have 19 attended, I have interacted extensively with personnel from Progress Energy, both from the 20 corporate offices, and the Harris plant. Without exception I have found these professional men 21 and women to be of the highest caliber, possessing a good questioning attitude, and ensuring 22 understanding of the technical concepts presented at section meetings. Their strong 23 commitment to their profession, and to excellence and safety in nuclear plant operations, is 24 evident. (HNP-FF-4)
- Comment: As Ms. Alexander spoke to, I can also attest to being a part of seeing, first-hand the conservative decisionmaking that is used in our nuclear safety programs to ensure the highest degree of safety to employees, the plant, and the public. My husband and I, after having different assignments in other states, moved back to North Carolina, and chose to locate in Apex, North Carolina. I currently volunteer in the emergency department in a local hospital. And when nuclear power is brought up I have the opportunity to talk with residents, and I tell them, and I'm genuine in saying this, if there were a natural disaster, the first place I would want to be
- 32 would be inside the containment building at the Shearon Harris nuclear power plant. (HNP-JJ-2)
- 33 **Comment:** WHEREAS, the Harris Plant has been consistently ranked by its peers among the
- 34 top nuclear plants in the country in terms of safety, production and cost; and WHEREAS,
- 35 Progress Energy has a 35-year track record of operating nuclear plants safely and securely, and
- the plant features multiple backup systems to ensure safety; and WHEREAS, the Harris Plant is
- 37 closely monitored by on-site inspectors from the Nuclear Regulatory Commission; and
- 38 WHEREAS, the 650 professionals who work at the plant and live in the community are
- committed to the safety and security of the site; (HNP-KK-2 through OO-2; RR-2 through UU-2)

- 1 **Comment:** WHEREAS, the Harris Plant has been consistently ranked by its peers as among
- 2 the top nuclear plants in the country in terms of safety, production, and cost; and WHEREAS,
- 3 Progress Energy has a 35-year track record of operating nuclear plants safely and securely;
- 4 (HNP-PP-2; QQ-2)
- 5 **Comment:** WHEREAS, the 650 professionals who work at the plant and live in the community 6 are committed to the safety and security of the site; (HNP-PP-5; QQ-5)
- 7 **Response:** The comments are noted. Operational safety, security, and emergency
- 8 preparedness is outside the scope of this review. An NRC safety review for the license renewal
- 9 period is conducted separately. Although a topic may not be within the scope of review for
- 10 license renewal, the NRC is always concerned with protecting health and safety. Any matter
- 11 potentially affecting safety can be addressed under processes currently available for an existing
- 12 operating license absent a license renewal application.
- 13 Emergency preparedness is an ongoing process at all plants, including HNP. Each nuclear plant
- 14 must have an approved emergency plan, as required by 10 CFR Part 50, that is revised
- 15 periodically and required to be updated. Licensees are required to frequently test the
- 16 effectiveness of the plans by conducting emergency response exercises. Emergency planning is
- 17 part of the current operating license and is outside the scope of the environmental analysis for
- 18 *license renewal. The comments did not provide any new and significant information and do not*
- 19 fall within the scope of license renewal as set forth in 10 CFR Parts 51 and 54; therefore, the
- 20 comments will not be evaluated further.

21 Security

- 22 **Comment:** I have been around for over 80 years. And as far as the Nuclear Regulatory
- 23 Commission, I have been around from the get-go. And I supervised security offices back in the
- 24 '70s. And all the blab, and all the blurb from Progress Energy, I can sum up in one little
- 25 statement from every security officer I supervised in five different atomic energy plants, in the
- 26 northeast. Anything happens here, bud, I'm the first one out the gate. And this is all security
- 27 officers I'm referring to, who I supervised. You have no real security if a major accident occurs.
- And we have just been going along hoping that they spot a fire, like they did back in '93, before
- 29 it becomes a major conflagration. (HNP-C-4)
- 30 **Response:** As part of its oversight process the NRC constantly ensures that licensees meet 31 appropriate security levels.
- 32 The issue of security at nuclear power plants is not unique to facilities that have requested a
- 33 renewal to their license; therefore, security will not be addressed within the scope of this SEIS.
- 34 The comments did not provide new and significant information and do not fall within the scope
- 35 of license renewal as set forth in 10 CFR Parts 51 and 54; therefore, will not be evaluated
- 36 further.

1 Aging Management

- **Comment:** Now, there are several reasons not to extend the license of Shearon Harris nuclear plant. The most important is that Shearon Harris has been stalling, for 15 years, and now asks for another ten years to correct the wiring of firewalls. This is material installed, originally, by the builders of Shearon Harris and approved by you, the NRC. Shearon Harris is spending 500,000 dollars a year on a fire watch system, again, approved by the NRC, hoping to prevent a major fire. (HNP-C-1)
- **Comment:** The next reason not to extend the license is that it was built to last 40 years, only,
 and it is wearing out, much as a car that was built to last 100,000 miles, and has run over
 550,000 miles. There are parts of the plant that cannot be measured for durability, and us life,
 just as an old car engine and drive train can only be estimated. When a piece of equipment is
 designed for 40 years of use, there are hidden weaknesses to consider. It ages. Let's wait ten
- 13 more years before we consider a license renewal. (HNP-C-2)
- 14 **Comment:** In terms of plant aging issues and those affects on the public health and the 15 environment, aging of plant systems is the only area, other than environmental issues, that the 16 NRC is supposed to consider in relicensing a plant or not. But this is the one area that is very 17 impossible to predict so far in advance. During the first 20 to 30 years of U.S. power reactor 18 operation numerous systems and components have turned out to age and deteriorate more 19 rapidly than expected, and to be missed by routine inspections. It seems extremely likely that 20 additional generic aging issues will emerge in the next 5, 10, and 20 years if U.S. power 21 reactors continue to operate. It simply is not credible that either Progress Energy, or the NRC, 22 can predict additional aging effects 40 years into the future. Two dangerous examples of such 23 unforeseen issues that have emerged in recent years are reactor head corrosion, and the 24 pressurized water reactor problem with butt welds. These appear to be -- there are likely to be 25 many more as reactors age. A responsible regulator would not tie its hands so far in advance, 26 but would retain the authority to shut down nuclear reactors that can no longer be operated
- 27 safely. (HNP-K-3)
- 28 **Comment:** WHEREAS, the Harris Plant is continually updating equipment and undergoes 29 constant oversight and scrutiny by the Nuclear Regulatory Commission; (HNP-PP-4; QQ-4)
- 30 **Response:** The comment is noted. The NRC's environmental review is confined to
- 31 environmental matters relevant to the extended period of operation requested by the applicant.
- 32 Safety matters related to aging are outside the scope of this environmental review. An NRC
- 33 safety review for the license renewal period is conducted separately. The comments provide no
- 34 new information and will not be evaluated further in the context of the environmental review.
- 35 However, the comments were forwarded to the project manager for the license renewal safety 36 review for consideration.

1 Need for Power

- 2 **Comment:** Shearon Harris is contributing to the provision of the base load of electricity that we,
- the consumers, are demanding. It is contributing to our national goal of energy independence
 (HNP-D-4)
- **Comment:** I have lived in Fuquay for over 30 years, and continue to count on Progress Energy to provide the electricity needed for our community, and the region, and recognize that the Shearon Harris plant has been a part of providing infrastructure, and meeting the tremendous growth that has taken place in our area. I'm satisfied, in fact, that we could not have had this type of growth if we hadn't had the type of energy needed for this region. And the Harris plant has met those demands. (HNP-E-3)
- 11 Comment: The agency [North Carolina Eastern Municipal Power Agency], the power agency, 12 owns 16.17 percent of the Harris nuclear plant. The Harris nuclear plant provides safe and 13 reliable power to more than 250,000 power agency customers. The Harris plant is important to 14 Progress Energy to ensure reliable power to both and all of its customers. The plant does not 15 depend on imported fuel and is environmentally responsive to concerns of global warming.
- 16 (HNP-F-1)
- 17 **Comment:** And, lastly, the agency [North Carolina Eastern Municipal Power Agency] owns 18 16.17 percent of the Shearon Harris nuclear generating plant, located in southwest Wake 19 County, in North Carolina. And that is the subject of this operating license renewal hearing 20 today. The rated capacity of this plant is 900 megawatts. The agency's share of the Shearon 21 Harris plant's output is 146 megawatts. This represents about 10 percent of the capacity that is 22 owned by the agency's generating capacity, and 12 percent of the energy requirements. The 23 Harris plant has provided safe, secure, economical power to the agency, its members, and 24 customers, for almost 20 years. Should the NRC not grant an operating license renewal for the 25 Harris plant, beginning in 2027, the agency, including the town of Clayton, would have to 26 purchase power from other sources to meet the requirements of its customers. (HNP-G-1)
- Comment: The Harris plant supplies power to more than 550,000 businesses and residences,
 or about 12 percent of the total electricity generated by PE Carolinas. Continued operation of
- the Harris plant will result in no greenhouse gas emissions, and reduce dependence upon unstable foreign energy supplies. (HNP H 3)
- 30 unstable foreign energy supplies. (HNP-H-3)
- 31 **Comment:** Over the past 12 months our area has received many high rankings and accolades; 32 number one place for business, and careers, by Forbes, number eight fastest growing metro in 33 the nation by the U.S. Census Bureau; number one best U.S. city for job, Forbes; top 50 hottest 34 cities for expanding and relocating companies; top ten tech town; Wake County number one 35 school district, and the Wake County's schools gold rating from Expansion Management magazine. What those ratings suggest is that dynamic growth that has taken place in this 36 37 market is likely to continue. And that kind of growth requires energy to meet new demand. The Shearon Harris plant currently supplies more than a half million residences and businesses, and 38 39 provides 12 percent of the total energy generated by Progress Energy of the Carolinas. And the

December 2007

- 1 plant generates more than 7.9 million megawatt hours of electricity, and approximately ten
- 2 million dollars in taxes to Wake County, annually. (HNP-J-1)
- 3 **Comment:** I'm also a customer of Progress Energy. I count on them to provide me, and the
- 4 members I represent, with reliable power. The Harris plant is an important part of Progress

5 Energy's plan to ensure reliable power at the least expensive cost to me, and other customers.

- 6 (HNP-L-2)
- 7 **Comment:** I'm also currently the finance chair of the Board of Directors of Wake Med Health
- 8 and hospitals. The hospital system cannot operate without safe dependable power. Progress
- 9 Energy has an unwavering commitment to all of Wake Med's hospitals and patients, that Wake
- 10 County citizens depend on, every minute of every day. (HNP-O-6)
- 11 **Comment:** I have the opportunity to serve 16 counties in central and northern North Carolina for
- 12 Progress Energy. And I also have this opportunity to ensure that our commercial, our industrial,
- 13 and our residential customers receive the power to their homes, and their businesses. We must
- 14 make sure that reliable, 24/7 flow of power, is there to meet their needs each and every day.
- And, especially, for those hospitals, the fire and police departments, and for our industrial
- 16 customers, often who can't even tolerate a flick within their power flow. So continuous power is
- 17 needed. The Harris plant is an important, no it is essential, it is an essential part to a balanced
- 18 solution, to meeting all of our customers needs. So we are applying to renew the Harris plant's 19 operating license because we have responsibility to serve our customers, to ensure they have
- 20 power today, and for tomorrow. (HNP-S-1)
- Comment: And, in summary, due to the rapid growth in our area, in particular Holly Springs, we
 are moving in 2.7 families every day. We need Shearon Harris and we need the electricity.
 (HNP-T-3)
- **Comment:** As the fourth fastest growing state in America, and the tenth largest state in the country, business needs reliable, affordable, and clean energy, to compete, to create jobs, and drive the continued economic growth of our state. There are many reasons that make our state the envy of most in the country. Maintaining and improving our competitive position, as a state, is the primary mission of the North Carolina Chamber. And the competition to grow jobs, and expand, costs matter. Energy drives North Carolina business, it drives our economy, and
- 30 creates opportunities for all of us. (HNP-X-2)
- 31 Comment: We have experienced quality sustainable growth that is the envy of many other 32 communities. The local investment by companies, that are moving here, and the jobs that they 33 are creating for our growing population, have done much to enhance the quality of life that all of 34 us appreciate and enjoy. Key to that past growth, and to its sustainability, as we move forward, 35 has been, and will continue to be, an adequate supply of quality power. The ability to meet our 36 electrical demands is critical. If we cannot say, with certainty, that an adequate supply of 37 electrical power is available, we will no longer be able to attract these investments, and new 38 jobs to our area. (HNP-AA-1)

- 1 **Comment:** Without reading the entire resolution we support the license extension based on
- 2 renewing the Harris plant's license will ensure Progress Energy can continue to meet the
- 3 growing Triangle area's need for electricity in a safe, efficient, and affordable manner. The
- 4 Harris plant provides electricity to more than 55,000 residents, and businesses, in the Triangle.
- 5 (HNP-EE-2)
- 6 **Comment:** WHEREAS, renewing the Harris Plant's operating license will help ensure that
- 7 Progress Energy can continue to provide the electricity needed for the growing Triangle region;
- 8 and WHEREAS, the Harris Plant supplies power to more than 550,000 residencies and
- 9 businesses, and provides 12 percent of the total electricity generated by PE Carolinas; and
- 10 WHEREAS, in 2005, the Harris Plant generated more than 7.9 million megawatt-hours of
- electricity, the largest volume in its 18 years of operation; (HNP-KK-1 through OO-1; RR-1
- 12 through UU-1)
- Comment: WHEREAS, nuclear power helps the United States reduce dependence on unstable
 foreign energy supplies; (HNP-KK-4 through OO-4; RR-4 through UU-4)
- 15 **Comment:** WHEREAS, renewing the Harris Plant's operating license will ensure that Progress
- 16 Energy can continue to provide the electricity needed for the growing Triangle region; and
- 17 WHEREAS, the Harris Plant supplies power to more than 550,000 residences and businesses,
- 18 and provides 12 percent of the total electricity generated by PE Carolinas; and WHEREAS, In
- 19 2005, the Harris Plant generated more than 7.9 million megawatt-hours of electricity, the largest
- 20 volume in its 18 years of operation; (HNP-PP-1; QQ-1)
- Comment: Renewing the Harris Plant's operating license will ensure that Progress Energy can continue to provide the electricity needed to fuel the growing Triangle region far into the future. As an organization that is committed to improving the quality of life of residents in the Triangle, the Urban League recognizes that renewing the license at the Harris Plant is also a key part of Progress Energy's balanced solution to meeting the growing energy needs of our region.
- 26 (HNP-VV-2)
- 27 **Response:** The need for power is considered to be outside the scope of license renewal
- 28 (10 CFR 51.95 (c)(2)). The purpose and need for the proposed action (renewal of an operating
- 29 license) is to provide an option that allows for power generation capability beyond the term of a
- 30 current nuclear power plant operating license to meet future system generating needs, as such
- 31 needs may be determined by State, utility, and where authorized, Federal (other than NRC)
- 32 decision makers. The comments are outside the scope of the license renewal review; therefore,
- 33 will not be evaluated further.

34 Cost of Power

- 35 **Comment:** We also have an obligation to produce power in a cost effective way. The Harris
- 36 plant helps Progress Energy do that. We consistently rank high in the industry in this category.
- 37 And in 2002 and 2005 the Harris plant was the lowest cost energy provided, in dollars per
- 38 megawatt generated, of any nuclear plant in the country. (HNP-M-4)

December 2007

- 1 **Comment:** Nuclear power helps Progress Energy protects customers from price volatility,
- 2 ensures a reliable supply of energy. We do not need to depend on imported fuels. (HNP-O-2)
- 3 **Comment:** With the current volatility in the fossil fuels market, we believe that the stable cost of
- 4 nuclear power has had a positive effect on our local rates with respect to fuel adjustment. Our
- 5 members and constituents want continued access to low cost energy, as we see it as necessary
- 6 to having a growing economy, and the quality of life which we have grown accustomed to.
- 7 (HNP-P-2)
- 8 **Comment:** The nuclear power generated at Harris is the lowest cost option, and it produces no 9 greenhouse gases that contribute to global climate change. (HNP-S-2)
- 10 **Comment:** My company is being asked to compete in a large international market and
- 11 environment. The game has changed rapidly in the last few years. The cost of electricity is one
- 12 of the few areas we have an advantage over foreign competition. Electricity is cheaper, and
- 13 more dependable, in the United States than in overseas locations. We certainly want to retain
- 14 that cost advantage. Our plants are in rural North Carolina, all manufacturing jobs are
- 15 meaningful in those areas. For an electrical utility nuclear power is the lowest cost source of
- 16 generating electricity on a large scale. I wish Progress Energy had more nuclear generated
- 17 electricity. Without the cost of nuclear generated electricity averaged into the overall cost of all
- 18 electricity generated by Progress Energy, the cost would force some industrial manufacturing
- 19 companies to shut their doors, or relocate to areas with competitive electricity costs.
- 20 (HNP-BB-1)
- 21 **Response:** The comments are noted. The economic costs and benefits of renewing an
- 22 operating license are specifically directed to be outside the scope of license renewal in
- 23 10 CFR 51.95(c)(2). The comments provide no new and significant information and, therefore,
- 24 *will not be evaluated further.*

Appendix B

Contributors to the Supplement

Appendix B: Contributors to the Supplement

The overall responsibility for the preparation of this supplement was assigned to the Office of
 Nuclear Reactor Regulation, U.S. Nuclear Regulatory Commission (NRC). The supplement
 was prepared by members of the Office of Nuclear Reactor Regulation with assistance from

6 other NRC organizations and Lawrence Livermore National Laboratory.

Affiliation	Function or Expertise
NUCLEAR REGUL	
Nuclear Reactor Regulation	Branch Chief
Nuclear Reactor Regulation	Project Manager
Nuclear Reactor Regulation	Socioeconomics, Environmental Justice, Land Use
Nuclear Reactor Regulation	Hydrology, Water Use and Quality
Nuclear Reactor Regulation	Radiation Protection
Nuclear Reactor Regulation	Cultural Resources
Nuclear Reactor Regulation	Meteorology, Air Quality
Nuclear Reactor Regulation	Backup Project Manager, Nonradiological Waste
Nuclear Reactor Regulation	Alternatives
Nuclear Reactor Regulation	Aquatic and Terrestrial Ecology
Nuclear Reactor Regulation	Aquatic Ecology, Threatened and Endangered Species
Nuclear Reactor Regulation	Terrestrial Ecology, Threatened and Endangered Species
Nuclear Reactor Regulation	Terrestrial Ecology
Nuclear Reactor Regulation	Severe Accident Mitigation Alternatives
	Nuclear Reactor Regulation Nuclear Reactor Regulation

LAWRENCE LIVERMORE NATIONAL LABORATORY^(a)

Crystal Quinly	Environmental Evaluations	Team Leader
Paul Webb	Environmental Evaluations	Health Physics
Paul McGuff	Environmental Evaluations	Cultural Resources
David Armstrong	Environmental Evaluations	Meteorology, Air Quality
Nancy Woods	Environmental Evaluations	Lead Editor

1

2

Appendix B

Name	Affiliation Function or Expertise	
	INFORMATION SYS	TEMS LABORATORY
Bruce Mrowca		Severe Accident Mitigation Alternatives
Joshua Reinert		Severe Accident Mitigation Alternatives

(a) Lawrence Livermore National Laboratory is operated for the U.S. Department of Energy by Lawrence Livermore National Security, LLC.

Chronology of NRC Staff Environmental Review Correspondence Related to Carolina Power & Light Company Application for the License Renewal of Shearon Harris Nuclear Power Plant, Unit 1

Appendix C: Chronology of NRC Staff Environmental Review Correspondence

3 Related to Carolina Power & Light Company Application for the

4 License Renewal of Shearon Harris Nuclear Power Plant, Unit 1

5 This appendix contains a chronological listing of correspondence between the U.S. Nuclear 6 Regulatory Commission (NRC) and Carolina Power & Light Company, doing business as 7 Progress Energy Carolinas, Inc. (CP&L) and other correspondence related to the NRC staff's 8 environmental review, under Title 10 of the Code of Federal Regulations, Part 51 (10 CFR 9 Part 51), of the CP&L application for renewal of the Shearon Harris Nuclear Power Plant, Unit 1 10 (HNP) operating license. All documents, with the exception of those containing proprietary 11 information, are publicly available at the NRC Public Document Room (PDR), located at One 12 White Flint North, 11555 Rockville Pike, Rockville, Maryland, 20852, or from the NRC's 13 Agencywide Documents Access and Management System (ADAMS). The ADAMS Public 14 Electronic Reading Room is accessible at http://adamswebsearch.nrc.gov/dologin.htm. The 15 ADAMS accession numbers for each document are included below. Persons who do not have 16 access to ADAMS, or who encounter problems in accessing the documents located in ADAMS, 17 should contact the NRC's PDR reference staff by telephone at 1-800-397-4209 or

- 18 301-415-4737, or by e-mail at <u>pdr@nrc.gov</u>.
- 19

20 21	November 14, 2006	Letter from C. Gannon, CP&L, submitting the application for renewal of the operating license for the HNP. (Accession No. ML063350267)
22 23 24	November 14, 2006	Shearon Harris Nuclear Power Plant, Unit 1 — License Renewal Application, Applicant's Environmental Report. (Accession No. ML063350276)
25 26 27	December 8, 2006	NRC press release announcing the availability of the license renewal application for Shearon Harris Nuclear Power Plant. (Accession No. ML063420172)
28 29 30	December 5, 2006	Letter to C. Gannon, CP&L, Receipt and Availability of the License Renewal Application for Shearon Harris Nuclear Power Plant. (Accession No. ML063210237)

1 2 3 4	December 11, 2006	<i>Federal Register</i> Notice of Receipt and Availability of Application for Renewal of Shearon Harris Nuclear Power Plant Facility Operating License No. NPF-63 for an Additional 20-Year Period (71 FR 71586). (Accession No. ML071770522)
5 6 7 8	January 8, 2007	Determination of Acceptability and Sufficiency for Docketing the Application from Carolina Power and Light Company, for the renewal of the operating license for the Shearon Harris Nuclear Power Plant, Unit 1. (Accession No. ML063520336)
9 10 11 12	January 12, 2007	<i>Federal Register</i> Notice of Acceptance for Docketing of the Application for Facility Operating License No. NPF-63 for an Additional 20-Year Period; Carolina Power and Light Company, Shearon Harris Nuclear Power Plant, Unit 1 (72 FR 1562). (Accession No. ML071730450)
13 14 15 16	March 1, 2007	Letter to S. Cropps, Eva H. Perry Library, regarding the maintenance of reference material at the Eva H. Perry Library, related to the Shearon Harris Nuclear Power Plant license renewal application. (Accession No. ML063600236)
17 18	March 7, 2007	Letter from D. Corlett (CP&L) to U.S. NRC staff, regarding notification of NPDES permit renewal for HNP. (Accession No. ML070740432)
19 20 21 22 23	March 14, 2007	Proposed review schedule, intent to prepare an environmental impact statement and opportunity for a hearing regarding the application from Carolina Power & Light Company, for Renewal of the operating license for the Shearon Harris Nuclear Power Plant. (Accession No. ML070230076)
24 25 26 27 28 29	March 20, 2007	<i>Federal Register</i> Notice of Opportunity for Hearing, and Notice of Intent to Prepare an Environmental Impact Statement and Conduct the Scoping Process for Facility Operating License No. NPF-63 for an Additional 20-Year Period; Carolina Power & Light Company, Shearon Harris Nuclear Power Plant, Unit 1 (72 FR 13139). (Accession No. ML070790140)
30 31 32	March 20, 2007	Letter to D. L. Kilma, Advisory Council on Historic Preservation Concerning the Shearon Harris Nuclear Power Plant License Renewal Application Review. (Accession No. ML070220273)

1 2 3 4	March 20, 2007	Letter to J. Crow, North Carolina State Historic Preservation Officer, Request for Comments Concerning the Shearon Harris Nuclear Power Plant License Renewal Application Review. (Accession No. ML063600188)
5 6 7	March 20, 2007	Letter to T. Lewis, Meherrin Indian Tribe, Request for Comments Concerning the Shearon Harris Nuclear Power Plant License Renewal Application Review. (Accession No. ML070220278)
8 9 10	March 20, 2007	Letter to R. Richardson, Haliwa Saponi Tribe, Request for Comments Concerning the Shearon Harris Nuclear Power Plant License Renewal Application Review. (Accession No. ML070230098)
11 12 13	March 20, 2007	Letter to M. Hicks, Eastern Band of Cherokee, Request for Comments Concerning the Shearon Harris Nuclear Power Plant License Renewal Application Review. (Accession No. ML070230127)
14 15 16	March 20, 2007	Letter to J. Goins, Lumbee Tribe of North Carolina, Request for Comments Concerning the Shearon Harris Nuclear Power Plant License Renewal Application Review. (Accession No. ML070230142)
17 18 19	March 20, 2007	Letter to G. Faircloth, Coharie Tribe, Request for Comments Concerning the Shearon Harris Nuclear Power Plant License Renewal Application Review. (Accession No. ML070230167)
20 21 22	March 21, 2007	NRC press release announcing the Hearing Opportunity and Intent to Develop Environmental Report on Harris Nuclear Plant License Renewal. (Accession No. ML070800277)
23 24 25 26	March 27, 2007	Letter to S. Hamilton, U.S. Fish and Wildlife Service Southeast Regional Office, Request for List of Protected Species Within the Area Under Evaluation for the Shearon Harris Nuclear Power Plant License Renewal Application Review. (Accession No. ML070220281)
27 28 29 30	March 27, 2007	Letter to L. Pearsall, North Carolina Natural Heritage Program, Request for List of State Protected Species Within the Area Under Evaluation for the Shearon Harris Nuclear Power Plant License Renewal Application Review. (Accession No. ML070220337)

1 2 3	March 27, 2007	Letter to R. Duncan, CP&L, Request for Additional Information Regarding Severe Accident Mitigation Alternatives for Shearon Harris Nuclear Power Plant. (Accession No. ML070740160)
4 5 6 7	March 28, 2007	Letter to R. Duncan, CP&L, Notice of Intent to Prepare an Environmental Impact Statement and Conduct Scoping Process for License Renewal for the Shearon Harris Nuclear Power Plant. (Accession No. ML063600250)
8 9 10 11	April 11, 2007	NRC press release announcing public meetings to discuss the license renewal review process for and to solicit public comments on the scope of the environmental review for Shearon Harris (Accession No. ML071010055)
12 13 14 15	April 12, 2007	Summary of telephone conference call held on March 27, 2007, between NRC and CP&L, concerning draft request for additional information pertaining to Shearon Harris Nuclear Power Plant. (Accession No. ML070930289)
16 17	April 15, 2007	Letter from R. Williams, concerning the Shearon Harris Nuclear Power Plant license renewal application. (Accession No. ML071210160)
18 19	April 18, 2007	Letter from L. Cullington, Comments on Shearon Harris License Renewal Environmental Scoping. (Accession No. ML071150313)
20 21 22	April 18, 2007	Letter from B. Duncan, Comment concerning the Shearon Harris Nuclear Power Plant license renewal application. (Accession No. ML071210163)
23 24	April 18, 2007	Meeting Transcript for Shearon Harris, Unit 1, License Renewal Public Meeting Afternoon Session (Accession Nos. ML071300371)
25 26	April 18, 2007	Meeting Transcript for Shearon Harris, Unit 1, License Renewal Public Meeting Evening Session (Accession Nos. ML071300377)
27 28 29 30	April 26, 2007	Letter from H. LeGrand, North Carolina State Natural Heritage Program, Renewal of Operating License for the Shearon Harris Nuclear Power Plant, Wake and Chatham Counties. (Accession Nos. ML071280403)

1 2 3 4	April 27, 2007	Letter to K. O'Daly, West Regional Library, regarding the maintenance of reference material at the West Regional Library, related to the review of the Shearon Harris Nuclear Power Plant license renewal application. (Accession No. ML071140313)
5 6 7 8	May 2, 2007	Letter from C.D. Vaughn, Advisory Council on Historic Preservation, Notification pursuant to 36 CFR 800.8(c), Proposed Shearon Harris Nuclear Power Plant License Renewal Wake County, North Carolina. (Accession Nos. ML071300272)
9 10 11	May 10, 2007	Letter from T. Natale, CP&L, Response to Request for Additional Information Regarding Severe Accident Mitigation Alternatives for Shearon Harris Nuclear Power Plant. (Accession Nos. ML071410135)
12 13 14	May 14, 2007	Summary of Public Meetings Related to the Review of the Shearon Harris Nuclear Power Plant License Renewal Application. (Accession No. ML071200434)
15 16 17	May 21, 2007	Letter to R. Duncan, CP&L, Environmental Site Audit Regarding Shearon Harris Nuclear Power Plant License Renewal Application. (Accession No. ML071360138)
18 19 20 21	June 25, 2007	Summary of Telephone Conference Call 6-13-2007, Between NRC and CP&L, Concerning SAMA Analysis of the Shearon Harris Nuclear Power Plant License Renewal Application. (Accession No. ML071690054)
22 23 24	July 06, 2007	Summary of Site Audit Related to the Review of the License Renewal Application for Shearon Harris Nuclear Power Plant, Unit 1. (Accession No. ML071700428)
25 26 27 28	July 12, 2007	Letter to R. Duncan, CP&L, Request for Additional Information Regarding the Environmental Review for Shearon Harris Nuclear Power Plant License Renewal Application. (Accession No. ML071660322)
29 30 31 32	August 08, 2007	Letter from C. Burton, CP&L, Response to Request for Additional Information Regarding the Environmental Review for Shearon Harris Nuclear Power Plant License Renewal Application. (Accession No. ML072290474)

1 2 3 4	August 09, 2007	Letter to R. Duncan, CP&L, Environmental Scoping Summary Report Associated with the Staff's Review of the Shearon Harris Nuclear Power Plant License Renewal Application. (Accession No. ML071980184 and ML071980195)
5 6 7	August 27, 2007	Letter from T. Natale, CP&L, Documentation of Changes to Severe Accident Mitigation Analysis for Shearon Harris Nuclear Power Plant License Renewal Application. (Accession No. ML072490033)
8 9 10 11	October 05, 2007	Letter from C. Burton, CP&L, Discussion of the Impact of Errors in the SECPOP2000 Computer Code on the Severe Accident Mitigation Alternatives Analysis for Shearon Harris Nuclear Power Plant License Renewal. (Accession No. ML072840455)
12 13 14 15	October 31, 2007	Docketing of Email Communication Between USNRC and Progress Energy Staff, Related to the Environmental Review of the Shearon Harris Nuclear Power Plant License Renewal Application. (Accession No. ML072960078)
16		
17		
18		

Appendix D

Organizations Contacted

Appendix D: Organizations Contacted

- 2 During the course of the U.S. Nuclear Regulatory Commission staff's independent review of
- environmental impacts from operations during the renewal term, the following Federal, State
 and local agencies, and Native American Tribal agencies were contacted:
- 5 Advisory Council on Historic Preservation, Washington, DC
- 6 Coharie Tribe, Clinton, NC

1

- 7 Eastern Band of Cherokee, Cherokee, NC
- 8 Haliwa Saponi Tribe, Hollister, NC
- 9 Lumbee Tribe of North Carolina, Red Spring, NC
- 10 Meherrin Indian Tribe, Ahoskie, NC
- 11 North Carolina Department of Environment and Natural Resources, Raleigh, NC
- 12 North Carolina Natural Heritage Program, Raleigh NC
- 13 North Carolina State Historic Preservation Office, Raleigh, NC
- 14 North Carolina Wildlife Resources Commission, Raleigh NC
- 15 Town of Apex, NC
- 16 Town of Fuquay Varina, NC
- 17 Town of Holly Springs, NC
- 18 US Fish and Wildlife Service, Southeast Regional Office, Atlanta, GA

Appendix E

Carolina Power & Light Company, Compliance Status and Consultation Correspondence

Appendix E: Carolina Power & Light Company, Compliance Status and Consultation Correspondence

Consultation correspondence related to the evaluation of the application for renewal of the operating license for the Shearon Harris Nuclear Power Plant, Unit 1 (HNP) is identified in Table E-1. Copies of the consultation correspondence are included at the end of this appendix.

The licenses, permits, and other approvals obtained from Federal, State, regional, and local authorities for HNP, are listed in Table E-2.

Source	Recipient	Date of Letter
U.S. Nuclear Regulatory Commission (R. Franovich)	Advisory Council on Historic Preservation (D.L. Kilma)	March 20, 2007
U.S. Nuclear Regulatory Commission (R. Franovich)	North Carolina State Historic Preservation Office (J. Crow)	March 20, 2007
U.S. Nuclear Regulatory Commission (R. Franovich)	Meherrin Indian Tribe (T. Lewis)	March 20, 2007 ^(a)
U.S. Nuclear Regulatory Commission (R. Franovich)	Haliwa Saponi Tribe (R. Richardson)	March 20, 2007 ^(a)
U.S. Nuclear Regulatory Commission (R. Franovich)	Eastern Band of Cherokee (M. Hicks)	March 20, 2007 ^(a)
U.S. Nuclear Regulatory Commission (R. Franovich)	Lumbee Tribe of North Carolina (J. Goins)	March 20, 2007 ^(a)
U.S. Nuclear Regulatory Commission (R. Franovich)	Coharie Tribe (G. Faircloth)	March 20, 2007 ^(a)
U.S. Nuclear Regulatory Commission (R. Franovich)	U.S. Fish and Wildlife Service Southeast Regional Office (S. Hamilton)	March 27, 2007
U.S. Nuclear Regulatory Commission (R. Franovich)	North Carolina Natural Heritage Program (L. Pearsall)	March 27, 2007
North Carolina Natural Heritage Program (H. LeGrand)	U.S. Nuclear Regulatory Commission (R. Franovich)	April 26, 2007
Advisory Council on Historic Preservation (C.D. Vaughn)	U.S. Nuclear Regulatory Commission (R. Franovich)	May 2, 2007

Table E-1. Consultation Correspondence

(a) Similar letters were sent to listed Indian Nations.

	Other Ap		provals for the Shearon Harris Nuclear Power Plant (HNP)	ver Plant (HNP)	
Agency	Authority	Requirement	Number	Expiration Date	Authorized Activity
U.S. Nuclear Regulatory Commission	Atomic Energy Act, 10 CFR 50	License to operate	NPF-63	October 24, 2026	Authorization to operate HNP.
U.S. Department of Transportation	49 CFR 5108	Hazardous Materials Shipment Certificate of Registration	060707 551 070P	June 30, 2008	Authorization to ship hazardous materials.
U.S. Fish and Wildlife Service	16 USC 703-712	Federal Fish and Wildlife Permit, Depredation	MB789112-0	March 31, 2008	Removal and recollection of migratory bird nests.
NC Department of Environment and Natural Resources	NC General Statute 143-215.1	National pollutant Discharge Elimination System Permit	NC0039586	July 31, 2011	Permit to discharge wastewaters to waters of the State.
NC Department of Environment and Natural Resources	NC General Statute Article 21B Chapter 143	Air Permit	08455R04	February 29, 2012	Air emissions for boilers and emergency generators source operations.
NC Department of Environment and Natural Resources	NC General Statute Title 15A Subchapter 2N, Section 0300	Underground Storage Tank Operating Permit	0-006715	December 31, 2007	Authorization to operate underground storage tank.
NC Wildlife Resources Commission	NC General Statute 113-274(c)(1)(a) Title 15A Subchapter 10B.0106	Special Migratory Bird Permit		December 31, 2007	Removal and relocation of migratory bird nests.

Table E-2. Federal, State, Local, and Regional Licenses, Permits, and

Appendix E

Draft NUREG-1437, Supplement 33

December 2007

Е-2

	ctive of South	
Activity	on of radioa the State o	
Authorized Activity	Transportation of radioactive materials into the State of South Carolina.	
Expiration Date	December 31, 2007	
	×	
Number	0324-32-07-X	
-	tive	
Requirement	South Carolina Radioactive Waste Transport Permit	Tennessee Radioactive Waste License for Deliverv
Requir	South (Waste	Tennes Waste
ity	South Carolina Radioactive Waste Transportation and Disposal Act (Act No. 429)	ssee ment of
Authority	South Carolir Radioactive V Transportatio Disposal Act (Act No. 429)	Tennessee Department of Environment and
Agency	South Carolina Department of Health and Environmental Control	Tennessee Department of

March 20, 2007

Mr. Don L. Klima, Director Advisory Council on Historic Preservation Office of Federal Agency Programs 1100 Pennsylvania Ave., NW, Suite 803 Washington, DC 20004

SUBJECT: SHEARON HARRIS NUCLEAR POWER PLANT LICENSE RENEWAL APPLICATION REVIEW

Dear Mr. Klima:

The U.S. Nuclear Regulatory Commission (NRC) staff is reviewing an application to renew the operating license for Shearon Harris Nuclear Power Plant (HNP), which is located in the southwest corner of Wake County, North Carolina. The city of Raleigh, North Carolina is approximately 16 miles northeast of the plant. HNP is operated by Carolina Power & Light Company (CP&L) doing business as Progress Energy Carolinas Inc. The application for renewal was submitted by CP&L in a letter dated November 14, 2006, pursuant to Title 10 of the Code of Federal Regulations, Part 54 (10 CFR Part 54).

The NRC has established that, as part of the staff's review of any nuclear power plant license renewal action, a site-specific Supplemental Environmental Impact Statement (SEIS) to its "Generic Environmental Impact Statement for License Renewal of Nuclear Plants" (GEIS), NUREG-1437, will be prepared under the provisions of 10 CFR Part 51, the NRC regulation that implements the National Environmental Policy Act of 1969 (NEPA). In accordance with 36 CFR 800.8(c), the SEIS will include analyses of potential impacts to historic and cultural resources.

On April 18, 2007, the NRC will conduct two public NEPA scoping meetings at the New Horizons Fellowship, 820 East Williams St., Apex, North Carolina 27502. You and your staff are invited to attend. The staff expects to publish the draft SEIS in December 2007. D. Klima

-2-

If you have any questions or require additional information, please contact the Environmental Project Manager, Mr. Samuel Hernandez, by phone at 301-415-4049 or by email at shq@nrc.gov.

Sincerely,

/RA/

Rani Franovich, Branch Chief Environmental Branch B Division of License Renewal Office of Nuclear Reactor Regulation

Docket No. 50-400

cc: See next page

March 20, 2007

Dr. Jeffrey J. Crow, SHPO State Historic Preservation Officer Division of Archives & History 4610 Mail Service Center Raleigh, NC 27699-4610

SUBJECT: SHEARON HARRIS NUCLEAR POWER PLANT LICENSE RENEWAL APPLICATION REVIEW (SHPO NO. ER 05-2747)

Dear Dr. Crow:

The U.S. Nuclear Regulatory Commission (NRC) staff is reviewing an application to renew the operating license for Shearon Harris Nuclear Power Plant (HNP), which is located in the southwest corner of Wake County, North Carolina. The city of Raleigh, North Carolina is approximately 16 miles northeast of the plant, and the city of Sanford, North Carolina is approximately 15 miles southwest of the plant. HNP is operated by Carolina Power & Light, (CP&L) Company doing business as Progress Energy Carolinas Inc. The application for renewal was submitted by CP&L in a letter dated November 14, 2006, pursuant to Title 10 of the Code of Federal Regulations, Part 54 (10 CFR Part 54).

The NRC has established that, as part of the staff's review of any nuclear power plant license renewal action, a site-specific Supplemental Environmental Impact Statement (SEIS) to its "Generic Environmental Impact Statement for License Renewal of Nuclear Plants," NUREG-1437, will be prepared under the provisions of 10 CFR Part 51, the NRC regulation that implements the National Environmental Policy Act of 1969 (NEPA). In accordance with 36 CFR 800.8(c), the SEIS will include analyses of potential impacts to historic and cultural resources.

In the context of the National Historic Preservation Act of 1966, as amended, the NRC staff has determined that the area of potential effect (APE) for a license renewal action is the area at the power plant site and its immediate environs that may be impacted by post-license renewal land-disturbing operations or projected refurbishment activities associated with the proposed action. The APE may extend beyond the immediate environs in those instances where post-license renewal land-disturbing operations or projected refurbishment activities specifically related to license renewal may potentially have an effect on known or proposed historic sites. This determination is made irrespective of ownership or control of the lands of interest.

On April 18, 2007, the NRC will conduct two public NEPA scoping meetings at the New Horizons Fellowship, 820 East Williams St., Apex, North Carolina 27502. You and your staff are invited to attend. Your office will receive a copy of the draft SEIS along with a request for comments. The staff expects to publish the draft SEIS in December 2007.

J. Crow

If you have any questions or require additional information, please contact Mr. Samuel Hernandez, Environmental Project Manager, by phone at 301-415-4049 or by email at <u>shq@nrc.gov</u>.

Sincerely,

/RA Jennifer Davis for/

Rani Franovich, Branch Chief Environmental Branch B Division of License Renewal Office of Nuclear Reactor Regulation

Docket No. 50-400

cc: See next page

The Honorable Thomas Lewis, Acting Chief Meherrin Indian Tribe 907-B US 13 South Ahoskie, NC 27910

SUBJECT: REQUEST FOR COMMENTS CONCERNING SHEARON HARRIS NUCLEAR POWER PLANT LICENSE RENEWAL APPLICATION REVIEW

Dear Chief Lewis:

The U.S. Nuclear Regulatory Commission (NRC) is seeking input for its environmental review of an application from Carolina Power & Light Company (CP&L) doing business as Progress Energy Carolinas Inc., for the renewal of the operating license for the Shearon Harris Nuclear Power Plant (HNP), located in the southwest corner of Wake County, North Carolina. The city of Raleigh, North Carolina is approximately 16 miles northeast of the plant. HNP is in close proximity to lands that may be of interest to the Meherrin Indian Tribe. As described below, the NRC's process includes an opportunity for public and inter-governmental participation in the environmental review. We want to ensure that you are aware of our efforts and, pursuant to Title 10 of the *Code of Federal Regulations*, Part 51.28(b) (10 CFR 51.28(b)), the NRC invites the Meherrin Indian Tribe to provide input to the scoping process relating to the NRC's environmental review of the application. In addition, as outlined in 36 CFR 800.8(c), the NRC plans to coordinate compliance with Section 106 of the National Historic Preservation Act of 1966, through the requirements of the National Environmental Policy Act of 1969.

Under NRC regulations, the original operating license for a nuclear power plant is issued for up to 40 years. The license may be renewed for up to an additional 20 years if NRC requirements are met. The current operating license for HNP will expire on October 24, 2026. CP&L submitted its application for renewal of the HNP operating license in a letter dated November 14, 2006.

The NRC is gathering information for a HNP site-specific supplement to its "Generic Environmental Impact Statement for License Renewal of Nuclear Plants" (GEIS), NUREG-1437. The GEIS is a programmatic environmental impact statement; it documents the NRC's staff's assessment of environmental impacts that would be associated with license renewal at any nuclear power plant site. The supplement to the GEIS will contain the results of the review of the environmental impacts on the area surrounding the HNP site that are related to terrestrial ecology, aquatic ecology, hydrology, cultural resources, and socioeconomic issues (among others) and will contain a recommendation regarding the environmental acceptability of the license renewal action. Provided for your information is the HNP Site Layout and Transmission Line Map (Enclosure).

T. Lewis

To accommodate interested members of the public, the NRC will hold two identical public scoping meetings for the HNP license renewal supplement to the GEIS on April 18, 2007, at the New Horizons Fellowship, 820 East Williams St., Apex, North Carolina 27502. The first meeting will convene at 1:30 p.m. and will continue until 4:30 p.m., as necessary. The second meeting will convene at 7:00 p.m. and will continue until 10:00 p.m., as necessary. Additionally, the NRC staff will host informal discussions one hour before the start of each session.

The license renewal application (LRA) and the GEIS are publicly available at the NRC Public Document Room (PDR), located at One White Flint North, 11555 Rockville Pike, Rockville, Maryland 20852, or from the NRC's Agencywide Documents Access and Management System (ADAMS). The ADAMS Public Electronic Reading Room is accessible at http://adamswebsearch.nrc.gov/dologin.html. The accession number for the LRA is ML063350276. Persons who do not have access to ADAMS, or who encounter problems in accessing the documents located in ADAMS, should contact the NRC's PDR Reference staff by telephone at 1-800-397-4209, or 301-415-4737, or by e-mail at pdr@nrc.gov.

The HNP LRA is also available on the Internet at

<u>http://www.nrc.gov/reactors/operating/licensing/renewal/applications/harris.html</u>. In addition, the Eva H. Perry Library, located at 2100 Shepherd's Vineyard Dr., Apex, North Carolina 27502, has agreed to make the LRA available for public inspection.

Please submit any comments that the Meherrin Indian Tribe may have to offer on the scope of the environmental review by May 19, 2007. Written comments should be submitted by mail to the Chief, Rules and Directives Branch, Division of Administrative Services, Mail Stop T-6D59, U.S. Nuclear Regulatory Commission, Washington, DC 20555-0001. Electronic comments may be submitted to the NRC by e-mail at <u>ShearonHarrisEIS@nrc.gov</u>. At the conclusion of the scoping process, the NRC staff will prepare a summary of the significant issues identified and the conclusions reached, and mail a copy to you.

E-9

T. Lewis

The staff expects to publish the draft supplement to the GEIS in December 2007. The NRC will hold another set of public meetings in the site vicinity to solicit comments on the draft. A copy of the draft supplemental environmental impact statement (SEIS) will be sent to you for your review and comment. After consideration of public comments received on the draft, the NRC will prepare a final SEIS. The issuance of a final SEIS for HNP is planned for August 2008. If you need additional information regarding the environmental review process, please contact Mr. Samuel Hernandez, Environmental Project Manager, at 301-415-4049 or by e-mail at shq@nrc.gov.

Sincerely,

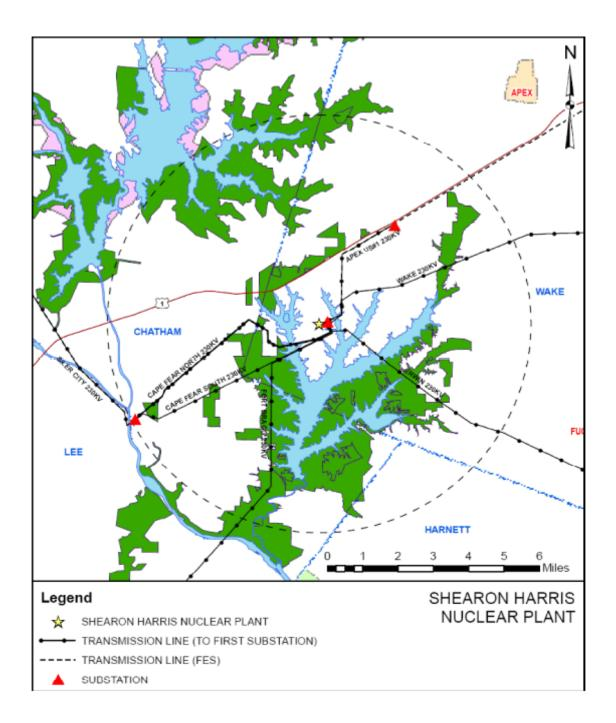
/RA Jennifer Davis for/

Rani L. Franovich, Branch Chief Environmental Branch B Division of License Renewal Office of Nuclear Reactor Regulation

Docket No. 50-400

Enclosure: As stated

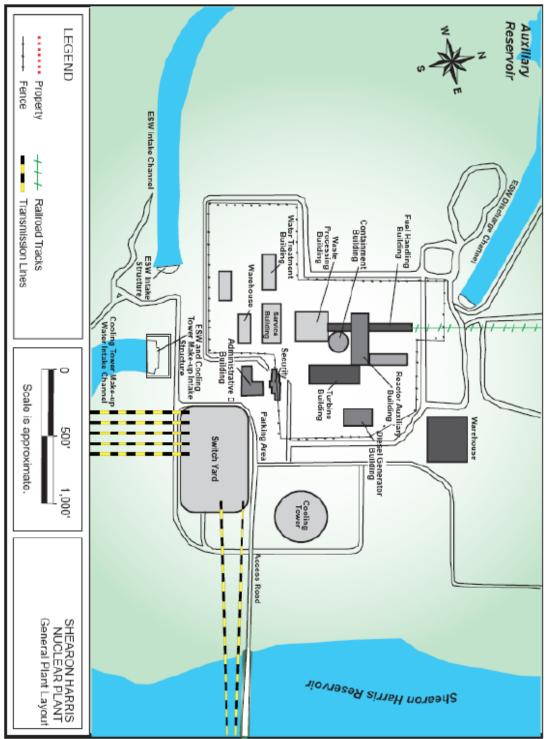
cc w/encls .: See next page



ENCLOSURE

Draft NUREG-1437, Supplement 33

Appendix E



March 27, 2007

Mr. Sam D. Hamilton, Regional Director Southeast Region U.S. Fish & Wildlife Service 1875 Century Blvd., Suite 400 Atlanta, GA 30345

SUBJECT: REQUEST FOR LIST OF PROTECTED SPECIES WITHIN THE AREA UNDER EVALUATION FOR THE SHEARON HARRIS NUCLEAR POWER PLANT LICENSE RENEWAL APPLICATION REVIEW

Dear Mr. Hamilton:

The U.S. Nuclear Regulatory Commission (NRC) is reviewing an application submitted by Carolina Power & Light Company (CP&L) doing business as Progress Energy Carolinas Inc., for the renewal of the operating license for Shearon Harris Nuclear Power Plant (HNP). HNP is located in the southwest corner of Wake County, North Carolina. The city of Raleigh, North Carolina, is approximately 16 miles northeast of the plant. As part of the review of the license renewal application (LRA), the NRC is preparing a Supplemental Environmental Impact Statement (SEIS) under the provisions of Title 10 of the *Code of Federal Regulations* Part 51 (10 CFR Part 51), the NRC's regulation that implements the National Environmental Policy Act (NEPA) of 1969. The SEIS includes an analysis of pertinent environmental issues, including endangered or threatened species and impacts to fish and wildlife. This letter is being submitted under the provisions of the Endangered Species Act of 1973, as amended, and the Fish and Wildlife Coordination Act of 1934, as amended.

The proposed action would include the use and continued maintenance of existing plant facilities and transmission lines. The HNP site covers approximately 10,800 acres; of the 10,800 acres that comprise the HNP site, approximately 4,150 acres were inundated with the creation of Harris Reservoir during 1980. Approximately 440 acres are occupied by generating facilities, parking lots, warehouses, equipment storage and laydown areas. Most of the remaining acreage is forested. Upland portions of these forested areas are managed for timber production. Areas along the shore of the Harris Reservoir and buffer zones (i.e., wetlands) are generally in a natural state. HNP is a single-unit plant, nominally rated at 900 megawatts-electrical, with a 523 foot tall cooling tower-based heat dissipation system. The Harris Reservoir serves as the source of cooling tower makeup water.

For the specific purpose of connecting HNP to the transmission system, CP&L has approximately 142 miles of transmission corridor that occupy approximately 1,717 acres. Most corridors pass through land that is primarily agricultural and forest land. The areas are mostly remote, with low population densities. The longer lines cross numerous state and U.S. highways. The transmission line and site boundary are identified in the enclosed maps.

S. Hamilton

To support the SEIS preparation process and to ensure compliance with Section 7 of the Endangered Species Act, the NRC requests information on Federally-listed, proposed, and candidate species and critical habitat that may be in the vicinity of HNP and its associated transmission line rights-of-way. In addition, please provide any information you consider appropriate under the provisions of the Fish and Wildlife Coordination Act.

The NRC staff plans to hold two public NEPA scoping meetings on April 18, 2007, at the New Horizons Fellowship, 820 East Williams St., Apex, North Carolina 27502. The first meeting will convene at 1:30 p.m. and will continue until 4:30 p.m., as necessary. The second meeting will convene at 7:00 p.m., with a repeat of the overview portions of the first meeting, and will continue until 10:00 p.m., as necessary. In addition, on June 5, 2007, the NRC plans to conduct an environmental site audit. You and your staff are invited to attend.

If you have any questions concerning the NRC staff's review of this LRA, please contact Mr. Samuel Hernandez, Environmental Project Manager, at 301-415-4049 or via e-mail at shq@nrc.gov.

Sincerely,


/RA Jennifer A. Davis for/

Rani Franovich, Branch Chief Environmental Branch B Division of License Renewal Office of Nuclear Reactor Regulation

Docket No. 50-400

Enclosure: As stated

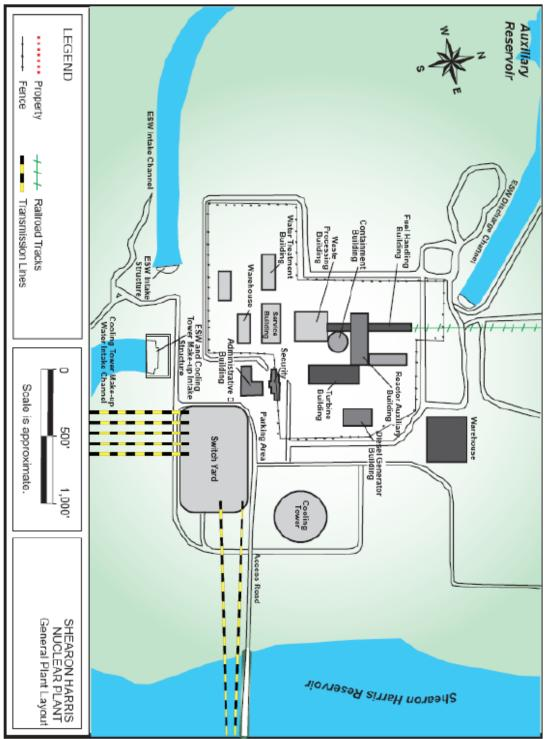
cc w/encl: See next page



ENCLOSURE

Draft NUREG-1437, Supplement 33

Appendix E



March 27, 2007

Ms. Linda Pearsall, Program Director North Carolina Natural Heritage Program 1601 Mail Service Center Raleigh, NC 27699-1601

SUBJECT: REQUEST FOR LIST OF STATE PROTECTED SPECIES WITHIN THE AREA UNDER EVALUATION FOR THE SHEARON HARRIS NUCLEAR POWER PLANT LICENSE RENEWAL APPLICATION REVIEW

Dear Ms. Pearsall:

The U.S. Nuclear Regulatory Commission (NRC) is reviewing an application submitted by Carolina Power & Light Company (CP&L) doing business as Progress Energy Carolinas Inc., for the renewal of the operating license for the Shearon Harris Nuclear Power Plant (HNP). HNP is located in the southwest corner of Wake County, North Carolina. The city of Raleigh, North Carolina, is approximately 16 miles northeast of the plant. As part of the review of the license renewal application (LRA), the NRC is preparing a Supplemental Environmental Impact Statement (SEIS) under the provisions of Title 10 of the *Code of Federal Regulations*, Part 51 (10 CFR Part 51), the NRC's regulation that implements the National Environmental Policy Act (NEPA) of 1969. The SEIS includes an analysis of pertinent environmental issues, including endangered or threatened species and impacts to fish and wildlife.

The proposed action would include the use and continued maintenance of existing plant facilities and transmission lines. The HNP site covers approximately 10,800 acres; of the 10,800 acres that comprise the HNP site, approximately 4,150 acres were inundated with the creation of Harris Reservoir during 1980. Approximately 440 acres are occupied by generating facilities, parking lots, warehouses, equipment storage and laydown areas. Most of the remaining acreage is forested. Upland portions of these forested areas are managed for timber production. Areas along the shore of the Harris Reservoir and buffer zones (i.e., wetlands) are generally in a natural state. HNP is a single-unit plant, nominally rated at 900 megawatts-electrical, with a 523 foot tall cooling tower-based heat dissipation system. The Harris Reservoir serves as the source of cooling tower makeup water.

For the specific purpose of connecting HNP to the transmission system, CP&L has approximately 142 miles of transmission corridor that occupy approximately 1,717 acres. Most corridors pass through land that is primarily agricultural and forest land. The areas are mostly remote, with low population densities. The longer lines cross numerous state and U.S. highways. The transmission line and site boundary are identified in the enclosed maps.

E-17

L. Pearsall

To support the SEIS preparation process, the NRC requests information on state-listed, proposed, candidate species and critical habitat that may be in the vicinity of HNP and its associated transmission line right-of-way. In addition, please provide any information you consider appropriate that might help the NRC to evaluate the impacts that extended operation of HNP for up to an additional 20 years under the terms of a license renewal might impose on state-listed species.

The NRC staff plans to hold two public NEPA scoping meetings on April 18, 2007, at the New Horizons Fellowship, 820 East Williams St., Apex, North Carolina 27502. The first meeting will convene at 1:30 p.m. and will continue until 4:30 p.m., as necessary. The second meeting will convene at 7:00 p.m., with a repeat of the overview portions of the first meeting, and will continue until 10:00 p.m., as necessary. In addition, on June 5, 2007, the NRC plans to conduct an environmental site audit. You and your staff are invited to attend.

If you have any questions concerning the NRC staff's review of this LRA, please contact Mr. Samuel Hernandez, Environmental Project Manager, at 301-415-4049 or via e-mail at shq@nrc.gov.

Sincerely,


/RA Jennifer A. Davis for/

Rani Franovich, Branch Chief Environmental Branch B Division of License Renewal Office of Nuclear Reactor Regulation

Docket No. 50-400

Enclosure: As stated

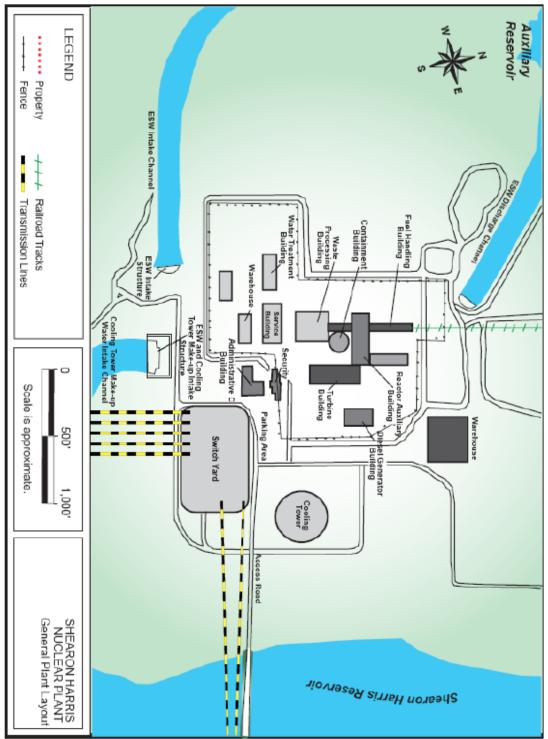
cc w/encl: See next page



ENCLOSURE

Draft NUREG-1437, Supplement 33

Appendix E





North Carolina Department of Environment and Natural Resources

Michael F. Easley, Governor

William G. Ross Jr., Secretary

April 26, 2007

Mr. Rani Franovich U.S. Nuclear Regulatory Commission Washington, DC 20555-0001

Subject: Renewal of Operating License for the Shearon Harris Nuclear Power Plant; Wake and Chatham counties, NC

Dear Mr. Franovich:

The Natural Heritage Program has a number of records of rare species, significant natural communities, or significant natural heritage areas on Progress Energy land at the Shearon Harris plant. The enclosed map shows the locations and names of rare plant and animal species and significant natural communities. I have also enclosed summaries and maps of the natural areas that have been identified by our Program that lie on Progress Energy land. The areas are shaded in gray on the general map.

Nearly all of these natural areas and rare species are located on forested lands, some in pinelands, some on hardwood slopes, and a few in wetlands. Though many rare plants and animals are known to occur in North Carolina within powerline rights-of-ways, apparently no such species are known to occur on the Shearon Harris powerline ROWs.

You may wish to check the Natural Heritage Program database website at www.ncnhp.org for a listing of rare plants and animals and significant natural communities in the county and on the quad map.

NC OneMap now provides digital Natural Heritage data online for free. This service provides site specific information on GIS layers with Natural Heritage Program rare species occurrences and Significant Natural Heritage Areas. The NC OneMap website provides Element Occurrence (EO) ID numbers (instead of species name), and the data user is then encouraged to contact the Natural Heritage Program for detailed information. This service allows the user to quickly and efficiently get site specific NHP data without visiting the NHP workroom or waiting for the Information Request to be answered by NHP staff. For more information about data formats and access, visit <www.nconemap.com/data.html>, or email NC OneMap at <dataq@ncmail.net>.

Please do not hesitate to contact me at 919-715-8697 if you have questions or need further information.

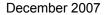
Sincerely,

Harry E. LeGrand, Jr., Zoologist

Natural Heritage Program

1601 Mair Settice Center, Raleigh, North Carolina 27699-1601 Phone: 919-733-4984 \ FAX: 919-715-3060 \ Internet: www.enr.state.nc.us/ENR/

An Equal Opportunity / Affirmative Action Employer - 50 % Recycled \ 10 % Post Consumer Paper





Draft NUREG-1437, Supplement 33



Preserving America's Heritage

May 2, 2007

Ms. Rani Franovich Branch Chief, Environmental Branch B Division of License Renewal Office of Nuclear Reactor Regulation U.S. Nuclear Regulatory Commission Washington, DC 20555-0001

REF: Notification pursuant to 36 CFR 800.8(c) Proposed Shearon Harris Nuclear Power Plant License Renewal Wake County, North Carolina

Dear Ms. Franovich:

On April 23, 2007, the Advisory Council on Historic Preservation (ACHP) received notification from the Nuclear Regulatory Commission (NRC) pursuant to Section 800.8(c) of the ACHP's regulations, "Protection of Historic Properties" (36 CFR 800). We appreciate receiving your notification, which establishes that NRC will use the process and documentation required for the preparation of a site-specific Supplemental Environmental Impact Statement (SEIS) to comply with Section 106 of the National Historic Preservation Act in lieu of the procedures set forth in 36 CFR 800.3 through 800.6.

In addition to notification to the ACHP, the NRC must also notify the North Carolina State Historic Preservation Officer. In addition, the NRC must meet the standards set forth in Section 800.8(c)(1)(i) through (v) for the following actions required as part of the Section 106 review process:

- Identify consulting parties;
- Involve the public;
- Identify historic properties and assessing the undertaking's effects on historic properties; and
- Consult regarding the effects of the undertaking on historic properties with the SHPO/THPO, ٠ Indian tribes and Native Hawaiian organizations that might attach religious and cultural significance to affected historic properties, other consulting parties, and the ACHP, where appropriate, during NEPA scoping, environmental analysis, and the preparation of NEPA documents.

To meet the requirement to consult with the ACHP as appropriate, the NRC should notify the ACHP in the event the NRC determines, in consultation with the SHPO/THPO and other consulting parties, that the proposed undertaking(s) may adversely affect properties listed, or eligible for listing, on the National Register of Historic Places (historic properties). In addition, Section 800.8(c)(2)(i) requires that you submit to the ACHP any SEIS you prepare. Inclusion of your adverse effect determination in both the SEIS and in your cover letter transmitting the SEIS to the ACHP will help ensure a timely response from the ACHP regarding its decision to participate in consultation. Please indicate in your cover letter the schedule for Section 106 consultation and a date by which you require a response by the ACHP. The ACHP's decision to review the SEIS will be based on the applicability of the criteria in Appendix A of the ACHP's regulations.

In the case of an objection from the ACHP or another consulting party, Sections 800.8(c)(2)(ii) and (c)(3) provide for ACHP review of an EIS to determine whether preparation of the EIS has met the standards set forth in Section 800.8(c)(1) and/or to evaluate whether the substantive resolution of the effects on historic properties proposed in an EIS is adequate.

Thank you for your notification pursuant to Section 800.8(c). If you have any questions or if we may be of assistance, please contact Martha Catlin at 202-606-8529 or via e-mail at mcatlin@achp.gov.

Sincerely,

Varlene Dwin Vargen

Charlene Dwin Vaughn Assistant Director Office of Federal Agency Programs

Appendix F

GEIS Environmental Issues Not Applicable to Shearon Harris Nuclear Power Plant, Unit 1

1

2

Appendix F: GEIS Environmental Issues Not Applicable to Shearon Harris Nuclear Power Plant, Unit 1

3 Table F-1 lists those environmental issues identified in the *Generic Environmental Impact*

4 Statement for License Renewal of Nuclear Plants (GEIS), NUREG-1437, Volumes 1 and 2

5 (NRC 1996; 1999),^(a) and Title 10 of the *Code of Federal Regulations*, Part 51 (10 CFR

6 Part 51), Subpart A, Appendix B, Table B-1, that are not applicable to Shearon Harris Nuclear

7 Power Plant, Unit 1 (HNP) because of plant or site characteristics.

8 9

Table F-1. GEIS Environmental Issues Not Applicable to Shearon Harris Nuclear Power Plant, Unit 1

ISSUE—10 CFR Part 51, Subpart A, Appendix B, Table B-1	Categor	GEIS y Sections	Comment		
SURFACE WATER QUALITY, HYDROLOGY, AND USE (FOR ALL PLANTS)					
Altered salinity gradients	1	4.2.1.2.2	The HNP heat-dissipation system does not discharge to an estuary.		
Water-use conflicts (plants with once- through cooling systems)	1	4.2.1.3	Once-through cooling system is a feature not applicable at the HNP.		
Water-use conflicts (plants with cooling ponds or cooling towers using make-up water from a small river with low flow)	2	4.3.2.1: 4.4.2.1	The HNP cooling system does not use make-up water from a small river with low flow, and the cooling pond heat-dissipation system is not applicable at the HNP.		
AQUATIC ECOLOGY (FOR PLANTS WITH ONC	E-THROUG	H AND COOLI	ING POND HEAT DISSIPATION SYSTEMS)		
Entrainment of fish and shellfish in early life stages for plants with once-through and cooling pond heat dissipation systems	2	4.2.2.1.2	Once-through heat-dissipation systems is a feature not applicable at the HNP.		
Impingement of fish and shellfish	2	4.2.2.1.3	Once-through heat-dissipation systems is a feature not applicable at the HNP.		
Heat shock	2	4.2.2.1.4	Once-through heat-dissipation systems is a feature not applicable at the HNP.		

⁽a) The GEIS was originally issued in 1996. Addendum 1 to the GEIS was issued in 1999. Hereafter, all references to the "GEIS" include the GEIS and its Addendum 1.

Appendix F

ISSUE—10 CFR Part 51, Subpart A, Appendix B, Table B-1	Catego	GEIS ry Sections	Comment		
GROUNDWATER USE AND QUALITY					
Groundwater use conflicts (potable and service water, and dewatering; plants that use > 100 gpm)	2	4.8.1.1: 4.8.1.2	HNP does not use more than 100 gallons per minute of groundwater.		
Groundwater use conflicts (plants using cooling towers withdrawing make-up water from a small river)	2	4.8.1.3	HNP does not withdraw cooling towe make-up water from a small river.		
Groundwater-use conflicts (Ranney wells)	2	4.8.1.4	HNP does not have or use Ranney wells.		
Groundwater quality degradation (Ranney wells)	1	4.8.2.2	HNP does not have or use Ranney wells.		
Groundwater quality degradation (saltwater intrusion)	1	4.8.2.1	The HNP cooling system does not withdraw groundwater from an estuary or an oceanic area.		
Groundwater quality degradation (cooling ponds in salt marshes)	1	4.8.3	This issue is related to cooling pond heat-dissipation system which is not applicable at HNP.		
Groundwater quality degradation (cooling ponds at inland sites)	2	4.8.3	This issue is related to cooling pond heat-dissipation system which is not applicable at HNP.		
Тег	RESTRIAL	Resources			
Cooling pond impacts on terrestrial resources	1	4.4.4	This issue is related to cooling pond heat-dissipation system which is not applicable at HNP.		
	HUMAN I	HEALTH			
Microbial organisms (public health) (plants using lakes or canals, or cooling towers or cooling ponds that discharge to a small river).	2	4.3.6	The HNP heat-dissipation system does not discharge to a small river.		

1 F.1 <u>References</u>

- 10 CFR Part 51. Code of Federal Regulations, Title 10, Energy, Part 51, "Environmental
 Protection Regulations for Domestic Licensing and Related Regulatory Functions."
- 4 U.S. Nuclear Regulatory Commission (NRC). 1996. *Generic Environmental Impact Statement*
- 5 *for License Renewal of Nuclear Plants*. NUREG-1437, Volumes 1 and 2, Washington, D.C.

6

- 1 U.S. Nuclear Regulatory Commission (NRC). 1999. *Generic Environmental Impact Statement*
- 2 for License Renewal of Nuclear Plants: Main Report, Section 6.3, Transportation, Table 9.1,
- 3 Summary of findings on NEPA issues for license renewal of nuclear power plants, Final Report.
- 4 NUREG-1437, Volume 1, Addendum 1, Washington, D.C.

1	
2	
3	Appendix G
4	
5	NRC Staff Evaluation of Severe Accident Mitigation Alternatives
6	(SAMAs) for Shearon Harris Nuclear Power Plant, Unit 1

Appendix G

1 2

U.S. Nuclear Regulatory Commission Staff Evaluation of Severe 3 Accident Mitigation Alternatives (SAMAs) for Shearon Harris Nuclear 4 Plant in Support of the License Renewal Application Review 5

6 G.1 Introduction

7 Carolina Power and Light Company (CP&L), now doing business as Progress Energy Carolinas, 8 Inc., submitted an assessment of severe accident mitigation alternatives (SAMAs) for Shearon 9 Harris Nuclear Plant (HNP) as part of the environmental report (ER) (Progress Energy 2006). 10 This assessment was based on the most recent HNP probabilistic safety assessment (PSA) 11 available at that time, a plant-specific offsite consequence analysis performed using the 12 MELCOR Accident Consequence Code System 2 (MACCS2) computer code, and insights from 13 the HNP individual plant examination (IPE) (CP&L 1993) and the individual plant examination of 14 external events (IPEEE) (CP&L 1995). In identifying and evaluating potential SAMAs, HNP 15 considered SAMAs that addressed the major contributors to core damage frequency (CDF) and 16 population dose at HNP, as well as SAMA candidates for other operating plants which have 17 submitted license renewal applications. CP&L identified 22 potential SAMA candidates. This 18 list was reduced to 20 unique SAMAs by eliminating SAMAs that are not applicable to the HNP 19 design, or have estimated costs that would exceed the dollar value associated with completely 20 eliminating all severe accident risk at HNP. CP&L assessed the costs and benefits associated 21 with each of the potential SAMAs and concluded in the ER that several of the candidate SAMAs 22 evaluated are potentially cost-beneficial. 23 Based on a review of the SAMA assessment, the U.S. Nuclear Regulatory Commission (NRC) 24 issued a request for additional information (RAI) to CP&L by letter dated March 27, 2007 25 (NRC 2007). Key guestions concerned: additional details regarding the plant-specific 26 probabilistic safety assessment (PSA) model and changes to the model since the IPE; 27 justification for the multiplier used for external events; the plant-specific reactor core inventory 28 and meteorology data used in the offsite consequence analysis; and further information on

- 29
- several specific candidate SAMAs and low cost alternatives. CP&L submitted additional 30 information by letter dated May 10, 2007 (Progress Energy 2007a). In response to the RAIs,
- 31 CP&L provided: information regarding PSA models and recent changes; additional justification
- 32 for the treatment of external events; clarification regarding the reactor core inventory and
- 33 meteorological data; and additional information regarding several specific SAMAs. CP&L's
- 34 responses addressed the NRC staff's concerns.
- 35 An assessment of SAMAs for HNP is presented below.

Appendix G

1 G.2 Estimate of Risk for Shearon Harris Nuclear Plant

- 2 CP&L's estimates of offsite risk at the HNP are summarized in Section G.2.1. The summary is
- 3 followed by the NRC staff's review of CP&L's risk estimates in Section G.2.2.

4 G.2.1 CP&L's Risk Estimates

- 5 Two distinct analyses are combined to form the basis for the risk estimates used in the SAMA
- 6 analysis: (1) the HNP Level 1 and 2 PSA model, which is an updated version of the IPE (CP&L
- 7 1993), and (2) a supplemental analysis of offsite consequences and economic impacts
- 8 (essentially a Level 3 PSA model) developed specifically for the SAMA analysis. The SAMA
- 9 analysis is based on the most recent HNP Level 1 and 2 PSA model available at the time of the
- 10 ER, referred to as the Model of Record 2005 (i.e., the MOR2005 model). The scope of the HNP
- 11 PSA does not include external events.
- 12 The baseline CDF for the purpose of the SAMA evaluation is approximately 9.24 x 10-6 per
- 13 year. The CDF is based on the risk assessment for internally-initiated events, which includes
- 14 internal flooding. CP&L did not include the contribution from external events within the HNP risk
- estimates; however, it did account for the potential risk reduction benefits associated with
- 16 external events by doubling the estimated benefits for internal events. This is discussed further
- 17 in Sections G.2.2 and G.6.2.
- 18 The breakdown of CDF by initiating event is provided in Table G-1. As shown in this table,
- 19 events initiated by loss of offsite power (LOOP) and internal flooding are the dominant
- 20 contributors to CDF. Although not separately reported, station blackout (SBO) sequences
- contribute roughly 2.2 x 10-6 per year (24 percent of the total internal events CDF), while
- 22 anticipated transient without scram (ATWS) sequences contribute 2.3 x 10-7 per year (about 2
- 23 percent of the total internal events CDF).
- 24 The current Level 2 HNP PSA is based on the IPE model with updates to reflect changes to the 25 plant due to a 4.5 percent power uprate and steam generator replacement, and minor changes 26 to some inputs. The model utilizes a Containment Safeguards Event Tree (CSET) and a 27 Containment Event Tree (CET) that address both systemic and phenomenological events. The 28 significant Level 1 core damage sequences were processed using the CSET to determine the 29 applicable endstates and their frequencies. The CSET derived endstates were used as input 30 into the CET in order to determine the containment response. The CET has 14 possible 31 endstates which provide information about accident sequence progression, containment status, 32 and source term release. The frequency of each release category was obtained by summing the frequency of the individual accident progression CET endpoints into the release category. 33
- 34 The release characteristics for the release categories are based on updated Modular Accident

 Analysis Program (MAAP) analyses that reflect the revised HNP configuration (Progress Energy 2007a).

3

Table G-1. HNP Core Damage Frequency

Initiating Event	CDF (Per Year)	% Contribution to CDF
Loss of Offsite Power	2.8 x 10 ⁻⁶	30
Internal Floods	1.6 x 10⁻ ⁶	17
LOCA	1.3 x 10⁻ ⁶	14
Loss of AC Bus	9.2 x 10⁻ ⁷	10
Steam Generator Tube Rupture	8.3 x 10⁻ ⁷	9
Reactor Trip	4.6 x 10 ⁻⁷	5
Loss of Feedwater	4.6 x 10 ⁻⁷	5
Loss of Instrument Air	3.7 x 10 ⁻⁷	4
Spurious ESFAS	2.8 x 10 ⁻⁷	3
Interfacing System LOCA	1.9 x 10 ⁻⁷	2
Other	9.2 x 10 ⁻⁸	1
Total CDF (internal events)	9.24 x 10 ⁻⁶	100

4

5 The offsite consequences and economic impact analyses use the MACCS2 code to determine 6 the offsite risk impacts on the surrounding environment and public. Inputs for these analyses 7 include plant-specific and site-specific input values for core radionuclide inventory, source term 8 and release characteristics, site meteorological data, projected population distribution (within an 80-kilometer (50-mile) radius) for the year 2040, emergency response evacuation modeling, and

10 economic data. The magnitude of the onsite impacts (in terms of clean-up and decontamination

11 costs and occupational dose) is based on information provided in NUREG/BR-0184 (NRC

12 1997a).

13 In the ER, CP&L estimated the dose to the population within 80 kilometers (50 miles) of the

14 HNP site to be approximately 0.290 person-sievert (Sv) (29.0 person-rem) per year. The

15 breakdown of the total population dose by containment release mode is summarized in Table G-

16 2. Containment bypass failures such as a steam generator tube rupture (SGTR) accident with a

G-3

17 stuck open safety relief valve (SRV) on the ruptured steam generator or an unmitigated

18 interfacing-systems loss of coolant accident (ISLOCA) dominate the contributions to the

19 population dose risk at HNP.

1

Containment Release Mode	Population Dose (Person-Rem ¹ Per Year)	% Contribution
Containment Intact	0	0
Late Containment Failure without scrubbing	0.9	3
Large Early Containment Failure without scrubbing	0.1	0
Small Containment Bypass (SGTR or mitigated inter-system LOCA) with scrubbing	0.4	1
Large Containment Bypass (SGTR with stuck open SRV, ruptured SG or unmitigated ISLOCA) with scrubbing	5.4	19
Large Containment Bypass (SGTR with stuck open SRV, ruptured SG or unmitigated ISLOCA) without scrubbing	19.9	69
Very Late Containment Failure (basemat melt through)	0.2	1
Very Late Containment Failure (over pressurization)	1.9	7
Total	29	100

2

¹One person-Rem = 0.01 person-Sv

G.2.2 Review of CP&L's Risk Estimates 3

4 CP&L's determination of offsite risk at HNP is based on the following three major elements of 5 analysis:

- 6 The Level 1 and Level 2 risk models that form the bases for the 1993 IPE submittal • 7 (CP&L 1993), and the external events analyses of the 1995 IPEEE submittal (CP&L 8 1995),
- The major modifications to the IPE model that have been incorporated in the HNP 2005 9 • PSA Update, and 10
- 11 The MACCS2 analyses performed to translate fission product source terms and release • frequencies from the Level 2 PSA model into offsite consequence measures. 12
- 13 Each of these analyses was reviewed to determine the acceptability of CP&L's risk estimates for the SAMA analysis, as summarized below. 14

- 1 The NRC staff's review of the HNP IPE is described in an NRC report dated January 26, 1996
- 2 (NRC 1996). Based on a review of the IPE submittal and responses to RAIs, the NRC staff
- 3 concluded that the IPE submittal met the intent of Generic Letter (GL) 88-20; that is, the
- 4 licensee's IPE process is capable of identifying the most likely severe accidents and severe
- 5 accident vulnerabilities. The IPE did not identify any severe accident vulnerabilities associated
- 6 with either core damage or poor containment performance.
- 7 Although no vulnerabilities were identified in the IPE, several improvements to the plant or
- 8 procedures were identified. These improvements have been either implemented at the site, or
- 9 addressed by a SAMA in the current evaluation (Progress Energy 2006).
- 10 There have been six revisions to the IPE model since the 1993 IPE submittal. A comparison of
- 11 the internal events CDF between the updated 1993 IPE submittal and the current PSA model
- 12 (MOR2005) indicates a decrease of approximately 87 percent (from 7 x 10^{-5} per year to 9.24 x
- $13 10^{-6}$ per year), with most of the reduction occurring in the 2003 and 2005 updates. A description
- 14 of those changes that resulted in the greatest impact on the internal events CDF was provided
- 15 in Section E.2 of the ER, and is summarized in Table G-3.

Appendix G

1

Table G-3. HNP PSA Historical Summary

PSA Version	Summary of Changes from Prior Model	CDF (per year)
1993	IPE Submittal (Internal Flooding Contribution 5 x 10 ⁻⁶)	7.0 x 10 ⁻⁵
MOR1995	1995 PSA Update	
	- Added CSIP pump alternate minimum flow lines	
	- Installed rotary instrument air compressor	
	 Installed isolation valves in the RHR pump recirculation lines to the RWST 	
	 Added the requirement for the operation of one-of-three pressurizer PORVs for the bleed function of feed and bleed cooling for small LOCAs, seal LOCAs and unisolated SGTR 	
	- Added several system and initiating event fault tree models	
	 Updated initiating event frequencies, LOOP recovery probabilities, and plant specific reliability and availability data 	
	 Re-assessed operator actions to provide more realistic human error probabilitieis (HEPs), improve consistency, and remove conservatisms 	
MOR1998	1998 PSA Update	5.0 x 10 ⁻⁵
	 Removed credit for refilling the RWST following a failure of recirculation for S1 LOCAs and transient induced LOCAs 	
	 Added credit to TQ LOCA and S1 LOCA event tree logic to take credit for rapid cooldown and depressurization 	
	 Updated the S1 LOCA and TQ LOCA event trees with a new gate that allowed for RHR operation without CCW cooling 	
	- Implemented rule based recovery of offsite power	
	 Added turbine trip initiating as input to the loss of condenser cooling 	
	 Updated transient initiating event categories without plant- specific initiating event system models 	

		Appendix (
PSA Version	Summary of Changes from Prior Model	CDF (per year)
MOR2000	2000 PSA Update	5.0 x 10 ⁻⁵
	 Revised the instrument air fault tree model and support systems to reflect the replacement of the four reciprocating instrument air compressors with two rotary air compressors 	
	 Added a new Loss of Instrument Air initiating event fault tree to replace the single point estimate basic event 	
	 Revised the demineralized water system model to capture procedural changes requiring the normal position of the RWST supply valve to be normally closed 	
	 Revised operator actions as part of the procedure reviews to improve overall consistency and documentation quality 	
MOR2001	2001 PSA Update	4.9 x 10 ⁻⁵
	 Incorporated changes to reflect the SG replacement and power uprate modifications 	
	 Removed credit for RWST makeup from SGTR sequences that included a loss of secondary side heat removal 	
	 Revised plant specific ISLOCA initiating event tree to include operator intervention for smaller break sizes 	
	 Expanded common-cause failure analysis in the CCW initiating event tree to include the swing pump credit 	
	 Updated transient and SGTR initiating event frequencies, LOOP recovery probabilities, and plant specific reliability and availability 	

PSA Version	Summary of Changes from Prior Model	CDF (per year
MOR2003	2003 PSA Update	2.5 x 10⁻⁵
	- Implemented the Rhodes seal LOCA model to replace the NUREG/CR-4550 model	
	 Incorporated the most recent Westinghouse guidance on modeling SGTR and ATWS sequences 	
	- Added the potential for containment sump clogging	
	- Updated common-cause analysis	
	- Updated ISLOCA analysis	
	 Added credit for local operation of TDAFW pump when B Train DC power is unavailable based on plant procedures 	
	 Updated transient initiating event frequencies, LOOP recovery probabilities, and plant specific reliability and availability data 	
MOR2005	2005 PSA Update	9.2 x 10 ⁻⁶
	- Updated human reliability analysis	
	- Updated the LOSP recovery analysis to reflect the change to the WOG2000 Seal LOCA model	
	- Updated the internal flooding analysis	
	 Removed credit for cool-down/depressurization with secondary side heat removal going on shutdown cooling with no LPI/HHSI 	
	- Updated common-cause failure events in accordance with NUREG/CR-5497	
	- Updated data for several valves to reflect demand failure rates	
ange of the of NUREG-1	ue from the 1993 HNP IPE submittal (7.0 x 10^{-5} per year) is at the low CDF values reported in the IPEs for Westinghouse three-loop plants. 560 shows that the IPE-based total internal events CDF for three-loop se plants ranges from 7 x 10^{-5} per year to 4 x 10^{-4} per year (NRC 1997	Figure 11.6

2 3 4 5 6 recognized that other plants have updated the values for CDF subsequent to the IPE submittals

Draft NUREG-1437, Supplement 33

1

1 to reflect modeling and hardware changes. The current internal events CDF result for HNP

 $(9.24 \times 10^{-6} \text{ per year})$ is lower than that for other plants of similar vintage and characteristics. 2

3 The NRC staff considered the peer reviews performed for the HNP PSA, and the potential 4 impact of the review findings on the SAMA evaluation. In the ER and in response to an NRC 5 staff RAI (Progress Energy 2007a), CP&L described the peer review by the Westinghouse 6 Owner's Group (WOG) of the 2001 PSA Model conducted in June 2002. The peer review 7 identified two Level A and 27 Level B Facts & Observations (F&Os) (Progress Energy 2007). 8 CP&L states that all Level A F&Os (important and necessary to address before the next regular 9 PSA update) and Level B F&Os (important and necessary to address but disposition may be 10 deferred until the next PSA update) have been dispositioned, and that those requiring model and/or documentation changes have been addressed with the issuance of MOR2005 (Progress 11 12 Energy 2006 and 2007a).

13 Given that the HNP internal events PSA model has been peer-reviewed and the peer review

14 findings were all addressed, and that CP&L has satisfactorily addressed NRC staff questions

15 regarding the PSA, the NRC staff concludes that the internal events Level 1 PSA model is of

- 16 sufficient quality to support the SAMA evaluation.
- 17 As indicated above, the current HNP PSA does not include external events. In the absence of

18 such an analysis, CP&L used the HNP IPEEE to identify the highest risk accident sequences

19 and the potential means of reducing the risk posed by those sequences, as discussed below.

20 The HNP IPEEE was submitted in June 1995 (CP&L 1995), in response to Supplement 4 of

21 Generic Letter 88-20 (NRC 1991). This submittal included a seismic margins analysis, a fire

22 PSA, and a screening analysis for other external events. While no fundamental weaknesses or

23 vulnerabilities to severe accident risk in regard to the external events were identified, several

- 24 opportunities for seismic and fire risk reduction were identified as discussed below. In a letter
- 25 dated January 14, 2000, the NRC staff concluded that the submittal met the intent of
- 26 Supplement 4 to Generic Letter 88-20, and that the licensee's IPEEE process is capable of 27 identifying the most likely severe accidents and severe accident vulnerabilities (NRC 2000).
- 28
- The HNP IPEEE used a focused scope Electric Power Research Institute (EPRI) seismic 29 margins analysis. This method is qualitative and does not provide numerical estimates of the
- 30 CDF contributions from seismic initiators (EPRI 1991). For this assessment, a detailed
- walkdown was performed in which components were screened using an overall high confidence 31
- 32 of low probability of failure (HCLPF) capacity of 0.3g, the review level earthquake (RLE) value
- 33 for the plant, and the screening level that would be used for a focused-scope plant. The ER
- 34 states that not all of the Safe Shutdown Equipment in the plant was initially determined to meet
- 35 the HCLPF requirements for the 0.30g peak ground acceleration (pga) Review Level
- Earthquake (RLE). Following additional evaluation by CP&L, most of the remaining equipment 36
- 37 was found to meet the HCLPF capacity of 0.3g and the few remaining components are
- addressed by a candidate SAMA that evaluates increasing their seismic capacity. 38

- 1 The HNP IPEEE fire analysis employed a combination of probabilistic risk analysis with Electric
- 2 Power Research Institute's fire-induced vulnerability evaluation (FIVE) methodology. The
- 3 evaluation was performed in four phases: (1) qualitative screening, (2) quantitative screening,
- 4 (3) fire damage evaluation screening, and (4) fire scenario evaluation and quantification. Each
- 5 phase focused on those fire areas that did not screen out in the prior phases. The final phase
- 6 involved using the IPE model for internal events to quantify the CDF resulting from a fire-
- 7 initiating event. The CDF for each area was obtained by multiplying the frequency of a fire in a
- 8 given fire area by the conditional core damage probability associated with that fire area
- 9 including, where appropriate, the impact of fire suppression and fire propagation. In most
- 10 cases, it was assumed that all equipment in the area was damaged by the fire. The potential
- 11 impact on containment performance and isolation was evaluated following the core damage
- evaluation. In response to an RAI on some potential weaknesses noted in the staff's evaluation
- 13 of the IPEEE fire analysis, CP&L provided supporting documentation that addressed concerns
- 14 associated with the screening of fire areas, and the control room and cable spreading room fire
- 15 ignition frequencies (Progress Energy 2007a).
- 16 The total fire CDF from the IPEEE was estimated to be 1.1×10^{-5} per year (CP&L 1995). The
- 17 dominant fire areas and their contributions to the fire CDF are listed in Table G-4.

Fire Area	Major Equipment Failed	CDF (per year)
1-A-SWGRB/1	1B-SB AC Emergency Bus (plus other minor contributors)	1.1E-06
1A-SWGRB/2	Entire "B" division safe shutdown path, offsite power to 1ASA without successful operator action.	2.8E-06
1-A-SWGRA/FDS ASG1	1A-SA AC Emergency Bus (plus other minor contributors)	4.4E-07
1-A-SWGRA/FDS ASG2	Entire "A" division safe shutdown path	2.6E-06
1-A-SWGRA/FDS ASG3	1A-SA AC Emergency Bus (plus other minor contributors), fire induced spurious open PORV	7.6E-08
12-A-CR/1D1	AFW SA/SB, CWS SA, EDG SB, ESW SA/SB, HCRC SB, HCRM SB, HDGB SB, RCSPC SB	1.3E-06
12-A-CR/6B	No SSE damaged, but main control room evacuation and shutdown from the alternate control panel (ACP) are required.	3.0E-06
Total Fire CDF	· · · · · · · · · · · · · · · · · · ·	1.1 x 10⁻⁵

Table G-4.	Fire Areas and	their Contribution to	Fire CDF

2

3 In the ER, CP&L states that the use of the fire analysis results as a reflection of CDF may be inappropriate and that while the fire PSA is generally self-consistent within its calculational 4 5 framework, the fire analysis does not compare well with internal events PSAs because of the 6 number of conservative assumptions that have been included in the fire analysis process. The 7 ER provides a list of fire analysis topics (involving technical inputs, data and modeling) that prevent the effective comparison of the CDF between the internal events PSA and the fire 8 9 analysis. In response to an RAI requesting the applicability of the general topics to the HNP fire 10 analysis (NRC 2007), CP&L provided several HNP-specific examples of conservatisms in the 11 fire analysis, including: a factor of 6.5 reduction in the internal events CDF since the IPE that 12 has not been incorporated into the fire CDF, potential reduction in fire ignition frequencies, 13 conservative target fire damage assumptions, and conservative application of generic 14 COMPBRN results (Progress Energy 2007a). Although arguments regarding the conservatisms 15 in the fire analysis are presented in the ER and RAI responses, CP&L used the baseline fire CDF of 1.1×10^{-5} per year in the SAMA analysis rather than some reduced value. 16 17 The IPEEE analysis of high winds, floods, and other external events followed the screening and

18 evaluation approaches specified in NUREG/CR-4839 (NRC 1992) and did not identify any

1 significant sequences or vulnerabilities (CP&L 1995). Based on this result, CP&L concluded

- 2 that these other external hazards would not be expected to impact the conclusions of the SAMA
- analysis and did not consider specific SAMAs for these events. It is noted that the risks from
- 4 deliberate aircraft impacts were explicitly excluded since this was being considered in other
- 5 forums along with other sources of sabotage.

6 Based on the aforementioned results, the external events CDF is approximately 1.4 times the internal events CDF (based on a fire CDF of 1.1 x 10⁻⁵ per year, a combined CDF from seismic, 7 8 high wind, external flood, and transportation events CDF of 2 x 10⁻⁶ per year, and an internal events CDF of 9.24 x 10⁻⁶ per year). Accordingly, the total CDF from internal and external 9 10 events would be approximately 2.4 times the internal events CDF. In the SAMA analysis 11 submitted in the ER, CP&L doubled the benefit that was derived from the internal events model 12 to account for the combined contribution from internal and external events. This doubling was 13 not applied to the SAMA that specifically addresses seismic risk or to the fire risk portion of the 14 two SAMAs where the impact on fire risk is determined separately. For the seismic SAMA, only 15 the seismic benefit is estimated. For fire risk portion of the two fire related SAMAs, the fire 16 benefit was explicitly calculated using an estimate derived from the IPEEE and a correlation 17 between internal and external events. Doubling the benefit for these SAMAs is not appropriate 18 since these SAMAs are specific to external events or, as in the case for the two fire-related 19 SAMAs, have a targeted external event impact and would be underestimated if calculated using 20 the doubling approach. In response to an RAI requesting justification for increasing the internal 21 events CDF by only a factor of 2, CP&L provided arguments related to the conservative bias 22 and modeling limitations of the fire analysis, and results of a sensitivity analysis that showed the 23 outcome of the SAMA analysis is unchanged when the multiplier is increased from 2.0 to 2.4 (Progress Energy 2007a). The NRC staff agrees with the licensee's overall conclusion 24 25 concerning the impact of external events and concludes that the licensee's use of a multiplier of 26 2.0 to account for external events is reasonable for the purposes of the SAMA evaluation. 27 The NRC staff reviewed the general process used by CP&L to translate the results of the Level 28 1 PSA into containment releases, as well as the results of the Level 2 analysis, as described in 29 the ER and in response to NRC staff requests for additional information (Progress Energy 30 2007a). The current Level 2 HNP PSA is based on the IPE model with updates to reflect 31 changes to the plant due to a 4.5 percent power uprate and steam generator replacement, and 32 minor changes to some inputs. The model utilizes a Containment Safeguards Event Tree

- 33 (CSET) and a Containment Event Tree (CET) that address both systemic and
- 34 phenomenological events. The significant Level 1 core damage sequences were processed
- 35 using the CSET to determine the applicable endstates and their frequencies. The CSET
- 36 derived endstates were used as input into the CET in order to determine the containment
- 37 response. CP&L characterized the releases for the spectrum of possible radionuclide release
 38 scenarios using a set of 14 release categories, defined based on the timing and magnitude of
- 39 the release and whether the containment remains intact or is bypassed. The frequency of each
- 40 release category was obtained by summing the frequency of the individual accident progression
- 41 CET endpoints into the release category. Source term release characteristics were developed
- 42 for each release category based on results of plant-specific calculations using the Modular Draft NUREG-1437, Supplement 33 G-12 December 2007

1 Accident Analysis Program (MAAP 3.0B) computer program. The release categories and their

- 2 frequencies and release characteristics are presented in Table E.3-2 of the ER. All releases
- 3 were modeled as occurring at ground level with an assumed thermal content of 1.0E+07 watts.
- 4 CP&L assessed the impact of alternatively assuming an elevated release at a release height of
- 5 66 meters (top of the plant stack). The results of these sensitivity studies showed that the
- 6 elevated release produces about a 16 percent and 12 percent increase in population dose and
- the offsite economic cost risk, respectively (Progress Energy 2006). CP&L stated in the ER that using a ground level release is more realistic, given that the largest contributors to the release
- 9 consequences are SGTR and ISLOCA events, which do not release through the plant stack.

10 The NRC staff's review of the Level 2 IPE concluded that it addressed the most important 11 severe accident phenomena normally associated with large, dry containments, and identified no 12 significant problems or errors (NRC 1996). In response to an RAI on the changes to the Level 2 13 analysis since the IPE, CP&L stated that the MAAP input deck was updated to reflect the power 14 uprate and steam generator replacement, and confirmatory analyses were made to ensure that 15 existing Level 2 analyses were consistent with the revised plant configuration. However, the 16 methodology and approach used in the Level 2 PSA continues to be based on the IPE model. 17 Based on the NRC staff's review of the Level 2 methodology and the fact that the Level 2 model 18 was reviewed in more detail as part of the WOG peer review, the NRC staff concludes that the 19 Level 2 PSA provides an acceptable basis for evaluating the benefits associated with various

20 SAMAs.

As indicated in the ER, the reactor core radionuclide inventory used in the consequence

- 22 analysis was derived from the plant's safety analysis Table 15.0.9-1. In response to a request
- 23 for additional information, the licensee indicated that the current HNP Capital Long Range Plan
- 24 does not contain any projects that would substantially impact the plant-specific fuel burnup /
- 25 management as the plant is expected to be operated during the renewal period (including power
- 26 uprate). However, an Appendix K power uprate is planned that would cause only a 2 percent
- 27 increase in core fission product inventory.
- The NRC staff reviewed the process used by CP&L to extend the containment performance
- 29 (Level 2) portion of the PSA to an assessment of offsite consequences (essentially a Level 3
- 30 PSA). This included consideration of the source terms used to characterize fission product
- 31 releases for the applicable containment release categories and the major input assumptions
- 32 used in the offsite consequence analyses. The MACCS2 code was utilized to estimate offsite
- consequences. Plant-specific input to the code includes the source terms for each release
 category and the reactor core radionuclide inventory (both discussed above), site-specific
- 34 category and the reactor core radionucide inventory (both discussed above), site-specific
 35 meteorological data, projected population distribution within an 80-kilometer (50-mile) radius for
- 36 the year 2040, emergency evacuation modeling, and economic data. This information is
- 37 provided in Attachment E of the ER.

38 CP&L used site-specific meteorological data for the 2003 calendar year as input to the MACCS2 39 code. The development of the meteorological data is discussed in Section E.3.5 of the ER and

40 in response to an RAI (Progress Energy 2007a). The data were collected from the

1 meteorological tower located 1.1 miles northeast of the reactor complex, with the base of the 2 tower at approximately the plant grade level of 260 ft above main sea level. Data from 2001 3 through 2005 were also considered, but the 2003 data was chosen because results of a 4 MACCS2 sensitivity case comparing the use of 2001 to 2004 data indicated that the 2003 data 5 produced more conservative results, i.e., about a 5 percent increase in economic cost risk over 6 the 2005 data (Progress Energy 2007c). For instances where data were missing for brief 7 periods or were invalid, the data were developed based on either interpolation or substitution 8 using other onsite instruments or data from a nearby National Weather Service (NWS) or 9 Federal Aviation Administration (FAA) observation location, or from the Raleigh-Durham airport (RDU) data. For longer stability data loss periods, RDU wind direction, cloud cover and ceiling 10 11 height are used in conjunction with the time of day and time of year to derive a stability class. 12 Hourly radar-derived precipitation estimates were used to confirm that hourly values from RDU 13 are consistent at HNP or were adjusted according to the radar results (Progress Energy 2007a). 14 The NRC staff concludes that the use of the 2003 meteorological data in the SAMA analysis is 15 reasonable.

16 The population distribution the licensee used as input to the MACCS2 analysis was estimated 17 for the year 2040, based on the U.S. Census Bureau population data for 2000, as provided by 18 the SECPOP 2000 program (NRC 2003), the 2000 county-level census data (USCB 2000) and 19 state projections for the year 2030 (State of North Carolina 2005). The 2040 population was 20 adjusted to account for transient population. The 2000 and 2030 census data were used to 21 estimate the annual population growth rate. It was assumed that the growth rate would remain the same as the average rate projected between 2000 and 2030. The growth rate was derived 22 23 assuming an exponential growth. Using sector-specific population growth rates, projections 24 were made by extrapolating the 2030 sector population data to year 2040. A population 25 sensitivity case was performed by using a 30 percent uniform increase in population for all 26 sectors. The 30 percent population case showed about a 33 percent change in both population 27 dose and offsite economic cost risk. The NRC staff considers the methods and assumptions for 28 estimating population reasonable and acceptable for purposes of the SAMA evaluation.

- 29 The emergency evacuation model was modeled as a single evacuation zone extending out 16 30 kilometers (10 miles) from the plant. It was assumed that 95 percent of the population would 31 move at an average speed of approximately 1.2 meters per second with a delayed start time of 32 15 minutes (Progress Energy 2006). This assumption is conservative relative to the NUREG-33 1150 study (NRC 1990), which assumed evacuation of 99.5 percent of the population within the 34 emergency planning zone. A sensitivity analysis was performed in which the evacuation speed 35 was decreased by 50 percent. The result was a 24 percent increase in the total population dose 36 (Progress Energy 2007c). The NRC staff concludes that the evacuation assumptions and 37 analysis are reasonable and acceptable for the purposes of the SAMA evaluation.
- 38 Much of the site-specific economic data was provided from SECPOP2000 (NRC 2003) by
- 39 specifying the data for each of the counties surrounding the plant to a distance of 50 miles.
- 40 SECPOP2000 utilizes economic data from the 1997 Census of Agriculture (USDA 1998). In 41 addition, generic economic data that applied to the region as a whole were revised from the

Draft NUREG-1437, Supplement 33

- 1 MACCS2 sample problem input when better information was available. Some of this data was
- 2 adjusted using the consumer price index of 1.68. These revised parameters included the value
- 3 of farm and non-farm wealth.
- 4 Subsequent to the ER, several input/output problems related to use of the SECPOP2000 code
- 5 were identified. CP&L performed a re-analysis of the benefit estimates using corrected

6 input/output, and found that the overall results of the SAMA assessment were not affected. This

- 7 is discussed further in Section G.6.1.
- 8 The NRC staff concludes that the methodology used by CP&L to estimate the offsite
- 9 consequences for HNP provides an acceptable basis from which to proceed with an
- 10 assessment of risk reduction potential for candidate SAMAs. Accordingly, the NRC staff based
- 11 its assessment of offsite risk on the CDF and offsite doses reported by CP&L.

12 G.3 Potential Plant Improvements

13 The process for identifying potential plant improvements, an evaluation of that process, and the

14 improvements evaluated in detail by CP&L are discussed in this section.

15 G.3.1 Process for Identifying Potential Plant Improvements

- 16 CP&L's process for identifying potential plant improvements (SAMAs) consisted of the following17 elements:
- Review of the most significant basic events from the current plant-specific PSA,
- Review of potential plant improvements identified in the HNP IPE and IPEEE,
- Review of dominant fire areas from the fire analysis that could potentially reduce the associated fire risk,
- Review of Phase II SAMAs from license renewal applications for six other U.S. nuclear sites, and
- Review of other industry documentation discussing potential plant improvements.

Based on this process, an initial set of 22 potential SAMA candidates, referred to as Phase I
 SAMAs, was identified. In Phase I of the evaluation, CP&L performed a qualitative screening of
 the initial list of SAMAs and eliminated SAMAs from further consideration using the following
 criteria:

• The SAMA is not applicable at HNP due to design differences, or

December 2007 G-15 Draft NUREG-1437, Supplement 33

- 1
- The SAMA has estimated costs that would exceed the dollar value associated with
 completely eliminating all severe accident risk at HNP.

4 Based on this screening, 2 SAMAs were eliminated leaving 20 unique SAMAs for further 5 evaluation. The remaining SAMAs, referred to as Phase II SAMAs, are listed in Table E.5-4 of 6 the ER (Progress Energy 2006). In Phase II, a detailed evaluation was performed for each of 7 the 20 remaining SAMA candidates, as discussed in Sections G.4 and G.6 below. To account 8 for the potential impact of external events, the estimated benefits based on internal events were 9 multiplied by a factor of 2 except for those SAMAs specific to external events, since those 10 SAMAs address specific portions of the fire and seismic fire risk (in these cases, a separate 11 evaluation is used).

12 G.3.2 Review of CP&L's Process

13 CP&L's efforts to identify potential SAMAs focused primarily on areas associated with internal 14 initiating events, but also included explicit consideration of potential SAMAs for fire and seismic 15 events. The initial list of SAMAs generally addressed the accident sequences considered to be 16 important to CDF from functional, initiating event, and risk reduction worth perspectives at HNP, 17 and included selected SAMAs from prior SAMA analyses for other plants.

18 CP&L provided a tabular listing of the PSA basic events sorted according to their risk reduction worth (RRW) (Progress Energy 2006). SAMAs impacting these basic events would have the 19 20 greatest potential for reducing risk. CP&L used a RRW cutoff of 1.014, which corresponds to 21 about a 1.4-percent change in CDF given 100-percent reliability of the SAMA. This equates to a 22 benefit of approximately \$48,500 (after the benefits have been multiplied to account for external events). In response to an RAI, CP&L indicated that they had misinterpreted the function of the 23 24 PSA human action failure event "OPER-66 - Failure to locally operate the turbine-driven pump 25 after power failure" in the ER and that risk reduction opportunities related to OPER-66 could 26 have been missed in the SAMA identification process (Progress Energy 2007b). In their 27 response, CP&L demonstrated that the majority of OPER-66 risk is addressed by cost-beneficial 28 SAMA 8, therefore minimizing the impact of this error.

- 29 CP&L also provided and reviewed the LERF-based RRW events down to an RRW of 1.014.
- 30 CP&L correlated the basic events with highest risk importance in the Level 1 and 2 PSA with the
- 31 SAMAs evaluated in Phase I or Phase II, and showed that, with a few exceptions, all of the
- 32 significant basic events are addressed by one or more SAMAs (Progress Energy 2006). Of the
- basic events of high risk importance that are not addressed by SAMAs, each is closely tied to
- other basic events that had been addressed by one or more SAMAs.
- For a number of the Phase II SAMAs listed in the ER, the information provided did not
 sufficiently describe the proposed modification. Therefore, the NRC staff asked the licensee to

Draft NUREG-1437, Supplement 33 G-16

- 1 provide more detailed descriptions of the modifications for several of the Phase II SAMA
- candidates (NRC 2007). In response to the RAI (Progress Energy 2007b), CP&L provided more
 detailed information on the modifications for SAMAs 2, 4 and 8.
- 4 The NRC staff questioned CP&L about lower cost alternatives to some of the SAMAs evaluated 5 (NRC 2007), including:
- Changes to procedures to re-open 1SW-274 and 1SW-275 in order to re-establish an
 emergency service water (ESW) discharge pathway (a low cost alternative to SAMA 15,
 which involves logic changes)
- Use of portable generator to provide DC power to turbine-driven auxiliary feedwater
 (TDAFW) pump and selected instrumentation to extend the coping time in loss of
 alternating current power events (to power battery chargers only, and not the hydrostatic
 test pump as assumed in SAMA 1)
- 13 In response to the RAIs, CP&L addressed the suggested lower cost alternatives, some of which
- 14 are covered by an existing procedure or are addressed by other SAMAs (Progress Energy
- 15 2007a). This is discussed further in Section G.6.2.
- 16 Although the IPE did not identify any vulnerabilities, three potential enhancements to the plant, 17 procedures, and training at HNP were identified as part of the IPE process. These 18 enhancements included: (1) revision of operating procedures to provide explicit instructions for 19 locally aligning offsite AC power if the breakers fail to automatically actuate and cannot be 20 controlled from the main control room, (2) installation of instrumentation for improved battery 21 monitoring capability for detection of open circuits during battery charging, and (3) verification of 22 testing and maintenance procedures for the non-vital 125 VDC battery to ensure practices are 23 equivalent to the practices for the safety related batteries. CP&L noted that the first of these 24 enhancements had been implemented, and that the last had been verified to have already been
- 25 the plant practice, therefore requiring no plant changes.
- 26 The enhancement that has not been implemented at HNP is to install instrumentation for 27 improved battery monitoring capability. In the ER, CP&L noted that procedures have been implemented to mitigate the non-vital 125V DC battery failures (Progress Energy 2006). SAMA 28 29 2 is proposed as an alternative to this IPE enhancement, which would change the emergency 30 bus power supply from the unit auxiliary transformers (UATs) to the startup transformers 31 (SUTs). CP&L stated that this would eliminate the dependence on non-vital DC to swap power 32 supplies after a trip. The NRC staff requested CP&L to evaluate the costs and benefits 33 associated with the installation of instrumentation for improved battery monitoring capability 34 (NRC 2007). This results of this assessment are addressed in Section G.6.2.
- Based on this information, the NRC staff concludes that the set of SAMAs evaluated in the ER,
 together with those identified in response to NRC staff RAIs, addresses the major contributors
 to internal event CDF.

1 CP&L identified HNP-specific candidate SAMAs for external events using the HNP IPEEE. This 2 included reconsideration of any previously rejected or incompleted plant changes identified in 3 the IPEEE. A total of 3 SAMAs (one seismic- and two fire-related SAMAs) were identified to 4 address external events. As a result of the seismic portion of the IPEEE, thirteen items were 5 found to have minor interaction, housekeeping, or maintenance issues, mostly related to 6 missing or broken anchorage parts. Six additional items were found to be improperly secured 7 requiring alternate means of anchoring. CP&L indicates that all of these items have been 8 addressed (Progress Energy 2006). Some equipment was not able to be screened from further 9 review using only the information obtained from the plant walkdown and a review of design 10 documentation. Sixteen such items were identified and further evaluated to determine if the 11 equipment had HCLPF capacities of 0.30g or higher. The HNP seismic IPEEE showed that the 12 high confidence low probability of failure (HCLPF) values for all SSCs were greater than the 13 0.3g review level earthquake except for the RHR heat exchangers, which had a HCLPF value of 14 0.29g. Although CP&L considers it likely that the RHR heat exchangers could be shown to have 15 a HCLPF value sufficient for the RLE, given the importance of loss of RHR events, CP&L 16 included a candidate SAMA to increase the seismic capacity of these components, i.e., SAMA 17 22 - install upper lateral restraints on the RHR heat exchangers. CP&L noted that some 18 electrical relays could not be assigned a HCLPF value of 0.3g during the IPEEE seismic 19 equipment analysis but that a subsequent seismic qualification test showed that the relays 20 exceeded the RLE requirements by a factor of 2.4 (Progress Energy 2006). Based on the 21 licensee's efforts to identify and address seismic outliers and the expected cost associated with 22 further seismic risk analysis and potential plant modifications, the NRC staff concludes that the 23 opportunity for seismic-related SAMAs has been adequately explored and that it is unlikely that 24 there are any cost-beneficial, seismic-related SAMA candidates.

2 subsequently implemented. This enhancement was to incorporate procedure changes that 3 require the operators to check the status of the power operated relief valves (PORVs) after 4 transfer to the alternate control panel, and to close the associated block valve if a PORV is 5 stuck open in fire-induced Main Control Room evacuation scenarios. CP&L stated that this 6 enhancement has been implemented, but has not been credited in the IPEEE fire CDF. 7 Nevertheless, the licensee further considered potential SAMAs for fire and identified two 8 opportunities for additional reduction of fire risk, specifically, SAMA 1 - Install a permanent 9 hydrostatic test pump and a 480V AC generator such that the pump can be rapidly aligned to 10 provide seal injection in an SBO and provide power to the "B" battery chargers to eliminate the need to operate the turbine-driven AFW pump after battery depletion, and SAMA 8 - Provide the 11 12 capability to align a direct feed to the B3-SB transformer and to align the "C" charging/safety 13 injection pump (CSIP) for seal injection. The NRC staff concludes that the opportunity for firerelated SAMAs has been adequately explored and that it is unlikely that there are additional 14 15 potentially cost-beneficial, fire-related SAMA candidates.

The HNP fire IPEEE identified one opportunity for improvement related to fire events that was

- 16 The NRC staff notes that the set of SAMAs submitted is not all inclusive, since additional,
- 17 possibly even less expensive, design alternatives can always be postulated. However, the NRC
- 18 staff concludes that the benefits of any additional modifications are unlikely to exceed the
- benefits of the modifications evaluated and that the alternative improvements would not likely
- 20 cost less than the least expensive alternatives evaluated, when the subsidiary costs associated
- 21 with maintenance, procedures, and training are considered.
- 22 The NRC staff concludes that CP&L used a systematic and comprehensive process for
- 23 identifying potential plant improvements for HNP, and that the set of potential plant
- 24 improvements identified by CP&L is reasonably comprehensive and therefore acceptable. This
- 25 search included reviewing insights from the plant-specific risk studies and reviewing plant
- 26 improvements considered in previous SAMA analyses. While explicit treatment of external
- events in the SAMA identification process was limited, it is recognized that the prior
- implementation of plant modifications for seismic and fire events and the absence of external
- 29 event vulnerabilities reasonably justifies examining primarily the internal events risk results for
- 30 this purpose.

1

31 G.4 Risk Reduction Potential of Plant Improvements

- 32 CP&L evaluated the risk-reduction potential of the 20 remaining SAMAs that were applicable to
- 33 HNP. The SAMA evaluations were performed using realistic assumptions with some
- 34 conservatism. On balance, such calculations overestimate the benefit and are conservative.
- 35 For most of the SAMAs, CP&L used model re-quantification to determine the potential benefits.
- 36 The CDF and population dose reductions were estimated using the 2005 version of the HNP
- 37 PSA model (MOR2005). The changes made to the model to quantify the impact of the SAMAs
- are detailed in Section E.6 of Attachment E to the ER. Table G-5 lists the assumptions
- 39considered to estimate the risk reduction for each of the evaluated SAMAs, the estimated riskDecember 2007G-19Draft NUREG-1437, Supplement 33

1 reduction in terms of percent reduction in CDF and population dose, and the estimated total

2 benefit (present value) of the averted risk. The estimated benefits reported in Table G-5 reflect

3 the combined benefit in both internal and external events. The determination of the benefits for

4 the various SAMAs is further discussed in Section G.6.

5 The NRC staff questioned the assumptions used in evaluating the benefits or risk reduction

6 estimates of certain SAMAs provided in the ER (NRC 2007). For example, for SAMA 6,

7 Waterproof motor operators for valves 1SW-274 and 1SW-275 to mitigate floods caused by

8 service water line breaks, the NRC staff requested the bases of the assumption that failure to

9 mitigate specific flood scenarios has a failure probability of 1.0E-02 following SAMA

10 implementation. In response, CP&L showed that the averted cost risk for SAMA 6 varies by

only a small amount over the range of failure probabilities from 0.0 to 0.1. In order to show that the results of this SAMA evaluation are not sensitive to the human error probability used in the

13 modeling process, CP&L re-performed the cost benefit analysis assuming no credit for isolation

14 maximum flow breaks and a failure probability of 0.1 for non-maximum flow breaks. SAMA 6 is

15 not cost-beneficial even when uncertainties are considered. The NRC staff considers the

16 assumptions, as clarified, to be reasonable and acceptable for purposes of the SAMA

17 evaluation.

18 For those SAMAs that address both fire events and internal events (i.e., SAMAs 1 and 8), the

19 internal events risk reduction was directly assessed and combined with the estimated risk

20 reduction in fire events. For the fire events portion, CP&L reduced the total external events

21 benefit used in the SAMA 1 and 8 calculations by excluding the risk contribution of SGTR and

22 interfacing-systems LOCA. The IPEEE fire analysis was then used to identify the fraction of the

23 fire risk that could be eliminated by potential enhancements in various fire areas. The product

24 of the reduced external events benefit, the fraction of the fire risk eliminated and the estimated

reliability of each proposed SAMA was used to determine the cost-risk of these SAMAs. In

response to an RAI on excluding the contribution of SGTR and interfacing-systems LOCA,

27 CP&L demonstrated that if the method of multiplying the internal events averted cost-risk by a

factor of 2 is used, then SAMA 1 (which was not cost-beneficial in the ER) remains not costbeneficial and SAMA 8 (which was east beneficial in the ER) is no langer part beneficial

beneficial, and SAMA 8 (which was cost-beneficial in the ER) is no longer cost-beneficial.
 CP&L stated that the original conclusions of the ER submittal are believed to be the most

31 appropriate for these SAMAs.

32 For the internal events portion of these SAMAs 1 and 8, one of the elements of the PSA that

33 was adjusted to evaluate the benefit of these SAMAs was the human action failure basic event

34 OPER-66. As previously discussed, CP&L discovered that they had misinterpreted the function

35 of OPER-66 in the ER. In CP&L's response to an RAI, they demonstrated that the

36 misinterpretation of OPER-66 resulted in an optimistic representation of SAMA 1 and had no

37 impact on the conclusions regarding SAMA 8 (Progress 2007b).

38 For the SAMA that specifically addresses seismic events (i.e., SAMA 22 - Installation of upper

lateral restraints on the RHR heat exchangers), CP&L assumed that 100 percent of the non-fire
 external events contributions are due to seismic events, 25 percent of the total seismic risk is

Draft NUREG-1437, Supplement 33

- 1 attributable to the RHR heat exchangers, and the lateral restraints are 100 percent effective at
- 2 preventing seismically induced failure. This SAMA was assumed to have no additional benefits
- 3 in internal events.
- 4 The NRC staff has reviewed CP&L's bases for calculating the risk reduction for the various plant
- 5 improvements and concludes that the rationale and assumptions for estimating risk reduction
- 6 are reasonable and generally conservative (i.e., the estimated risk reduction is higher than what
- 7 would actually be realized). Accordingly, the NRC staff based its estimates of averted risk for
- 8 the various SAMAs on CP&L's risk reduction estimates.

9 G.5 Cost Impacts of Candidate Plant Improvements

10 CP&L estimated the costs of implementing the 20 candidate SAMAs through the application of 11 engineering judgement and use of other licensees' estimates for similar improvements. The 12 cost estimates conservatively did not include the cost of replacement power during extended 13 outages required to implement the modifications, nor did they include contingency costs

14 associated with unforeseen implementation obstacles. In response to a request for additional

15 information, the licensee indicated that the cost estimates provided in the ER also did not

16 account for inflation, which is considered another conservatism (Progress Energy 2007a).

17 The NRC staff reviewed the bases for the licensee's cost estimates (presented in Section E.6 of 18 Attachment E to the ER). For certain improvements, the NRC staff also compared the cost 19 estimates to estimates developed elsewhere for similar improvements, including estimates 20 developed as part of other licensees' analyses of SAMAs for operating reactors and advanced 21 light-water reactors. In response to an RAI requesting a more detailed description of the 22 changes associated with SAMA 2,4 and 8, CP&L provided additional information detailing the 23 analysis, procedure changes and modifications included in the cost estimated of each 24 improvement (Progress 2007b). The NRC staff reviewed the costs and found them to be 25 reasonable, and generally consistent with estimates provided in support of other plants' 26 analyses.

- 27 The NRC staff concludes that the cost estimates provided by CP&L are sufficient and
- 28 appropriate for use in the SAMA evaluation.

D (a)
Ň
for
sis
aly
An
ing
een
Scr
efit
Ben
st I
ő
SAMA
SA
с. С.
ole (
Tab

SAMA	Assumptions	% Risk Reduction	eduction	Total Benefit Using 3%	Cost (\$)
		CDF	Population Dose	Discount Rate ^(b) (\$)	
1 - Install a permanent, hydrostatic test pump (or alternate pump) with 480V AC generator for seal injection and to provide power to the "B" battery chargers ^(c)	Internal Events: Set a new basic event for failure of alternate seal injection to 0.1, and reduce operator failure to align 480V AC generator to the battery charger by 50 percent	33	G	235,000	
	Fire Events: Eliminate 90 percent of the CDF for all applicable fire scenarios, not including SGTR and ISLOCA	32 [based on 39.4x.9x8.26 e-6/9.24e-6	4 [based on 39.4x.9x3.2 5/28.97]	155,000	
	Combined			390,000	1,000,000
 2 – Change 1D and 1E Buses to be normally aligned to an off-site power source 	Eliminate loss of non-vital 125V DC power as contributors to failures of buses 1D and 1E, and to failure of providing power to emergency buses 1A-SA and 1B-	2	-	59,000	200,000
3 – Increase capacity of containment fan coolers for heat removal when RHR cooling unavailable and provide sump suction for HPSI	Include credit for injection and RHR heat removal, add event (with failure probability of 1E-2) for new sump suction line and booster pump for CSIPs	7	$\overline{\mathbf{v}}$	34,000	565,000
4 – Develop procedures for RWST makeup using firewater and boric acid addition [see response to RAI 6.a.i]	Include credit for makeup in SGTR events by charging the corresponding sequence flag of the relevant contributions to 1E-1	٢	-	62,000	150,000

SAMA	Assumptions	% Risk F	% Risk Reduction	Total Benefit Using 3%	Cost (\$)
		CDF	Population Dose	Discount Rate ^(b) (\$)	
6 – Waterproof motor operators for valves 1SW-274 and 1SW- 275	Reduce the flooding initiating event frequency by two orders of magnitude	œ	7	110,000	150,000
7 – Passive secondary side cooling system	Create event with failure probability of 1E-2 to represent operation of passive secondary side heat removal system	14	-	82,000	1,700,000
8 – Provide the capability to align a direct feed to the 1B3-SB transformer to preclude battery depletion and to provide alternate seal cooling by	Internal Events: Create event with failure probability of 0.1 for operator error when diagnosing and aligning the alternate seal cooling	ىي ا	2	22,000	
injection ^(c)	Fire Events: Eliminate all of the CDF for all applicable fire scenarios, not including SGTR and ISLOCA	57,[based on (63.4 x 8.26e-6) / 9.24e-6]	7,[based on (63.4x3.25) / 28.97]	280,000	
	Combined			300,000	300,000
9 – Proceduralize actions to open EDG room doors and implement portable fans on loss of HVAC	Changed probability of events representing the major contributors to loss of EDG HVAC to 0	7	-	94,000	70,000
10 – Install a main control room power interrupt switch for alternate SCRAM capability	Reduced probability for event representing the conditions under which the control room trip action is not possible by two orders of magnitude	N	$\overline{\mathbf{v}}$	11,000	50,000

Table G-5. SAMA Cost Benefit Screening Analysis for $\mathsf{HNP}^{(a)}$

December 2007

2

G-23

IA Cost Benefit Screening Analysis for HNP ^(a)
SAMA
Table G-5.

SAMA	Assumptions	% Risł	% Risk Reduction	Total Benefit	Cost (\$)
				Using 3%	
		CDF	Population Dose	Discount Rate ^(b) (\$)	
11 – Automate emergency boration initiation	Changed probability for event representing manual emergency boration operation from 1 to 0	7	<u>v</u>	8,000	400,000
12 – Waterproof motor operators for valves 1SW-39 and 40 and add sump level indication for the 216 foot level to the MCR	Reduce the flooding initiating event frequency by two orders of magnitude	4	-	61,000	275,000
13 – Waterproof motor operators for valves 1SW-39 and 40, add sump level indication in the MCR, and add logic and sensors to trip NSW pumps on high water level in the Service Water Pipe Tunnel and the RAB	Reduce the initiating event frequency for flood scenario 1/2/5 by a multiplicative of 5E-3	ω	N	110,000	225,000
14 – Provide alternate AFW suction	Include credit for alignment of ESW to the AFW pump suction lines in non-ATWS conditions to represent existing procedures and equipment		NOT ES	NOT ESTIMATED	
15 – Change logic for valves 1SW-274 and 275 to prevent loss of discharge path	Eliminate the risk contribution from common cause failure involving valves 1SI-107 and 1SI-3	7	7	98,000	250,000
16 – AMSAC backup to RPS scram	Include existing AMSAC logic in the logic with the operator action for manually tripping the reactor given RPS failure	-	v	5,000	400,000

December 2007

1

SAMA	Assumptions	% Risk R	% Risk Reduction	Total Benefit Using 3% Discount	Cost (\$)
		CDF	Population Dose	Rate ^(b) (\$)	
17 – Replace 2 of the 5 high pressure injection valves with an alternate type of valve	Eliminate the risk contribution from common cause failure involving valves 1SI- 107 and 1SI-3	N	~	60,000	500,000
18 – Proceduralize alignment of HHSI to the RHR heat exchangers during injection phase	Create new event with failure probability of 1E-1 to represent operator action governing the alignment if the unisolated suction path and assume that alignment can be performed in time to prevent seal damage given failure of the normally	0	-	40,000	175,000
 19 – Replace "A" and "B" instrument air compressors with 100 percent capacity compressors 	Changed logic such that either the A or B (as opposed to both A and B) air compressor could carry the balance of plant loads to maintain the plant on-line and avoid a plant trip	7	7	9,000	50,000
21 – Swing 6.9kV AC EDG	Eliminate the risk contribution from failures that could be mitigated by availability of a swing EDG (all LOOP contributors, loss of bus contributors and failure combinations including EDG start and run failures)	31	G	410,000	3,400,000

P ^(a)
for HN
for
/sis
nalys
g A
creening An
cree
it Scr
enefi
st Ben
Cos
AA 0
SAMA Cos
le G-5
abl
-

CDF 22 – Install upper lateral restraints Eliminate all seismically-induced 4 on the RHR heat exchangers ^(c) failures of RHR heat exchangers	% Risk Reduction	Total Benefit	Cost (\$)
Eliminate all seismically-induced failures of RHR heat exchangers		Using 3%	
	Population Dose	Discount Rate ^(b) (\$)	
	4	75,000	350,000

(a) SAMAs in bold are potentially cost beneficial

(b) Estimated benefits reflect revised values provided after correction of SECPOP2000 economic data file errors (Progress Energy 2007d)

2 (c) Estimated benefits are derived from information provided in the ER (Progress Energy 2006) and are stated as a percentage reduction of risk from external events.

2 G.6 Cost-Benefit Comparison

3 CP&L's cost-benefit analysis and the NRC staff's review are described in the following sections.

4 G.6.1 CP&L's Evaluation

5 The methodology used by CP&L was based primarily on NRC's guidance for performing cost-

- 6 benefit analysis, i.e., NUREG/BR-0184, *Regulatory Analysis Technical Evaluation Handbook*
- 7 (NRC 1997a). The guidance involves determining the net value for each SAMA according to
- 8 the following formula:

9 Net Value = (APE + AOC + AOE + AOSC) - COE, where

- 10 APE = present value of averted public exposure (\$)
- 11 AOC = present value of averted offsite property damage costs (\$)
- 12 AOE = present value of averted occupational exposure costs (\$)
- 13 AOSC = present value of averted onsite costs (\$)
- 14 COE = cost of enhancement (\$)
- 15 If the net value of a SAMA is negative, the cost of implementing the SAMA is larger than the
- benefit associated with the SAMA and it is not considered cost-beneficial. CP&L's derivation of
 each of the associated costs is summarized below.
- 18 Revision 4 of NUREG/BR-0058 states that two sets of estimates should be developed: one at 3
- 19 percent and one at 7 percent (NRC 2004). CP&L provided both sets of estimates (Progress
- 20 Energy 2006).

21 Averted Public Exposure (APE) Costs

- 22 The APE costs were calculated using the following formula:
- 23 APE = Annual reduction in public exposure (Δ person-rem per year)
- 24 x monetary equivalent of unit dose (\$2000 per person-rem)

December 2007

1

1x present value conversion factor (15.04 based on a 20-year period with a 3-2percent discount rate).

3 As stated in NUREG/BR-0184 (NRC 1997a), it is important to note that the monetary value of

4 the public health risk after discounting does not represent the expected reduction in public

health risk due to a single accident. Rather, it is the present value of a stream of potential
losses extending over the remaining lifetime (in this case, the renewal period) of the facility.

7 Thus, it reflects the expected annual loss due to a single accident, the possibility that such an

8 accident could occur at any time over the renewal period, and the effect of discounting these

9 potential future losses to present value. For the purposes of initial screening, which assumes

10 elimination of all severe accidents due to internal events, CP&L calculated an APE of

- 11 approximately \$871,000 for the 20-year license renewal period.
- 12 <u>Averted Offsite Property Damage Costs (AOC)</u>
- 13 The AOCs were calculated using the following formula:
- 14 AOC = Annual CDF reduction
- 15 x offsite economic costs associated with a severe accident (on a per-event basis)
- 16 x present value conversion factor.

17 For the purposes of initial screening which assumes all severe accidents due to internal events

18 are eliminated, CP&L calculated an annual offsite economic risk of about \$43,000 based on the

19 Level 3 risk analysis. This results in a discounted value of approximately \$647,000 for the 20-

- 20 year license renewal period.
- 21 Averted Occupational Exposure (AOE) Costs
- 22 The AOE costs were calculated using the following formula:
- 23 AOE = Annual CDF reduction
- 24 x occupational exposure per core damage event
- 25 x monetary equivalent of unit dose
- 26 x present value conversion factor.
- 27 CP&L derived the values for averted occupational exposure from information provided in

28 Section 5.7.3 of the regulatory analysis handbook (NRC 1997a). Best estimate values provided

for immediate occupational dose (3300 person-rem) and long-term occupational dose (20,000

30 person-rem over a 10-year cleanup period) were used. The present value of these doses was

31 calculated using the equations provided in the handbook in conjunction with a monetary

Draft NUREG-1437, Supplement 33 G-28

- 1 equivalent of unit dose of \$2000 per person-rem, a real discount rate of 3 percent, and a time
- 2 period of 20 years to represent the license renewal period. For the purposes of initial screening,
- 3 which assumes all severe accidents due to internal events are eliminated, CP&L calculated an
- 4 AOE of approximately \$5,700 for the 20-year license renewal period.

5 <u>Averted Onsite Costs</u>

- 6 Averted onsite costs (AOSC) include averted cleanup and decontamination costs and averted
- 7 power replacement costs. Repair and refurbishment costs are considered for recoverable
- 8 accidents only and not for severe accidents. CP&L derived the values for AOSC based on
- 9 information provided in Section 5.7.6 of NUREG/BR-0184, the regulatory analysis handbook
- 10 (NRC 1997a).
- 11 CP&L divided this cost element into two parts the onsite cleanup and decontamination cost,
- also commonly referred to as averted cleanup and decontamination costs, and the replacementpower cost.
- 14 Averted cleanup and decontamination costs (ACC) were calculated using the following formula:
- 15 ACC = Annual CDF reduction
- 16 x present value of cleanup costs per core damage event
- 17 x present value conversion factor.
- 18 The total cost of cleanup and decontamination subsequent to a severe accident is estimated in
- 19 NUREG/BR-0184 to be 1.3×10^9 (discounted over a 10-year cleanup period). This value is
- 20 integrated over the term of the proposed license extension. For the purposes of initial
- 21 screening, which assumes all severe accidents due to internal events are eliminated, CP&L
- 22 calculated an ACC of approximately \$180,000 for the 20-year license renewal period.
- 23 Long-term replacement power costs (RPC) were calculated using the following formula:
- 24 RPC = Annual CDF reduction
- 25 x present value of replacement power for a single event
- 26 x factor to account for remaining service years for which replacement power is required
- 27 x reactor power scaling factor
- 28 CP&L based its calculations on the EPU value of 900 megawatt electric (MWe), which is the

current electrical output for HNP. Therefore, CP&L applied a power scaling factor of 900/910 to

- 30 determine the replacement power costs. For the purposes of initial screening, which assumes
- 31 all severe accidents due to internal events are eliminated, CP&L calculated an RPC of

1 approximately \$50,000 and an AOSC of approximately \$230,000 for the 20-year license

2 renewal period.

3 Using the above equations, CP&L estimated the total present dollar value equivalent associated

4 with completely eliminating severe accidents due to internal events at HNP to be about \$1.75M.

5 Use of a multiplier of two to account for external events increases the value to \$3.5M and

6 represents the dollar value associated with completely eliminating all internal and external event

7 severe accident risk at HNP, also referred to as the Modified Maximum Averted Cost Risk

8 (MMACR).

9 <u>CP&L's Results</u>

10 If the implementation costs for a candidate SAMA exceeded the calculated benefit, the SAMA

11 was considered not to be cost-beneficial. In the baseline analysis contained in the ER, (using a

12 3 percent discount rate), CP&L identified one potentially cost-beneficial SAMAs. The potentially

- 13 cost-beneficial SAMA is:
- SAMA 9 Proceduralize actions to open emergency diesel generator (EDG) room doors and implement portable fans on loss of heating ventilation and air-conditioning (HVAC).

16 CP&L performed additional analyses to evaluate the impact of parameter choices and 17 uncertainties on the results of the SAMA assessment (Progress Energy 2006). Using a 7

18 percent discount rate, SAMA 9 would not be cost-beneficial. If the benefits (based on a 3

19 percent discount rate) are increased by a factor of 1.5 to account for uncertainties, SAMA 9 plus

20 two additional SAMA candidates were determined to be potentially cost-beneficial:

- SAMA 6 Waterproof motor operators for valves 1SW-274 and 1SW-275 to mitigate
 floods caused by service water line breaks
- SAMA 8 Provide the capability to align a direct feed to the 1B3-SB transformer to
 preclude battery depletion, and to align the "C" charging/safety injection pump (CSIP) for
 seal injection

26 Subsequent to the ER, three problems related to use of the SECPOP2000 code were identified. 27 These deal with: (1) a formatting error in the regional economic data block text file generated by 28 SECPOP2000 for input to MACCS2 which results in MACCS2 mis-reading the data, (2) an error 29 associated with the formatting of the COUNTY97.DAT economic database file used by 30 SECPOP2000 which results in SECPOP2000 processing incorrect economic and land use data, 31 and (3) gaps in the numbered entries in the COUNTY97.DAT economic database file which 32 result in any county beyond county number 955 being handled incorrectly in SECPOP2000. 33 CP&L provided revised benefit estimates using corrected input to MACCS2 (Progress Energy 34 2007d). The correction of the identified problems resulted in an increase in the maximum 35 averted cost risk of about 14 percent, and a change in the estimated benefits for the various SAMAs ranging from a 10 percent reduction in benefits to a 14 percent increase in benefits. 36

Draft NUREG-1437, Supplement 33

- 1 This correction resulted in no change to the Phase I screening results, and resulted in no
- 2 additional SAMAs becoming potentially cost-beneficial in either the baseline analysis or the
- 3 uncertainty analysis. Thus, the overall results of the SAMA assessment were not affected.
- 4 The potentially cost-beneficial SAMAs and CP&L's plans for further evaluation of these SAMAs 5 are discussed in more detail in Section G.6.2.

6 G.6.2 Review of CP&L's Cost-Benefit Evaluation

- The cost-benefit analysis performed by CP&L was based primarily on NUREG/BR-0184 (NRC
 1997a) and was implemented consistent with this guidance.
- 9 To account for external events, CP&L multiplied the internal event benefits by a factor of 2, and
- 10 for each SAMA, except those SAMAs that specifically address external events (i.e., SAMAs 1,
- 11 8, and 22). Doubling the benefit for these SAMAs is not appropriate since these SAMAs are
- 12 specific to external events or, as in the case for the two fire-related SAMAs, have a targeted
- 13 external event impact and would be underestimated if calculated using the doubling approach.
- 14 Although the CDF from external events is a factor of 1.4 greater than the CDF for internal
- events, given the licensee's demonstration of conservatism in the external events CDF, and the
 licensee's demonstration that use of a higher multiplier would not affect the SAMA screening,
- 17 the NRC staff agrees that the factor of 2 multiplier for external events is reasonable.
- 18 CP&L considered the impact that possible increases in benefits from analysis uncertainties
- 19 would have on the results of the SAMA assessment. In the ER, CP&L presents the results of an
- 20 uncertainty analysis of the internal events CDF which indicates that the 95th percentile value is
- 21 a factor of 1.5 times the mean CDF. CP&L reexamined the initial set of SAMAs to determine if
- 22 any additional Phase I SAMAs would be retained for further analysis if the benefits (and
- 23 Modified Maximum Averted Cost-Risk) were increased by a factor of 1.5. One such Phase I
- 24 SAMA was identified: SAMA 20 Install alternative high pressure system. However, based on
- further consideration of the limited benefit of eliminating the events addressed by this SAMA,
- 26 CP&L concluded that this SAMA would not be cost-beneficial even if it were completely reliable.
- 27 The specific rationale is provided in Section E.7.2.1 of the ER.
- 28 CP&L also considered the impact on the Phase II screening if the estimated benefits were
- 29 increased by a factor of 1.5 (in addition to the factor of 2 multiplier for external events). Two
- 30 additional SAMAs became cost-beneficial in CP&L's analysis (SAMAs 6 and 8, as described
- 31 above). Although not cost-beneficial in the baseline analysis, CP&L included these two SAMAs
- 32 within the set of potentially cost-beneficial SAMAs that they intend to examine further for
- implementation.
- 34 CP&L did not develop a cost-risk analysis for the Phase II SAMA 14 Alternate Auxuliary
- 35 Feedwater (AFW) suction. In the ER, CP&L noted that the costs and benefits were not
- 36 quantified for SAMA-14 because once existing procedures and equipment for the Emergency

1 Service Water (ESW) to AFW suction line were credited, most condensate storage tank flow

- 2 path failures were eliminated. Any flow path failure which remained had RRW values of 1.0.
- 3 Therefore, the benefits and costs of this SAMA was not evaluated.

4 The NRC staff noted that for certain SAMAs considered in the ER, there may be alternatives 5 that could achieve much of the risk reduction at a lower cost. The NRC staff asked the licensee 6 to evaluate several lower cost alternatives to the SAMAs considered in the ER, including 7 SAMAs that had been found to be potentially cost-beneficial at other PWR plants. These 8 alternatives were: (1) changes to procedures to re-open 1SW-274 and 1SW-275 in order to re-9 establish an ESW discharge pathway, (2) the use of a portable generator to provide DC power 10 to the TDAFW pump and selected instrumentation to extend the coping time in loss of AC power events, and (3) installation of instrumentation for improved battery monitoring capability (NRC 11 12 2007). CP&L provided a further evaluation of these alternatives, as summarized below.

- 13 Changes to procedures to re-open 1SW-274 and 1SW-275 (a low cost alternative to 14 SAMA 15, which involves logic changes) - No credit can be given for this proposed 15 SAMA due to the limited time window. The cooling requirements of the EDG necessitate 16 that the valves be re-opened very quickly. Clearing or bypassing the safety injection 17 signal would be required before the valves could be re-opened. The cooling flow would 18 be further delayed by the time required to operate the valves and the time for the valves 19 to stroke. These time constraints would prevent cooling flow to the EDG before damage 20 would occur.
- 21 Use of portable generator to provide DC power to TDAFW pump and selected • 22 instrumentation to extend the coping time (a low cost alternative to SAMA 1, which 23 involves also powering a hydrostatic test pump) - Based on a bounding analysis in which 24 the human error probability for TDAFW control was set to zero, this proposed SAMA 25 provides limited benefit and is not cost-beneficial even when considering uncertainties. 26 One of the elements of the PSA that was adjusted to evaluate the benefit of this 27 proposed improvement was the human action failure basic event OPER-66 (Progress 28 2007a). As previously discussed, CP&L discovered that it had misinterpreted the 29 function of OPER-66. In CP&L's response to an RAI, they stated that the 30 misinterpretation of OPER-66 had a significant impact on the estimated benefit 31 associated with this improvement. As a result, CP&L provided a revised assessment of this improvement which resulted in an averted cost-risk of \$48,000 and a cost of 32 implementation of \$100,000. If the 95th percentile results are used, the averted cost-risk 33 increases to \$72,000. These results demonstrate that the enhancement is still not cost-34 35 beneficial (Progress 2007b).
- Installation of instrumentation for improved battery monitoring capability, especially for detection of open circuit faults while the bus is carried by the battery charger This improvement provides minimum benefit as there is a connection between the non-vital 125 VDC battery and the bus, precluding an "open circuit fault". In addition, there are periodic proceduralized checks, and main control room alarms related to the non-vital

Draft NUREG-1437, Supplement 33

battery charger, which would identify a loss of charge on the battery. As a bounding
 analysis shows that elimination of all non-vital DC system failures would achieve a
 smaller benefit than the minimum cost of SAMAs requiring a hardware change, this
 proposed SAMA is not cost-beneficial.

5 The NRC staff notes that the three potentially cost-beneficial SAMAs 6, 8, and 9 identified in 6 either CP&L's baseline analysis, or uncertainty analysis, are included within the set of SAMAs 7 that CP&L will consider for implementation.

8 The NRC staff concludes that, with the exception of the potentially cost-beneficial SAMAs 9 discussed above, the costs of the SAMAs evaluated would be higher than the associated

10 benefits.

11 G.7 Conclusions

CP&L compiled a list of 22 SAMAs based on a review of the most significant basic events from
 the current plant-specific PSA, insights from the plant-specific IPE and IPEEE, Phase II SAMAs

14 from license renewal applications for other plants, and review of other industry documentation.

15 An initial screening removed SAMA candidates that (1) were determined not applicable to the

16 HNP design, or (2) had estimated costs that would exceed the dollar value associated with

17 completely eliminating all severe accident risk at HNP. Based on this screening, 2 SAMAs were

18 eliminated leaving 20 candidate SAMAs for evaluation.

19 For the remaining SAMA candidates, more detailed evaluation was performed as shown in

20 Table G-5. The cost-benefit analyses in the ER showed that one SAMA candidate was

21 potentially cost-beneficial in the baseline analysis (SAMA 9). CP&L performed additional

22 analyses to evaluate the impact of parameter choices and uncertainties on the results of the

23 SAMA assessment. As a result, two additional SAMAs (SAMAs 6 and 8) were identified as

24 potentially cost-beneficial. CP&L has indicated that all three potentially cost-beneficial SAMAs

25 (6, 8, and 9) will be considered for implementation at HNP.

The NRC staff reviewed the CP&L analysis and concludes that the methods used and the implementation of those methods were sound. The treatment of SAMA benefits and costs support the general conclusion that the SAMA evaluations performed by CP&L are reasonable and sufficient for the license renewal submittal. Although the treatment of SAMAs for external events was somewhat limited, the likelihood of there being cost-beneficial enhancements in this area was minimized by improvements that have been realized as a result of the IPEEE process, and inclusion of a multiplier to account for external events.

The NRC staff agrees with CP&L's identification of areas in which risk can be further reduced in a cost-beneficial manner through the implementation of the identified, potentially cost-beneficial

35 SAMAs. Given the potential for cost-beneficial risk reduction, the NRC staff agrees that further

- 1 evaluation of these SAMAs by CP&L is warranted. However, these SAMAs do not relate to
- 2 adequately managing the effects of aging during the period of extended operation. Therefore,
- 3 they need not be implemented as part of license renewal pursuant to Title 10 of the Code of
- 4 *Federal Regulations*, Part 54.

5 G.8 References

Carolina Power & Light (CP&L). 1993. Letter from W. R. Robinson, HNP to U.S. Nuclear Regulatory Commission Document Control Desk. Subject: Shearon Harris Nuclear Power Plant Docket No. 50-400/License No. NPF-63 Submittal of Individual Plant Examination (IPE). August 20, 1993.

Carolina Power & Light (CP&L). 1995. Letter from W. R. Robinson, HNP to NRC Document Control Desk. Subject: Shearon Harris Nuclear Power Plant Docket No. 50-400/License No. NPF-63 Response to Generic Letter 88-20. Supplement 4 - Individual Plant Examination of External Events (IPEEE). June 30, 1995.

Electric Power Research Institute (EPRI). 1991. *A Methodology for Assessment of Nuclear Power Plant Seismic Margins*, Revision 1. EPRI Report NP-6041-SL.

Progress Energy Carolinas, Inc. (Progress Energy). 2006 *Licensee's Environmental Report–Operating License Renewal Stage, Shearon Harris Nuclear Plant.* November, 2006.

Progress Energy Carolinas, Inc. (Progress Energy). 2007a. *Response to Request Additional Information Regarding Severe Accident Mitigation Alternative for Shearon Harris Nuclear Power Plant.* May 10, 2007.

Progress Energy Carolinas, Inc. (Progress Energy). 2007b. *Documentation of Changes to Severe Accident Mitigation Analysis for Shearon Harris Nuclear Power Plant License Renewal Application*. August 27, 2007.

Progress Energy Carolinas, Inc. (Progress Energy). 2007c. E-mail from J. Kozyra to S. Hernandez-Quinones, Subject: SAMA Sensitivity Analysis Regarding Shearon Harris Relicensing, October 2, 2007.

Progress Energy Carolinas, Inc. (Progress Energy). 2007d. *Impact of Errors in the* SECPOP2000 Computer Code on the Severe Accident Mitigation Alternatives Analysis for Shearon Harris Nuclear Power Plant License Renewal. October 5, 2007.

State of North Carolina. 2005. "Population Overview: 2000-2030." State Demographics Unit. http://demog.state.nc.us/demog/pop0030.xls. May 25, 2006

U.S. Census Bureau (USCB). 2000. Census 2000 Redistricting Data (P.L. 94-171) Summary File and 1990 Census. Table 1 – Counties in Alphabetical Sort within State, 1990 and 2000 Population, Numeric and Percent Change: 1990 to 2000. April 2, 2001. Available online at: http://www.census.gov/population/cen2000/phc-t4/tab01.xls

U.S. Department of Agriculture (USDA). 1998. 1997 Census of Agriculture, National Agriculture Statistics Service, 1998. Available online at: http://www.nass.usda.gov/census/census97/volume1/vol1pubs.htm.

U.S. Nuclear Regulatory Commission (NRC). 1990. Severe Accident Risks: An Assessment for Five U.S. Nuclear Power Plants. NUREG-1150, Washington, D.C.

U.S. Nuclear Regulatory Commission (NRC). 1991. Generic Letter No. 88-20, Supplement 4, "Individual Plant Examination of External Events for Severe Accident Vulnerabilities," NUREG-1407, Washington, D.D., June 28, 1991.

U.S. Nuclear Regulatory Commission (NRC). 1992. Methods for External Event Screening Quantification: Risk Methods Integration and Evaluation Program (RMIEP) Methods Development," NUREG/CR-4839, Washington, D.C

U.S. Nuclear Regulatory Commission (NRC). 1996. Letter from Ngoc B. Le, U.S. NRC, to W. R. Robinson, CP&L. Subject: NRC Staff's Evaluation of the Shearon Harris Nuclear Plant Individual Plant Examination (IPE Submittal), (Serial: HNP-93-835) (TAC No. M74418), January 26, 1996.

U.S. Nuclear Regulatory Commission (NRC). 1997a. *Regulatory Analysis Technical Evaluation Handbook*. NUREG/BR-0184, Washington, D.C.

U.S. Nuclear Regulatory Commission (NRC). 1997b. *Individual Plant Examination Program: Perspectives on Reactor Safety and Plant Performance.* NUREG-1560, Washington, D.C.

U.S. Nuclear Regulatory Commission (NRC). 2000. Letter from Richard J. Laufer, U.S. NRC to James Scarola, CP&L. Subject: NRC Staff's Evaluation of the Shearon Harris Nuclear Power Plant, Unit 1, Individual Plant Examination of External Events (IPEEE) Submittal (TAC No. M83627), January 14, 2000.

U.S. Nuclear Regulatory Commission (NRC). 2003. SECPOP 2000: Sector Population, Land Fraction, and Economic Estimation Program. NUREG/CR-6525 Revision 1, Washington, D.C., August 2003.

U.S. Nuclear Regulatory Commission (NRC). 2004. *Regulatory Analysis Guidelines of the U.S. Nuclear Regulatory Commission*. NUREG/BR-0058, Washington, D.C.

December 2007

G-35

Draft NUREG-1437, Supplement 33

U.S. Nuclear Regulatory Commission (NRC). 2007. Letter from Samuel Hernandez, U.S. NRC, to Robert J. Duncan II, Progress. Subject: Request for Additional Information Regarding Severe Accident Mitigation Alternatives for the Shearon Harris Nuclear Plant (TAC No. MD3611), March 27, 2007.

NRC FORM 335 (9-2004) NRCMD 3.7	1. REPORT NUMBER (Assigned by NRC, Add Vol., Supp., Rev., and Addendum Numbers, if any.)			
BIBLIOGRAPHIC DATA SHEET	NUREG-1437, Supplement 33			
(See instructions on the reverse)				
2. TITLE AND SUBTITLE	3. DATE REPO	RT PUBLISHED		
Generic Environmental Impact Statement for License Renewal of Nuclear Plants (GEIS)	MONTH	YEAR		
Supplement 33 Regarding Shearon Harris Nuclear Power Plant, Unit 1	December	2007		
Draft Report	4. FIN OR GRANT NU	4. FIN OR GRANT NUMBER		
5. AUTHOR(S)	6. TYPE OF REPORT			
See Appendix B of report	Tech	inical		
	7. PERIOD COVERED (Inclusive Dates)			
8. PERFORMING ORGANIZATION - NAME AND ADDRESS (If NRC, provide Division, Office or Region, U.S. Nuclear Regulatory Commission, and mailing address; if contractor, provide name and mailing address.)				
Division of License Renewal				
Office of Nuclear Reactor Regulation U.S. Nuclear Regulatory Commission				
Washington, DC 20555-0001				
9. SPONSORING ORGANIZATION - NAME AND ADDRESS (If NRC, type "Same as above"; if contractor, provide NRC Division, Office or Region, U.S. Nuclear Regulatory Commission, and mailing address.)				
Same as 8 above				
10. SUPPLEMENTARY NOTES				
Docket Number 50-400				
11. ABSTRACT (200 words or less)				
This supplemental environmental impact statement (SEIS) has been prepared in response to an application submitted by Carolina Power and Light Company, doing business as Progress Energy Carolinas, Inc. (CP&L) to the Nuclear Regulatory Commission (NRC) to renew the Operating License for Shearon Harris Nuclear Power Plant, Unit 1 (HNP) for an additional 20 years under 10 CFR Part 54. The SEIS includes the NRC staff's analysis that considers and weighs the environmental impacts of the proposed action, the environmental impacts of alternatives to the proposed action, and mitigation measures available for reducing or avoiding adverse impacts. It also includes the staff's recommendation regarding the proposed action.				
The NRC staff's preliminary recommendation is that the Commission determine that the adverse environmental impacts of license renewal for HNP are not so great that preserving the option of license renewal for energy-planning decision makers would be unreasonable. The recommendation is based on (1) the analysis and findings in the GEIS; (2) the Environmental Report submitted by CP&L (3) consultation with Federal, State, and local agencies; (4) the staff's own independent review; and (5) the staff's consideration of public comments.				
12. KEY WORDS/DESCRIPTORS (List words or phrases that will assist researchers in locating the report.)		LITY STATEMENT		
Shearon Harris Nuclear Power Plant, Unit 1 HNP		UNIIMITED		
Shearon Harris Supplement to the Generic Environmental Impact Statement	(This Page)	nclassified		
DSEIS	(This Report)			
National Environmental Policy Act NEPA	unclassified			
License Renewal GEIS	15. NUMBER OF PAGES			
NUREG 1437, Supplement 33	16. PRICE			
NRC FORM 335 (9-2004)	PRINTEI	O ON RECYCLED PAPER		

